UML Profile for CORBA and CORBA Components

This OMG document replaces the draft adopted specification (ptc/2006-10-12) and the final adopted specification (ptc/06-10-13). It is an OMG Final Adopted Specification and is currently in the finalization phase. Comments on the content of this document are welcomed, and should be directed to *issues@omg.org* by March 5, 2007.

You may view the pending issues for this specification from the OMG revision issues web page http://cgi.omg.org/issues/; however, at the time of this writing there were no pending issues.

The FTF Recommendation and Report for this specification will be published on July 6, 2007. If you are reading this after that date, please download the available specification from the OMG formal specifications web page.

OMG Final Adopted Specification ptc/2007-03-11

Date: March 2007

UML Profile for CORBA and CORBA Components OMG Final Adopted Specification

ptc/2007-03-11



Copyright © 2006, Object Management Group Copyright © 2006, Fraunhofer Institute FOKUS Copyright © 2006, Thales

USE OF SPECIFICATION - TERMS, CONDITIONS & NOTICES

The material in this document details an Object Management Group specification in accordance with the terms, conditions and notices set forth below. This document does not represent a commitment to implement any portion of this specification in any company's products. The information contained in this document is subject to change without notice.

LICENSES

The companies listed above have granted to the Object Management Group, Inc. (OMG) a nonexclusive, royalty-free, paid up, worldwide license to copy and distribute this document and to modify this document and distribute copies of the modified version. Each of the copyright holders listed above has agreed that no person shall be deemed to have infringed the copyright in the included material of any such copyright holder by reason of having used the specification set forth herein or having conformed any computer software to the specification.

Subject to all of the terms and conditions below, the owners of the copyright in this specification hereby grant you a fully-paid up, non-exclusive, nontransferable, perpetual, worldwide license (without the right to sublicense), to use this specification to create and distribute software and special purpose specifications that are based upon this specification, and to use, copy, and distribute this specification as provided under the Copyright Act; provided that: (1) both the copyright notice identified above and this permission notice appear on any copies of this specification; (2) the use of the specifications is for informational purposes and will not be copied or posted on any network computer or broadcast in any media and will not be otherwise resold or transferred for commercial purposes; and (3) no modifications are made to this specification. This limited permission automatically terminates without notice if you breach any of these terms or conditions. Upon termination, you will destroy immediately any copies of the specifications in your possession or control.

PATENTS

The attention of adopters is directed to the possibility that compliance with or adoption of OMG specifications may require use of an invention covered by patent rights. OMG shall not be responsible for identifying patents for which a license may be required by any OMG specification, or for conducting legal inquiries into the legal validity or scope of those patents that are brought to its attention. OMG specifications are prospective and advisory only. Prospective users are responsible for protecting themselves against liability for infringement of patents.

GENERAL USE RESTRICTIONS

Any unauthorized use of this specification may violate copyright laws, trademark laws, and communications regulations and statutes. This document contains information which is protected by copyright. All Rights Reserved. No part of this work covered by copyright herein may be reproduced or used in any form or by any means--graphic, electronic, or mechanical, including photocopying, recording, taping, or information storage and retrieval systems--without permission of the copyright owner.

DISCLAIMER OF WARRANTY

WHILE THIS PUBLICATION IS BELIEVED TO BE ACCURATE, IT IS PROVIDED "AS IS" AND MAY CONTAIN ERRORS OR MISPRINTS. THE OBJECT MANAGEMENT GROUP AND THE COMPANIES LISTED ABOVE MAKE NO WARRANTY OF ANY KIND, EXPRESS OR IMPLIED, WITH REGARD TO THIS PUBLICATION, INCLUDING BUT NOT LIMITED TO ANY WARRANTY OF TITLE OR OWNERSHIP, IMPLIED WARRANTY OF MERCHANTABILITY OR WARRANTY OF FITNESS FOR A PARTICULAR PURPOSE OR USE.

IN NO EVENT SHALL THE OBJECT MANAGEMENT GROUP OR ANY OF THE COMPANIES LISTED ABOVE BE LIABLE FOR ERRORS CONTAINED HEREIN OR FOR DIRECT, INDIRECT, INCIDENTAL, SPECIAL, CONSEQUENTIAL, RELIANCE OR COVER DAMAGES, INCLUDING LOSS OF PROFITS, REVENUE, DATA OR USE, INCURRED BY ANY USER OR ANY THIRD PARTY IN CONNECTION WITH THE FURNISHING, PERFORMANCE, OR USE OF THIS MATERIAL, EVEN IF ADVISED OF THE POSSIBILITY OF SUCH DAMAGES.

The entire risk as to the quality and performance of software developed using this specification is borne by you. This disclaimer of warranty constitutes an essential part of the license granted to you to use this specification.

RESTRICTED RIGHTS LEGEND

Use, duplication or disclosure by the U.S. Government is subject to the restrictions set forth in subparagraph (c) (1) (ii) of The Rights in Technical Data and Computer Software Clause at DFARS 252.227-7013 or in subparagraph (c)(1) and (2) of the Commercial Computer Software - Restricted Rights clauses at 48 C.F.R. 52.227-19 or as specified in 48 C.F.R. 227-7202-2 of the DoD F.A.R. Supplement and its successors, or as specified in 48 C.F.R. 12.212 of the Federal Acquisition Regulations and its successors, as applicable. The specification copyright owners are as indicated above and may be contacted through the Object Management Group, 250 First Avenue, Needham, MA 02494, U.S.A.

TRADEMARKS

The OMG Object Management Group Logo®, CORBA®, CORBA Academy®, The Information Brokerage®, XMI® and IIOP® are registered trademarks of the Object Management Group. OMGTM, Object Management GroupTM, CORBA logosTM, OMG Interface Definition Language (IDL)TM, The Architecture of Choice for a Changing WorldTM, CORBAservicesTM, CORBAfacilitiesTM, CORBAmedTM, CORBAnetTM, Integrate 2002TM, Middleware That's EverywhereTM, UMLTM, Unified Modeling LanguageTM, The UML Cube logoTM, MOFTM, CWMTM, The CWM LogoTM, Model Driven ArchitectureTM, Model Driven Architecture LogosTM, MDATM, OMG Model Driven ArchitectureTM, OMG MDATM and the XMI LogoTM are trademarks of the Object Management Group. All other products or company names mentioned are used for identification purposes only, and may be trademarks of their respective owners.

COMPLIANCE

The copyright holders listed above acknowledge that the Object Management Group (acting itself or through its designees) is and shall at all times be the sole entity that may authorize developers, suppliers and sellers of computer software to use certification marks, trademarks or other special designations to indicate compliance with these materials.

Software developed under the terms of this license may claim compliance or conformance with this specification if and only if the software compliance is of a nature fully matching the applicable compliance points as stated in the specification. Software developed only partially matching the applicable compliance points may claim only that the software was based on this specification, but may not claim compliance or conformance with this specification. In the event that testing suites are implemented or approved by Object Management Group, Inc., software developed using this specification may claim compliance or conformance with the specification only if the software satisfactorily completes the testing suites.

ISSUE REPORTING

All OMG specifications are subject to continuous review and improvement. As part of this process we encourage readers to report any ambiguities, inconsistencies, or inaccuracies they may find by completing the Issue Reporting Form listed on the main web page http://www.omg.org, under Documents & Specifications, Report a Bug/Issue.

Table of Contents

1	Scope	. 1		
2	Conformance			
3	Normative References			
4	Terms and Definitions	2		
5	Symbols	. 3		
6	Additional Information	. 3		
	6.1 Changes to Adopted OMG Specifications			
	6.2 How to Read this Specification	3		
	6.3 Acknowledgements	3		
7	CCM Metamodel	. 5		
	7.1 Overview			
	7.2 BaseIDL Metamodel			
	7.2.1 Typing			
	7.2.2 Containment			
	7.2.3 Modules			
	7.2.4 Interfaces			
	7.2.5 Operations			
	7.2.6 Attributes			
	7.2.8 Exceptions			
	7.2.9 Parameters			
	7.2.10 BaseIDL Constraints			
	7.3 ComponentIDL and Streams Metamodels			
	7.3.1 Component Model			
	7.3.2 Component Homes			
	7.3.3 Streams			
	7.3.4 Containment			
	7.3.5 ComponentFeature			
	7.3.6 ComponentIDL Constraints			
	7.4 CIF Metamodel	18		
	7.4.1 Composition	19		
	7.4.2 Component and Home Executors	20		
	7.4.3 Segments	20		
	7.4.4 CIF Constraints	21		
	7.5 Deployment and Configuration Metamodel	21		
	7.5.1 Implementations	23		
	7.5.2 Assembly Package			
	7.5.3 Properties			
	7.5.4 Files			
	7.5.5 Containment			
	7.5.6 Deployment Constraints			
	7.6 CCMQoS Metamodel	28		

8	UML Profile for CORBA and CORBA Components	31
	8.1 BaseIDL Profile	32
	8.1.1 CORBA Module, Interface, Value, Constant Stereotypes	
	8.1.2 Other stereotypes: CORBA Types	
	8.1.3 Tabular representation	
	8.1.4 Constraints	
	8.2 ComponentIDL Profile	50
	8.2.1 Stereotypes	
	8.2.2 Tabular representation	
	8.2.3 Example	
	8.3 CIF Profile	
	8.3.1 Stereotypes	
	8.3.2 Tabular representation	
	8.3.3 Constraints	
	8.3.4 Example	60
	8.4 Deployment Profile	60
	8.4.1 Stereotypes	61
	8.4.2 Tabular representation	
	8.4.3 Constraints	63
	8.4.4 Example	63
	8.5 CCMQoS Profile	65
	8.5.1 Tabular representation	66
	8.5.2 Constraints	66
	8.5.3 Example	
	8.6 UML Profile for Lightweight CCM	67
9	Profile Illustration	71
	9.1 Example Scenario Description	71
	9.2 Type Definition	
	9.2.1 IDL notation	
	9.2.2 CIDL notation	
	9.3 UML Example diagrams	
۸		
Α	References	79

Preface

About the Object Management Group

OMG

Founded in 1989, the Object Management Group, Inc. (OMG) is an open membership, not-for-profit computer industry standards consortium that produces and maintains computer industry specifications for interoperable, portable and reusable enterprise applications in distributed, heterogeneous environments. Membership includes Information Technology vendors, end users, government agencies and academia.

OMG member companies write, adopt, and maintain its specifications following a mature, open process. OMG's specifications implement the Model Driven Architecture® (MDA®), maximizing ROI through a full-lifecycle approach to enterprise integration that covers multiple operating systems, programming languages, middleware and networking infrastructures, and software development environments. OMG's specifications include: UML® (Unified Modeling LanguageTM); CORBA® (Common Object Request Broker Architecture); CWMTM (Common Warehouse Metamodel); and industry-specific standards for dozens of vertical markets.

More information on the OMG is available at http://www.omg.org/.

OMG Specifications

As noted, OMG specifications address middleware, modeling and vertical domain frameworks. A catalog of all OMG Specifications Catalog is available from the OMG website at:

http://www.omg.org/technology/documents/spec_catalog.htm

Specifications within the Catalog are organized by the following categories:

OMG Modeling Specifications

- UML
- MOF
- XMI
- CWM
- Profile specifications.

OMG Middleware Specifications

- CORBA/IIOP
- IDL/Language Mappings
- Specialized CORBA specifications
- CORBA Component Model (CCM).

Platform Specific Model and Interface Specifications

CORBAservices

- CORBAfacilities
- OMG Domain specifications
- OMG Embedded Intelligence specifications
- OMG Security specifications.

All of OMG's formal specifications may be downloaded without charge from our website. (Products implementing OMG specifications are available from individual suppliers.) Copies of specifications, available in PostScript and PDF format, may be obtained from the Specifications Catalog cited above or by contacting the Object Management Group, Inc. (as of January 16, 2006) at:

OMG Headquarters 140 Kendrick Street Building A, Suite 300 Needham, MA 02494 USA

Tel: +1-781-444-0404 Fax: +1-781-444-0320 Email: pubs@omg.org

Certain OMG specifications are also available as ISO standards. Please consult http://www.iso.org

Intended Audience

This specification is intended primarily for DDS vendors and DDS tools developers. End-users may find the specification useful to monitor network traffic in DDS based applications.

Typographical Conventions

The type styles shown below are used in this document to distinguish programming statements from ordinary English. However, these conventions are not used in tables or section headings where no distinction is necessary.

Times/Times New Roman - 10 pt.: Standard body text

Helvetica/Arial - 10 pt. Bold: OMG Interface Definition Language (OMG IDL) and syntax elements.

Courier - 10 pt. Bold: Programming language elements.

Helvetica/Arial - 10 pt: Exceptions

Note – Terms that appear in *italics* are defined in the glossary. Italic text also represents the name of a document, specification, or other publication.

Issues

Readers are encouraged to report any technical or editing issues/problems with this specification by completing the Issue Reporting Form listed on the main web page http://www.omg.org, under Documents, Report a Bug/Issue http://www.omg.org/technology/agreement.htm.

1 Scope

The Common Object Request Broker Architecture (CORBA), is the Object Management Group's standard architecture for distributed object systems. CORBA allows applications to communicate with one another no matter where they are located or who has designed them. CORBA 1.1 was introduced in 1991 by Object Management Group (OMG) and defined the Interface Definition Language (IDL) and the Application Programming Interfaces (API) that enable client/server object interaction within a specific implementation of an Object Request Broker (ORB).

CORBA 2.0, adopted in December of 1994, defines true interoperability by specifying how ORBs from different vendors can interoperate.

The CORBA Component Model (CCM) is a comprehensive component standard based on the reliable and well-proven CORBA architecture. It contains concepts that allow multi-interface components, event based communication, port based configuration and flexible implementation structures. These concepts are specified in the CCM metamodel defined in the OMG CORBA Components Specification, formal/06-04-01 and the existing UML Profile for CORBA Components specifies how to represent these concepts using UML 1.5. The new version of UML (UML2.0) has brought new powerful concepts like Structured Classifiers "Port" or "Part", and improved the existing concepts like "Component" and "Interface".

This specification provides a UML2 profile that facilitates representation of concepts needed to represent a pure CORBA or CORBA Components PSM. In conjunction with existing OMG specifications, namely UML2, CORBA, CORBA Components and the MOF2, this will result in significant benefits to the CORBA and CORBA Components user community and the users of MDA in general.

2 Conformance

This specification defines three mandatory conformance points. All CCM Profile implementations must support these conformance points:

- Implementation of the UML Profile for CORBA defined in section 3.3.2.
- Implementation of the ComponentIDL Profile defined in section 3.3.3.
- Implementation of the CIF Profile defined in section 3.3.4.

An implementation of the Deployment Profile defined in section 3.3.5 and CCMQoS Profile defined in section 3.3.6 is optional. Nevertheless, it is recommended to provide deployment and QoS support for CCM Profile implementation.

3 Normative References

The following normative documents contain provisions which, through reference in this text, constitute provisions of this specification. For dated references, subsequent amendments to, or revisions of, any of these publications do not apply.

- CORBA Component Model Specification, Version 4.0
- MOF 2.0 Core Specification
- UML 2.1 Infrastructure Specification

- UML 2.1 Superstructure Specification
- UML 2.0 OCL Specification
- CORBA Component Model Specification, Version 4.0
- Streams for CCM Specification
- · Deployment and Configuration of Component-based Distributed Applications Specification
- · QoS for CCM final adopted specification

4 Terms and Definitions

For the purposes of this specification, the terms and definitions given in the normative references and the following apply.

artifact

An element which descibes abstractions from programming language constructs like classes.

component

A basic metatype in CORBA which is a specialization and extension of an interface definition.

component type

A specific, named collection of features that can be described by an IDL component definition or a corresponding structure in an Interface Repository.

facet

A distinct named interface provided by the component for client interaction.

factory

A home operation which supports creation semantics.

finder

A home operation which supports search semantics.

home

A metatype that acts as a manager for instances of a specified component type.

port

A surface feature through which clients and other elements of an application environment may interact with a component.

receptacle

A named connection point that describes the component's ability to use a reference supplied by some external agent.

segment

An element which describes a segmented implementation structure for a component implementation.

5 Symbols

CCM CORBA Component Model

CIF Component Implementation Framework

D&C Deployment and Configuration

IDL Interface Definition Language

MDA Model Driven Architecture

PIM Platform Independent Model

PSM Platform Specific Model

UML Unified Modeling Language

6 Additional Information

6.1 Changes to Adopted OMG Specifications

This document shall replace the UML Profile for CORBA (formal/02-04-01) and the UML Profile for CORBA Components (formal/05-07-06).

6.2 How to Read this Specification

The rest of this document contains the technical content of this specification. As background for this specification, readers are encouraged to first read the CORBA Component Model (CCM) Specification (formal/06-04-01). This document is fully based on the concepts defined in the CCM Specification, these concepts are specified in form of MOF compliant CCM metamodel in chapter 7. The chapter 8 provides the normative definition of the UML Profile for CORBA and CORBA Components. The chapter 9 provides the "ATM Simulation" example expressed in terms of the defined in chapter 8 profile.

Although the chapters are organized in a logical manner and can be read sequentially, this is a reference specification is intended to be read in a non-sequential manner. Consequently, extensive cross-references are provided to facilitate browsing and search.

6.3 Acknowledgements

The following companies submitted and/or supported parts of this specification:

- · Fraunhofer Institute FOKUS
- · Thales

NOTE: The technology proposed by this specification is based on the work of the Modelware project (http://www.modelware-ist.org) and the AD4 project (http://www.ad4-project.com) of the European Commission. The authors would like to thank the participants of these projects for their contributions and review activities.

7 CCM Metamodel

The CCM metamodel defines the abstract language of a modeling language that supports modeling general CCM concepts. This metamodel defines a set of modeling elements represented as metaclasses. A concrete syntax must define the specific notation rules for the graphical representation of this modeling language. In our case the modeling language is UML2 and the concrete syntax for modeling CCM applications with UML2 does not exist yet. The UML profile that will be introduced in the next section supports the representations of CCM concepts in term of UML2 models.

7.1 Overview

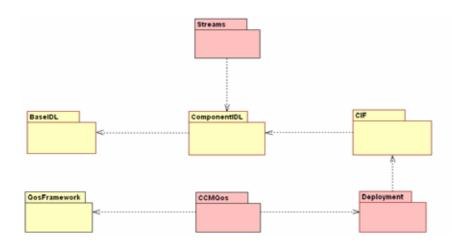


Figure 7.1- CCM Metamodel package structure

As shown in Figure 7.1 the complete CCM concept space consists of further packages: BaseIDL, ComponentIDL, CIF (Component Implementation Framework), Deployment, Streams and CCMQoS. The QoSFramework package provides metamodel for the description of QoS properties and is defined in the "UML Profile for Modeling Quality of Service and Fault Tolerance Characteristics and Mechanisms" specification.

The BaseIDL package is a MOF-compliant description of the pre-existing CORBA Interface Repository. This metamodel has been standardized in formal/06-04-01.

The ComponentIDL package expresses the CORBA Component Model and based on the concepts already specified in the BaseIDL Package. This metamodel has been standardized in formal/06-04-01.

The CIF package contains metaclasses and associations for definition the programming model for constructing component implementations, and is based on the reference ComponentIDL metamodel. This metamodel has been standardized in formal/06-04-01.

The Deployment package is a MOF-compliant extended description of the Deployment and Configuration concepts for CCM. This metamodel describes concepts like assembly or component instance, and can be used for generation of XML deployment description.

The Streams package extends the CCM metamodel by providing additional means for modeling of communications of continuous data streams between CORBA components.

The CCMQoS package based on the standardized QoSFramework package mentioned above and extends the scope of the CCM metamodel to QoS property definition for CORBA components.

7.2 BaseIDL Metamodel

The first goal of the CCM metamodel is to express the extensions to CORBA IDL defined by the CORBA Component Model Standard. Since these extensions are based on the previously-existing IDL, it is not possible to define a MOF-compliant metamodel for the extensions without defining a MOF-compliant metamodel for the IDL base. Thus, the CCM Standard defined the first MOF Package, entitled BaseIDL. BaseIDL is a MOF-compliant metamodel of the pre-existing CORBA Interface Repository (IR) and contains all CORBA types. As shown by Figure 7.1, all further packages are dependent upon the BaseIDL Package.

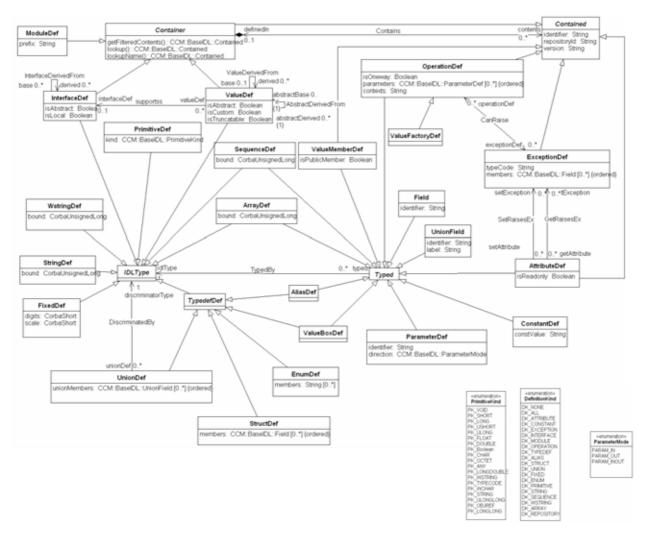


Figure 7.2 - BaseIDL Metamodel

BaseIDL definitions focus on interfaces, the operations supported by those interfaces, and exceptions that may be raised by operations. This requires quite a bit more: a large part of BaseIDL is concerned with the definition of data types. This is because data can be exchanged between client and server only if their types are defined in BaseIDL. Figure 7.2 shows all of the metaclasses and relationships defined in the BaseIDL Package.

7.2.1 Typing

In the existing CORBA IR, elements, that are "typed," such as constants, attributes, operations, etc., contain an attribute of type *IDLType*. However, the same *IDLType* can be the type for many elements, so an attribute (with its composition semantics) is not appropriate. Instead, the abstract *Typed* metaclass and an association between Typed and the *IDLType* metaclasses were specified and eliminate the need for repeating the type attribute.

The abstract metaclass *IDLType* represents OMG IDL types such as Interface, Array or IDL primitive types such as long or string.

IDL provides a number of built-in basic types, and they are shown in Figure 7.2 by the metaclass *PrimitiveDef*. This metaclass has an attribute "kind" from type *PrimitiveKind*. The *PrimitiveKind* metaclass provides all inherent CORBA types like short, long or string.

In addition to providing the built-in basic types, IDL permits you to define complex types: enumerations (*EnumDef*), structures (*StructDef*), unions (*UnionDef*), sequences (*SequenceDef*), and arrays (*ArrayDef*). You can also use typedef (*TypedefDef*) to explicitly name a type.

BaseIDL permits the definition of constants by the metaclass *ConstantDef*. This metaclass has an attribute constValue for fixed value of the constant.

For more information about CORBA types please refer to the CORBA Standard (formal/04-03-01).

7.2.2 Containment

Many elements in the metamodel descend from Container or Contained metaclasses.

The abstract metaclass Contained is inherited by all elements that are contained by other BaseIDL elements. All elements within the BaseIDL, except definitions of anonymous (ArrayDef, StringDef, WstringDef, FixedDef and SequenceDef), and primitive types are contained by other elements. All metaclasses derived from the Contained metaclass hold an identifier (attribute "identifier"), repositoryID (attribute "repositoryID") and version (attribute "version").

The abstract metaclass *Container* is used to describe a containment hierarchy in the BaseIDL metamodel. A *Container* can contain any number of elements derived from the *Contained* metaclass. All metaclasses derived from Container are also derived from Contained.

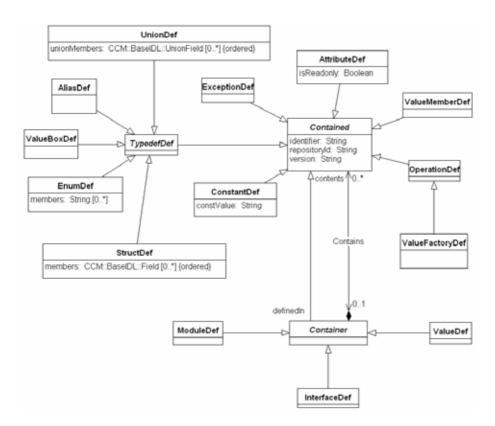


Figure 7.3 - BaseIDL Containment hierarchy

7.2.3 Modules

The metaclass *ModuleDef* defines an IDL module. IDL uses the module construct to create namespaces, therefore the *ModuleDef* metaclass is also a Container: modules combine related definitions into a logical group and prevent pollution of the global namespace. Modules can contain any definition that can appear at global scope (type, constant, exception, and interface definitions). In addition, modules can contain other modules, so nested hierarchies are also possible.

7.2.4 Interfaces

The most important metaclass in the BaseIDL is the *InterfaceDef* which describes an IDL Interface defined as a set of operations that an instance of that interface must support. *InterfaceDef* forms a namespace and is a *Container*. You can nest the following contained elements inside an interface definition:

- ConstDef (Constant definitions)
- TypedefDef (all named non-object.type definitions like structure, union or enumeration)
- ExceptionDef (Exception definitions)
- AttributeDef (Attribute definitions)
- OperationDef (Operation definitions)

InterfaceDef does not have a private, or protected part. By definition, everything in an *InterfaceDef* is public. Interfaces can inherit from one or more other Interfaces (association *InterfaceDerivedFrom*).

Interfaces may be abstract (attribute "isAbstract") or local (attribute "isLocal").

7.2.5 Operations

An IDL operation is defined using the metaclass *OperationDef* and consists of:

- The type of the operation's return result (*OperationDef* inherits from *Typed* metaclass); the type may be any type that can be defined in BaseIDL. Operations that do not return a result specify the void type.
- A parameter list (attribute "parameters") that specifies zero or more parameter declarations for the operation.
- An optional raises expression (metaclass "*ExceptionDef*") that indicates which exceptions may be raised as a result of an invocation of this operation.
- An optional context expression (attribute "*context*") that indicates which elements of the request context may be consulted by the method that implements the operation.

The attribute "isOneway" specifies which invocation semantics the communication service must provide for invocations of a particular operation.

7.2.6 Attributes

The metaclass *AttributeDef* describes an IDL attribute. An attribute definition is logically equivalent to declaring a pair of accessory functions; one to retrieve the value of the attribute ("*get*"-function) and one to set the value of the attribute ("*set*"-function).

The attribute "isReadonly" indicates that only a "get"-function (the retrieve value function) is allowed.

7.2.7 Values

The metaclass *ValueDef* describes a CORBA value type. Value types share many of the characteristics of *InterfaceDef* and *StructDef* metaclasses:

- They support description of complex state (i.e., arbitrary graphs, with recursion and cycles)
- Their instances are always local to the context in which they are used (because they are always copied when passed as a parameter to a remote call)
- They support both public and private (to the implementation) data members.
- They support single inheritance (of valuetype: association "ValueDerivedFrom") and can support a single non-abstract interface (association "supportss").
- They may be also abstract (attribute "*isAbstract*"), custom (attribute "*isCustom*") or truncated (attribute "*isTruncatable*").

7.2.8 Exceptions

The metaclass *ExceptionDef* permits the declaration of data type like structures, which may be returned to indicate that an exceptional condition has occurred during the performance of a request. Each IDL exception is characterized by the type of the associated return value (as specified by the attribute "members" in its declaration).

7.2.9 Parameters

The metaclass ParameterDef defines an IDL parameter contained in the IDL operation. A parameter declaration has a directional attribute "direction" that informs the communication service in both the client and the server of the direction in which the parameter is to be passed.

7.2.10 BaseIDL Constraints

```
[1] A ConstantDef must be defined in a Container
[1] context ConstantDef inv:
        self. definedIn.notEmpty
[2] A TypedefDef must be defined in a Container
[2] context TypedefDef inv:
        self.definedIn.notEmpty
[3] An AttributeDef can be defined within an InterfaceDef or within a ValueDef
[3] context AttributeDef inv:
        self.definedIn.oclIsKindOf (InterfaceDef) or self.definedIn.oclIsKindOf (ValueDef)
[4] An OperationDef must be defined within an InterfaceDef or within a ValueDef
[4] context OperationDef inv:
        self. definedIn.oclIsKindOf (InterfaceDef) or self.definedIn.oclIsKindOf (ValueDef)
[5] A ValueMemberDef must be defined within a ValueDef
[5] context ValueMemberDef inv:
         self.definedIn.oclIsTypeof (ValueDef)
[6] An ExceptionDef must be defined in a Container
[6] context ExceptionDef inv:
         self.definedIn.notEmpty
[7] If ModuleDef is defined in a Container, this Container must be another ModuleDef
[7] context ModuleDef inv:
         definedIn.notEmpty implies (definedIn.oclIsKindOf (ModuleDef) and
         self.definedIn <> self)
[8] An InterfaceDef must be defined within a ModuleDef
[8] context InterfaceDef inv:
         self.definedIn.oclIsKindOf (ModuleDef)
[9] A ValueDef must be defined within a ModuleDef
[9] context ValueDef inv:
         self. definedIn.oclIsKindOf (ModuleDef)
[10] Abstract ValueDefs may only derive from other abstract ValueDefs
[10]context ValueDef inv:
        self.isAbstract implies base->isEmpty
```

[11] base element (if any) refers to a concrete ValueDef

self.base->notEmpty implies not self.base.isAbstract

[11] context ValueDef inv:

- [12] AbstractBase refers only to abstract ValueDef metaclass instances
- [12] context ValueDef inv:

self.abstractBase->forAll(self.isAbstract)

- [13] Abstract InterfaceDefs may only derive from other abstract InterfaceDef metaclass instances
- [13] context InterfaceDef inv:

self.isAbstract implies base->forAll (isAbstract)

- [14] Contained elements have unique names within their Container
- [14] contextContained inv:

contents->forAll (c0, c1 / c0 <> c1 implies c0.identifier <> c1.identifier)

7.3 ComponentIDL and Streams Metamodels

The following UML class diagram describes a metamodel representing the extensions to CORBA IDL defined by the CORBA Component Model. These extensions are dependent on the types defined in the CORBA Core and called ComponentIDL, so the metamodel ComponentIDL is dependent on the metamodel BaseIDL representing the base IDL and introduced in the previous section.

All ComponentIDL concepts depicted in the ComponentIDL metamodel are detailed described in the CORBA Components Specification, thus, for more details please refer to the document formal/06-04-01.

Figure 7.4 shows the extended metaclasses from the BaseIDL metamodel *InterfaceDef*, *ValueDef* and *OperationDef* indicated with grey color.

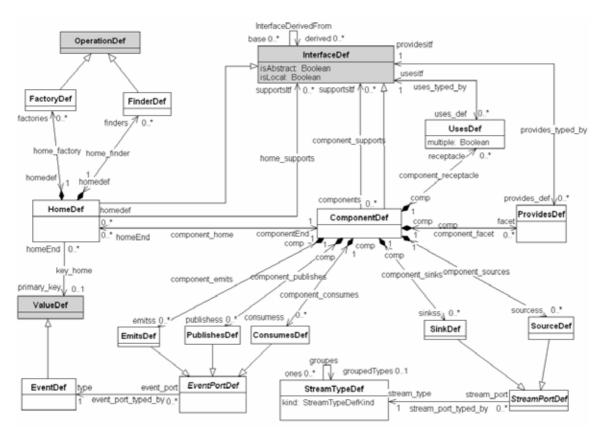


Figure 7.4 - ComponentIDL Metamodel

7.3.1 Component Model

The central metaclass in the ComponentIDL metamodel (Figure 7.4) is the *ComponentDef* metaclass that represents a CORBA Component type. A component definition in the CORBA Components Specification implicitly defines an interface (*InterfaceDef*) that supports (see the association "*component_supports*" between *ComponentDef* and *InterfaceDef* metaclasses) the features defined in the component definition body. ComponentDef metaclass extends the concept of an interface definition (inherits from *InterfaceDef* metaclass) to support features that are not supported in interfaces. Component definitions also differ from interface definitions in that they support only single inheritance from other component types but they can inherit from more than one interface (the association "*component_supports*").

Components support a variety of surface features through which they can interact with each other. These surface features are called ports. The *ComponentDef* metaclass supports four kinds of ports (facets, receptacles, event sink and event source) defined in the CCM Standard and two additional kinds of ports - stream sink and stream source defined in the Streams for CCM Specification (ptc/05-07-01):

- 1. The metaclass *ProvidesDef* represents facets, which are interfaces (*InterfaceDef*) provided by the component. It is a synchronous operational communication mechanism between components.
- 2. The metaclass *UsesDef* represents receptacles, which are named ports that define the component's ability to use a reference supplied by other components. There are two receptacle kinds: simplex receptacles can only use a single reference, multiplex receptacles can use several references. The boolean attribute "*multipleItf*" represents the kind of receptacles. It is a synchronous operational communication mechanism between components.
- 3. The metaclass *ConsumesDef* represents event sinks, which are named ports into which events of a specified type may be pushed. It is an asynchronous communication mechanism between components.
- 4. The metaclasses *EmitsDef* and *PublishesDef* represent event sources, which are named ports that emit events of a specified type to one (*EmitsDef*) or more (*PublishesDef*) interested event consumers. It is an asynchronous communication mechanism between components.
- 5. The metaclass *SinkDef* represents stream sinks, which are named ports into which continuous data called streams of a specified type may be pushed. It is an asynchronous communication mechanism between components.
- 6. The metaclass *SourceDef* represent stream sources, which are named ports that emit continuous data of a specified type to the stream consumer. It is an asynchronous communication mechanism between components.

As described above CORBA component model supports a publish/subscribe event model and contains event type declaration (metaclass *EventDef*), which is a restricted form of CORBA value type (inherits from the BaseIDL metaclass *ValueDef*). The metaclass *EventPortDef* is an abstract class for all event ports.

7.3.2 Component Homes

CORBA Components are managed by homes (metaclass *HomeDef*, see Figure 7.4), which are CORBA Interfaces (inherit from *InterfaceDef*) providing operations to manage component life cycles, and optionally, to manage associations between component instances and primary key values (association *key_home*). Components are independent of their homes; however, a home must specify exactly one component that it manages (see the multiplicities of the association *component_home*). Multiple different home types can manage the same component type, though they cannot manage the same set of component instances.

A home may include zero or more operation declarations, where the operation may be a factory operation (*FactoryDef*), a finder operation (*FinderDef*), or a normal operation or attribute.

7.3.3 Streams

As mentioned above, the CORBA Component Model supports two different kinds of communication: synchronous operational communication and asynchronous event communication. The OMG Final Adopted Specification "Streams for CCM Specification" (ptc/05-07-01) extends the CORBA Component Model with an optional conformance point: native support for the communication of continuous data streams between CORBA components. It extends the BaseIDL and ComponentIDL metamodels standardized in CORBA Components Specification with constructs to model stream-specific ports on a component shown in Figure 7.4. Furthermore, it defines a stream type to be used for the classification of data streams:

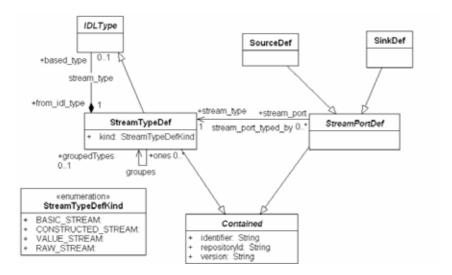


Figure 7.5 - CCM Stream Metamodel

Figure 7.5 introduces an additional kind of port for the communication of stream data, called a stream port (abstract metaclass *StreamPortDef*). A stream port can be a source port or a sink port (see Figure 7.4). A source port produces stream data of a stream type. A sink port consumes stream data of a stream type. The metaclass *StreamTypeDef* represents a stream type. The stream type may be of kind (attribute "kind" of the metaclass *StreamTypeDef*) basic, constructed, value or raw defined by *StreamTypeDefKind* enumeration (from ptc/2005-07-01):

- Basic stream types are defined as concrete data formats for the information content of streams, which are not necessarily defined using IDL, but are encoded some other way. Basic streams are used to transport streams of encoded data, typically audio or video data. The data is consumed and produced by component implementation logic as octet sequences, unless the basic stream type.
- Value stream types, are a subtype of basic streams, which transport consecutive marshaled instances of data types specified in a subset of IDL. If the IDL data type of a value stream is octet, it is indistinguishable from a basic stream that does not have a specified IDL data type, and is not considered a value stream type.
- Constructed stream types are a hierarchical grouping of multiple basic stream types or other constructed types, indicating the ability to produce or consume any of the basic or value types.
- Raw streams are not typed, and intended for applications where the format of the stream does not influence the functionality of a component. Examples for the applicability of this type are a component that encrypts or compresses a data stream or a component that reads from or writes to a file."

7.3.4 Containment

The following UML class diagram describes the derivation of the metamodel elements from the BaseIDL Container and Contained elements:

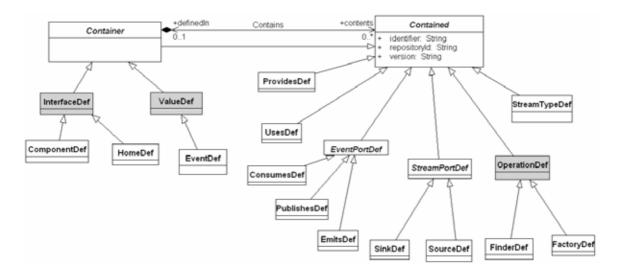


Figure 7.6 - ComponentIDL Containment hierarchy

Since the ComponentDef and HomeDef metaclasses inherits from InterfaceDef they forms also naming scopes.

7.3.5 ComponentFeature

An instance of *ComponentDef* describes a CORBA Component in an abstract manner. The definition contains a description of all features of a component that are visible from the outside. In detail, the features supported by a CORBA Component are:

- The component equivalent interface, containing all implicit operations, operations and attributes that are inherited by a component (also from supported interfaces), and attributes defined inside the component.
- The facets of a component; that is, all interfaces that are provided by the component to the outside.
- The receptacles of a component; that is, all interfaces that are used by a component.
- The events, which a component can emit, publish, or consume.
- The streams, which a component can produce or consume.

If a component is going to be implemented, all these features must be handled by the component implementation. To provide a common basis for defining the related implementation definitions (as part of CIF) the abstract metaclass ComponentFeature is defined. The metaclasses *ComponentDef*, *ProvidesDef*, *UsesDef*, and *EventPortDef* are defined as subclasses of the abstract metaclass *ComponentFeature* (see Figure 7.7):

ComponentFeature Metaclass

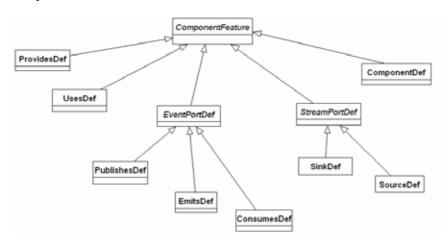


Figure 7.7 - ComponentFeature abstract metaclass

7.3.6 ComponentIDL Constraints

[15] A ProvidesDef can be defined only within a ComponentDef

[15] context ProvidesDef inv:

self.definedIn.oclType = ComponentDef

[16] A UsesDef can be defined only within a ComponentDef

[16] context UsesDef inv:

self.definedIn.oclType = ComponentDef

[17] An EventPortDef can be defined only within a ComponentDef

[17] context EventPortDef inv:

self.definedIn.oclType = ComponentDef

[18] A FactoryDef can be defined only within a HomeDef

[18] context FactoryDef inv:

self.definedIn.oclType = HomeDef

[19] A FinderDef can be defined only within a HomeDef

[19] contextFinderDef inv:

self.definedIn.oclType = HomeDef

[20] A PrimaryKeyDef can be defined only within a HomeDef

[20] context PrimaryKeyDef inv:

self.definedIn.oclType = HomeDef

[21] All of the ProvidesDef metaobjects that populate the Association component_facet also populate the ComponentDef's inherited Contains Association

[21] context ProvidesDef inv:

component.contents->includesAll (facet)

[22] All of the UsesDef metaobjects that populate the Association component_receptacle also populate the ComponentDef's inherited Contains Association

[22] context UsesDef inv:

component.contents->includesAll (receptacle)

[23] All of the EmitsDef metaobjects that populate the Association component_emits also populate the ComponentDef's inherited Contains Association

[23] context EmitsDef inv:

```
component.contents->includesAll (emitss)
```

[24] All of the PublishesDef metaobjects that populate the Association component_publishes also populate the ComponentDef's inherited Contains Association

[24] contextPublishesDef inv:

component.contents->includesAll (publishess)

[25] All of the ConsumesDef metaobjects that populate the Association component_consumes also populate the ComponentDef's inherited Contains Association

[25] context ConsumesDe inv:

component.contents->includesAll (consumess)

[26] All of the SinkDef metaobjects that populate the Association component_sinks also populate the ComponentDef's inherited Contains Association

[26] context SinkDef inv:

component.contents->includesAll (sinkss)

[27] All of the SourceDef metaobjects that populate the Association component_sources also populate the ComponentDef's inherited Contains Association

[27] context SourceDef inv:

component.contents->includesAll (sourcess)

[28] All of the FactoryDef metaobjects that populate the Association home_factory also populate the HomeDef's inherited Contains Association

[28] contextFactoryDef inv:

home.contents->includesAll (factories)

[29] All of the FinderDef metaobjects that populate the Association home_finder also populate the HomeDef's inherited Contains Association

[29] context FinderDef inv:

home.contents->includesAll (finders)

[30] The ValueDef specified as the event type must descend directly or indirectly from Components::EventBase [30] contextValueDef inv:

type.descendsFrom ("Components::EventBase")

[31] The return type of FactoryDef must be the same as the type of the component that the FactoryDef's home manages. [31] context FactoryDef inv:

of the state of th

self.type = home.manages.type

[32] The return type of FinderDef must be the same as the type of the component that the FinderDef's home manages.

[32] context FinderDef inv:

```
self.type = home.manages.type
[33] A ComponentDef C may be derived from at most one base.
[33] contextComponentDef inv:
        self.base->size <= 1
[34] Furthermore, that one base must be a ComponentDef
[34] context ComponentDef inv:
        self.base->notEmpty implies (base->forAll (oclType = ComponentDef)
[35] A ComponentDef may not define operations
[35] context ComponentDef inv:
        self.contents->forAll (oclType <> OperationDef)
[36] A supported InterfaceDef of ComponentDef must not be one of the derived forms of InterfaceDef
    (i.e., ComponentDef or a HomeDef).
[36] context ComponentDef inv:
        self.supports->forAll (oclIsTypeOf (InterfaceDef))
[37] A HomeDef may be derived from at most one base.
[37] context HomeDef inv:
        base.size() <= 1
[38] Furthermore, that one base must be a HomeDef
[38] context HomeDef inv:
        base-> notEmpty implies (base->forAll (oclType = HomeDef)
[39] The valuetype of a primary key must not have private state members
[40] The valuetype of a primary key must not have members that are interfaces
[41] The valuetype of a primary key must have at least one state member
[42] Contraints [39], [40], and [41] apply recursively to valuetype members that are valuetypes
[39, 40, 41, 42] isAcceptableKeyType (type)
isAcceptableKeyType (valueType: ValueDef): Boolean
{ valueType.contents.forAll
(c/c.oclIsTypeOf(ValuefMemberDef) implies c.OclAsType (ValueMemberDef).isPublicMember)
 and valueType.contents.forAll (not oclIsKindOf (InterfaceDef))
 and valueType.contents.exists (oclIsTypeOf(ValueMemberDef))
 and valueType.contents.forAll (c / c.oclIsKindOf (ValueDef) implies isAcceptableKeyType (c))
[43] Given a home definition H that manages a component type T, and given a home definition H' that manages a
     component type T', such that H' is derived from H, then T' must be identical to T or derived (directly or indirectly)
     from T.
[44] If H or one of its ancestors defines a primary key K and H' defines a primary key K', then K' must be identical to or
     derived (directly or indirectly) from K.
[43,44]
NOTE: Previously-defined additional OCL operation "descendsFrom" and new additional OCL operation "primaryKey" are used:
context HomeDef inv:
        self.base->forAll (baseHome | self.manages.descendsFrom (baseHome.manages) and
        primaryKey (self)->notEmpty implies
        primaryKey (self).type.descendsFrom(primaryKey(baseHome).type) )
primaryKey (home : HomeDef) : PrimaryKeyDef
{ if home.key->isEmpty then
        if home.base->isEmpty then
                 result = home.key
```

```
else
                 primaryKey (home.base)
        endif
else
        result = home.key
endi f }
[45] Basic ComponentDef objects shall not have ports and do not inherit from other components.
[45] context ComponentDef inv:
        self.isBasic implies
                 facets->isEmpty and receptacles->isEmpty and
                 emitss->isEmpty and publishess->isEmpty and consumess->isEmpty and
                 sinkss->isEmpty and sourcess->isEmpty and
                 base->isEmpty
[46] HomeDef objects of basic ComponentDef have only factories and finders, do not inherit from other homes, and
     manage only basic components.
[46] context HomeDef inv:
manages->isBasic implies (key->isEmpty and base->isEmpty and manages.isBasic)
[47] If StreamTypeDef object is a constructed stream then its multiplicity must be more than one, in any other case the
     multiplicity is null.
[47] context StreamTypeDef inv:
if self.kind = CONSTRUCTED_STREAM
         then
                 groupedTypes.size() > 0
else
        groupedTypes.size() = 0
endif
[48] None of the StreamTypeDesf of kind RAW STREAM can be grouped
[48] context StreamTypeDef inv:
if\ groupedTypes.size() > 0
        then
                 self.allInstances () -> forAll ( s | s.kind <> RAW_STREAM)
else
        groupedTypes.size() = 0
endif
```

7.4 CIF Metamodel

A CORBA Component encapsulates its internal representation and implementation. The Component Implementation Framework (CIF) metamodel defines the programming model for constructing component implementations described in Component Implementation Definition Language (CIDL). CIDL is a declarative language for describing the structure and state of component implementations (for more information please refer to the document formal/06-04-01). Component-enabled ORB products generate implementation skeletons from CIDL definitions. Component builders extend these skeletons to create complete implementations.

CIF metamodel package obviously depends on the ComponentIDL package (see Figure 7.1) since its main purpose is to enable the modeling of implementations for components specified using the ComponentIDL definitions. The extended metaclasses ComponentDef, HomeDef and ComponentFeature from the ComponentIDL package are indicated with gray color in Figure 7.8.

The CIF metamodel represented in Figure 7.8 updates the metamodel defined in the CORBA Component Specification (formal/06-04-01). The updated CIF metamodel contains a new metaclass CompositionDef. This metaclass provides means for modeling component implementation as a composition of artifacts and will be explained in the next section.

To avoid unneeded complexity and misunderstanding metaclasses *ArtifactDef* and *Policy* have been deleted from the original CIF metamodel. To conform to composition definition in formal/06-04-01 (section 8.2.5) metaclasses *HomeImplDef* and *ComponentImplDef* have been renamed as *HomeExecutorDef* and *ComponentExecutorDef*.

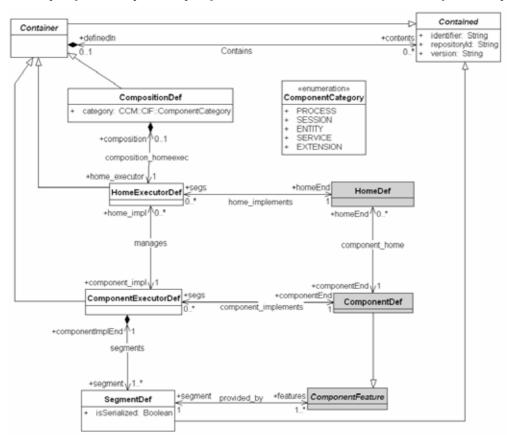


Figure 7.8 - Component Implementation Framework Metamodel

The term executor is used to indicate the programming artifact that supplies the behavior of a component or a component home. In general, the terms executor or component executor refer to the artifact that implements the component type, and the term home executor refers to the artifact that implements the component home.

CIF metamodel comprises a set of artifacts that must exhibit specific relationships and behaviors in order to provide a proper implementation. An overview on these is to be seen in Figure 7.8 and their meaning is explained in the following.

7.4.1 Composition

The description of a component implementation is a description of aggregate entity, of which the component itself may be a relatively small part. To denote the set of artifacts that constitute the unit of component implementation, the metaclass *CompositionDef* is defined. *CompositionDef* inherits from the *ContainerDef* metaclass and specifies the following metaclasses: *HomeExecutorDef*, *ComponentExecutorDef* and *HomeDef* (from ComponentIDL metamodel). The name of the *CompositionDef* identifies the name of a scope within the contents of the composition (HomeExecutorDef,

ComponentExecutorDef and HomeDef) are contained. The attribute "category" of the CompositionDef identifies the life cycle category of the component implementation ComponentExecutorDef supported by the composition. The attribute has a type ComponentCategory defined as an enumeration type contained five possible component categories: service, session, process, entity and extension. The component categories service, session, process and entity are defined and specified in formal/06-04-01, the extension category is added to the CIF metamodel for indication of vendor specific extensions done for a component implementation. For example, implementing the QoS extension can be done in a proprietary way by modifying the container. The QoSforCCM Submission defines concepts for developing and integrating such extension for CCM in a standard way. The extended components differ from plain application components and should be deployed into containers of a particular type (container category). This type is the extension container type as defined in section 5.9 of the QoSforCCM Submission.

The most important properties of the component categories are briefly described in the following:

- Service: no state, no identity, behavior
- Session: transient state, identity (which is not persistent), behavior
- · Process: persistent state, persistent identity, behavior, which may be transactional
- Entity: persistent state, identity, which is architecturally visible to its clients through a primary key declaration, behavior, which may be transactional
- Extension: vendor specific

7.4.2 Component and Home Executors

The metaclass *ComponentExecutorDef* is used to model an implementation for a given component type. It specifies an association to *ComponentDef* to allow instances to point exactly to the component the instance is going to implement. A *ComponentExecutorDef* always has exactly one ComponentDef associated while each ComponentDef might be implemented by different *ComponentExecutorDef* metaclass instances. *ComponentExecutorDef* is specified as being a Container, by doing so, instances are able to contain other definitions.

The ComponentExecutorDef definition optionally specifies executor segments (SegmentDef metaclass), which are physical partitions of the component executor, encapsulating independent state and capable of being independently activated. Segments are described in the next section. The only definitions that are allowed to be contained by a ComponentExecutorDef are instances of SegmentDef.

The metaclass *HomeExecutorDef* is used to model home executors (implementations). The name of the home executor is used as the name of the programming artifact (e.g., the class) generated by the CIF as the skeleton for the home executor. The contents of the *HomeExecutorDef* describe the relationships between the *HomeExecutorDef* and other elements of the composition, determining the characteristics of the generated home executor skeleton. Each instance of *HomeExecutorDef* in a model implements exactly one instance of *HomeDef*. This relation is modeled by the association implements between both metaclasses. *HomeExecutorDef* inherits from the abstract metaclass Container and manages exactly one *ComponentExecutorDef*, this relation is modeled by the association "*manages*".

7.4.3 Segments

A component implementation may be monolithic or segmented. A monolithic component implementation is a single artifact. A segmented component implementation is a set of physically distinct artifacts. Each segment may have a separate abstract state declaration. Each segment must provide at least one facet defined on the component definition. The

life cycle category of the composition must be entity or process if the component implementation specifies segmentation. The primary purpose for defining segmented component implementations is to allow requests on a subset of the component's facets to be serviced without requiring the entire component to be activated.

The metaclass SegmentDef is used to model a segmented implementation structure for a component implementation. This means that the behavior for each facet (ComponentFeature abstract metaclass) can be provided by a separate segment of the component implementation (most likely a separate programming language class in the code generated by the CIF tools) if necessary. Instances of SegmentDef are always contained in instances of ComponentExecutorDef and therefore are derived from Contained. SegmentDef has an association to ComponentFeature so that instances must point to facets of a component which the segment is going to provide. The attribute isSerialized is used to indicate that the access to segment is required to be serialized or not.

The new CCM specification, version 4.0 obsoletes the original idea of component segmentation defined in preexisting version and allows composition and decomposition on any level, and therefore the ability to add another level of decomposition on the lowest level. This specification is based on the latest CCM specification and considers any level of component decomposition; this concept is defined in the Deployment and Configuration metamodel described in the next section.

7.4.4 CIF Constraints

There are no further additions or constraints on the CIF metamodel.

7.5 Deployment and Configuration Metamodel

Component implementations may be packaged and deployed. A Component package maintains one or more deployable implementations of a component. It may be installed on a computer or grouped together with other components to form an assembly. A component assembly is a group of interconnected components represented by an assembly package. Component and assembly packages are provided as input to a deployment tool. Based on deployment descriptors and user input, a deployment tool installs and activates component and home instances; it configures component instance properties and connects them together via interface, event or stream ports.

The original CCM 3.0 Specification (formal/02-06-65) standardized deployment and configuration process for CCM applications in the section "Packaging and Deployment": deployment process steps, architecture and also deployment descriptors. Deployment descriptors are XML descriptions of component and assembly packages contents and other deployment information used by a deployment tool. One way for reducing the complexity of the deployment and configuration process of CCM components in the distributed environment is to have an expressive and robust metamodel and specific notation for modeling of deployment and configuration information, which can enable the automation of the entire deployment process of CCM applications (e.g., by generation of deployment descriptions automatically).

However, the original CCM specification defines neither a conceptual base for describing deployment and configuration requirements of components, nor a high level notation for the presentation of resulting models. The Deployment and Configuration of Component-based Distributed Applications (D&C) specification (formal/06-04-02) defines metadata and interfaces to facilitate the deployment and configuration of component-based applications into heterogeneous distributed target systems in general, in platform-independed manner. The original CCM 3.0 Specification (formal/02-06-65) has since been superceded by the new CCM 4.0 specification (formal/06-04-01), which describes mappings and extensions of the platform-independent model for Deployment and Configuration defined in formal/06-04-02 to CCM, but these mappings and extensions are not based on the defined in CCM 4 standard MOF metamodel. The reason was that at time of mapping definition some important concepts like component instance or implementation needed as conceptual base for deployment and configuration data definition were missing in the CCM metamodel. Thus, additional concepts for modeling of deployment and configuration data for CCM applications were defined and will be introduced in this section

as a deployment metamodel. In that connection we tried to consider deployment information and concepts defined in both existing standards: D&C and CCM 4.0 and combine them together to provide a support for new deployment tools for CCM applications.

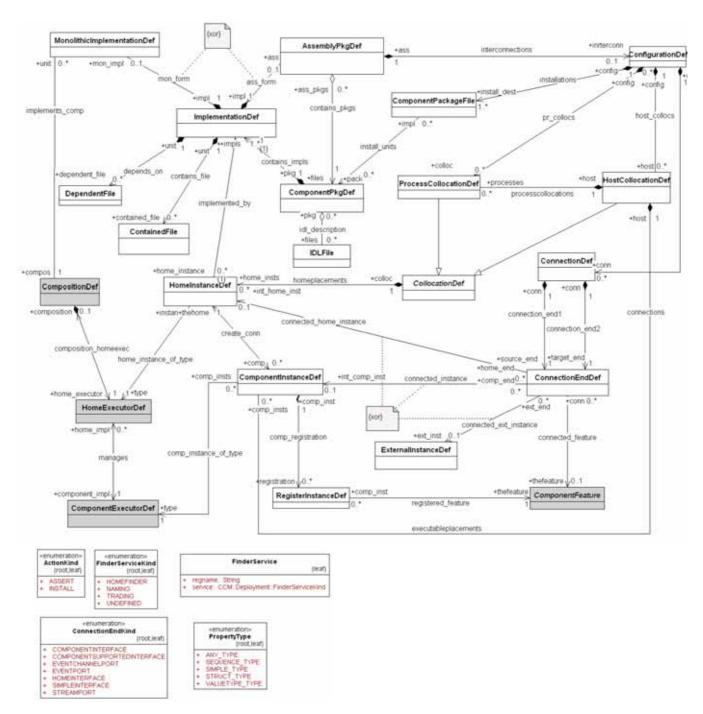


Figure 7.9 - Deployment metamodel: main diagram

The Deployment and Configuration metamodel defines a set of modeling elements represented as metaclasses and extends the existing CCM metamodel by these new metaclasses. In order to be able to model deployable CCM applications a concrete syntax must define the specific notation rules for the graphical representation of defined modeling language (metamodel). In our case we use UML 2: the UML Profile for Deployment and Configuration of CCM applications that will be introduced in the next section supports the representations of CCM deployment and configuration concepts in UML 2 models.

Deployment metamodel package depends on the CIF package (see Figure 7.1) since its main purpose is to enable the modeling of component packages and assemblies, which contain deployable implementation artifacts and instances of component and home implementations specified in CIF. Figure 7.9 shows all of the metaclasses and relationships defined in the Deployment metamodel package. The extended CIF metaclasses *ComponentFeature*, *CompositionDef*, *ComponentExecutorDef* and *HomeExecutorDef* are identified with gray color.

7.5.1 Implementations

A component package of a CCM application represented by the metaclass *ComponentPkgDef* may contain a set of alternative implementations for one component (see association "realized" between *ComponentPkgDef* and *ComponentDef* metaclasses), for example, implementations for different operating systems, compilers, or ORBs, or different programming language implementations like JAVA or C++. These implementations, which contain descriptive information about a particular implementation of the software, are physical units of deployment process and represented by the metaclass *ImplementationDef*.

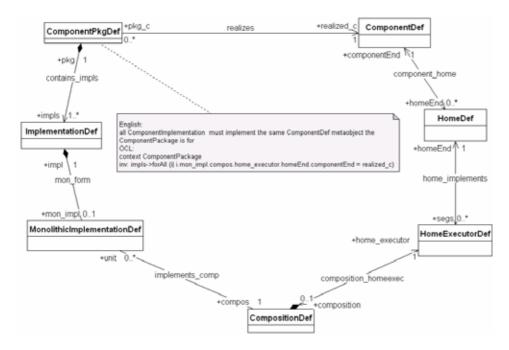


Figure 7.10 - Component package and Implementations

The D&C specification defines two types of component implementations: monolithic or assembly based implementations. A monolithic implementation is contained in an artifact (e.g., an executable file or library as a result), an assembly based implementation is a set of interconnected sub-component implementations. The monolithic implementation is represented by the metaclass MonolithicImplementationDef, assembly based implementation is represented by the metaclass *AssemblyPkgDef*.

The metaclass *CompositionDef* (see ComponentIDL metamodel) describes internal implementation structure of a *MonolithicImplementationDef*: for each monolithic component implementation one composition description must be defined.

The ImplementationDef metaclass is described by further ContainedFile and DependentFile, metaclasses, which are introduced below.

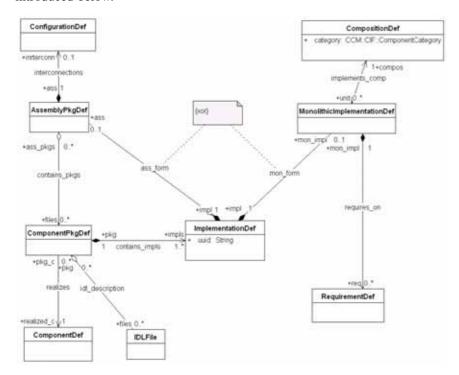


Figure 7.11 - ImplementationDef description

The *ImplementationDef* has the attribute "uuid" that uniquely identifies each instance of the *ImplementationDef* metaclass in a model. The *ImplementationDef* may have properties (e.g. configuration properties) or non-functional properties (e.g. QoS-properties), this feature the metaclass inherits from the metaclass *PropOwnerDef* (see Figure 7.13).

The *ComponentPkgDef* metaclass can point to the IDL file (metaclass *IDLFile*) containing an IDL definition of the component's (or home's) interface definition. A component package can be described by properties like author, titel or license information. These properties are defined using the abstract metaclass *PropOwnerDef* (see Figure 7.13).

The *RequirementDef* metaclass is used to specify features requested by component implementations (*ImplementationDef*) like compiler type, programming language, in which the *ImplementationDef* is realized; or type of operational system (os) that the ImplementationDef will work with. This features are described as properties, which the *RequirementDef* metaclass inherits from the abstract metaclass *PropOwnerDef* (see Figure 7.13).

The *ContainedFile* metaclass points to a file that implements the component, for example, a DLL or a .class file. The "*codetype*" attribute (Figure 7.14) specifies the type of code, the "*entrypoint*" attribute is used to specify an entry point to the code and the attribute "*entrypointusage*" is used to describe how to use (i.e. invoke) the code.

The *DependentFile* metaclass is used to specify environmental or other file dependencies of the ImplementationDef. When the attribute "action" is set to "assert" (see the enumeration ActionKind Figure 7.9), the installation process must verify that the dependency exists in the environment. If the attribute is set to "install", the installation process must install the dependency file if it does not already exist.

The *IDLFile* metaclass points to an IDL file. The IDL file is optional: some tools that deploy and execute CCM applications might need the IDL description to interact with the ports of the application's component interface.

The *ContainedFile*, *IDLFile* and *DependentFile* metaclasses are derived from the abstract metaclass File that defines general information about files like file name, file location, etc (see Figure 7.14).

7.5.2 Assembly Package

An assembly package as a main top object for deployment process. Assembly package may contain component packages and one description of the initial configuration of a CCM application. An initial configuration is a set of interconnected component implementation instances often called as an assembly; it is a template for instantiating a set of component implementations make up the application and connecting them to each other at run time. This template or description is used by deployment tools as a main input.

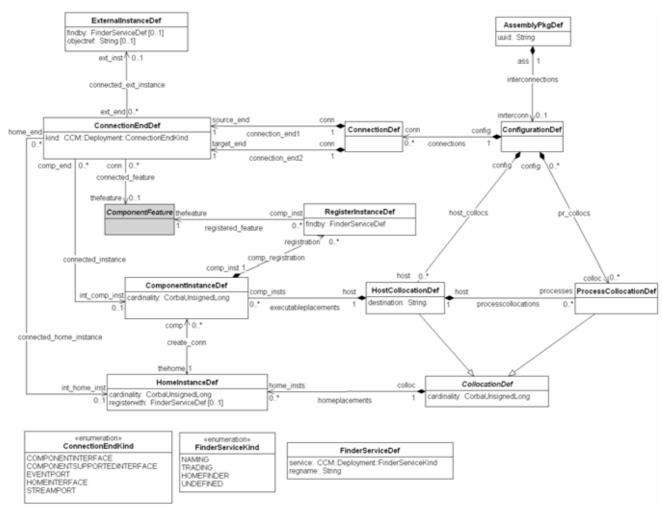


Figure 7.12 - Assembly package description

Figure 7.12 represents the assembly package description: the metaclass *AssemblyPkgDef* that uniquely identified by the attribute "*uuid*" lists the component packages (*ComponentPackageDef*) that may be included in the assembly package and contain information regarding a component and home implementation. *AssemblyPkgDef* describes a possible initial configuration description of sub component implementation instances at the runtime (metaclass *ConfigurationDef*). The *ConfigurationDef* metaclass describes a template for instantiating of an assembly.

The ConfigurationDef metaclass specifies further metaclasses: ProcessCollocationDef, HostCollocationDef, ComponentPackageFile and Connection.

Implementation instances of an application can be deployed either to one single host (host collocation) or different hosts; they may be executed in one single process (process collocation) or in different processes, which can be run on one or several hosts. The metaclasses *ProcessCollocationDef* and *HostCollocationDef* define these two different locality kinds. The abstract metaclass *CollocationDef* is a parent class for both metaclasses, its attribute "cardinality" specifies how many instances of the process or host collocation may be deployed. If the cardinality is greater than 1, and there are connections to components and homes within the collocation, then connections will be made to corresponding components or component homes within each instance of the collocation.

The *ProcessCollocationDef* metaclass specifies a group of home (*HomeInstanceDef* metaclass) and associated component (*ComponentInstanceDef* metaclass) instantiations that are to be deployed together to a single process.

A *HostCollocationDef* metaclass specifies a group of component instances that are to be deployed together to a single host.

The *ConnectionDef* metaclass describes how instances of deployed component and home implementations have to be initially connected to each other at the run time. The *ConnectionDef* is specified by two connection ends (*connection_end1* and *connection_end2* associations): one target and one source end. Both are described by the metaclass *ConnectionEndDef* and its attribute "*kind*", which indicates the kind of a connection end (*ConnectionEndKind*). There are several kinds of connection ends:

- COMPONENTINTERFACE is used to specify a connection between component uses and provides ports
- COMPONENTSUPPORTEDINTERFACE is used to specify a connection between component with a supports interface and a uses port
- HOMEINTERFACE is used to specify a connection between a home with an interface and a uses port.
- EVENPORT is used to connect a component consumes port to event producer
- STREAMPORT is used to connect a component consumes port to stream producer

The *ConnectionEndDef* is associated (association "connected_feature") with the abstract metaclass *ComponentFeature* defined in the ComponentIDL metamodel (see Figure 7.7) and generalized real component and component ports.

Each Connection connects two component instances via ports (ComponentFeature metaclass). The ComponentInstanceDef metaclass is used to describe the connected component instance created by its home instance (HomeInstanceDef metaclass). The attribute "cardinality" is used to specify how many instantiations of a component or home may be deployed. The attribute "registerwith" of the HomeInstanceDef instructs the installation process how to register the home and has the type of metaclass FinderServiceDef, which describe such register information.

The *RegisterInstanceDef* metaclass is used to specify that a component instance has to be registered after it is created. The attribute "*findby*" points to the registration kind (e.g. naming service or trader), its type *FinderServiceDef* is introduced below. The component type of the registered instance, provided interfaces or published events are described by the metaclass *ComponentFeature*.

The *FinderServiceDef* metaclass is used to resolve a connection between two instances. Its attribute "*service*" tells how to locate a party, usually a component, interface, or home involved in the connection. In our case (see Figure 7.11), it could be located in a naming service (NAMING), in a trader (TRADING), by a home finder (HOMEFINDER) or by an undefined service (UNDEFINED).

7.5.3 Properties

The *PropertyDef* metaclass (Figure 7.13) specifies attribute settings of elements. Properties can be used at deployment time to configure home or component instances. Implementations may also have properties. The abstract metaclass *PropOwnerDef* specifies following property owners: *ComponentInstanceDef*, *HomeInstanceDef*, *AssemblyPkgDef*, *ComponentPkgDef*, *ImplementationDef*, *MonolithicImplementationDef* and *RequirementDef*.

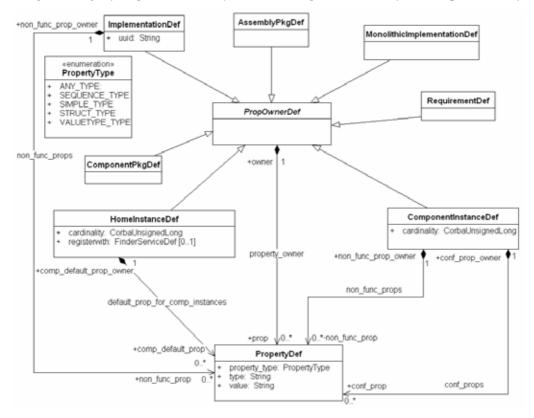


Figure 7.13 - Properties description

Each property has a property type defined as an *any* (ANY_TYPE), *simple* (SIMPLE_TYPE), *sequence* (SEQUENCE_TYPE), *struct* (STRUCT_TYPE) or *valuetype* (VALUE_TYPE) (see attribute "*property_type*" and the metaclass *PropertyType*). The simple property describes a single primitive BaseIDL type. The sequence property corresponds to a BaseIDL sequence, the struct corresponds to a BaseIDL struct, and the valuetype property corresponds to a BaseIDL valuetype.

7.5.4 Files

A Component or Assembly packages may contain descriptors and a set of files. The descriptors describe the characteristics of packages and point to their various files. Figure 7.14 represents different file metaclasses: *ComponentPackageFile* points to component files, which are component packages, included in one assembly, *IDLFile*

describes file that contain IDL description, *DependentFile* specifies environmental or other file dependencies of an *ImplementationDef* metaclass and *ContainedFile* (see also Section 7.5.1) specifies a file which contains the component implementation (e.g. DLL-File). All file metaclasses inherits from the abstract metaclass *File*, which has two attributes: "filename" and "location".

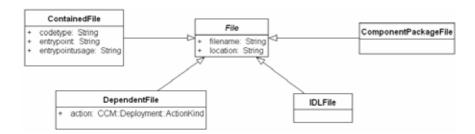


Figure 7.14 - File description

7.5.5 Containment

The following UML class diagram describes the derivation of the Deployment and Configuration metamodel elements from the BaseIDL Container and Contained elements:

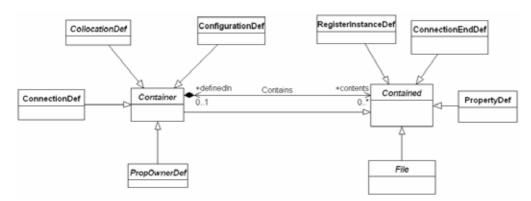


Figure 7.15 - Deployment and Configuration containment

7.5.6 Deployment Constraints

[49] A ComponentPkgDef may contain different Implementation objects that realize the same ComponentDef [49] context ComponentPkgDef inv:

impls->forAll (i/i.mon_impl.compos.home_executor.homeEnd.componentEnd = realized_c)

7.6 CCMQoS Metamodel

The modeling of non-functional properties such as QoS properties is defined in a platform independent way in the specification "UML Profile for Modeling Quality of Service and Fault Tolerance Characteristics and Mechanisms" (ptc/05-05-02). Chapter 8 of that specification defines a comprehensive metamodel for the description of QoS properties. The modeling of QoS properties for CORBA Components requires the definition of a link between QoS metamodel and CCM metamodel. This link is defined in the metamodel package CCMQoS. The QoS metamodel consists of three

packages: the QoSCharacteristics (defines the model elements for the description of QoS Characteristics); the QoS Constraints package (defines the modeling elements for the description of QoS contracts and constraints) and the QoS Levels package (includes the modeling elements for the specification of QoS modes and transitions.

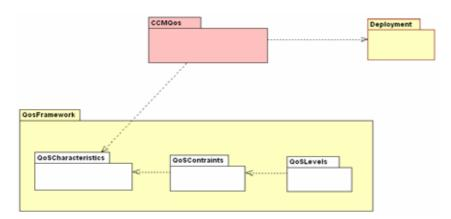


Figure 7.16 - CCMQoS package dependencies

The QoSCharacteristics metamodel defines a metaclass *QoSContext* that allows describing the context of quality expression (for more information please refer to ptc/05-05-02). We use this metaclass to describe QoS properties for CORBA Component and link it to the CCM metamodel (the Deployment metamodel is extended) by defining an additional metaclass *Binding*. The *Binding* metaclass has two attributes: "name" (the name of the *Binding*) and "CCMQoS metamodel: Bindingmandatory" (if "true" then the QoS property is bound in any case).

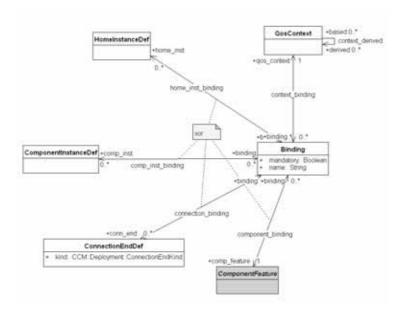


Figure 7.17 - CCMQoS metamodel: Binding

Due to the fact that definition of QoS properties for CORBA Components may have different scopes different links for QoS properties need to be defined. So, the metaclass Binding (see Figure 7.17) correlates a *QoSContext* with a component feature definition (*ComponentFeature*), or a *ComponentInstanceDef*, or a *HomeInstanceDef* or a *ConnectionEndDef*.

Binding the *QoSContext* to the *ComponentFeature* makes QoS property applicable for the component type. This means that also all instances of this component type are related to the *QosContext*. The binding of the *QoSContext* to the *ComponentInstanceDef* makes QoS properties relevant to only a specific component instance but for the component instance in general. The binding the *QoSContext* to the *HomeInstanceDef* makes QoS properties relevant to a group of component instances that are managed by a specific home instance. The binding of the *QoSContext* to a *ConnectionEndDef* make QoS properties only relevant to a specific port of a component instance.

8 UML Profile for CORBA and CORBA Components

The UML Profile for CORBA and CORBA Components (CCM profile) defines limited extensions to the reference UML2 metamodel with the purpose of adapting the UML metamodel to the CORBA Components. The extension done by this profile does not change the UML2 metamodel, and keeps its semantics.

In UML2, profiles are packages that structure UML extensions. The principal extension mechanism in UML2 is the concept of stereotype. Stereotypes are specific metaclasses, having restrictions and the specific extension mechanism.

Additional semantics can be specified using Stereotype properties ("attributes" in UML2, "tagged values" in UML1.x) and constraints in the context of a profile.

A UML profile extends parts of the UML metamodel in a constrained way. All new modeling concepts must be supported by UML modeling elements. The new attributes must respect the semantic of UML modeling elements. All associations are binary associations. We are not able to redefine features, but we can add new features (meta attributes of stereotypes). UML metaclasses are extended by stereotypes, using a mechanism called extension.

For the Profile specification we use both graphical and tabular notations. To be able to interchange CCM Profile between tools, together with models to which they have been applied, the Profile is defined as an interchangeable UML model (by using the UML XMI interchange mechanisms):

- The metaclass extensions are expressed via UML class diagrams.
- A Profile is a kind of UML Package that extends the UML metamodel.
- A stereotype is a limited kind of metaclass that cannot be used by itself, but must always be used in conjunction with
 one of the metaclasses it extends. Each stereotype is expressed via a stereotyped with <<stereotype>> Classifier box.
 All classes, which define stereotypes and extend the UML metamodel, are indicated with yellow color; all original
 metaclasses from the UML metamodel are indicated with white color on represented following class diagrams.
- When a stereotype is applied to a model element, the values of the properties may be referred to as tagged values.
- Like a class, a stereotype may have properties, which may be referred to tag definitions.
- Each stereotype is a client in a UML Extension with the UML metaclass that it extends. This Extension (UML Association) is stereotyped with <<extends>>.
- · Generalization Relationships among stereotypes are expressed in the standard UML manner.

An alternative and usually more compact way of specifying stereotypes and tags is using tables. The columns of the stereotype specification table are defined as follows:

- Stereotype: the name of the stereotype and in parenthesis "()" the name of the metaclass or association between two metaclasses from the CCM metamodel (Profile to Metamodel mapping), which instances are represented by this stereotype in UML models.
- Base Class: the UML metamodel element that serves as the base for the stereotype.
- Parent: the direct parent of the stereotype being defined (NB: if one exists, otherwise the symbol "NA" is used).
- Tags: a list of all tags of the tagged values that may be associated with this stereotype (or NA if none are defined).
- Constraints: a list of constraint numbers applied to the stereotype.

Constraints represent semantic information attached to an element. A list of constraints associated with a stereotype is expressed in English and OCL separately from the stereotypes and tags specification. The following OCL convenience operations are used in the CCM Profile specification; they were defined in the UML1.3 Profile for CORBA and adopted for this specification in order to produce more compact and readable OCL:

For Element:

[1] The operation all Stereotypes results in a Set containing the Element's Stereotype and all Stereotypes inherited by that Stereotype (as opposed to all Stereotypes inherited by the Element).

```
context Element inv:
allStereotypes : Set(Stereotype);
allStereotypes = self.stereotype->union (self.stereotype.generalization.parent.allStereotypes)
```

The operation is Stereotyped determines whether the Model Element has a Stereotype whose name is equal to the input name.

```
context Element inv:
isStereotyped: (stereotypeName: String): Boolean;
self.stereotype.name = stereotypeName
```

The operation is Stereokinded determines whether the Model Element has a Stereotype whose name is equal to the input name or if it has a Stereotype one of whose ancestors' name is equal to the input name.

```
context Element inv:
isStereokinded : (stereotypeName : String) : Boolean;
self.allStereotypes->exists (stereotype / stereotype.name = stereotypeName)
```

Some abstract Stereotypes are defined and, in keeping with UML notation, abstractness is denoted by italicizing the Stereotype's name; they cannot be instantiated. The abstract Stereotypes are useful for avoiding repetition in multiple Stereotypes that logically have common properties.

Profile Structure

The general structure of the CCM profile model is the same as the general structure of the CCM metamodel and is shown in Figure 8.1:

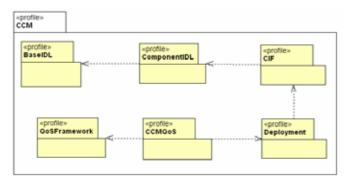


Figure 8.1 - CCM Profile package structure

8.1 BaseIDL Profile

This chapter is the normative definition of the CORBA plain (BaseIDL) Profile of UML. It consists of a UML model, showing extensions to UML (stereotypes) using the notation described in the previous chapter. This is followed by a tabular description of the Profile and defined constraints.

8.1.1 CORBA Module, Interface, Value, Constant Stereotypes

An IDL module is represented by a UML package (from Kernel) stereotyped as <<CORBAModule>>. IDL module containment (nesting) is modeled by Namespace containment of one <<CORBAModule>>-stereotyped UML package within another.

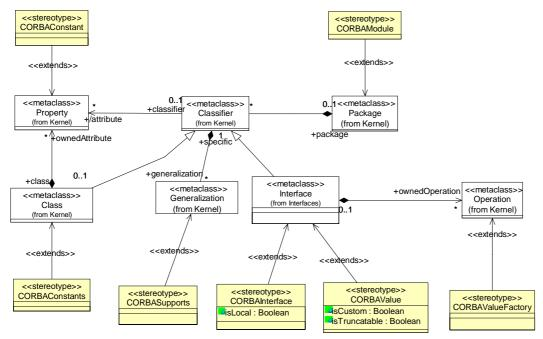


Figure 8.2 - BaseIDL Profile: Extended UML classes (I)

CORBA interfaces are represented using a UML Interface (from Interfaces) stereotyped as <<CORBAInterface>>. Local interfaces are represented using the tagged value "isLocal" = TRUE.

CORBA value types are represented by a UML Interface stereotyped as <<CORBAValue>>. CORBA custom value types are represented by the tag "isCustom" and truncatable value types are represented by the tag "isTruncatable".

CORBA interfaces and value types may have attributes and operations.

Attributes are represented as UML Properties (Attributes) - as usual in UML, each IDL operation is represented as a UML Operation. A value type factory operation , which is some kind of constructor, is represented using a UML Operation that is stereotyped <<CORBAValueFactory>>.

Values may be derived from other values and can support an interface. The support by a value type of an IDL interface type is represented by a Generalization relationship, which is stereotyped <<CORBASupports>>.

An IDL constant is modeled as a stereotyped with <<CORBAConstant>> UML Property, with the constant value expression represented by the Property's attribute "default" (default: String [0..1]).

For constants defined within a CORBA module scope a new stereotype <<CORBAConstants>> for UML Class is introduced. The name of the Class must be "Constants."

The UML notation of a CORBA module for the following IDL example is shown in Figure 8.3.

```
module Parent
{

module Child1 {};

module Child2
{

module Grandchild {};

};

};

**CORBAMOdule**

**CORBAMOdule**
Child1

**CORBAMOdule**
Child2

**CORBAMOdule**
Child2

**CORBAMOdule**
Child2
```

Grandchild

Figure 8.3 - CORBA Module notation

The UML notation of an interface for the following IDL example is shown in Figure 8.4:

```
interface TestInterface
{
    struct TestStruct
    {
        string Member1;
    };
    attribute string MyStringAttr;
    attribute TestStruct MyStructAttr;
    void MyOp1( in string str, inout TestStruct t);
    boolean MyOp2( inout TestStruct t);
};

**COREAInterface**
TestInterface**
TestInterface*
```




Figure 8.4 - Example Interface containing a Struct

The UML notation for a CORBA value type for the following IDL example is shown in Figure 8.5:

```
interface PrettyPrint
{
       string print();
};
valuetype Time
      public short hour;
      public short minute;
};
valuetype Date
      public short day;
      public short month;
      public short year;
};
valuetype DateAndTime : Time supports PrettyPrint
{
      private Date the_date;
       factory init( in short hr, in short min);
      Date get_date();
};
```

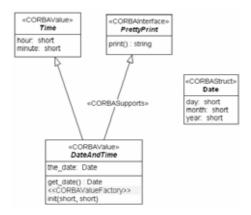


Figure 8.5 - Valuetype example

The UML notation for CORBA constants for the following IDL example is shown in Figure 8.6:

Figure 8.6 - Constant example

8.1.2 Other stereotypes: CORBA Types

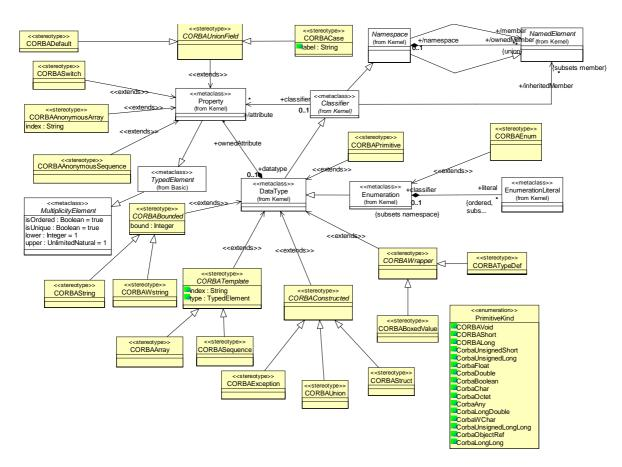


Figure 8.7 - BaseIDL Profile: Extended UML classes (II)

An UML DataType (from Kernel) is a type whose instances are identified only by their value. A DataType is a special kind of classifier, similar to a class and may contain attributes to support the modeling of structured data types.

CORBAPrimitive

The CORBA basic and other types are represented by the UML DataType with the <<CORBAPrimitive>> stereotype in the "CORBA" package. This package also contains the base types for CORBA interfaces and value types.

The following <<CORBAPrimitive>>-stereotyped UML DataTypes are introduced in the package "CORBA.", their semantics is defined in Chapter 3, "OMG IDL Syntax and Semantics," of the CORBA/IIOP Specification.

- short
- long
- longLong
- double
- longDouble

- unsignedShort
- unsignedLong
- unsignedLongLong
- any
- boolean
- octet
- void
- char
- wchar
- float
- string
- wstring

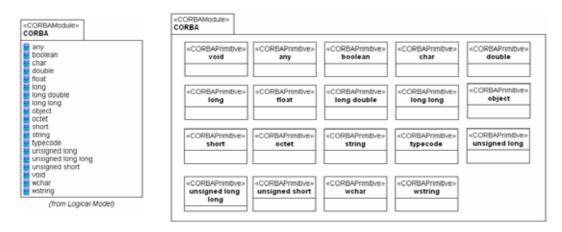


Figure 8.8 - CORBA package

The extended UML metamodel contains an abstract stereotype <<CORBAConstructed>>, which is a generalization of <<CORBAStruct>>, <<CORBAUnion>> and<<CORBAException>> stereotypes. Each of them shares the characteristics of having ordered named elements of some CORBA type. Each member of a constructed type that is either of a CORBA basic type or user defined type is represented as a UML Property (Attribute) by the Data Type. The order of members is represented by the attribute "isOrdered" of the UML Property class, which inherits this attribute from the metaclass MultiplicityElement (see Figure 8.7). This attribute specifies whether the values in an instantiation of this element are sequentially ordered. Default value is true. The integer value N of the member's order is the position of this member inside the <<CORBAConstructed>> class declaration. How to obtain the integer value N is depended on the UML tool that realizes the Profile.

CORBAEnumeration

IDL enumerations consist of ordered lists of identifiers and are represented by UML Enumeration stereotyped as <<CORBAEnum>> whose values are enumerated in the model as enumeration literals. An example of <<CORBAEnum>> contents is represented in Figure 8.9.

The type and initial numeric values of the UML Attributes representing enumeration elements may be omitted in the notation, as the type is always short, and the initial Value can be deduced from the ordering of the Attributes.

CORBAUnion

IDL union definitions are represented by a UML DataType stereotyped as <<CORBAUnion>>.

Each member of the IDL union is represented by the abstract class CORBAUnionField that extends a UML Property. The astract stereotype <<CORBAUnionField>> is specialized to the concrete stereotypes <<CORBADefault>> and <<CORBACase>>.

The discriminator type is represented as an additional Property of the <<CORBAUnion>>, which is stereotyped as a <<CORBASwitch>>. This Property has always the name "discriminator". Case labels are referred to the defined type of the discriminator. Each member of an IDL union is represented as a UML Property (Attribute) and stereotyped either <<CORBADefault>> or <<CORBACase>>. <<CORBACase>>-member has a Tag "label" attached with its label name value being the case label for this member in the union declaration. For union declarations in which there is a default case, the <<CORBADefault>>-member is used.

```
enum Contents
{
      INTEGER CL;
      FLOAT CL;
      DOUBLE CL;
      COMPLEX CL;
      STRUCTURED CL;
};
union Reading switch (Contents)
      case INTEGER CL: long a long;
      case FLOAT CL:
      case DOUBLE CL: double a double;
      default: any an any;
};
union ValOpt switch (boolean)
      case TRUE: PropertyValue pv;
};
```

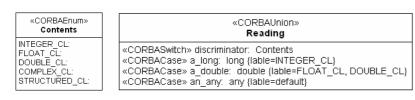


Figure 8.9 - Union example (a)

Figure 8.10 - Union example (b)

CORBAStruct

IDL struct definitions are represented by a UML DataType stereotyped as <<CORBAStruct>>. Each member of the IDL struct can be represented as a UML Property (Attribute) or as an Association (for user-defined typed members) as shown in Figure 8.11 and Figure 8.12.

```
struct Fraction
           double numeric;
           string alphabetic;
  };
  struct Problem
  {
           string expression;
           Fraction result;
           Boolean correctness;
  };
                    «CORBAStruct»
«CORBAStruct»
                      Problem
  Fraction
                  expression: string
numeric: double
                  result Fraction
alphabetic: string
                  correctness: boolean
```

Figure 8.11 - Struct example

A CORBA struct can act as the namespace (see Figure 8.7 metaclass Namespace) for following CORBA types: structs, unions, and enums. Only these three types can be defined within struct's scope. Nesting of elements limits the visibility of the element to within the scope of the namespace of the containing struct and is used for reasons of information hiding.

The following example demonstrates alternative UML representations of the nested struct B:

```
struct A
 {
          struct B
                    short k;
                    long j;
          } p;
          string q;
 };
        «CORBAStruct»
                                       «CORBAStruct»
                                                             «CORBAStruct»
p: B
q: string
                                                                  A::B
                                      р: В
              «CORBAStruct»
                                                           j: long
                  A::B
                                      q: string
                                                           k: short
              long
            j: long
k: short
                                                        «CORBAStruct»
       «CORBAStruct»
                                                             A::B
              Α
                                                  0..1
                                                        long
       q: string
                                                       k: short
```

Figure 8.12 - Alternative Struct representations with nested elements

CORBAException

IDL exception definitions are represented by UML DataType stereotyped as <<CORBAException>>. Each member of the IDL Exception is represented as a UML Property. exceptions, like structures, create a namespace, so the exception member names need be unique only within their enclosing exception. Exceptions are types but cannot be used as data members of user-defined types.

The following IDL can be represented in UML as in Figure 8.13:

```
exception Failed {};
   exception RangeError
           unsigned long supplied val;
           unsigned long min permitted val;
           unsigned long max permitted val;
   };
   interface Unreliable
           void can fail() raises (Failed);
           can also fail ( in long 1) raises ( Failed, RangeError );
   };
    «CORBAException»
                          «CORBAException
       RangeError
                             Failed
supplied_val: unsigned long
min_permitted_val: unsigned long
max_permitted_val: unsigned long
             «CORBAInterface»
                Unreliable
         can_fail(): void
         can_also_fail(long): void
         RangeError
```

Figure 8.13 - Exception example

The extended UML metamodel contains an abstract stereotype <<CORBATemplate>>, which is a generalization of <<CORBAString>>, <<CORBAWstring>> and <<CORBASequence>> stereotypes. All <<CORBATemplate>> elements have a tag "bound" that indicates the maximum size of the element.

CORBAString and CORBAWstring

IDL string is similar to a sequence of char and represented by a UML DataType stereotyped as <<CORBAString>>. IDL wstring is like a sequence of wchar and represented by a UML DataType stereotyped as <<CORBAWstring>>. The type wstring is similar to string, except that its element type is wchar instead of char. If a positive integer maximum size is specified, the string (or wstring) is termed a bounded string (or wstring); if no maximum size is specified, the string (or wstring) is termed an unbounded string (or wstring). The package "CORBA" (see Figure 8.8) contains unbounded string and wstring elements (no maximum size is specified) as stereotyped <<CORBAPrimitive>> UML DataTypes. Bounded IDL strings and wstrings are represented by a UML DataType stereotyped as <<CORBAString>> or <<CORBAWstring>>.

CORBASequence

A CORBA Sequence is a one-dimensional array with two characteristics: a maximum size (which is fixed at compile time) and a length (which is determined at run time).

CORBA Sequences are IDL template types that take a CORBA type as their element parameter, and optionally an integer as an upper bound specification. Sequences are anonymous, and can either be named by a typedef, or by the member name of a constructed type. Sequences are represented in the Profile by two means:

- Named by a typedef declaration sequences are represented by the UML DataType with the stereotype <<CORBASequence>>. The upper bound of the sequence is modeled as a tag "index" of the DataType, and can be either a number (upper bound of the sequence) or an interval (lower and upper bound of the sequence). Named by a typedef CORBASequences have a tag "type", which represents the element type of the sequence.
- Named by the member name of a constructed type sequences are represented by the UML Property (attribute) with the stereotype <<CORBAAnonymousSequence>>. In this case, the upper bound of the sequence is represented by the attribute "upper" of the UML metaclass MultiplicityElement (see Figure 8.7), and the element type of the sequence is represented by the type of the UML Property.

Sequences that are declared as the type-declarator of a typedef are given the name of that typedef and the stereotype <<CORBASequence>>>. The following IDL example is represented in Figure 8.14:

Figure 8.14 - CORBASequence example

Sequences that are anonymous (declared in some context where they don't have a type name, such as a struct member type) are given the stereotype <<CORBAAnonymousSequence>>. The following IDL example has the sequence declaration as a struct member. The UML notation for this example is represented in Figure 8.15.

```
struct bar
{
    long val;
    sequence <short, 6> my_shorts;
};

**CORBAStruct**
bar

val: long
**CORBAAnonymousSequence** my_shorts: short [0.5]
```

Figure 8.15 - CORBAAnonymousSequence example

The following IDL is featuring an anonymous sequence as the type of another sequence is represented below:

```
typedef sequence <sequence <string,4>> foo_1;
```

```
«CORBASequence»

foo_1

«CORBAAnonymousSequence» anonymous: string [0.3]
```

Figure 8.16 - Nested CORBAAnonymousSequence example

In this case, the UML Property obtains the name "anonymous" that is a dedicated name for this Profile.

CORBAArray

OMG IDL defines multidimensional, fixed-size arrays. CORBA Arrays are IDL indexed types that take a CORBA type as their element type, and have at least one integer as the size of the array. Additional array dimensions are specified by additional integers. Arrays are anonymous, and can either be named by a typedef, or by the member name of a constructed type. Similar to sequences arrays are represented in the Profile by two means:

- Named by a typedef declaration arrays are represented by the UML DataType with the stereotype <<CORBAArray>>.
 The upper bound of the array is modeled as a tag "index" of the DataType, and can be either a number (upper bound of the one dimentional array) or a list of integers separated by comma where each integer represents the size of each multidimensional array dimensions. Named by a typedef CORBAArrays have a tag "type", which represents the element type of the array.
- Named by the member name of a constructed type arrays are represented by the UML Property (attribute) with the stereotype << CORBAAnonymousArray>>. This stereotype has also the tag "index" representing the index of the array and described above.

Arrays that are declared as the type-declarator of a typedef are given the name of that typedef and the stereotype <<CORBAArray>>. The following IDL example shows such representation:

```
typedef short short_arr[4];

typedef my_struct my_struct_arr[5][10];

"CORBAArray"
short_arr

tags
index = 4
type = short

"CORBAArray"
my_struct

"CORBAArray"
my_struct

"CORBAArray"
my_struct

"Tags
index = 5.10
```

Figure 8.17 - Array example declared as typedef

type = my_struct

An IDL array that is declared in any other context is represented by an Attribute stereotyped as <<CORBAAnonymousArray>>.

The following IDL is represented in Figure 35.

```
struct boom
{
    string zoom[4];
    my_struct loom[2][2][2];
};

«CORBAStruct»
    boom

«CORBAAnonymousArray» zoom: string {index=4}
«CORBAAnonymousArray» loom: my_struct {index=2,2,2}
```

Figure 8.18 - Anonymous Array representation

There are two declarations in IDL that provide existing named types with another identifier: typedefs - give a name to an existing type (or to a new template type), and boxed value declarations - give a new name to an existing type, and allow the new type to be passed as a null parameter. Such declarations are called "wrapper" declarations and represented by the abstract stereotype <<CORBAWrapper>>>. There are two concrete specializations of <<CORBAWrapper>>>: <<CORBATypedef>> and <<CORBABoxedValue>>>.

CORBATypeDef

Typedefs in IDL serve two purposes. First purpose is to rename types that already have names to provide an alias for an existing type. These typedefs are represented by UML DataTypes stereotyped as <<CORBATypeDef>>. For example, the IDL below provides an alias "Alias_Interface" for the interface "Initial_Interface":

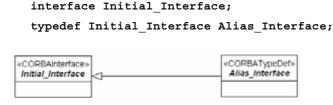


Figure 8.19 - TypeDef example

Second purpose is to provide a type name for anonymous template types, such as sequences or arrays. These typedefs are modeled by DataTypes that are stereotyped as <<CORBASequence>> and <<CORBAArray>> (see above).

CORBABoxedValue

Boxed values are similar to typedefs: they provide a new name for an existing type, and change the parameter passing semantics to allow instances of the new type to be null. When boxing an existing type declaration, the boxed value specializes the existing DataTypes (using a UML Generalization relationship) with a new DataType being the specialization, giving the type a new name, and possible null value semantics, but no new features. So, a boxed value type is represented by a UML DataType stereotyped as <<CORBABoxedValue>>.

The IDL below is represented in Figure 8.20:

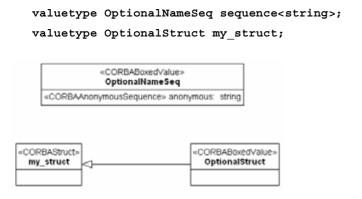


Figure 8.20 - BoxedValue example

8.1.3 Tabular representation

Table 8.1. BaseIDL Profile

Stereotype	Base Class	Parent	Tags	Constraints
CORBAInterface (InterfaceDef) < <corbainterface>></corbainterface>	Interface	N/A isLocal: Boolean		[4]
CORBAValue (ValueDef) < <corbavalue>></corbavalue>	Interface	N/A	isCustom: Boolean isTruncatable: Boolean	[5], [6], [7]
CORBAConstant (ConstantDef) < <corbaconstant>></corbaconstant>	Property	N/A		[14]
CORBAConstants < <corbaconstants>></corbaconstants>	Class	N/A		[12], [13]
CORBASupports (supportss) < <corbasupports>>.</corbasupports>	Generalization	N/A		[8]
CORBAValueFactory (ValueFactoryDef) < <corbavaluefactory>></corbavaluefactory>	Operation	N/A		[9], [10]
CORBAModule (ModuleDef) << CORBAModule>>	Package	N/A		[15]
CORBAPrimitive (PrimitiveDef) << CORBAPrimitive>>	DataType	N/A		[16]
CORBAConstructed < <corbaconstructed>></corbaconstructed>	DataType	N/A		[17], [18]
CORBAUnion (UnionDef) < <corbaunion>></corbaunion>	DataType	CORBAConstructed		
CORBASwitch < <corbaswitch>></corbaswitch>	Property			
CORBAUnionField (UnionFieldDef) < <corbaunionfield>></corbaunionfield>	Property			
CORBADefault < <corbadefault>></corbadefault>	Property	CORBAUnionField		
CORBACase < <corbacase>></corbacase>	Property	CORBAUnionField	lable: String	
CORBAStruct (StructDef) < <corbastruct>></corbastruct>	DataType	CORBAConstructed		[19]

Table 8.1. BaseIDL Profile

CORBAException (ExceptionDef) < <corbaexception>></corbaexception>	DataType	CORBAConstructed		[20]
CORBAEnum (EnumDef) < <corbaenum>></corbaenum>	Enumeration			
CORBATemplate < <corbatemplate>></corbatemplate>	DataType		bound: Integer	
CORBAString (StringDef) < <corbastring>></corbastring>	DataType	CORBATemplate		
CORBAWstring (WstringDef) < <corbawstring>></corbawstring>	DataType	CORBATemplate		
CORBASequence (SequenceDef) < <corbasequence>></corbasequence>	DataType	CORBATemplate		[21], [22]
CORBAAnonymousSequence (SequenceDef) < <corbaanonymoussequence>></corbaanonymoussequence>	Property	CORBASequence		[23]
CORBAArray (ArrayDef) < <corbaarray>></corbaarray>	DataType			[24]
CORBAAnonymousArray (ArrayDef) < <corbaanonymousarray>></corbaanonymousarray>	Property	CORBAArray	index:String	[25]
CORBAWrapper < <corbawrapper>></corbawrapper>	DataType			[26] - [30]
CORBATypedef (TypedefDef) < <corbatypedef>></corbatypedef>	DataType	CORBAWrapper		[31]
CORBABoxedValue (ValueBoxDef) < <corbaboxedvalue>></corbaboxedvalue>	DataType	CORBAWrapper		

8.1.4 Constraints

[4] A <<CORBAInterface>>-stereotyped Interface tagged "isLocal" can only participate in Generalizations with other <<CORBAInterface>>-stereotyped Interfaces tagged "isLocal."

context CORBAInterface inv:

(self.generalization->forAll(parent.isStereotyped("CORBAInterface") and parent.stereotype.taggedValue->select(name = "isLocal")->size = 1)) and (self.generalization->forAll(child.isStereotyped("CORBAInterface") and child.stereotype.taggedValue->select(name = "isLocal")->size = 1))

[5] A concrete <<CORBAValue>>-stereotyped Interface may only specialize a single other concrete <<CORBAValue>>-stereotyped Interface.

context CORBAValue inv:

 $not\ self. is Abstract\ implies\ self. generalization-> select (parent. is Stereokinded ("CORBAValue")\ and\ not\ parent. is Abstract)-> size=1$

[6] A <<CORBAValue>>-stereotyped Interface may only specialize a single <<CORBAInterface>>-stereotyped Interface, and it must do so using a <<CORBAValueSupports>>-stereotyped Generalization.

context CORBAValue inv:

let supportedInterface = self.generalization->select(parent.isStereotyped ("CORBAInterface")) and let supportsGeneralization = supportedInterface.generalization-> intersection(self.generalization) in supportedInterface->size = 1 and supportsGeneralization.isStereotyped("CORBAValueSupports")

[7] A <<CORBAValue>>-stereotyped Class may only contain a single Operation stereotyped as <<CORBAValueFactory>>.

context CORBAValue inv:

self.allOperations->collect(isStereotyped(''CORBAValueFactory''))->size <= 1

[8] A <<CORBASupports>>-stereotyped Generalization must have a <<CORBAInterface>>-stereotyped Interface as its parent and a <<CORBAValue>>-stereotyped Interface as its child.

context CORBASupports inv:

 $self.parent. is Stereotyped ("CORBA Interface") \ and \ self. child. is Stereotyped ("CORBA Value")$

[9] A <<CORBAValueFactory>>-stereotyped Operation can have only in parameters and has no return type. *context CORBAValueFactory inv:*

self.parameter->forAll(kind = #in)

[10] A <<CORBAValueFactory>>-stereotypedOperation must be owned by a <<CORBAValue>>-stereotyped or <<CORBACustomValue>>-stereotyped Class.

context CORBAValueFactory inv:

self.owner.isStereokinded("CORBAValue")

[11] A <<CORBAConstants>>-stereotyped Class must be directly contained by a <<CORBAModule>>-stereotyped package.

context CORBAConstant inv:

self.name space. is Stereotyped ("CORBA Module")

[12] All the features of a <<CORBAConstants>>-stereotyped Class must be <<CORBAConstant>>-stereotyped Attributes.

context CORBAConstant inv:

self.feature->forAll(feature | feature.oclIsTypeOf (Property) and feature.isStereotyped ("CORBAConstant"))

[13] A <<CORBAConstants>>-stereotyped Class cannot participate in any Associations.

context CORBAConstant inv:

self.associations->isEmpty

[14] The owner of a <<CORBAConstant>>-stereotyped Property must be stereotyped <<CORBAConstants>>, <<CORBAInterface>> or<<CORBAValue>>.

context CORBAConstant inv:

self.owner.isStereotyped("CORBAConstants") or self.owner.isStereokinded("CORBAInterface") or self.owner.isStereokinded("CORBAValue")

[15] A <<CORBAModule>>-stereotyped package may directly contain at most one Class stereotyped as <<CORBAConstants>>.

context CORBAModule inv:

 $self.ownedElement-> collect(el \mid el. is Stereotyped("CORBA Constants")) -> size <= 1$

- [16] All basic types (<<CORBAPrimitive>>-stereotyped UML DataTypes) are included in the package "CORBA.". The CORBA package also contains an Interface "Object," stereotyped as <<CORBAInterface>>>, and an Interface "ValueBase," stereotyped as <<CORBAValue>>.
- [17] All features of a << CORBAConstructed>>-stereotyped Classifier must be Attributes with visibility "public." context CORBAConstructed inv:

self.feature->forAll(feature | feature.oclIsTypeOf(Attribute) and feature.visibility = #public)

[18] A <<CORBAConstructed>>-stereotyped Classifier cannot participate in any Generalization relationships. *context CORBAConstructed inv:*

self.generalization->isEmpty and self.specialization->isEmpty

[19] All the Attributes of a << CORBAStruct>>-stereotyped Classifier must have multiplicity 1..1.

context CORBAStruct inv:

self.allAttributes->forAll(multiplicity.range.lower = 1 and multiplicity.range.upper = 1)

 $[20] \qquad A <\!\!<\! CORBAException\!\!>\!\!-stereotyped\ Exception\ cannot\ be\ the\ type\ of\ a\ navigable\ Association End.$

context CORBAExeption inv:

self.allEnds->forAll(end | end.type = self implies not end.isNavigable)

- [21] The single navigable opposite AssociationEnd of a <<CORBASequence>>- stereotyped Classifier must have multiplicity 1..1 if it cannot be a null in CORBA; that is, unless it is an object type or a boxed value type.
- [22] The single navigable opposite AssociationEnd of a <<CORBASequence>>-stereotyped Classifier must have multiplicity 0..1 if it is a boxed value type or object type.
- [23] A <<CORBAAnonymousSequence>>-stereotyped Class must have exactly one navigable opposite AssociationEnd whose multiplicity is 1..1.

context CORBAAnonymous Sequence inv:

navigableOppositeEnds->size = 1 and navigableOppositeEnds ->forAll (end | end.multiplicity.range.lower = 1 and end.multiplicity.range.upper = 1)

[24] The single navigable opposite AssociationEnd of a << CORBAArray>>- stereotyped Class must have multiplicity 1..1.

context CORBAArray inv:

navigableOppositeEnds->forAll

(end | end.multiplicity.range.lower = 1 and end.multiplicity.range.upper = 1)

[25] A <<CORBAAnonymousArray>>-stereotyped Class must have exactly one navigable opposite AssociationEnd whose multiplicity is 1..1.

context CORBAAnonymousArray inv:

navigableOppositeEnds->size = 1 and navigableOppositeEnds->forAll (end | end.multiplicity.range.lower = 1 and end.multiplicity.range.upper = 1)

[26] A <<CORBAWrapper>>-stereotyped Classifier must participate as the child in exactly one Generalization relationship.

context CORBAWrapper inv:

self.generalization->select(gen | gen.child = self)->size = 1

[27] The Generalization relationship in which a << CORBAWrapper>>-stereotyped Classifier participates has the empty string as its discriminator and no powertypes.

context CORBAWrapper inv:

self.generalization->forAll(gen | gen.discriminator = '''' and gen.powertype->isEmpty)

[28] A <<CORBAWrapper>>-stereotyped Classifier may not have any non-inherited features.

context CORBAWrapper inv:

self.feature->isEmpty

[29] A <<CORBAWrapper>>-stereotyped Classifier may not participate in any Associations with navigable opposite AssociationEnds.

context CORBAWrapper inv:

self.navigableOppositeEnds->isEmpty

[30] A <<CORBAWrapper>> can only extend a DataType or a Interface.

context CORBAWrapper inv:

self.oclIsTypeOf(DataType) or self.oclIsTypeOf(Interface)

[31] The parent of a <<CORBATypedef>>-stereotyped Classifier must not be stereotyped as <<CORBAAnonymousSequence>> or <<CORBAAnonymousArray>>.

context CORBATypedef inv:

self.generalization->forAll (gen |not gen.parent.isStereotyped("CORBAAnonymousSequence") and not gen.parent.isStereotyped("CORBAAnonymousArray"))

8.2 ComponentIDL Profile

8.2.1 Stereotypes

A CORBA Component is defined using a UML <<CORBAComponent>> stereotyped Class. A <<CORBAComponent>> can inherit from another one (single inheritance) using the UML generalization. It can also inherit from a set of CORBA interfaces. These relationships are represented by the <<CORBASupports>> stereotyped generalization defined in BaseIDL Profile.

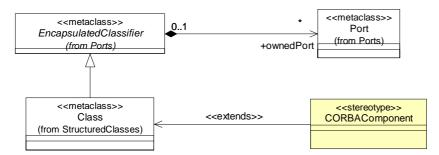


Figure 8.21 - ComponentIDL Profile: Extended UML classes (I)

A component type defines attributes and ports. The attributes are used to configure the component. By using ports, components can use or provide a set of services (typed with a CORBA interface). There are different kinds of ports: facets, receptacles, event ports and stream ports.

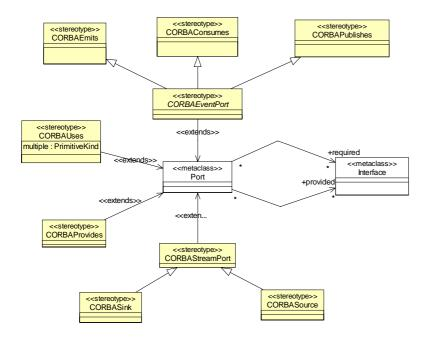


Figure 8.22 ComponentIDL Profile: Extended UML classes (II)

The facet definitions are represented by a UML Port stereotyped as <<CORBAProvides>>.

The receptacle definitions are represented by a UML Port stereotyped as <<CORBAUses>>. The tag "multiple" by the <<CORBAUses>> indicates whether the multiple connections to the receptacle may exist simultaneously or not.

The component has event ports. There are two kinds of event ports: event source and event sink. An event source can be either an emitter (only one consumer) or a publisher (several consumers). Event sources are used to send events; event sinks are used to receive events. The extended UML metamodel contains an abstract stereotype <<CORBAEventPort>>, which extends a UML Port and generalizes <<CORBAConsumes>> stereotype representing port where events are consumed, <<CORBAEmits>> stereotype where events are published only to one consumer, and <<CORBAPublishes>> stereotype where events are published to several consumers.

For the stream communication components have stream ports. The abstract stereotype <<CORBAStreamPort>> represents stream ports and generalizes stereotypes <<CORBASource>> for a source ports and <<CORBASink>> for sink ports. A stream type is represented by a UML Interface stereotyped as <<CORBAStream>>. The tag "kind" identifies the kind of the <<CORBAStream>>.

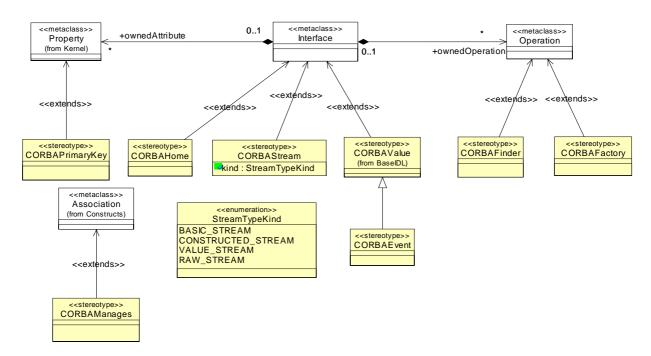


Figure 8.23 - ComponentIDL Profile: Extended UML classes (III)

A Component home is represented by a UML Interface stereotyped as <<CORBAHome. A component home must be associated to a component type. This relationship is made explicit using a <<CORBAManages>> stereotyped UML Association between a <<CORBAHome>> and a <<CORBAComponent>>. <<CORBAHome>> can inherit from another <<CORBAHome>> (single inheritance) using a UML Generalization. <<CORBAHome>> can support several <<CORBAInterface>>, this relationship is represented by the stereotyped as <<CORBASupports>> Generalization.

A <<CORBAHome>> can be associated with a primary key (necessary for persistent components). There is exactly one key instance for each (persistent component, home) instance couple. To enforce this constraint, the primary key is represented using a <<CORBAValue>> stereotyped UML Interface, the relationship between home and its primary key is represented by an Association stereotyped as <<CORBAPrimaryKey>>.

<<CORBAHome>> can own attributes and operations. A UML Operation stereotyped as <<CORBAFactory>> is used to represent component factory operations, and as <<CORBAFinder>> is used to represent components finder operations.

Event types are represented by a UML Interface stereotyped as <<CORBAEvent>>. The <<CORBAEvent>> stereotype is a specialization of the <<CORBAValue>> stereotype. It inherits from all <<CORBAValue>> constraints.

8.2.2 Tabular representation

Table 8.2. ComponentIDL Profile

Stereotype	Base Class	Parent	Tags	Constraints
CORBAComponent (ComponentDef) < <corbacomponent>></corbacomponent>	Class			[32] - [35]
CORBAProvides (ProvidesDef) < <corbaprovides>></corbaprovides>	Port			
CORBAUses (UsesDef) < <corbauses>></corbauses>	Port		isMultiple: Boolean	
CORBAEventPort (EventPortDef) < <corbaeventport>></corbaeventport>	Port			
CORBAEvent (EventDef) < <corbaevent>></corbaevent>	Interface			
CORBAEmits (EmitsDef) < <corbaemits>></corbaemits>	Port	CORBAEventPort		
CORBAPublishes (PublishesDef) < <corbapublishes>></corbapublishes>	Port	CORBAEventPort		
CORBAConsumes (ConsumesDef) < <corbaconsumes>></corbaconsumes>	Port	CORBAEventPort		
CORBAStream (StreamTypeDef) < <corbastream>></corbastream>	Interface		kind: StreamKind	
CORBAStreamPort (StreamPortDef) < <corbastreamport>></corbastreamport>	Port			
CORBASource (SourceDef) < <corbasource>></corbasource>	Port	CORBAStreamPort		
CORBASink (SinkDef) < <corbasink>></corbasink>	Port	CORBAStreamPort		
CORBAHome (HomeDef) << CORBAHome >>	Interface			[39] - [42]
CORBAFactory (FactoryDef) << CORBAFactory >>	Operation			[44], [45]
CORBAFinder (FinderDef) << CORBAFinder >>	Operation			[46], [47]

Table 8.2. ComponentIDL Profile

CORBAManages CORBAManages >	Association	[36] - [38]
CORBAPrimaryKey << CORBAPrimaryKey>>	Association	
CORBAValue (ValueDef) < <corbavalue>></corbavalue>	Interface	[43]

Constraints

[32] A "CORBAComponent" cannot own operations.

context CORBAComponent inv:

self.feature forAll(not oclIsKindOf (behavioralFeature))

[33] A "CORBAComponent" can only inherit from a "CORBAComponent" or a "CORBAInterface" context CORBAComponent inv:

self.generalization -> forAll (g: Generalization | g.parent.isStereotyped ("CORBAComponent") or g.parent.isStereotyped("CORBAInterface"))

[34] Only single inheritance is possible between "CORBAComponent".

context CORBAComponent inv:

self.generalization -> select(parent.isStereotyped("CORBAComponent")) ?size <= 1

[35] Each "CORBAComponent" inheritance from a "CORBAInterface" must be stereotyped "CORBASupports" context CORBAComponent inv:

 $self.generalization -> for All \ (g: Generalization \ | \ g. parent. is Stereotyped ("CORBA Interface") \ implies \ g. is Stereotyped ("CORBA Supports"))$

[36] There is exactly one "CORBAManages" association for each Home.

context CORBAManages inv:

self.connection ?select(isStereotyped("CORBAManages")) ->size = 1

[37] The "CORBAHome" side cardinality must be 1..1

context CORBAHome inv:

self.connection ?exists(participant.isStereotyped("CORBAHome")) and multiplicity.min=1 and multiplicity.max=1)

[38] The "CORBAComponent" side cardinality must be "0..n".

context CORBAComponent inv:

self.connection ?exists(participant.isStereotyped("CORBAComponent")) and multiplicity.min=0 and multiplicity.max=n)

[39] A "CORBAHome" can inherit from one "CORBAHome" at most.

context CORBAHome inv:

 $self.generalization\ ?select(parent.isStereotyped("CORBAHome"))\ ?size=1$

[40] If "CORBAHome h1 inherits from "CORBAHome" h2 and h2 manages "CORBAComponent" C2 then h1 must manage C2 or any other component C1 that inherits from C2.

context CORBAHome inv:

let h1=self and let h2=self.generalization ->

select(parent.isStereotyped("CORBAHome")) and h2 ->notEmpty implies

let C2=h2.connection ->select(participant.isStereotyped("CORBAComponent")) and

 $let\ C1 = h1. connection\ -> select(participant. is Stereotyped("CORBA Component"))\ and$

 $(C1 = C2 \ or \ C1.allParents \ -> includes(C2))$

[41] If " CORBAHome " h1 inherits from h2, and " CORBAHome " h2 is associated with primary key k2 then h1 must be associated with k2 or with a primary key k1 that inherits from k2.

context CORBAHome inv:

let h1=self and let h2=self.generalization ->

```
select(parent.isStereotyped("CORBAHome")) and h2 ->notEmpty implies
        let k2=h2.connection-> select(isStereotyped ("CORBAManages")).LinkToClass.ClassPart and let
        k1=self.connection>select(isStereotyped("CORBAManages")).LinkToClass.ClassPart and
        k1 = k2 \text{ or } k1.allParents -> includes(k2))
[42]
        Each "CORBAHome" inheritance from a "CORBAInterface" must be stereotyped.
context CORBAHome inv:
        self.generalization ->forAll g,Generalization | g.parent.isStereotyped ("CORBAInterface")
        implies g.isStereotyped("CORBASupports"))
[43]
        The valuetype of a primary key:
[43-1] must not have private state members
[43-2] must not have members that are interfaces
[43-3] must have at least one state member
[43-5] must descend directly or indirectly from Components::PrimaryKeyBase
[43-4] Contraints [43-1], [43-2], and [43-3] apply recursively to valuetype members that are valuetypes
[43-1, 43-2, 43-3, 43-4] isAcceptableKeyType(type)
isAcceptableKeyType (valueType: ValueDef): boolean
{ valueType.contents.forAll (c | c.oclIsTypeOf(ValuefMemberDef) implies
c.OclAsType(ValueMemberDef).isPublicMember) and
valueType.contents.forAll (not oclIsKindOf (InterfaceDef)) and
valueType.contents.exists (oclIsTypeOf(ValueMemberDef)) and
valueType.contents.forAll (c / c.oclIsKindOf (ValueDef) implies isAcceptableKeyType (c))
[43-5] type.descendsFrom("Components::PrimaryKeyBase")
descendsFrom(absoluteName: string): boolean
{ descendsFrom(absoluteName) =
if self.absoluteName = absoluteName
         then true
else
        if base->isEmpty
                 then false
        else
                 if base.descendsFrom(absoluteName)
                          then true
                 else
                          false
                 endif
        endif
endif }
        A "CORBAHomeFactory" operation has only input parameters.
[44]
context CORBAHomeFactory inv:
        self. parameter ?forAll(kind=#in)
        A "CORBAHomeFactory" can only be defined in a "CORBAHome".
[45]
context CORBAHomeFactory inv:
        self.owner.isStereotyped("CORBAHome")
        A "CORBAHomeFinder" operation has only input parameters.
[46]
context CORBAHomeFinder inv:
        self. parameter ?forAll(kind=#in)
```

[47] A "CORBAHomeFinder" can only be defined in a "CORBAHome". context CORBAHomeFinder inv:

self.owner.isStereotyped("CORBAHome")

8.2.3 Example

```
Following IDL describes the Philosophers example:
typedef enum PhilosopherState
{
      EATING,
      THINKING,
      HUNGRY,
      STARVING,
      DEAD };
eventtype StatusInfo {
      public string name;
      public PhilosopherState state;
      public long secondesSinceLastMeal;
      public boolean hasLeftFork;
      public boolean hasRightFork; };
exception InUse {};
// Interfaces
interface Registration {
      string register();};
interface Fork
      void get() raises (InUse);
      void release();};
//Components and Homes
component Philosopher {
      uses Fork left;
      uses Fork right;
      uses Registration registration;
      publishes StatusInfo info;};
home PhilosopherHome manages Philosopher {};
component Fork {
      provides Fork the_fork; };
home ForkHome manages Fork {};
component Registrator supports Registration {};
home RegistratorHome manages Registrator {};
```

```
component Observer {
      consumes StatusInfo info;};
home ObserverHome manages Observer {};
```

The UML model of components described in IDL above is shown in the figure below:

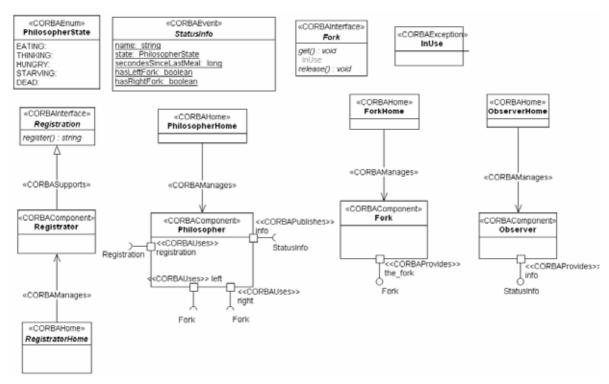


Figure 8.24 - ComponentIDL Profile example

8.3 CIF Profile

8.3.1 Stereotypes

The CIF Profile defines how CORBA components have to be implemented. An implementation of a component comprises a potentially complex set of artifacts (e.g., component or home executors) that must exhibit specific relationships and behaviors in order to provide a proper implementation. A composition is a unit of component implementation and contains such artifacts. A composition is represented using a UML Component (from the package "PackagingComponents") with the stereotype <<CORBAComposition>>.

A component implementation is represented using a UML Class with the stereotype <<CORBAComponentExecutor>>. The <<CORBAComponentExecutor>> is always defined within a <<CORBAComposition>> element.

A home implementation is represented using a UML Class with the stereotype <<CORBAHomeExecutor>>. The <<CORBAHomeExecutor>> is always defined within a <<CORBAComposition>> element.

The relationships between components and component executors and between homes and home executors are represented by an Association stereotyped as <<CORBAImplements>>.

A segment is represented using a UML Part (Property) with the stereotype << CORBASegment>>. Segments are physical partitions of a << CORBAComponentExecutor>> element and always represented in the internal structure of a << CORBAComponentExecutor>> element (as UML parts, see example in Figure 8.26).

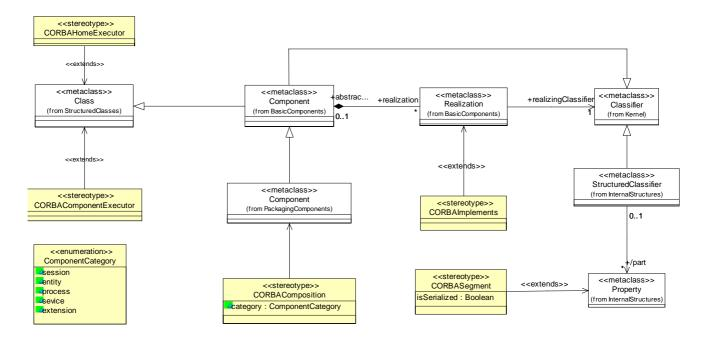


Figure 8.25 - CIF Profile: Extended UML classes

8.3.2 Tabular representation

Table 8.3. CIF Profile

Stereotype	Base Class	Parent	Tags	Constraints
CORBAComponentExecutor (ComponentExecutorDef) < <corbacomponentexecutor>></corbacomponentexecutor>	Class			[49]
CORBAHomeExecutor (HomeExecutorDef) < <corbahomeexecutor>></corbahomeexecutor>	Class			[53]
CORBAImplements < <corbaimplements>></corbaimplements>	Realization (Association)			[48], [50]

Table 8.3. CIF Profile

CORBAManages Association [51], [52]

<< CORBAManages>>

(from ComponentIDL Profile)

CORBAComposition Component category: [54]

(CompositionDef) ComponentCategory

<<CORBAComposition>>

CORBASegment (SegmentDef) Property (Part) isSerialized: [55]

<<CORBASegment>> Boolean

8.3.3 Constraints

[48] There is an association between << CORBAComponentExecutor>> and << CORBAComponent>>.

context CORBAImplements inv:

self.connection? exists(participant.isStereotyped("CORBAComponentExecutor")) and self.connection?exists(participant.isStereotyped("CORBAComponent"))

[49] A <<CORBAComponentExecutor>> always has exactly one <<CORBAComponent>> associated while each <<CORBAComponent>> might be implemented by different types of <<CORBAComponentExecutor>>.

context CORBAComponentExecutor inv:

self.connection? exists(participant.isStereotyped("CORBAComponentExecutor") and multiplicity.min=1 and max=*) self.connection?exists(participant.isStereotyped("CORBAComponent") and multiplicity.min=1 and max=1)

[50] Each << CORBAHomeExecutor >> in a model implements exactly one << CORBAHome>>.

context CORBAHomeExecutor inv:

self.connection ?exists(participant.isStereotyped("CORBAHomeExecutor") and multiplicity.min=1 and max=1) self.connection ?exists(participant.isStereotyped("CORBAHome") and multiplicity.min=1 and max=1)

[51] It's an association between a "CORBAHomeExecutor" and a "CORBAComponentExecutor".

context CORBAManages inv:

self.connection ?exists(participant.isStereotyped("CORBAHomeExecutor")) and self.connection ? exists(participant.isStereotyped("CORBAComponentExecutor"))

[52] Each << CORBAHomeExecutor >> manages exactly one << CORBAComponentExecutor>>, this relation is modeled by the association << CORBAManages>>.

context CORBAHomeExecutor inv:

self.connection? exists(participant.isStereotyped("CORBAComponentExecutor") and multiplicity.min=1 and max=1)

[53] For each instance x of <<CORBAHomeExecutor>> the instance of <<CORBAComponent>>, which is associated to the instance of <<CORBAHome>> associated to x, is the same instance as the instance of <<CORBAComponent>> associated to the instance of <<CORBAComponentExecutor>>, which is associated to x

context CORBAHomeExecutor inv:

self.home.component = self.component_impl.component

[54] The life cycle category of the <<CORBAComposition>> must be "entity" or "process" if the contained component implementation is segmented.

context CORBAComposition inv:

self.component_impl.segments>1 implies (self.category=ENTITY or self.category=PROCESS)

[55] <<CORBASegment>> classes are always contained in <<CORBAComponentExecutor>>.

context CORBASegment inv:

self.definedIn.oclIsTypeOf(ComponentExecutorDef)

8.3.4 Example

The following IDL for the component Fork from the Philosophers example is represented in Figure 8.26:

```
composition entity ForkImpl
{
    home executor ForkHomeExecutor {
    implements ForkHome;
    manages ForkExecutor {
    segment Seg { provides the_fork; }};
};
```

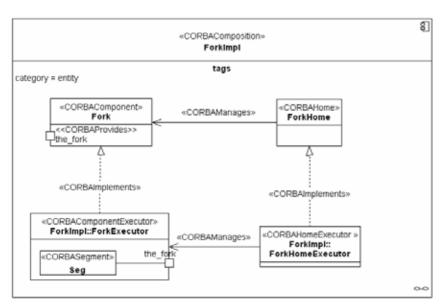


Figure 8.26 - CIF Profile example

8.4 Deployment Profile

The Component Implementation Framework (CIF) Profile defines how to model constructing component implementations. How to model components and component homes is defined in the ComponentIDL Profile (see previous sections). The CIF Profile uses ComponentIDL Profile descriptions to model CCM applications and then generate programming skeletons that automate many of the basic behaviors of components, including navigation, identity inquiries, activation, state management, lifecycle management, and so on. Generated CCM components are units of deployment process, which includes installation, configuration, planning, preparation, and launch of such CCM applications. In order to deploy a component-based application like CCM applications instances of each component must first be created, then interconnected and configured. The Deployment Profile defines how to model deployment and configuration information of CCM applications. The Deployment Profile uses the CIF Profile (e.g., for modeling of component and home executors) and introduces possibilities for modeling of an initial configuration: a set of interconnected component instances (assembly) of a CCM application at run time and other deployment information.

8.4.1 Stereotypes

A CORBA Assembly package is represented using a UML Package with the stereotype <<CORBAAssemblyPkg>>. The <<CORBAAssemblyPkg>> element may contain one or more component packages represented using a UML Package with the stereotype <<CORBAAComponentPkg>>.

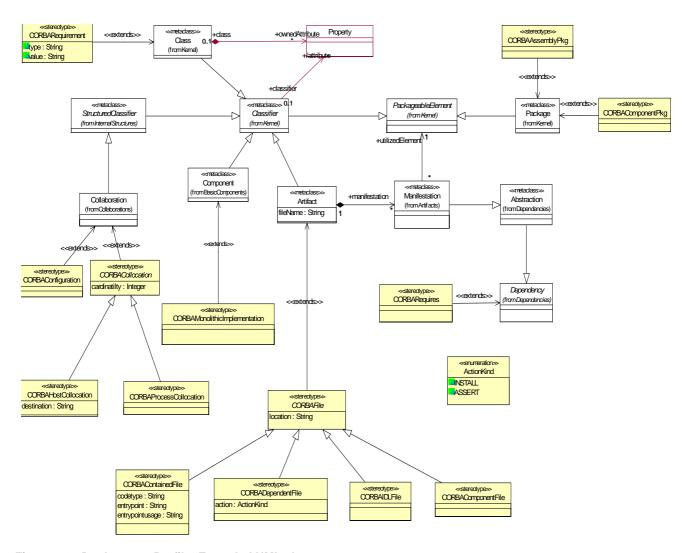


Figure 8.27 Deployment Profile: Extended UML classes

A component package <<CORBAAComponentPkg>> is a set of metadata (e.g., IDL description) and compiled code modules that contain implementations of a component. The implementations in <<CORBAAComponentPkg>> can be monolithic and and represented as a UML Component with the stereotype <<CORBAMonolithicImplementation>> or in form of an assembly and represented as a UML Package with the stereotype <<CORBAAssemblyPkg>>. <<CORBAMonolithicImplementation>> elements can be described by platform dependencies, code filename, entry points, and other deployment characteristics. These characteristics or implementation requirements can be represented by the stereotyped UML class <<CORBARequirement>>. The possible requirements of an implementation are listed below:

- licensekey: point to the key of a usage license
- licensetextref: point to the text of a usage license
- uuid: unique identifier of an implementation
- compiler: specifies the compiler used to create an implementation
- programminglanguage: specifies the type of the component implementation
- description: string description for any additional information
- · humanlanguage: specifies a spoken language
- os: specifies a particular operating system that the implementation will work with
- processor: indicates the type of processor that the implementation must run on

The name of the <<CORBARequirement>> class instace can be one of the names listed above (or other), the tag "type" of the <<CORBARequirement>> class represents a concrete type of the requirement and the tag "value" of the class helps to define a concrete version of the reqirement's type. For example, the UML class "Processor" with the stereotype <<CORBARequirement>> can have tagged values "type=Intel" and "value=CoreTM2 Duo ".

The initial configuration of a CCM application is represented as a UML Collaboration with the stereotype <<CORBAConfiguration>> and contains instances of component and home implementations. These instances can be collocated in the same process or run on the same node (host). For these two kinds of collocation representation <<CORBAProcessCollocation>> and <<CORBAHostCollocation>> stereotypes are defined. They both inherit from the abstract stereotype class <<CORBACollocation>>, which have "cardinality" tag.. The "cardinality" tag represents how many instances of collocation may be deployed.

The assembly and component packages may contain different deployment artifacts: specifications of a physical piece of information that is used or produced by a software development process, or by deployment and operation of a system. Examples of such artifacts are all defined in the Deployment metamodel files: component, IDL, contained and dependent files described in the section 3.2.4. All these files are represented using a UML Artifact with stereotypes <<CORBAAComponentFile>>, <<CORBAAComponentFile>> and <<CORBAADependentFile>>. These files are usually required from implementations. The relationship between a <<CORBAImplementation>> element and required artifacts is represented using the UML Dependency with a stereotype <<CORBARequires>>.

8.4.2 Tabular representation

Table 8.4. Deployment Profile

Stereotype	Base Class	Parent	Tags	Const- raints
CORBARequirement (RequirementDef) < <corbarequirement>></corbarequirement>	Class		type: String value: String	
CORBAFile (File) < <corbafile>></corbafile>	Artifact			

Table 8.4. Deployment Profile

CORBAMonolithicImplementation (MonolithicImplementationDef) < <corbaimplementation>></corbaimplementation>	Component		
CORBAContainedFile (ContainedFile) < <corbacontainedfile>></corbacontainedfile>	Artifact	CORBAFile	codetype: String, entrypoint: String, entrypointusage: String
CORBADependentFile (DependentFile) < <corbadependentfile>></corbadependentfile>	Artifact	CORBAFile	action: ActionKind
CORBAComponentFile (ComponentFile) < <corbacomponentfile>></corbacomponentfile>	Artifact	CORBAFile	
CORBAIDLFile (IDLFile) < <corbaidlfile>></corbaidlfile>	Artifact	CORBAFile	
CORBARequires < <corbarequires>></corbarequires>	Dependency		
CORBAAssemblyPkg (AssemblyPkgDef) < <corbaassembly>></corbaassembly>	Package		
CORBAComponentPkg (ComponentPkgDef) < <corbacomponentpkg>></corbacomponentpkg>	Package		
CORBAProcessCollocation (ProcessCollocationDef) < <corbaprocesscollocation>></corbaprocesscollocation>	Collaboration	CORBACollocation	
CORBAHostCollocation (HostCollocationDef) < <corbahostcollocation>></corbahostcollocation>	Collaboration	CORBACollocation	destination:String
CORBACollocation (CollocationDef) < <corbacollocation>></corbacollocation>	Collaboration		cardinality:String
CORBAConfiguration (ConfigurationDef) < <corbaconfiguration>></corbaconfiguration>	Collaboration		

8.4.3 Constraints

There are no specific constraints for this profile.

8.4.4 Example

There is no IDL notation for deployment information: as input to a deployment tool component and assembly packages are provided. These packages contain one or more XML descriptors and a set of files. The XML descriptors contain all needed deployment and configuration data used by a deployment tool.

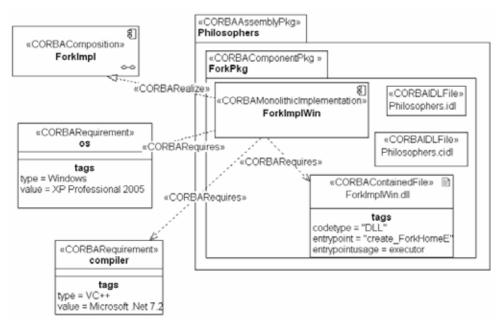


Figure 8.28 - Deployment Profile example: package structure of an application

The figure below represents one possible initial configuration of the Philosophers application:

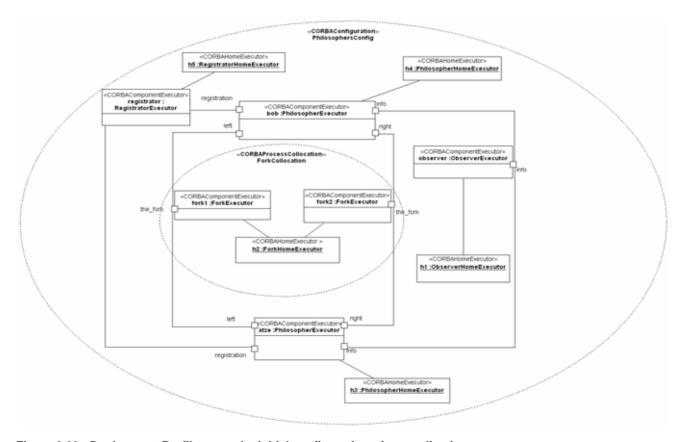


Figure 8.29 - Deployment Profile example: initial configuration of an application

8.5 CCMQoS Profile

The UML Profile for Modeling Quality of Service and Fault Tolerance Characteristics and Mechanisms" (ptc/05-05-02) defines a comprehensive UML 2.0 profile for the description of QoS properties. The modeling of QoS properties for CORBA Components requires the definition of a link between QoS profile and CCM profile. This link is defined in the profile package CCMQoS and is a small extension done by the stereotype QoSBinding (see Figure 8.30). The QoSBinding class extends the UML metaclass Comment and can be attached to any UML element instance.

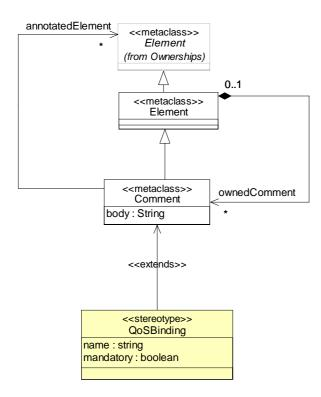


Figure 8.30 - CCMQoS Profile: extended UML classes

The example shown below describes a simple video service: stream-based communication between two CORBA components StreamClient and StreamServer. The stereotyped with <<QoS Characteristics>> VideoQoS class represents quantifiable characteristics (dimensions for the quantification) of the video services. For more information about QoS please refer to the OMG document ptc/05-05-02.

The Binding metaclass is represented using a UML Comment with stereotype << QoSBinding >> and can be attached either to a component or its port or its instances. The << QoSBinding >> element has two tags: "name" and "mandatory."

8.5.1 Tabular representation

Table 8.5. CCMQoS Profile

Stereotype	Base Class	Parent	Tags	Constraints
QoSBinding (Binding) < <qosbinding>></qosbinding>	Comment		name: string mandatory: boolean	

8.5.2 Constraints

There are no specific constraints for this profile.

8.5.3 Example

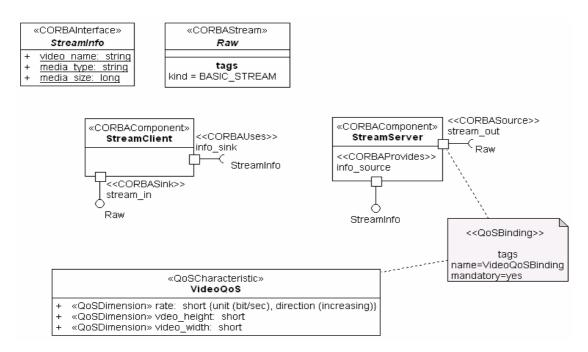


Figure 8.31 - CCMQoS Profile: video example

8.6 UML Profile for Lightweight CCM

This profile provides modeling concepts of the basic level of CORBA Components defined as Lightweight CCM Profile and specified in the CCM specification (formal/06-04-01).

The Lightweight CCM profile provides an enriched environment for low-footprint, embedded, and real-time CORBA solutions. It considers only specific parts of CCM specification that are impacted and the normative specific subsetting of CCM. General CCM capabilities and support, like for example, Persistence, CIDL, Home finders or Configuration are not included in Lightweight CCM (see formal/06-04-01, section 13).

The UML Profile for Lightweight CCM is defined as a subset of the CCM Profile descried in previous sections. There are no new stereotypes or tags for this profile added. Following changes made in Lightweight CCM don't have a bearing on the UML Profile for Lightweight CCM:

- Changes associated with excluding support for introspection, navigation and type-specific operations redundant with generic operations.
- Changes associated with excluding support for transactions.
- Changes associated with excluding support for security.
- Changes associated with excluding support for configurators.
- Changes associated with excluding support for proxy homes.

Changes associated with excluding support for persistence, segmentation and home finders impact CCM Metamodel and Profile. Following normative exclusions described in the Lightweight CCM profile have been taken into account:

Table 8.6. Lightweight CCM

Normative Exclusion	Metamodel impacts	Profile impacts	
Exclude support for primary keys.	The association "key_home" between metaclasses <i>HomeDef</i> and <i>ValueDef</i> has been removed.	The Stereotype < <corbaprimarykey>> has been removed.</corbaprimarykey>	
Exclude support for CIDL.	Excluding CIDL is a result of excluding support for both persistence and segmentation (see Exclusions below).		
Exclude composition	The metaclass <i>CompositionDef</i> has been removed. The attributes of the enumeration <i>ComponentCategory</i> "process", "entity" and "extension" have been removed. The attribute "category" has been added to the metaclass <i>ComponentExcecutorDef</i> .	The Stereotype < <corbacomposition>> has been removed. The tag "category" has been moved from the stereotype <<corbacomposition>> to the <<corbacomponentexecutor>></corbacomponentexecutor></corbacomposition></corbacomposition>	
Restrict CIF metamodel to a single segment per implementation	The multiplicity of the association between <i>ComponentExcecutorDef</i> and <i>SegmentDef</i> has been changed to 1:1.	Following Constraint has been added: [56] [56] context CORBAComponentExecutor inv: self.connection? exists (participant.isStereotyped ("CORBASegment") and multiplicity.min=1 and max=1)	
Remove segmentation support	(see previous Exclusion)	(see previous Exclusion)	
Exclude support for home finders and finder operations	The FinderDef metaclass has been removed.	The Stereotype < <corbafinder>> has been removed</corbafinder>	

The following figures represent changed metamodels (ComponentIDL and CIF) for Lightweight CCM:

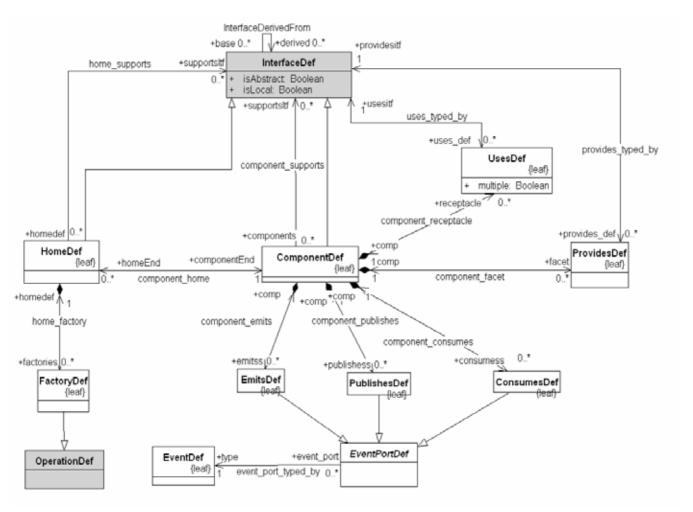


Figure 8.32 - ComponentIDL metamodel for the Lightweight CCM

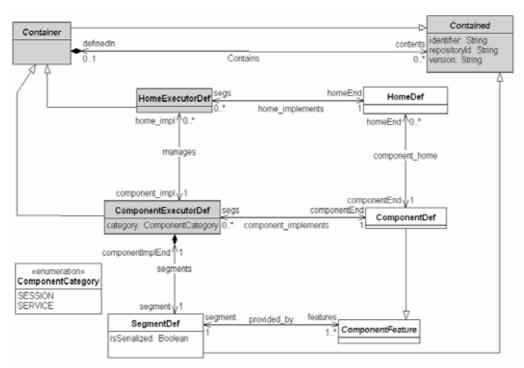


Figure 8.33 - CIF metamodel for the Lightweight CCM

9 Profile Illustration

9.1 Example Scenario Description

The "Simulation" example contains a set of components for simulating an Air Traffic Management (ATM) scenario in a very simplified way. The main purpose is to demonstrate the general usage of a graphical interface framework inside of the components while using a real world example context (simulation of ATM).

In the "Simulation" scenario there could be a number of planes, which are tracked by radar station whenever the plains are in their area of observation. Since the radar stations have only a limited area of observation and are located at different geographical positions it is important to combine the information that is provided by each of the radar station into one single picture.

The example contains following CORBA component types:

- Plane: This component represents a plane in the air that can be tracked by a radar station. It has a graphical user interface to receive commands regarding the speed and the heading of the plane. A plane component has a receptacle of type PlaneInput that is used to provide the current position of the plane to the simulation server. This demonstrates the usages of a synchronous communication.
- **SimulationServer**: This component should be instantiated once in a simulation scenario. It retrieves the position of all planes in a synchronous manner. Radar station can get information about the planes that are in their area of observation. The simulation server computes this based on the location position provided by the radar stations. This component does not expose a graphical user interface.
- Radar: This component simulates a radar station. The component acquires the information about the planes that are currently in its area of observation by sending a synchronous request to the simulation server. In this request the radar station provide its own location. The information about the planes is then presented to the user in a graphical form. Furthermore, the radar station provides the information about the planes in the area of observation to the TAPDisplay component in a asynchronous manner.
- TAPDisplay: This component obtains information from all radar station about the position of the radar station and the planes in the area of observation. The TAPDisplay presents the information gathered from all radar stations to the user in a single view.

9.2 Type Definition

The example use the following IDL3 basic types and exceptions:

9.2.1 IDL notation

```
module Simulation
{
    /* Position e.g. of an airplane */
    struct Position{
        double longitude;
        double latitude;
        double altitude;};
    /* Position of a radar Contact */
```

```
struct PolarPosition{
   double angle;
   double distance; };
struct RadarObject{
   string identifier;
   Position position; };
   /* Transponder information */
struct TransponderObject{
   string identifier;
   double altitude;};
   /* a sequence of radar contacts */
typedef sequence<RadarObject> RadarData;
   /* List of radar contacts submitted to base stations */
eventtype RadarEvent {
   public string radar identifier;
   public Position radar position;
   public RadarData radardata;
   public double radius; };
   /* dynamic information about airplane position */
   /* possibly from FlightGear */
interface PlaneInput {
   void set position(in string identifier, in Position current position);};
   /* plane */
   /* only needed if FlightGear is not available */
component Plane {
   attribute string identifier;
   attribute double initial longitude;
   attribute double initial latitude;
   attribute double initial altitude;
   attribute double initial course;
   attribute double speed;
   uses PlaneInput sim server; };
home PlaneHome manages Plane { };
interface RetrieveRadarData {
    /* callculates the List of radar contacts visible for a given position of a Radar */
   RadarData get data(in Position radar position, in double radius); };
component SimulationServer{
   provides PlaneInput the input;
   provides RetrieveRadarData radar_output;};
home SimulationServerHome manages SimulationServer {};
component Radar {
   attribute string radar_identifier;
   attribute double longitude;
```

```
attribute double latitude;
      attribute double radius;
      attribute double pixel_radius;
      uses RetrieveRadarData sim server;
     publishes RadarEvent to tac display; };
   home RadarHome manages Radar {};
   component TAPDisplay {
      attribute string identifier;
      attribute double longitude;
      attribute double latitude;
      attribute double horizontal range;
      attribute double vertical range
      attribute double horizontal pixels;
      attribute double vertical pixels;
      consumes RadarEvent from radar;};
   home TAPDisplayHome manages TAPDisplay { };
};
```

9.2.2 CIDL notation

```
module Simulation
  composition session PlaneImpl {
    home executor PlaneHomeImpl {
      implements PlaneHome;
      manages PlaneSessionImpl; }; };
  composition session SimulationServerImpl {
    home executor SimulationServerHomeImpl {
      implements SimulationServerHome;
   manages SimulationServerSessionImpl;};};
  composition session RadarImpl {
    home executor RadarHomeImpl {
      implements RadarHome;
      manages RadarSessionImpl;};};
  composition session TAPDisplayImpl {
    home executor TAPDisplayHomeImpl {
      implements TAPDisplayHome;
      manages TAPDisplaySessionImpl;};};
};
```

9.3 UML Example diagrams

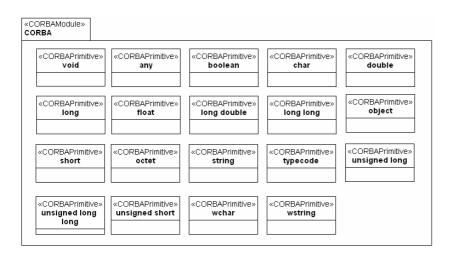


Figure 9.1 - CORBA Package

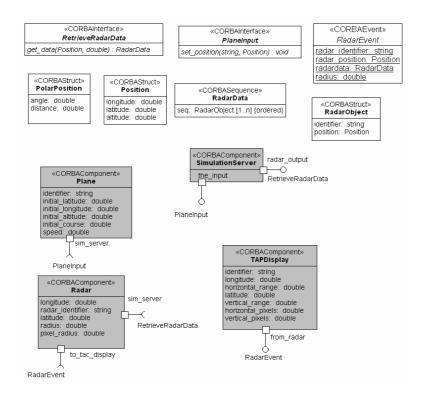


Figure 9.2 - User-defined data types, interfaces and components

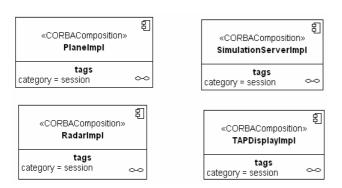


Figure 9.3 - Compositions

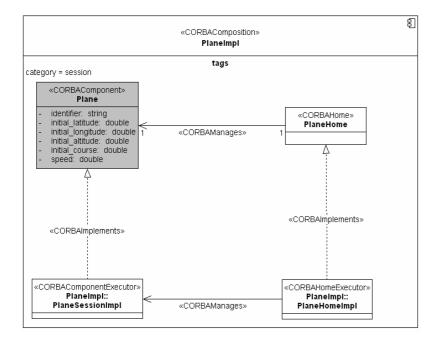


Figure 9.4 - Composition description for Plane component

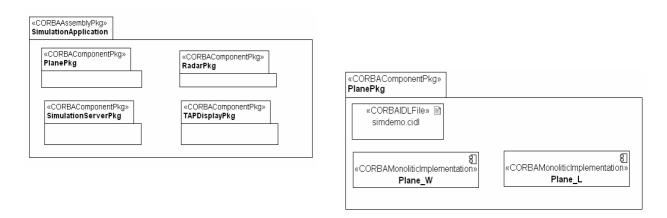


Figure 9.5 Assembly package and component package content for the Plane component

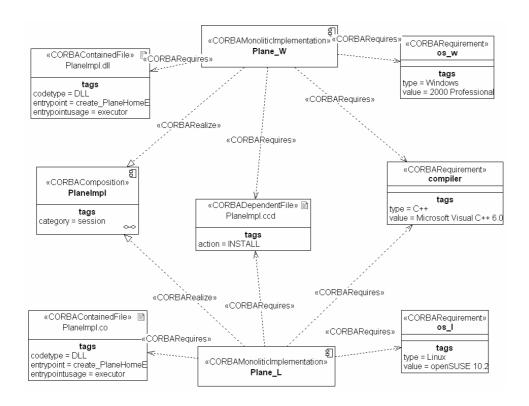


Figure 9.6 - Component Implementation description

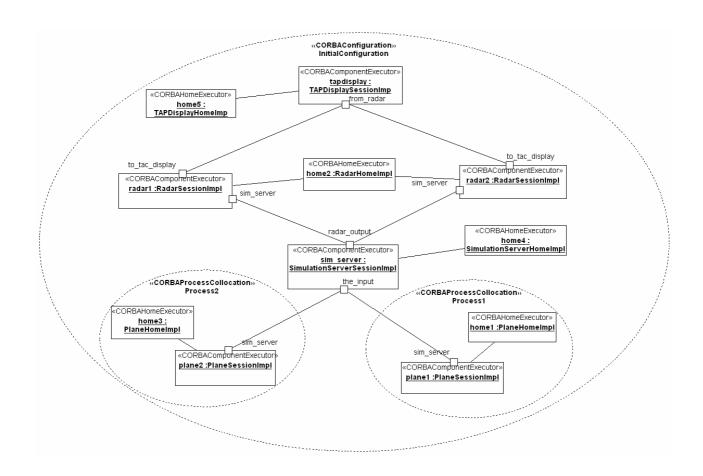


Figure 9.7 - Initial Configuration Description

Annex A References

- [1] Meta Object Facility (MOF) Specification, Version 1.4, OMG document ptc/2001-10-04
- [2] MOF 2.0 to OMG IDL Mapping RFP, OMG document ad/2001-11-07
- [3] MOF 2.0 Core RFP, OMG document: ad/2001-11-05
- [4] CORBA Components Specification, OMG TC Document formal/02-06-65
- [5] www.puml.org/mml
- [6] Unified Modeling Language (UML) Specification, Version 1.5, OMG TC Document formal/03-03-01
- [7] The UML Profile for CORBA, OMG TC Document formal/02-04-01
- [8] Virtual metamodel for the UML Profile for CCM (DTD), OMG document: ptc/2005-01-01
- [9] Virtual metamodel for the UML Profile for CCM (MDL), OMG document: ptc/2005-01-02
- [10] Virtual metamodel for the UML Profile for CCM (XML), OMG document: ptc/2005-01-03