An OMG<sup>®</sup> Real-time Publish Subscribe Protocol DDS Interoperability Wire Protocol (DDSI-RTPS<sup>™</sup>) Publication



OBJECT MANAGEMENT GROUP

Version 2.5

# The Real-time Publish-Subscribe Protocol DDS Interoperability Wire Protocol (DDSI-RTPS<sup>™</sup>) Specification

# OMG Document Number: formal/2022-04-02, Standard document URL: https://www.omg.org/spec/DDSI-RTPS Machine Consumable Files: https://www.omg.org/spec/DDSI-RTPS/20210212, Deleted: [smsc/2019-04-02] Deleted: 180901

Style Definition: Heading 5

Style Definition: Caption Style Definition: Code Style Definition: IssueNumber

Deleted: 2.3

Style Definition: List Paragraph

## [DDSIRTP25-6 - Update Acknowledgemts, Copyright and Statement of Proof]

Copyright © 2006-2021, Object Management Group (OMG)	 Deleted: 2018
Copyright © 2006-2021, Real-time Innovations, Inc. (RTI)	 Deleted: 2018
Copyright © 2006-2019, THALES	
Copyright © 2006-2014 PrismTech	Deleted: 2014
Contrict @ 2007 2008 SELEX SL	

Copyright © 2007-2008, SELEX-SI Copyright © 2007-2021, NSWC Dalghren Copyright © 2007-2021, MITRE Copyright © 2007-2014, Objective Interface Systems, Inc. (OIS) Copyright © 2014, AIST Copyright © 2014, Atego Copyright © 2014, Gallium Kongsberg Copyright © 2014, General Dynamics (GD) Copyright © 2014-2021 Object Computing, Inc. Copyright © 2014-2019, Remedy IT Copyright © 2014-2021, Twin Oaks Computing, Inc. Copyright © 2014, Unisys Copyright © 2019, PTC Copyright © 2019-2021, ADLINK Technology Ltd. Copyright © 2019-2021, eProsima Inc. Copyright © 2021, Kongsberg Defence & Aerospace (KDA) Copyright © 2021, Jackrabbit Consulting, Inc.

#### USE OF SPECIFICATION - TERMS, CONDITIONS & NOTICES

The material in this document details an Object Management Group specification in accordance with the terms, conditions and notices set forth below. This document does not represent a commitment to implement any portion of this specification in any company's products. The information contained in this document is subject to change without notice.

#### LICENSES

The companies listed above have granted to the Object Management Group, Inc. (OMG) a nonexclusive, royalty-free, paid up, worldwide license to copy and distribute this document and to modify this document and distribute copies of the modified version. Each of the copyright holders listed above has agreed that no person shall be deemed to have infringed the copyright in the included material of any such copyright holder by reason of having used the specification set forth herein or having conformed any computer software to the specification.

Subject to all of the terms and conditions below, the owners of the copyright in this specification hereby grant you a fullypaid up, non-exclusive, nontransferable, perpetual, worldwide license (without the right to sublicense), to use this specification to create and distribute software and special purpose specifications that are based upon this specification, and to use, copy, and distribute this specification as provided under the Copyright Act; provided that: (1) both the copyright notice identified above and this permission notice appear on any copies of this specification; (2) the use of the specifications is for informational purposes and will not be copied or posted on any network computer or broadcast in any media and will not be otherwise resold or transferred for commercial purposes; and (3) no modifications are made to this specification. This limited permission automatically terminates without notice if you breach any of these terms or conditions. Upon termination, you will destroy immediately any copies of the specifications in your possession or control.

PATENTS

Deleted: 2.3

ii

1

The attention of adopters is directed to the possibility that compliance with or adoption of OMG specifications may require use of an invention covered by patent rights. OMG shall not be responsible for identifying patents for which a license may be required by any OMG specification, or for conducting legal inquiries into the legal validity or scope of those patents that are brought to its attention. OMG specifications are prospective and advisory only. Prospective users are responsible for protecting themselves against liability for infringement of patents.

#### GENERAL USE RESTRICTIONS

Any unauthorized use of this specification may violate copyright laws, trademark laws, and communications regulations and statutes. This document contains information which is protected by copyright. All Rights Reserved. No part of this work covered by copyright herein may be reproduced or used in any form or by any means--graphic, electronic, or mechanical, including photocopying, recording, taping, or information storage and retrieval systems--without permission of the copyright owner.

#### DISCLAIMER OF WARRANTY

WHILE THIS PUBLICATION IS BELIEVED TO BE ACCURATE, IT IS PROVIDED "AS IS" AND MAY CONTAIN ERRORS OR MISPRINTS. THE OBJECT MANAGEMENT GROUP AND THE COMPANIES LISTED ABOVE MAKE NO WARRANTY OF ANY KIND, EXPRESS OR IMPLIED, WITH REGARD TO THIS PUBLICATION, INCLUDING BUT NOT LIMITED TO ANY WARRANTY OF TITLE OR OWNERSHIP, IMPLIED WARRANTY OF MERCHANTABILITY OR WARRANTY OF FITNESS FOR A PARTICULAR PURPOSE OR USE.

IN NO EVENT SHALL THE OBJECT MANAGEMENT GROUP OR ANY OF THE COMPANIES LISTED ABOVE BE LIABLE FOR ERRORS CONTAINED HEREIN OR FOR DIRECT, INDIRECT, INCIDENTAL, SPECIAL, CONSEQUENTIAL, RELIANCE OR COVER DAMAGES, INCLUDING LOSS OF PROFITS, REVENUE, DATA OR USE, INCURRED BY ANY USER OR ANY THIRD PARTY IN CONNECTION WITH THE FURNISHING, PERFORMANCE, OR USE OF THIS MATERIAL, EVEN IF ADVISED OF THE POSSIBILITY OF SUCH DAMAGES.

The entire risk as to the quality and performance of software developed using this specification is borne by you. This disclaimer of warranty constitutes an essential part of the license granted to you to use this specification.

#### RESTRICTED RIGHTS LEGEND

Use, duplication or disclosure by the U.S. Government is subject to the restrictions set forth in subparagraph (c) (1) (ii) of The Rights in Technical Data and Computer Software Clause at DFARS 252.227-7013 or in subparagraph (c)(1) and (2) of the Commercial Computer Software - Restricted Rights clauses at 48 C.F.R. 52.227-19 or as specified in 48 C.F.R. 227-7202-2 of the DoD F.A.R. Supplement and its successors, or as specified in 48 C.F.R. 12.212 of the Federal Acquisition Regulations and its successors, as applicable. The specification copyright owners are as indicated above and may be contacted through the Object Management Group, 109 Highland Avenue, Needham, MA 02494, U.S.A.

#### TRADEMARKS

CORBA<sup>®</sup>, CORBA logos<sup>®</sup>, FIBO<sup>®</sup>, Financial Industry Business Ontology<sup>®</sup>, FINANCIAL INSTRUMENT GLOBAL IDENTIFIER<sup>®</sup>, IIOP<sup>®</sup>, IMM<sup>®</sup>, Model Driven Architecture<sup>®</sup>, MDA<sup>®</sup>, Object Management Group<sup>®</sup>, OMG<sup>®</sup>, OMG Logo<sup>®</sup>, SoaML<sup>®</sup>, SOAML<sup>®</sup>, SysML<sup>®</sup>, UAF<sup>®</sup>, Unified Modeling Language<sup>®</sup>, UML<sup>®</sup>, UML Cube Logo<sup>®</sup>, VSIPL<sup>®</sup>, and XMI<sup>®</sup> are registered trademarks of the Object Management Group, Inc.

DDSI-RTPS version 2.5

Deleted: 2.3

iii

For a complete list of trademarks, see: https://www.omg.org/legal/tm\_list.htm. All other products or company names mentioned are used for identification purposes only, and may be trademarks of their respective owners.

#### COMPLIANCE

The copyright holders listed above acknowledge that the Object Management Group (acting itself or through its designees) is and shall at all times be the sole entity that may authorize developers, suppliers and sellers of computer software to use certification marks, trademarks or other special designations to indicate compliance with these materials.

Software developed under the terms of this license may claim compliance or conformance with this specification if and only if the software compliance is of a nature fully matching the applicable compliance points as stated in the specification. Software developed only partially matching the applicable compliance points may claim only that the software was based on this specification, but may not claim compliance or conformance with this specification. In the event that testing suites are implemented or approved by Object Management Group, Inc., software developed using this specification may claim compliance or conformance with the specification only if the software satisfactorily completes the testing suites.

# **OMG's Issue Reporting Procedure**

All OMG specifications are subject to continuous review and improvement. As part of this process we encourage readers to report any ambiguities, inconsistencies, or inaccuracies they may find by completing the Issue Reporting Form listed on the main web page <u>https://www.omg.org</u>, under Documents, Report a Bug/Issue.

Deleted: 2.3

DDSI-RTPS version 2.5,

1

Та	ble of Contents <u>The Real-time Publish-Subscribe</u>	ŀ		
	G's Issue Reporting Procedurei			
	face			
OMO		vi .vi		
Турс	s	. vi . vi vi		
1	Scope	3		
2	Conformance	3		
<u>3</u>	Normative References	3		
4	Terms and Definitions	3		
<u>5</u>	Symbols	3,		Deleted: 3
6	Additional Information			
<u>6.1</u> 6.2	Changes to Adopted OMG Specifications How to Read this Specification	<u>5</u>		
-	Acknowledgments	5		
<u>6.4</u>	Statement of Maturity			Deleted: 7
7	Overview	8		
7.1	Introduction			
7.2	Requirements for a DDS Wire-protocol	8		
<u>7.3</u> 7.4	The RTPS Wire-protocol The RTPS Platform Independent Model (PIM)	<u></u>		
7.5	The RTPS Platform Specific Model (PSM)	12		
7.6	The RTPS Transport Model	12		
8	Platform Independent Model (PIM) 1	4		
<u>8.1</u>	Introduction	14		
8.2	Structure Module	14		Deleted: 66
_	Messages Module	<u>30</u> 66		Deleted: 118
_	Discovery Module	21		Deleted: 132
	Versioning and Extensibility			
8.7	Implementing DDS QoS and advanced DDS features using RTPS1	35,		Deleted: 132
9	Platform Specific Model (PSM): UDP/IP14			Deleted: 145
9.1	Introduction			Deleted: 145
<u>9.1</u> 9.2	Notational Conventions			Deleted: 145
_		49,		Deleted: 146
	Mapping of the RTPS Messages			Deleted: 154
	Mapping to UDP/IP Transport Messages			Deleted: 175
9.6	Mapping of the RTPS Protocol	ŏl,		Deleted: 175
10	Serialized Payload Representation	0		Deleted: 191
			/	Deleted: 2.3
DDSI-I	RTPS version 2.5 v	1		

Preface					
Α	References	206,			
<u>10.7</u>	Example for User-defined Topic Data	204			
10.6	Example for Built-in Endpoint Data				
10.5	SerializedPayload for user-defined DDS Topics				
10.4	SerializedPayload for other RTPS built-in endpoints				
10.3	SerializedPayload for RTPS discovery built-in endpoints				
10.2	SerializedPayloadHeader and Representation Identifier				
10.1	Introduction				

# About the Object Management Group

#### OMG

Founded in 1989, the Object Management Group, Inc. (OMG) is an open membership, not-for-profit computer industry standards consortium that produces and maintains computer industry specifications for interoperable, portable and reusable enterprise applications in distributed, heterogeneous environments. Membership includes Information Technology vendors, end users, government agencies and academia.

OMG member companies write, adopt, and maintain its specifications following a mature, open process. OMG's specifications implement the Model Driven Architecture® (MDA®), maximizing ROI through a full-lifecycle approach to enterprise integration that covers multiple operating systems, programming languages, middleware and networking infrastructures, and software development environments. OMG's specifications include: UML® (Unified Modeling Language™); CORBA® (Common Object Request Broker Architecture); CWM™ (Common Warehouse Metamodel); and industry-specific standards for dozens of vertical markets.

More information on the OMG is available at https://www.omg.org/.

#### **OMG Specifications**

As noted, OMG specifications address middleware, modeling and vertical domain frameworks. All OMG Specifications are available from this URL: https://www.omg.org/spec/.

All of OMG's formal specifications may be downloaded without charge from our website. (Products implementing OMG specifications are available from individual suppliers.) Copies of specifications, available in PostScript and PDF format, may be obtained from the Specifications Catalog cited above or by contacting the Object Management Group, Inc. at:

OMG Headquarters 109 Highland Avenue Needham, MA 02494 USA Tel: +1-781-444-0404 Fax: +1-781-444-0320 Email: pubs@omg.org

Certain OMG specifications are also available as ISO standards. Please consult http://www.iso.org

#### **Typographical Conventions**

The type styles shown below are used in this document to distinguish programming statements from ordinary English. However, these conventions are not used in tables or headings where no distinction is necessary.

Deleted: 191 Deleted: 191 Deleted: 192 Deleted: 192 Deleted: 192 Deleted: 193 Deleted: 195 Deleted: 197 Deleted: 1 1→ Scope→9¶ Conformance→9¶ 2 3 Normative References→9¶ 4→ Terms and Definitions→9 5→ Symbols→9 6→ Additional Information→10¶ 6.1→ Changes to Adopted OMG Specifications→ 11¶ 6.2→ How to Read this Specification→ 11¶  $6.3 \rightarrow Acknowledgments \rightarrow 11$ 6.4→ Statement of Proof of Concept→ 11¶ 7→ Overview→13¶ 7.1→ Introduction→ 13¶ 7.2→ Requirements for a DDS Wire-protocol→ 13¶ 7.3→ The RTPS Wire-protocol→ 14¶ 7.4→ The RTPS Platform Independent Model . (PIM)→14¶ 7.5→ The RTPS Platform Specific Model (PSM)→ 17¶ 7.6→ The RTPS Transport Model→ 17 8→ Platform Independent Model (PIM)→ 19¶ 8.1→ Introduction→ 19¶ 8.2→ Structure Module→ 19¶ 8.3→ Messages Module→ 34¶ 8.4→ Behavior Module→ 63¶ 8.5→ Discovery Module→ 113 8.6→ Versioning and Extensibility→ 127¶ 8.7→ Implementing DDS QoS and advanced DDS features using RTPS→ 127¶ 9→ Platform Specific Model (PSM) : UDP/IP→ 139¶ 9.1→ Introduction→ 139¶  $9.2 \rightarrow Notational \ Conventions \rightarrow 139$ 9.3→ Mapping of the RTPS Types→ 140¶ 9.4→ Mapping of the RTPS Messages→ 148¶ 9.5→ Mapping to UDP/IP Transport Messages→ 164¶ 9.6→ Mapping of the RTPS Protocol→ 164 10 – Serialized Payload Representation – 181¶ 10.1→ Introduction→ 181 10.2→ SerializedPayloadHeader and Representation Identifier→ 181 10.3→ SerializedPayload for RTPS discovery built-in endpoints→182 10.4→ SerializedPayload for other RTPS built-in endpoints  $\rightarrow$  182¶ 10.5  $\rightarrow$  Serialized Payload for user-defined DDS Topics→182¶ 10.6→ Example for Built-in Endpoint Data→ 183¶ 10.7→ Example for User-defined Topic Data→185¶ A→ References→187¶

Deleted: 2.3

Times/Times New Roman - 10 pt.: Standard body text

Helvetica/Arial - 10 pt. Bold: OMG Interface Definition Language (OMG IDL) and syntax elements.

Courier - 10 pt. Bold: Programming language elements.

Helvetica/Arial - 10 pt: Exceptions

Note – Terms that appear in *italics* are defined in the glossary. Italic text also represents the name of a document, specification, or other publication.

# Issues

The reader is encouraged to report any technical or editing issues/problems with this specification to: https://issues.omg.org/issues/create-new-issue.

DDSI-RTPS version 2.5,

Deleted: 2.3

vii

This page intentionally left blank.

T

2

Deleted: 2.3

# 1 Scope

This specification defines an interoperability wire protocol for DDS. Its purpose and scope are to ensure that applications based on different vendors' implementations of DDS can interoperate.

# 2 Conformance

Implementations of this specification must comply with the conformance statements listed in 8.4.2 of this specification.

# 3 Normative References

The following normative documents contain provisions which, through reference in this text, constitute provisions of this specification. For dated references, subsequent amendments to, or revisions of, any of these publications do not apply.

# [DDSIRTP25-12 - Inclusion of Message Size & CRC as part of DDSI/RTPS Messages]

# [DDSIRTP25-34 - Change the CRC-64 polynomial introduced in issue DDSIRTP25-12]

- [1] DDS Specification v1.4 (OMG document formal/15-04-10)
- [2] Interface Definition Language (IDL) v4.2 (https://www.omg.org/spec/IDL)
- [3] Extensible and Dynamic Topic Types for DDS v1.2 (<u>https://www.omg.org/spec/DDS-XTypes</u>)
   [4] Network Time Protocol (Version 3) (IETF RFC 1305, <u>https://www.ietf.org/rfc/rfc1305.txt</u>)
- [4] Network Time Protocol (Version 3) (LETF RFC 1305, <u>https://www.ietf.org/rfc/rfc1305.txt</u>)
   [5] The MD5 Message-Digest Algorithm (IETF RFC 1321, <u>https://www.ietf.org/rfc/rfc1321.txt</u>)
- [5] The MDS Message-Digest Algorithm (IETF RFC 1321, <u>https://www.iett.org/rfc/rfc1321.txt</u>)
   [6] Stream Control Transmission Protocol, Appendix B. CRC32c Checksum Calculation (IETF RFC 4960, <u>https://tools.ietf.org/html/rfc4960)</u>
- [7] AUTOSAR Classic Platform release R20-11, Specification of CRC Routines, https://www.autosar.org/fileadmin/user\_upload/standards/classic/20-11/AUTOSAR\_SWS\_CRCLibrary.pdf

# 4 Terms and Definitions

For the purposes of this specification, the terms and definitions given in the normative references apply.

# 5 Symbols

- CDR Common Data Representation
- DDS Data Distribution Service
- EDP Endpoint Discovery Protocol
- GUID Globally Unique Indentifier
- PDP Participant Discovery Protocol
- PIM Platform Independent Model
- PSM Platform Specific Model
- RTPS Real-Time Publish-Subscribe
- SEDP Simple Endpoint Discovery Protocol

DDSI-RTPS version 2.5,

Deleted: ¶

Deleted: Information technology — Telecommunications and information exchange between systems — High-level data link control (HDLC) procedures (ISO/IEC 13239:2002, https://www.iso.org/standard/37010.html)

Deleted: 2.3

b

This page intentionally left blank.

4

Deleted: 2.3

# 6 Additional Information

# 6.1 Changes to Adopted OMG Specifications

This specification does not change any adopted OMG specifications. It forms a supplement to the OMG DDS specification (see <u>https://www.omg.org/spec/DDS/1.4/</u>).

# 6.2 How to Read this Specification

This specification defines the DDS Interoperability Protocol. Readers not familiar with DDS will benefit from first reading the DDS specification.

For a very high-level overview of RTPS (Real-Time Publish-Subscribe) and a brief description of the structure of this document, please refer to the Introduction. Subsequent clauses cover RTPS in much greater detail.

While providing both a PIM (Platform Independent Model) and a PSM (Platform Specific Model) contributed to the size of this document, this approach also enables a selective reader to easily pick the sub clauses of interest:

- Readers who are new to RTPS can start by reading the Structure and Messages Modules of the
  PIM. These Modules provide an overview of the RTPS protocol actors, how they relate to DDS
  Entities, what RTPS messages exist and how they are structured.
- Readers who would like to explore the RTPS message exchange protocol can read the first part
  of the Behavior Module. RTPS is a fairly flexible protocol and allows implementations to
  customize their behavior depending on how much 'state' they wish to keep on remote
  Endpoints. The first part of the Behavior Module lists the general requirements any compliant
  implementation of RTPS must satisfy to remain interoperable with other implementations.
- The second part of the Behavior Module defines two reference implementations. One reference implementation maintains full state on remote Endpoints, the other none. This sub clause may be of interest to readers who want a more detailed understanding of the RTPS message exchange protocol, but it could easily be skipped by first-time readers.
- Readers interested in how RTPS handles dynamic discovery of remote Endpoints are referred to the stand-alone Discovery Module.
- For readers planning on implementing RTPS or defining a new PSM, the PSM Clause contains a detailed discussion on how the RTPS PIM is mapped to the UDP/IP PSM.
- Finally, the clause on data representation defines various data representation mechanisms for use with RTPS.

# 6.3 Acknowledgments

# [DDSIRTP25-6 - Update Acknowledgemts, Copyright and Statement of Proof]

The following individuals and companies submitted content that was incorporated into this specification:

- Real-Time Innovations, Inc.
- THALES
- •\_\_\_PrismTech

DDSI-RTPS version 2.5

First OMG specification. Version 2.0-beta (2006) contributors:

- (lead) Gerardo Pardo-Castellote, Ph.D., Real-Time Innovations. gerardo.pardo AT rti.com
- Virginie Watine, THALES, virginie.watine AT thalesgroup.com

**Deleted:** The following companies submitted and/or supported parts of this specification:

Deleted: 2.3

5

Deleted:

#### • Hans Van't Haag, PrismTech Ltd.

Revision 2.0 (2007) finalization Task Force members and participants:

- Gerardo Pardo-Castellote, Ph.D., Real-Time Innovations. gerardo.pardo AT rti.com
- Carlo Cloet, Real-Time Innovations. carlo AT rti.com
- Ken Brophy, Real-Time Innovations. ken AT rti.com
- Virginie Watine, THALES, virginie.watine AT thalesgroup.com
- Hans Van't Hag, PrismTech Ltd.
- Angelo Corsaro, Ph.D., SELEX SI. acorsaro AT selex-si.com
- Charles Fudge, NSWC Dalghren, charles.fudge AT navy.mil
- Char Wales, MITRE, charwing AT mitre.org
- Victor Giddings, Objective Interface Systems, victor.giddings AT ois.com

Revision 2.1 (2008) Task Force members and participants:

- Gerardo Pardo-Castellote, Ph.D., Real-Time Innovations. gerardo.pardo AT rti.com
- Ken Brophy, Real-Time Innovations. ken AT rti.com
- Virginie Watine, THALES, virginie.watine AT thalesgroup.com
- Hans Van't Hag, PrismTech Ltd.
- Angelo Corsaro, Ph.D., SELEX SI. angelo.corsaro AT selex.com
- Charles Fudge, NSWC Dalghren, charles.fudge AT navy.mil
- Char Wales, MITRE, charwing AT mitre.org
- Victor Giddings, Objective Interface Systems, victor.giddings AT ois.com

Revision 2.2 (2014) Task Force members and participants:

• (chair) Gerardo Pardo-Castellote, Ph.D., Real-Time Innovations. gerardo.pardo AT rti.com

- Tetsuo Kotoku, AIST, t.kotoku AT aist.go.jp
- Mathew Hause, Atego
- Ken Rode, Gallium Kongsberg, krode AT gallium.com
- Ron Townsen, General Dynamics, Ronald.Townsen AT gd-ms.com
- Char Wales, MITRE, charwing AT mitre.org
- Charles Fudge, NSWC Dalghren, charles.fudge AT navy.mil
- Adam Mitz, Object Computing Incorporated, mitza AT objectcomputing.com
- Victor Giddings, Objective Interface Systems, victor.giddings AT ois.com
- Angelo Corsaro, Ph.D., PrismTech, angelo.corsaro AT prismtech.com
- Johnny Willemsen, Remedy IT, jwillemsen AT remedy.nl
- Virginie Watine, THALES, virginie.watine AT thalesgroup.com
- Clark Tucker, Twin Oaks Computing, ctucker AT twinoakscomputing.com
- Doug Tolberg, Unisys, Doug.Tolbert AT unisys.com

Revision 2.3 (2019) Task Force members and participants:

• (chair) Gerardo Pardo-Castellote, Ph.D., Real-Time Innovations. gerardo.pardo AT rti.com

Deleted: 2.3

6

- Charles Fudge, NSWC Dalghren, charles.fudge AT navy.mil
- Virginie Watine, THALES, virginie.watine AT thalesgroup.com
- Hakim Souami, THALES, hakim.souami AT thalesgroup.com
- Johnny Willemsen, Remedy IT, jwillemsen AT remedy.nl
- Erik Hendriks, ADLINK Technology Ltd., erik.hendriks AT adlinktech.com
- Adam Mitz, Object Computing Incorporated, mitza AT objectcomputing.com
- Mathew Hause, PTC, mhause AT ptc.com
- Clark Tucker, Twin Oaks Computing, ctucker AT twinoakscomputing.com
- Char Wales, MITRE, charwing AT mitre.org
- Angelo Corsaro, Ph.D., ADLINK Technology Ltd., angelo.corsaro AT adlinktech.com
- Jaime Martin-Losa, eProsima, JaimeMartin AT eprosima.com

#### Revision 2.4 Task Force members and participants:

• This revision number was skipped

Revision 2.5 (2020) Task Force members and participants:

- (chair) Gerardo Pardo-Castellote, Ph.D., Real-Time Innovations. gerardo.pardo AT rti.com
- Charles Fudge, NSWC Dalghren, charles.fudge AT navy.mil
- Erik Hendriks, ADLINK Technology Ltd., erik.hendriks AT adlinktech.com
- Adam Mitz, Object Computing Incorporated, mitza AT objectcomputing.com
- Clark Tucker, Twin Oaks Computing, ctucker AT twinoakscomputing.com
- Ornulf Staff, Kongsberg Defence & Aerospace, Ornulf.Staff AT kongsberg.com
- Char Wales, MITRE, charwing AT mitre.org
- Syltinsy Jenkins, MITRE, spjenkins AT mitre.org
- Jaime Martin-Losa, eProsima, JaimeMartin AT eprosima.com
- <u>Nick Stavros, Ph.D., Jackrabbit Consulting, nick AT drstavros.com</u>

# 6.4 Statement of Maturity

# [DDSIRTP25-6 - Update Acknowledgemts, Copyright and Statement of Proof]

The protocol specified in this proposal has proven its performance and applicability to data-distribution system

The protocol has had more that a dozen independent implementations, both commercial and open source. Thes products had been deployed in hundreds of thousands of applications worldwide in the 14 years since this specification was initially adopted.

The OMG has performed interoperability demonstrations among many different implementations, including the DDS/RTPS implementations from Real-Time Innovations (Connext DDS and Connext DDS Micro), ADLink (OpenSplice DDS, Vortex Cafe, and CycloneDDS), TwinOaks Computing (CoreDX DDS), Kongsberg (InterComm DDS), Object Computing Incorporated (OpenDDS), and eProsima (FastRTPS).

Deleted: Proof of Concept

Deleted: The protocol specified in this proposal has proven its performance and applicability to data-distribution systems. The protocol is the one used by Real-Time Innovation's implementation of DDS which had been deployed in hundreds of applications worldwide in the 5 years prior to this specification being initially adopted.¶ The protocol in this document also forms part of the IEC Real-Time Industrial Ethernet Suite IEC-PAS-62030 IEC standard, showing its applicability to the demanding realtime and resource-constrained industrial-control environment.¶

The protocol has been independently implemented by other middleware providers such as Schneider Electric and the University of Prague, proving the completeness and self-consistency of the specification.<sup>¶</sup>

Deleted: 2.3

7

# 7 Overview

# 7.1 Introduction

The recently-adopted Data-Distribution Service specification defines an Application Level Interface and behavior of a Data-Distribution Service (DDS) that supports Data-Centric Publish-Subscribe (DCPS) in real-time systems. The DDS specification used a Model-Driven Architecture (MDA) approach to precisely describe the Data-Centric communications model specifically:

- How the application models the data it wishes to send and receive.
- How the application interacts with the DCPS middleware and specifies the data it wishes to send
  and receive as well as the quality of service (QoS) requirements.
- How data is sent and received (relative to the QoS requirements).
- How the applications access the data.
- The kinds of feedback the application gets from the state of the middleware.

The DDS specification also includes a platform specific mapping to IDL and therefore an application using DDS is able to switch among DDS implementations with only a re-compile. DDS therefore addresses 'application portability.'

The DDS specification does not address the protocol used by the implementation to exchange messages over transports such as TCP/UDP/IP, so different implementations of DDS will not interoperate with each other unless vendor-specific "bridges" are provided. The situation is therefore similar to that of other messaging API standards such as JMS.

With the increasing adoption of DDS in large distributed systems, it is desirable to define a standard "wire protocol" that allows DDS implementations from multiple vendors to interoperate. The desired "DDS wire protocol" should be capable of taking advantage of the QoS settings configurable by DDS to optimize its use of the underlying transport capabilities. In particular, the desired wire protocol must be capable of exploiting the multicast, best-effort, and connectionless nature of many of the DDS QoS settings.

# 7.2 Requirements for a DDS Wire-protocol

In network communications, as in many other fields of engineering, it is a fact that "one size does not fit all." Engineering design is about making the right set of trade-offs, and these trade-offs must balance conflicting requirements such as generality, ease of use, richness of features, performance, memory size and usage, scalability, determinism, and robustness. These trade-offs must be made in light of the types of information flow (e.g., periodic vs. bursty, state-based vs. event-based, one-to-many vs. request-reply, best-effort vs. reliable, small data-values vs. large files, etc.), and the constraints imposed by the application and execution platforms. Consequently, many successful protocols have emerged such as HTTP, SOAP, FTP, DHCP, DCE, RTP, DCOM, and CORBA. Each of these protocols fills a niche, providing well-tuned functionality for specific purposes or application domains.

The basic communication model of DDS is one of unidirectional data exchange where the applications that publish data "push" the relevant data updates to the local caches of co-located subscribers to the data. This information flow is regulated by QoS contracts implicitly established between the DataWriters and the DataReaders. The DataWriter specifies its QoS contract at the time it declares its intent to publish data and the DataReader does it at the time it declares its intent to subscribe to data. The communication patterns typically include many-to-many style configurations. Of primary concern to applications deploying DDS technology is that the information is distributed in an efficient manner with minimal overhead. Another important requirement is the need to scale to hundreds or thousands of subscribers in a robust fault-tolerant manner.

The DDS specification prescribes the presence of a built-in discovery service that allows publishers to dynamically discover the existence of subscribers and vice-versa and performs this task continuously without the need to contact any name servers.

Deleted: 2.3

DDSI-RTPS version 2.5

8

The DDS specification also prescribes that the implementations should not introduce any single points of failure. Consequently, protocols must not rely on centralized name servers or centralized information brokers.

The large scale, loosely-coupled, dynamic nature of applications deploying DDS and the need to adapt to emerging transports require certain flexibility on the data-definition and protocol such that each can be evolved while preserving backwards compatibility with already deployed systems.

# 7.3 The RTPS Wire-protocol

The Real-Time Publish Subscribe (RTPS) protocol found its roots in industrial automation and was in fact approved by the IEC as part of the Real-Time Industrial Ethernet Suite IEC-PAS-62030. It is a field proven technology that is currently deployed worldwide in thousands of industrial devices.

RTPS was specifically developed to support the unique requirements of data-distributions systems. As one of the application domains targeted by DDS, the industrial automation community defined requirements for a standard publish- subscribe wire-protocol that closely match those of DDS. As a direct result, a close synergy exists between DDS and the RTPS wire-protocol, both in terms of the underlying behavioral architecture and the features of RTPS.

The RTPS protocol is designed to be able to run over multicast and connectionless best-effort transports such as UDP/IP. The main features of the RTPS protocol include:

- Performance and quality-of-service properties to enable best-effort and reliable publishsubscribe communications for real-time applications over standard IP networks.
- Fault tolerance to allow the creation of networks without single points of failure.
- Extensibility to allow the protocol to be extended and enhanced with new services without breaking backwards compatibility and interoperability.
- Plug-and-play connectivity so that new applications and services are automatically discovered and applications can join and leave the network at any time without the need for reconfiguration.
- Configurability to allow balancing the requirements for reliability and timeliness for each data delivery.
- Modularity to allow simple devices to implement a subset of the protocol and still participate in the network.
- Scalability to enable systems to potentially scale to very large networks.
- Type-safety to prevent application programming errors from compromising the operation of remote nodes.

The above features make RTPS an excellent match for a DDS wire-protocol. Given its publish-subscribe roots, this is not a coincidence, as RTPS was specifically designed for meeting the types of requirements set forth by the DDS application domain.

This specification defines the message formats, interpretation, and usage scenarios that underlie all messages exchanged by applications that use the RTPS protocol.

# 7.4 The RTPS Platform Independent Model (PIM)

The RTPS protocol is described in terms of a Platform Independent Model (PIM) and a set of PSMs.

The RTPS PIM contains four modules: Structure, Messages, Behavior, and Discovery. The Structure module defines the communication endpoints. The Messages module defines the set of messages that those endpoints can exchange. The Behavior module defines sets of legal interactions (message exchanges) and how they affect the state of the communication endpoints. In other words, the Structure module defines the protocol "actors," the Messages module the set of "grammatical symbols," and the Behavior module the legal grammar and semantics of the different conversations. The Discovery module defines how entities are automatically discovered and configured.

DDSI-RTPS version 2.5,

Deleted: 2.3

þ

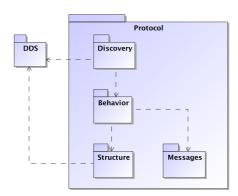


Figure 7.1 - RTPS Modules

In the PIM, the messages are defined in terms of their semantic content. This PIM can then be mapped to various Platform-Specific Models (PSMs) such as plain UDP or CORBA-events.

# 7.4.1 The Structure Module

Given its publish-subscribe roots, RTPS maps naturally to many DDS concepts. This specification uses many of the same core entities used in the DDS specification. As illustrated in Figure 7.2, all RTPS entities are associated with an RTPS domain, which represents a separate communication plane that contains a set of **Participants**. A Participant contains **Groups** which contain local **Endpoints**. There are two kinds of endpoints: **Readers** and **Writers**. Readers and Writers are the actors that communicate information by sending RTPS messages. Writers inform of the presence and send locally available data on the **Domain** to the **Readers** which can request and acknowledge the data.

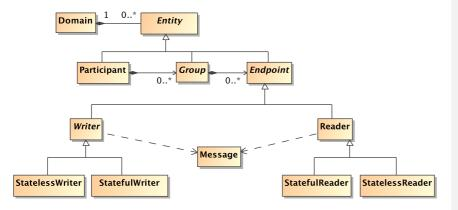


Figure 7.2 - RTPS Structure Module

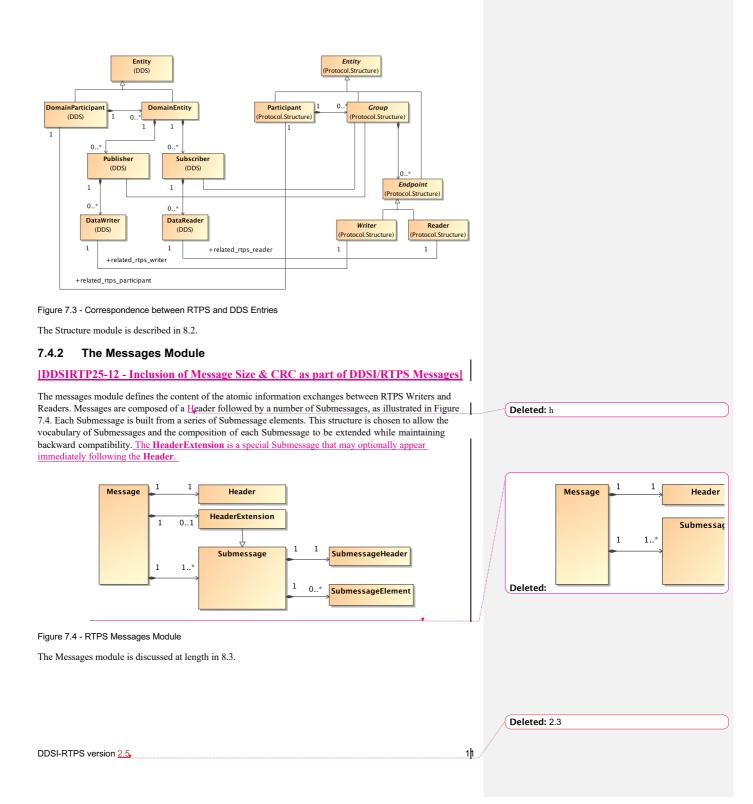
The Actors in the RTPS Protocol are in one-to-one correspondence with the DDS Entities that are the reason for the communication to occur. This is illustrated in Figure 7.3.

Deleted: 2.3

DDSI-RTPS version 2.5

10

I



## 7.4.3 The Behavior Module

The Behavior module describes the allowed sequences of messages that can be exchanged between RTPS Writers and Readers as well as the timings and changes in the state of the Writer and the Reader caused by each message.

The required behavior for interoperability is described in terms of a minimum set of rules that an implementation must follow in order to be interoperable. Actual implementations may exhibit different behavior beyond these minimum requirements, depending on how they wish to trade-off scalability, memory requirements, and bandwidth usage.

To illustrate this concept, the Behavior module defines two reference implementations. One reference implementation is based on **StatefulWriters** and **StatefulReaders**, the other on **StatelessWriters** and **StatelessReaders**, as illustrated in Figure 7.2 - RTPS Structure Module. Both reference implementations satisfy the minimum requirements for interoperability, and are therefore interoperable, but exhibit slightly different behavior due to the difference in information they store on matching remote entities. The behavior of an actual implementation of the RTPS protocol may be an exact match or a combination of that of the reference implementations.

The Behavior module is described in 8.4.

## 7.4.4 The Discovery Module

The Discovery module describes the protocol that enables **Participants** to obtain information about the existence and attributes of all the other **Participants** and **Endpoints** in the **Domain**. This *metatraffic* enables every **Participant** to obtain a complete picture of all **Participants**, **Readers** and **Writers** in the **Domain** and configure the local Writers to communicate with the remote Readers and the local Readers to communicate with the remote Writers.

Discovery is a separate module. The unique needs of Discovery, namely the transparent plug-and-play dissemination of all the information needed to associate matching Writers and Readers make it unlikely that a single architecture or protocol can fulfill the extremely variable scalability, performance, and embeddability needs of the various heterogeneous networks where DDS will be deployed. Henceforth, it makes sense to introduce several discovery mechanisms ranging from the simple and efficient (but not very scalable), to a more complex hierarchical (but more scalable) mechanism.

The Discovery module is described in 8.5.

# 7.5 The RTPS Platform Specific Model (PSM)

A Platform Specific Model maps the RTPS PIM to a specific underlying platform. It defines the precise representation in bits and bytes of all RTPS Types and Messages and any other information specific to the platform.

Multiple PSMs may be supported, but all implementations of DDS must at least implement the PSM on top of UDP/IP, which is presented in Clause 9.

# 7.6 The RTPS Transport Model

RTPS supports a wide variety of transports and transport QoS. The protocol is designed to be able to run on multicast and best-effort transports, such as UDP/IP and requires only very simple services from the transport. In fact, it is sufficient that the transport offers a connectionless service capable of sending packets best-effort. That is, the transport need not guarantee each packet will reach its destination or that packets are delivered inorder. Where required, RTPS implements reliability in the transfer of data and state above the transport interface. This does not preclude RTPS from being implemented on top of a reliable transport. It simply makes it possible to support a wider range of transports.

Deleted: 2.3

DDSI-RTPS version 2.5

12

If available, RTPS can also take advantage of the multicast capabilities of the transport mechanism, where one message from a sender can reach multiple receivers. RTPS is designed to promote determinism of the underlying communication mechanism. The protocol provides an open trade-off between determinism and reliability.

[DDSIRTP25-12 - Inclusion of Message Size & CRC as part of DDSI/RTPS Messages] [DDSIRTP25-17 - Editorial corrections]

The general requirements RTPS poses on the underlying transport can be summarized as follows:

- The transport has a generalized notion of a unicast address (shall fit within 16 bytes).
  The transport has a generalized notion of a port (shall fit within 4 bytes), e.g., could be a UDP port, an offset in a shared memory segment, etc.
- The transport can send a datagram (uninterpreted sequence of octets) to a specific address/port.
- The transport can receive a datagram at a specific address/port.
- The transport will drop messages if incomplete or corrupted during transfer (i.e., RTPS assumes
   Deleted:
   Deleted:

Deleted: 2.3

**Deleted: <#>**The transport provides a means to deduce the size of the received message.¶

This page intentionally left blank.

Deleted: <#>

# 8 Platform Independent Model (PIM)

# 8.1 Introduction

This clause defines the Platform Independent Model (PIM) for the RTPS protocol. Subsequent clauses map the PIM to a variety of platforms, the most fundamental one being native UDP packets.

The PIM describes the protocol in terms of a "virtual machine." The structure of the virtual machine is built from the classes described in 8.2, which include Writer and Reader endpoints. These endpoints communicate using the messages described in 8.3. Sub clause 8.4 describes the behavior of the virtual machine, i.e., what message exchanges take place between the endpoints. It lists the requirements for interoperability and defines two reference implementations using state- diagrams. Sub clause 8.5 defines the discovery protocol used to configure the virtual machine with the information it needs to communicate with its remote peers. Sub clause 8.6 describes how the protocol can be extended for future needs. Finally, 8.7 describes how to implement DDS QoS and some advanced DDS features using RTPS.

The only purpose of introducing the RTPS virtual machine is to describe the protocol in a complete and unambiguous manner. This description is not intended to constrain the internal implementation in any way. The only criteria for a compliant implementation is that the externally-observable behavior satisfies the requirements for interoperability. In particular, an implementation could be based on other classes and could use programming constructs other than state- machines to implement the RTPS protocol.

# 8.2 Structure Module

This sub clause describes the structure of the RTPS entities that are the communication actors. The main classes used by the RTPS protocol are shown in Figure 8.1.

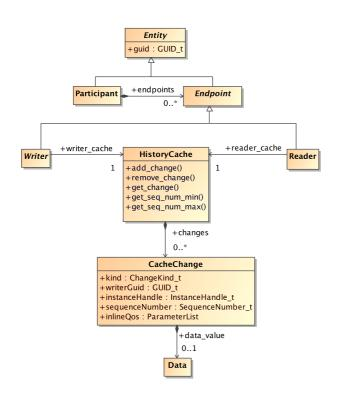
# 8.2.1 Overview

RTPS entities are the protocol-level endpoints used by the application-visible DDS entities in order to communicate with each other.

Each RTPS *Entity* is in a one-to-one correspondence with a DDS Entity. The *HistoryCache* forms the interface between the DDS Entities and their corresponding RTPS Entities. For example, each write operation on a DDS DataWriter adds a *CacheChange* to the *HistoryCache* of its corresponding RTPS *Writer*. The RTPS *Writer* subsequently transfers the *CacheChange* to the *HistoryCache* of all matching RTPS *Readers*. On the receiving side, the DDS DataReader is notified by the RTPS *Reader* that a new *CacheChange* has arrived in the *HistoryCache*, at which point the DDS DataReader may choose to access it using the DDS read or take API.

Deleted: 2.3

14



## Figure 8.1 - RTPS Structure Module

This sub clause provides an overview of the main classes used by the RTPS virtual machine and the types used to describe their attributes. Subsequent sub clauses describe each class in detail.

#### 8.2.1.1 Summary of the classes used by the RTPS virtual machine

All RTPS entities derive from the RTPS *Entity* class. Table 8.1 lists the classes used by the RTPS virtual machine.

Table 8.1 - Overview of RTPS Entities and Classes

RTPS Entities and Classes			
Class	Purpose		
Entity	Base class for all RTPS entities. RTPS <i>Entity</i> represents the class of objects that are visible to other RTPS Entities on the network. As such, RTPS <i>Entity</i> objects have a globally-unique identifier (GUID) and can be referenced inside RTPS messages.		
Endpoint	Specialization of RTPS <i>Entity</i> representing the objects that can be communication endpoints. That is, the objects that can be the sources or destinations of RTPS messages.		
Participant	Container of all RTPS entities that share common properties and are located in a single address space.		

Deleted: 2.3

DDSI-RTPS version 2.5,

15 /

Writer	Specialization of RTPS <i>Endpoint</i> representing the objects that can be the sources of messages communicating <i>CacheChanges</i> .
Reader	Specialization of RTPS <i>Endpoint</i> representing the objects that can be used to receive messages communicating <i>CacheChanges</i> .
HistoryCache	Container class used to temporarily store and manage sets of changes to data-objects. On the Writer side it contains the history of the changes to data-objects made by the Writer. It is not necessary that the full history of all changes ever made is maintained. Rather what is needed is the partial history required to service existing and future matched RTPS <i>Reader</i> endpoints. The partial history needed depends on the DDS QoS and the state of the communications with the matched Reader endpoints. On the Reader side it contains the history of the changes to data-objects made by the matched RTPS <i>Writer</i> endpoints. It is not necessary that the full history of all changes ever received is maintained. Rather what is needed is a partial history containing the superposition of the changes received from the matched writers as needed to satisfy the needs of the corresponding DDS DataReader. The rules for this superposition and the amount of partial history required depend on the DDS QoS and the state of the communication with the matched RTPS Writer endpoints.
CacheChange	Represents an individual change made to a data-object. Includes the creation, modification, and deletion of data-objects.
Data	Represents the data that may be associated with a change made to a data-object.

# 8.2.1.2 Summary of the types used to describe RTPS Entities and Classes

The Entities and Classes used by the virtual machine each contain a set of attributes. The types of the attributes are summarized in Table 8.2.

# [DDSIRTP25-2 - Discriminating the reasons for a GAP]

Table 8.2 - Types of the attributes that appear in the RTPS Entities and Classes

Types used within the RTPS Entities and Classes				
Attribute type	Purpose			
GUID_t	Type used to hold globally-unique RTPS-entity identifiers. These are identifiers used to uniquely refer to each RTPS Entity in the system. Must be possible to represent using 16 octets. The following values are reserved by the protocol: GUID_UNKNOWN			
GuidPrefix_t	Type used to hold the prefix of the globally-unique RTPS-entity identifiers. The GUIDs of entities belonging to the same participant all have the same prefix (see 8.2.4.3). Must be possible to represent using 12 octets. The following values are reserved by the protocol: GUIDPREFIX_UNKNOWN			
EntityId_t	Type used to hold the suffix part of the globally-unique RTPS-entity identifiers. The <i>EntityId_t</i> uniquely identifies an <i>Entity</i> within a <b>Participant</b> . Must be possible to represent using 4 octets. The following values are reserved by the protocol: ENTITYID_UNKNOWN Additional pre-defined values are defined by the Discovery module in 8.5			

Deleted: 2.3

16

I

Г

	[]
SequenceNumber_t	Type used to hold sequence numbers. Must be possible to represent using 64 bits. The following values are reserved by the protocol: SEQUENCENUMBER_UNKNOWN
Locator_t	Type used to represent the addressing information needed to send a message to an RTPS <i>Endpoint</i> using one of the supported transports. Should be able to hold a discriminator identifying the kind of transport, an address, and a port number. It must be possible to represent the discriminator and port number using 4 octets each, the address using 16 octets. The following values are reserved by the protocol: LOCATOR_INVALID LOCATOR_KIND_INVALID LOCATOR_KIND_RESERVED LOCATOR_KIND_UDPv4 LOCATOR_KIND_UDPv6 LOCATOR_ADDRESS_INVALID LOCATOR_PORT_INVALID
TopicKind_t	Enumeration used to distinguish whether a Topic has defined some fields within to be used as the 'key' that identifies data-instances within the Topic. See the DDS specification for more details on keys. The following values are reserved by the protocol: NO_KEY WITH_KEY
ChangeKind_t	Enumeration used to distinguish the kind of change that was made to a data-object. Includes changes to the data or the instance state of the data-object. It can take the values: ALIVE, ALIVE_FILTERED, NOT_ALIVE_DISPOSED, NOT_ALIVE_UNREGISTERED
ChangeCount_t	Type used to hold a counter representing the number of <i>HistoryCache</i> changes that belong to a certain category. For example, the number of changes that have been filtered for an RTPS <i>Reader</i> endpoint.
ReliabilityKind_t	Enumeration used to indicate the level of the reliability used for communications. It can take the values: BEST_EFFORT, RELIABLE.
InstanceHandle_t	Type used to represent the identity of a data-object whose changes in value are communicated by the RTPS protocol.
ProtocolVersion_t	Type used to represent the version of the RTPS protocol. The version is composed of a major and a minor version number. See also 8.6. The following values are reserved by the protocol: PROTOCOLVERSION PROTOCOLVERSION_1_0 PROTOCOLVERSION_2_0 PROTOCOLVERSION_2_1 PROTOCOLVERSION_2_1 PROTOCOLVERSION_2_2 PROTOCOLVERSION_2_4 PROTOCOLVERSION_2_4 PROTOCOLVERSION_2_4

DDSI-RTPS version 2.5,

Deleted: 2.3

VendorId_t	Type used to represent the vendor of the service implementing the RTPS protocol. The possible values for the <i>vendorId</i> are assigned by the OMG.
	The possible values for the venuoria are assigned by the OMG.
	The following values are reserved by the protocol:
	VENDORID_UNKNOWN

#### 8.2.1.3 Configuration attributes of the RTPS Entities

RTPS entities are configured by a set of attributes. Some of these attributes map to the QoS policies set on the corresponding DDS entities. Other attributes represent parameters that allow tuning the behavior of the protocol to specific transport and deployment situations. Additional attributes encode the state of the RTPS *Entity* and are not used to configure the behavior.

The attributes used to configure a subset of the RTPS Entities are shown in Figure 8.2. The attributes to configure *Writer* and *Reader* Entities are closely tied to the protocol behavior and will be introduced in 8.4.

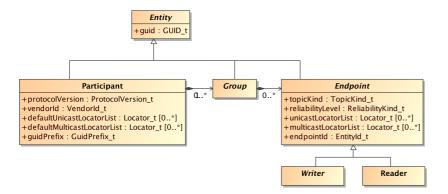


Figure 8.2 - Attributes used to configure the main RTPS Entities

The remainder of this sub clause describes each of the RTPS entities in more detail.

#### 8.2.2 The RTPS HistoryCache

The *HistoryCache* is part of the interface between DDS and RTPS and plays different roles on the reader and the writer side.

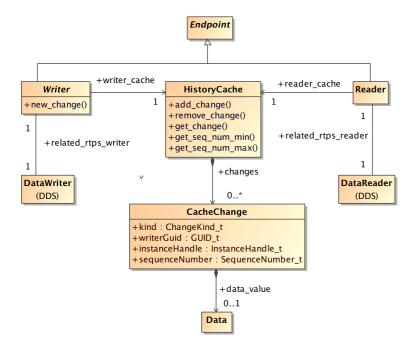
On the writer side, the *HistoryCache* contains the partial history of changes to data-objects made by the corresponding DDS *Writer* that are needed to service existing and future matched RTPS *Reader* endpoints. The partial history needed depends on the DDS Qos and the state of the communications with the matched RTPS *Reader* endpoints.

On the reader side, it contains the partial superposition of changes to data-objects made by all the matched RTPS Writer endpoints.

The word "partial" is used to indicate that it is not necessary that the full history of all changes ever made is maintained. Rather what is needed is the subset of the history needed to meet the behavioral needs of the RTPS protocol and the QoS needs of the related DDS entities. The rules that define this subset are defined by the RTPS protocol and depend both on the state of the communications protocol and on the QoS of the related DDS entities.

Deleted: 2.3

18



The *HistoryCache* is part of the interface between DDS and RTPS. In other words, both the RTPS entities and their related DDS entities are able to invoke the operations on their associated *HistoryCache*.

# Figure 8.3 - RTPS HistoryCache

The *HistoryCache* attributes are listed in Table 8.3.

Table 8.3 – RTPS HistoryCache Attributes

RTPS HistoryCache				
attribute	type	meaning	relation to DDS	
changes	CacheChange[*]	The list of CacheChanges contained in the HistoryCache.	N/A.	

The RTPS entities and the related DDS entities interact with the *HistoryCache* using the operations in Table 8.4.

# Table 8.4 - RTPS HistoryCache operations

RTPS HistoryCache Operations			
operation name	parameter list	parameter type	
new	<return value=""></return>	HistoryCache	

DDSI-RTPS version 2.5,

Deleted: 2.3

19 /

add_change	<return value=""></return>	void
	a_change	CacheChange
remove_change	<return value=""></return>	void
	a_change	CacheChange
get_seq_num_min	<return value=""></return>	SequenceNumber_t
get_seq_num_max	<return value=""></return>	SequenceNumber_t

The following sub clauses provide details on the operations.

#### 8.2.2.1 new

This operation creates a new RTPS *HistoryCache*. The newly-created history cache is initialized with an empty list of changes.

#### 8.2.2.2 add\_change

This operation inserts the *CacheChange* a\_change into the *HistoryCache*.

This operation will only fail if there are not enough resources to add the change to the *HistoryCache*. It is the responsibility of the DDS service implementation to configure the *HistoryCache* in a manner consistent with the DDS Entity RESOURCE\_LIMITS QoS and to propagate any errors to the DDS-user in the manner specified by the DDS specification.

This operation performs the following logical steps:

ADD a\_change TO this.changes;

#### 8.2.2.3 remove\_change

# [DDSIRTP25-2 - Discriminating the reasons for a GAP]

This operation indicates that a previously-added <i>CacheChange</i> should be removed from the <i>HistoryCache</i> and the details regarding the <i>CacheChange</i> need not be maintained in the <i>HistoryCache</i> . The determination of which changes should be removed from the cache is made based on the QoS associated with the related DDS entity and on the acknowledgment status of the <i>CacheChange</i> . This is described in 8.4.1.	$\leq$	Deleted: has become irrelevant Deleted: Deleted: Deleted: irrelevance
This operation performs the following logical steps: REMOVE a_change FROM this.changes;		
8.2.2.4 get_seq_num_min		
This operation retrieves the smallest value of the CacheChange::sequenceNumber attribute among the <i>CacheChange</i> stored in the <i>HistoryCache</i> . This operation performs the following logical steps: min_seq_num := MIN { change.sequenceNumber WHERE (change IN this.changes) } return min_seq_num;		
8.2.2.5 get seg num max		

# This operation retrieves the largest value of the CacheChange::sequenceNumber attribute among the *CacheChange* stored in the *HistoryCache*.

# This operation performs the following logical steps:

max\_seq\_num := MAX { change.sequenceNumber WHERE (change IN this.changes) }
return max\_seq\_num;

Deleted: 2.3

20

I

# 8.2.3 The RTPS CacheChange

Class used to represent each change added to the *HistoryCache*. The *CacheChange* attributes are listed in Table 8.5.

Table 8.5 - RTPS CacheChange attributes

	-	RTPS CacheChange	-
attribute	type	meaning	relation to DDS
kind	ChangeKind_t	Identifies the kind of change. See Table 8.2.	DDS instance state kind
writerGuid	GUID_t	The GUID_t that identifies the RTPS Writer that made the change	N/A.
instanceHandle	InstanceHandle_t	Identifies the instance of the data- object to which the change applies.	In DDS, the value of the fields labeled as 'key' within the data uniquely identify each data- object.
sequenceNumber	SequenceNumber_t	Sequence number assigned by the RTPS Writer to uniquely identify the change.	N/A.
data_value	Data	The data value associated with the change. Depending on the <i>kind</i> of CacheChange, there may be no associated data. See <u>Table 8.2</u>	N/A.
inlineQos	ParameterList	Contains QoS that may affect the interpretation of the <i>CacheChange::data_value</i> .	DDS-specific information which affects the data.

# 8.2.4 The RTPS Entity

RTPS *Entity* is the base class for all RTPS entities and maps to a DDS Entity. The *Entity* configuration attributes are listed in Table 8.6. [DDSIRTP25-17 – Editorial corrections]

Table 8.6 - RTPS Entity Attributes

RTPS Entity				
attribute	type	meaning	relation to DDS	
guid	GUID_t	Globally and uniquely identifies the RTPS <i>Entity</i> within the DDS domain	Maps to the value of the DDS BuiltinTopicKey_t used to describe the corresponding DDS Entity. Refer to the DDS specification for more details.	

Deleted: 2.3

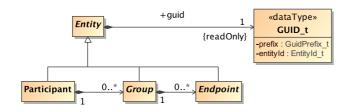
21

#### 8.2.4.1 Identifying RTPS entities: The GUID

The GUID (Globally Unique Identifier) is an attribute of all RTPS Entities and uniquely identifies the Entity within a DDS Domain.

The GUID is built as a tuple <prefix, entityId> combining a *GuidPrefix t prefix* and an *EntityId t entityId*.

[DDSIRTP25-3 - Incomplete specification of how a Publisher and ... identified]



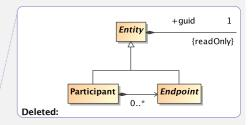


Figure 8.4 - RTPS GUID\_t uniquely identifies Entities and is composed of a prefix and a suffix

#### Table 8.7 - Structure of the GUID\_t

	field	type	meaning
prefix GuidPrefix_t		GuidPrefix_t	Uniquely identifies the <i>Participant</i> within the Domain.
	entityId	EntityId_t	Uniquely identifies the <i>Entity</i> within the <i>Participant</i>

#### 8.2.4.2 The GUIDs of RTPS Participants

Every *Participant* has GUID <prefix, ENTITYID\_PARTICIPANT>, where the constant ENTITYID\_PARTICIPANT is a special value defined by the RTPS protocol. Its actual value depends on the PSM.

### [DDSIRTP25-3 - Incomplete specification of how a Publisher and ... identified]

- •\_\_\_\_\_The implementation is free to choose the *prefix*, as long as every *Participant* in the *Domain* has a unique GUID.
- The GUIDs of Endpoint Groups within a Participant
- The endpoint *Groups* contained by a *Participant* with GUID < participantPrefix, ENTITYID\_PARTICIPANT> have the GUID <participantPrefix, *entityId*>. The entityId is the unique identification of the *Group* relative to the *Participant*. This has several consequences:
- The GUIDs of all the *Groups* within a *Participant* have the same prefix.
- Once the GUID of a *Group* is known, the GUID of the *Participant* that contains the endpoint is also known.
- The GUID of any *Group* can be deduced from the GUID of the *Participant* to which it belongs and its *entityld*. The selection of *entityld* for each RTPS *Entity* depends on the PSM.

#### 8.2.4.3 The GUIDs of the RTPS Endpoints within a Participant

The *Endpoints* contained by a *Participant* with GUID <participantPrefix, ENTITYID\_PARTICIPANT> have the GUID <participantPrefix, *entityId*. The *entityId* is the unique identification of the *Endpoint* relative to the *Participant*. This has several consequences:

- The GUIDs of all the *Endpoints* within a *Participant* have the same *prefix*.
- Once the GUID of an *Endpoint* is known, the GUID of the *Participant* that contains the endpoint is also known.

Deleted: 2.3

22

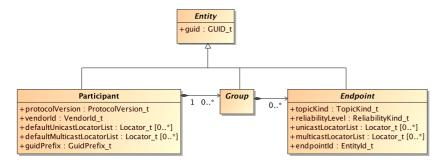
The GUID of any endpoint can be deduced from the GUID of the *Participant* to which it belongs and its *entity1d*. The selection of *entity1d* for each RTPS *Entity* depends on the PSM.

[DDSIRTP25-3 - Incomplete specification of how a Publisher and ... identified]

## 8.2.5 The RTPS Participant

[DDSIRTP25-3 - Incomplete specification of how a Publisher and ... identified]

RTPS *Participant* is the container of RTPS *Group* entities which contain *Endpoint* entities. <u>The RTPS</u> <u>Participant</u> maps to a DDS DomainParticipant



# Deleted: ¶

The GUIDs of Endpoint Groups within a Participant The DDS Specification defines *Publisher* and *Subscriber* entities. These two entities have GUIDs that are defined exactly as described for *Endpoints* in clause 8.2.4.3 above.

Deleted: and

**Deleted:** In addition, the RTPS *Participant* facilitates the fact that the RTPS *Endpoint* entities within a single RTPS *Participant* are likely to share common properties.

#### Figure 8.5 - RTPS Participant

RTPS Participant contains the attributes shown in Table 8.8.

## Table 8.8 - RTPS Participant attributes

<b>RTPS Participant: RTPS Entity</b>					
attribute	type	meaning	relation to DDS		
defaultUnicastLocator List	Locator_t[*]	Default list of unicast locators (transport, address, port combinations) that can be used to send messages to the Endpoints contained in the Participant. These are the unicast locators that will be used in case the Endpoint does not specify its own set of Locators.	N/A. Configured by discovery		
defaultMulticastLocat orList	Locator_t[*]	Default list of multicast locators (transport, address, port combinations) that can be used to send messages to the Endpoints contained in the Participant. These are the multicast locators that will be used in case the Endpoint does not specify its own set of Locators.	N/A. Configured by discovery		
protocolVersion	ProtocolVersion_t	Identifies the version of the RTPS protocol that the Participant uses to communicate.	N/A. Specified for each version of the protocol.		

Deleted: 2.3

DDSI-RTPS version 2.5,

2В

vendorId	VendorId_t	Identifies the vendor of the RTPS	N/A.
		middleware that contains the Participant.	Configured by each vendor.

# 8.2.6 The RTPS Group

## [DDSIRTP25-3 - Incomplete specification of how a Publisher and ... identified]

RTPS *Group* is a container for RTPS *Endpoint* entities. It provides a way for RTPS *Endpoint* entities to share common properties.

There are two kinds of RTPS Group entities: Publisher and Subscriber:

- The RTPS *Publisher* contains RTPS *Writer* endpoints. The RTPS *Publisher* maps to a DDS
   <u>Publisher</u>.
- The RTPS Subscriber contains RTPS Reader endpoints. The RTPS Subscriber maps to a DDS
   Subscriber.

# 8.2.7 The RTPS Endpoint

RTPS *Endpoint* represents the possible communication endpoints from the point of view of the RTPS protocol. There are two kinds of RTPS *Endpoint* entities: *Writer* endpoints and *Reader* endpoints.

RTPS *Writer* endpoints send *CacheChange* messages to RTPS *Reader* endpoints and potentially receive acknowledgments for the changes they send. RTPS *Reader* endpoints receive *CacheChange* and change-availability announcements from *Writer* endpoints and potentially acknowledge the changes and/or request missed changes.

RTPS *Endpoint* contains the attributes shown in Table 8.9.

[DDSIRTP25-3 - Incomplete specification of how a Publisher and ... identified] [DDSIRTP25-17 – Editorial corrections]

Table 8.9 - RTPS Endpoint configuration attributes

RTPS Endpoint: RTPS Entity					
attribute	type	meaning	relation to DDS		
unicastLocatorList	Locator_t[*]	List of unicast locators (transport, address, port combinations) that can be used to send messages to the <i>Endpoint</i> . The list may be empty.	N/A. Configured by discovery		
multicastLocatorLi st	Locator_t[*]	List of multicast locators (transport, address, port combinations) that can be used to send messages to the <i>Endpoint</i> . The list may be empty.	N/A. Configured by discovery		
reliabilityLevel	ReliabilityKind_t	The levels of reliability supported by the <i>Endpoint</i> .	Maps to the RELIABILITY QoS 'kind.'		

Deleted: 2.3

DDSI-RTPS version 2.5,

24

topicKind	TopicKind_t	Used to indicate whether the <i>Endpoint</i> supports instance lifecycle management operations (see 8.7.4).	Defined by the Data-type that is associated with the DDS Topic related to the RTPS <i>Endpoint</i> . Indicates whether the Endpoint is associated with a DataType that has defined some fields as containing the DDS key.
endpointGroup	<u>EntityId_t</u>	Used to identify the RTPS <i>Group</i> ( <i>Publisher</i> or <i>Subscriber</i> ) to which the <i>Endpoint</i> belongs.	Identifies the DDS Publisher or Subscriber associated with the RTPS Endpoint.

#### 8.2.8 The RTPS Writer

RTPS *Writer* specializes RTPS *Endpoint* and represents the actor that sends *CacheChange* messages to the matched RTPS *Reader* endpoints. Its role is to transfer all *CacheChange* changes in its *HistoryCache* to the *HistoryCache* of the matching remote RTPS *Readers*.

[DDSIRTP25-3 - Incomplete specification of how a Publisher and ... identified]

An RTPS Writer belongs to an RTPS Group of type Publisher.

The attributes to configure an RTPS *Writer* are closely tied to the protocol behavior and will be introduced in the Behavior Module (8.4).

#### 8.2.9 The RTPS Reader

RTPS *Reader* specializes RTPS *Endpoint* and represents the actor that receives *CacheChange* messages from the matched RTPS *Writer* endpoints.

[DDSIRTP25-3 - Incomplete specification of how a Publisher and ... identified]

An RTPS Reader belongs to an RTPS Group of type Subscriber.

The attributes to configure an RTPS *Reader* are closely tied to the protocol behavior and will be introduced in the Behavior Module (8.4).

### 8.2.10 Relation to DDS Entities

As mentioned in 8.2.2, the *HistoryCache* forms the interface between DDS Entities and their corresponding RTPS Entities. A DDS DataWriter, for example, passes data to its matching RTPS *Writer* through the common *HistoryCache*.

How exactly a DDS Entity interacts with the *HistoryCache* however, *is* implementation specific and not formally modeled by the RTPS protocol. Instead, the Behavior Module of the RTPS protocol *only* specifies how *CacheChange* changes are transferred from the *HistoryCache* of the RTPS *Writer* to the *HistoryCache* of each matching RTPS *Reader*.

Despite the fact that it is not part of the RTPS protocol, it is important to know how a DDS Entity may interact with the *HistoryCache* to obtain a complete understanding of the protocol. This topic forms the subject of this sub clause.

Deleted: 2.3

The interactions are described using UML state diagrams. The abbreviations used to refer to DDS and RTPS Entities are listed in Table 8.10 below.

Table 8.10 - Abbreviations used in the sequence charts and state diagrams

Acronym	Meaning	Example usage
DW	DDS DataWriter	DW::write
DR	DDS DataReader	DR::read
W	RTPS Writer	W::heartbeatPeriod
R	RTPS Reader	R::heartbeatResponseDelay
WHC	HistoryCache of RTPS Writer	WHC::changes
RHC	HistoryCache of RTPS Reader	RHC::changes

#### 8.2.10.1 The DDS DataWriter

The write operation on a DDS DataWriter adds *CacheChange* changes to the *HistoryCache* of its associated RTPS Writer. As such, the *HistoryCache* contains a history of the most recently written changes. The number of changes is determined by QoS settings on the DDS DataWriter such as the HISTORY and RESOURCE LIMITS QoS.

By default, all changes in the *HistoryCache* are considered relevant for each matching remote RTPS *Reader*. That is, the *Writer* should attempt to send all changes in the *HistoryCache* to the matching remote *Readers*. How to do this is the subject of the Behavior Module of the RTPS protocol.

#### [DDSIRTP25-2 - Discriminating the reasons for a GAP]

Changes may not be sent to a remote *Reader* for two reasons:

- they have been removed from the *HistoryCache* by the DDS DataWriter and are no longer available.
- they are considered not relevant to this *Reader*.

The DDS DataWriter may decide to remove changes from the *HistoryCache* for several reasons. For example, only a limited number of changes may need to be stored based on the HISTORY QoS settings. Alternatively, a sample may have expired due to the LIFESPAN QoS. When using strict reliable communication, a change can only be removed when it has been acknowledged by all readers the change was sent to and which are still active and alive.

Not all changes may be relevant for each matching remote *Reader* as determined by, for example, the TIME\_BASED\_FILTER QoS or through the use of DDS content-filtered topics. Note that whether a change is relevant must be determined on a per *Reader* basis in this case. Implementations may be able to optimize bandwidth and/or CPU usage by filtering on the *Writer* side when possible. Whether this is possible depends on whether an implementation keeps track of each individual remote *Reader* and the QoS and filters that apply to this *Reader*. The *Reader* itself will always filter.

#### [DDSIRTP25-2 - Discriminating the reasons for a GAP]

QoS or content-based filtering is represented in this document using **DDS\_FILTER(reader, change)**, a notation which reflects that filtering is reader dependent. Depending on what reader specific information is stored by the writer, DDS\_FILTER may be a noop. This operation returns 'true' if the change passes the filter and should be sent to the reader. Otherwise it returns 'false'. For content-based filtering, the RTPS specification enables sending information with each change that lists what filters have been applied to the change and which filters it passed. If available, this information can then be used by the *Reader* to filter a change without having

Deleted: irrelevant for

Deleted: 2.3

26

to call DDS\_FILTER. This approach saves CPU cycles by filtering the sample once on the *Writer* side, as opposed to filtering on each *Reader*.

The following state-diagram illustrates how the DDS Data Writer adds a change to the *HistoryCache*.

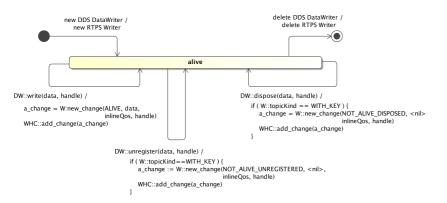


Figure 8.6 - DDS DataWriter additions to the HistoryCache

Table 8.11 - Transitions for DDS DataWriter additions to the HistoryCache

Transition	state	event	next state
T1	initial	new DDS DataWriter	alive
T2	alive	DataWriter::write	alive
Т3	alive	DataWriter::dispose	alive
T4	alive	DataWriter::unregister	alive
Т5	alive	delete DDS DataWriter	final

#### 8.2.10.1.1 Transition T1

This transition is triggered by the creation of a DDS DataWriter 'the\_dds\_writer.' The transition performs the following logical actions in the virtual machine:

```
the_rtps_writer = new RTPS::Writer;
```

```
the_dds_writer.related_rtps_writer := the_rtps_writer;
```

#### 8.2.10.1.2 Transition T2

This transition is triggered by the act of writing data using a DDS DataWriter 'the\_dds\_writer.' The DataWriter::write() operation takes as arguments the 'data' and the InstanceHandle\_t 'handle' used to differentiate among different data- objects.

# The transition performs the following logical actions in the virtual machine:

the\_rtps\_writer := the\_dds\_writer.related\_rtps\_writer; a\_change := the\_rtps\_writer.new\_change(ALIVE, data, inlineQos, handle); the\_rtps\_writer.writer\_cache.add\_change(a\_change);

#### After the transition the following post-conditions hold:

the\_rtps\_writer.writer\_cache.get\_seq\_num\_max() == a\_change.sequenceNumber

#### DDSI-RTPS version 2.5

Deleted: 2.3

27

#### 8.2.10.1.3 Transition T3

This transition is triggered by the act of disposing a data-object previously written with the DDS DataWriter 'the\_dds\_writer.' The DataWriter::dispose() operation takes as parameter the InstanceHandle\_t 'handle' used to differentiate among different data-objects.

This operation has no effect if the topicKind==NO KEY.

After the transition the following post-conditions hold:

```
if (the_rtps_writer.topicKind == WITH_KEY) then
    the_rtps_writer.writer_cache.get_seq_num_max() == a_change.sequenceNumber
```

#### 8.2.10.1.4 Transition T4

This transition is triggered by the act of unregistering a data-object previously written with the DDS DataWriter 'the\_dds\_writer.' The DataWriter::unregister() operation takes as arguments the InstanceHandle\_t 'handle' used to differentiate among different data-objects.

This operation has no effect if the topicKind==NO\_KEY.

The transition performs the following logical actions in the virtual machine:

- the\_rtps\_writer := the\_dds\_writer.related\_rtps\_writer;
- if (the\_rtps\_writer.topicKind == WITH\_KEY) {
  - a\_change := the\_rtps\_writer.new\_change(NOT\_ALIVE\_UNREGISTERED, <nil>, inlineQos, handle);
- the\_rtps\_writer.writer\_cache.add\_change(a\_change);

After the transition the following post-conditions hold:

- if (the\_rtps\_writer.topicKind == WITH\_KEY) then
  - the\_rtps\_writer.writer\_cache.get\_seq\_num\_max() == a\_change.sequenceNumber

#### 8.2.10.1.5 Transition T5

1

This transition is triggered by the destruction of a DDS DataWriter 'the\_dds\_writer.' The transition performs the following logical actions in the virtual machine:

delete the\_dds\_writer.related\_rtps\_writer;

#### 8.2.10.2 The DDS DataReader

The DDS DataReader gets its data from the *HistoryCache* of the corresponding RTPS *Reader*. The number of changes stored in the *HistoryCache* is determined by QoS settings such as the HISTORY and RESOURCE LIMITS QoS.

Each matching *Writer* will attempt to transfer all relevant samples from its *HistoryCache* to the *HistoryCache* of the *Reader*. The implementation of the read or take call on the DDS DataReader accesses the *HistoryCache*. The changes returned to the user are those in the *HistoryCache* that pass all *Reader* specific filters, if any.

A *Reader* filter is equally represented by **DDS\_FILTER(reader, change)**. As mentioned above, implementations may be able to perform most of the filtering on the *Writer* side. In that case, samples are either never sent (and therefore not present in the *HistoryCache* of the *Reader*) or contain information on what filters where applied and the corresponding outcome (for content-based filtering).

Deleted: 2.3

28

A DDS DataReader may also decide to remove changes from the *HistoryCache* in order to satisfy such QoS as TIME\_BASED\_FILTER. This exact behavior is again implementation specific and is not modeled by the RTPS protocol.

The following state-diagram illustrates how the DDS Data Reader accesses changes in the *HistoryCache*.

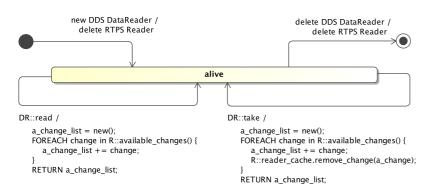


Figure 8.7 - DDS DataReader access to the HistoryCache

Table 8.12 - Transitions for DDS DataReader access to the HistoryCache

Transition	state	event	next state
T1	initial	new DDS DataReader	alive
T2	alive	DDS DataReader::read	alive
Т3	alive	DDS DataReader::take	alive
T4	alive	delete DDS DataReader	final

## 8.2.10.2.1 Transition T1

This transition is triggered by the creation of a DDS DataReader 'the\_dds\_reader.' The transition performs the following logical actions in the virtual machine:

```
the_rtps_reader = new RTPS::Reader;
the_dds_reader.related_rtps_reader := the_rtps_reader;
```

#### 8.2.10.2.2 Transition T2

This transition is triggered by the act of reading data from the DDS DataReader 'the\_dds\_reader' by means of the 'read' operation. Changes returned to the application remain in the RTPS *Reader's HistoryCache* such that subsequent read or take operations can find them again.

The transition performs the following logical actions in the virtual machine:

```
the_rtps_reader := the_dds_reader.related_rtps_reader;
a_change_list := new();
FOREACH change IN the_rtps_reader.reader_cache.changes {
  if DDS_FILTER(the_rtps_reader, change)
      ADD change TO a_change_list;
```

RETURN a\_change\_list;

DDSI-RTPS version 2.5

Deleted: 2.3

The DDS\_FILTER() operation reflects the capabilities of the DDS DataReader API to select a subset of changes based on *CacheChange::kind*, QoS, content-filters and other mechanisms. Note that the logical actions above only reflect the behavior and not necessarily the actual implementation of the protocol.

#### 8.2.10.2.3 Transition T3

This transition is triggered by the act of reading data from the DDS DataReader 'the\_dds\_reader' by means of the 'take' operation. Changes returned to the application are removed from the RTPS *Reader's HistoryCache* such that subsequent read or take operations do not find the same change.

```
The transition performs the following logical actions in the virtual machine:
    the_rtps_reader := the_dds_reader.related_rtps_reader;
    a_change_list := new();
    FOREACH change IN the_rtps_reader.reader_cache.changes {
        if DDS_FILTER(the_rtps_reader, change) {
            ADD change TO a_change_list;
        }
        the_rtps_reader.reader_cache.remove_change(a_change);
    }
    RETURN a_change_list;
```

The DDS\_FILTER() operation reflects the capabilities of the DDS DataReader API to select a subset of changes based on *CacheChange::kind*, QoS, content-filters and other mechanisms. Note that the logical actions above only reflect the behavior and not necessarily the actual implementation of the protocol.

```
After the transition the following post-conditions hold:
```

```
FOREACH change IN a_change_list
    change BELONGS_TO the_rtps_reader.reader_cache.changes == FALSE
```

#### 8.2.10.2.4 Transition T4

This transition is triggered by the destruction of a DDS DataReader 'the\_dds\_reader.' The transition performs the following logical actions in the virtual machine:

# delete the\_dds\_reader.related\_rtps\_reader;

# 8.3 Messages Module

The Messages module describes the overall structure and logical contents of the messages that are exchanged between the RTPS *Writer* endpoints and RTPS *Reader* endpoints. RTPS Messages are modular by design and can be easily extended to support both standard protocol feature additions as well as vendor-specific extensions.

#### 8.3.1 Overview

The Messages module is organized as follows:

- 8.3.2 introduces any additional types needed for defining RTPS messages in the subsequent sub clauses.
- 8.3.3 describes the common structure used for all RTPS Messages. All RTPS Messages consist of a Header followed by a series of Submessages. The number of Submessages that can be sent in a single RTPS Message is only limited by the maximum message size the underlying transport can support.
- Certain Submessages may affect how subsequent Submessages within the same RTPS Message must be interpreted. The context for interpreting Submessages is maintained by the RTPS Message Receiver and is described in 8.3.4.
- 8.3.5 lists the elementary building blocks for creating Submessages, also referred to as SubmessageElements. This includes sequence number sets, timestamp, identifiers, etc.
- 8.3.6 describes the structure of the RTPS Header. The fixed size RTPS Header is used to identify an RTPS Message.

Deleted: 2.3

30

• Finally, 8.3.8 introduces all available Submessages in detail. For each Submessage, the specification defines its contents, when it is considered valid and how it affects the state of the RTPS Message Receiver. The PSM will define the actual mapping of each of these Submessage to bits and bytes on the wire in 9.4.5.

# 8.3.2 Type Definitions

In addition to the types defined in 8.2.1.2, the Messages module makes use of the types listed in Table 8.13.

[DDSIRTP25-12 - Inclusion of Message Size & CRC as part of DDSI/RTPS Messages]

Table 8.13 - Types used to define RTPS messages

Types used to define RTPS messages				
Туре	Purpose			
ProtocolId_t	Enumeration used to identify the protocol. The following values are reserved by the protocol: PROTOCOL_RTPS			
SubmessageFlag	Type used to specify a Submessage flag. A Submessage flag takes a boolean value and affects the parsing of the Submessage by the receiver.			
SubmessageKind	Enumeration used to identify the kind of Submessage. The following values are reserved by this version of the protocol: <u>RTPS_HE</u> , DATA, GAP, HEARTBEAT, ACKNACK, PAD, INFO_TS, INFO_REPLY, INFO_DST, INFO_SRC, DATA_FRAG, NACK_FRAG, HEARTBEAT_FRAG			
Time_t	Type used to hold a timestamp. Should have at least nano-second resolution. The following values are reserved by the protocol: TIME_ZERO, TIME_INVALID, TIME_INFINITE			
Count_t	Type used to hold a count that is incremented monotonically, used to identify message duplicates.			
Checksum t	Type used to hold a checksum. Used to detect RTPS message corruption by the underlying transport.           The following values are reserved by the protocol: CHECKSUM INVALID.			
MessageLength_t	Type used to hold the length of an RTPS Message.           The following values are reserved by the protocol:           MESSAGE LENGTH INVALID			
ParameterId_t	Type used to uniquely identify a parameter in a parameter list. Used extensively by the Discovery Module mainly to define QoS Parameters. A range of values is reserved for protocol-defined parameters, while another range can be used for vendor-defined parameters, see 8.3.5.9.			
FragmentNumber_t	Type used to hold fragment numbers. Must be possible to represent using 32 bits.			
GroupDigest_t	Type used to hold a digest value that uniquely identifies a group of Entities belonging to the same Participant.			

Deleted: 2.3

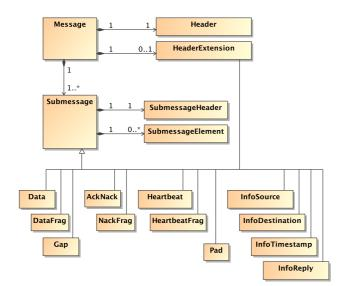
DDSI-RTPS version 2.5

UExtension4_t	<u>Type used to hold an undefined 4-byte value. It is intended to be used in future</u> revisions of the specification.
WExtension8_t	<u>Type used to hold an undefined 8-byte value. It is intended to be used in future</u> revisions of the specification.

### 8.3.3 The Overall Structure of an RTPS Message

The overall structure of an RTPS **Message** consists of a fixed-size leading RTPS **Header** followed by a variable number of RTPS **Submessage** parts. Each **Submessage** in turn consists of a **SubmessageHeader** and a variable number of **SubmessageElements**. This is illustrated in Figure 8.8.

# [DDSIRTP25-12 - Inclusion of Message Size & CRC as part of DDSI/RTPS Messages]



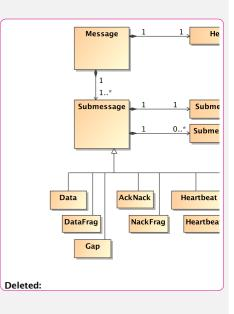


Figure 8.8 - Structure of RTPS Messages

# [DDSIRTP25-12 - Inclusion of Message Size & CRC as part of DDSI/RTPS Messages]

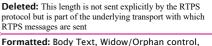
Each message sent by the RTPS protocol has a finite length. <u>This length is optionally sent in the RTPS</u> <u>HeaderExtension</u> Submessage

The length may also be sent by the underlying transport that carries the RTPS message. In this case it may be omitted from the **HeaderExtension**. For example, in the case of a packet-oriented transport (like UDP/IP), the length of the message is already provided by the transport headers. In contrast, a stream-oriented transport (like TCP) would need to include the length in the RTPS **HeaderExtension**, in order to identify the boundary of the RTPS message.

#### 8.3.3.1 Header structure

The RTPS Header must appear at the beginning of every message.

[DDSIRTP25-12 - Inclusion of Message Size & CRC as part of DDSI/RTPS Messages]



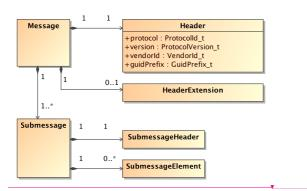
Adjust space between Latin and Asian text, Adjust space between Asian text and numbers

Deleted: In Deleted: A

Deleted: insert the length ahead of the message

Deleted: 2.3

32



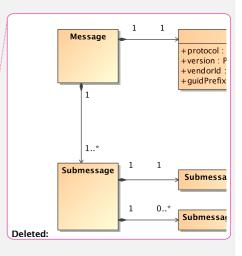


Figure 8.9 - Structure of the RTPS Message Header

The **Header** identifies the message as belonging to the RTPS protocol. The **Header** identifies the version of the protocol and the vendor that sent the message. The **Header** contains the fields listed in Table 8.14.

Table 8.14 - Structure of the Header

field	type	meaning
protocol	ProtocolId_t	Identifies the message as an RTPS message.
version	ProtocolVersion_t	Identifies the version of the RTPS protocol.
vendorId	VendorId_t	Indicates the vendor that provides the implementation of the RTPS protocol.
guidPrefix	GuidPrefix_t	Defines a default prefix to use for all GUIDs that appear in the message.

The structure of the RTPS Header cannot be changed in this major version (2) of the protocol.

### 8.3.3.1.1 protocol

The protocol identifies the message as an RTPS message. This value is set to PROTOCOL\_RTPS.

# 8.3.3.1.2 version

The *version* identifies the version of the RTPS protocol. Implementations following this version of the document implement protocol version 2.5 (major = 2, minor = 5) and have this field set to PROTOCOLVERSION.

# 8.3.3.1.3 vendorld

The *vendorId* identifies the vendor of the middleware that implemented the RTPS protocol and allows this vendor to add specific extensions to the protocol. The *vendorId* does not refer to the vendor of the device or product that contains RTPS middleware. The possible values for the *vendorId* are assigned by the OMG.

```
The protocol reserves the following value: 
VENDORID_UNKNOWN
```

Vendor IDs can only be reserved by implementers that commit to comply with the current major version of the protocol. To facilitate incremental evolution, the list of vendor IDs is managed separately from this specification. The list is maintained on the OMG DDS website and is accessible at: <a href="http://portals.omg.org/dds/omg-dds-standard">http://portals.omg.org/dds/omg-dds-standard</a>.

DDSI-RTPS version 2.5,



3B /

Requests for new vendor IDs should be sent via email to dds@omg.org

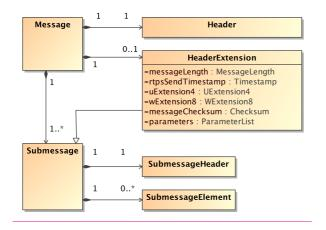
### 8.3.3.1.4 guidPrefix

The *guidPrefix* defines a default prefix that can be used to reconstruct the Globally Unique Identifiers (GUIDs) that appear within the Submessages contained in the message. The *guidPrefix* allows Submessages to contain only the EntityId part of the GUID and therefore saves from having to repeat the common prefix on every GUID (See 8.2.4.1).

#### 8.3.3.2 HeaderExtension structure

#### [DDSIRTP25-12 - Inclusion of Message Size & CRC as part of DDSI/RTPS Messages]

The **HeaderExtension** may optionally appear immediately following the **Header**. It extends the information provided in the **Header** without breaking interoperability with earlier versions of the RTPS protocol.



# Figure 8.10 - Structure of the RTPS Message Header

The **HeaderExtension** submessage was introduced in RTPS version 2.5. Earlier versions of the protocol (RTPS 2.4 and earlier) do not understand the **HeaderExtension** submessage. However, since the **HeaderExtension** conforms to the sub-message structure (see 8.3.3.3) versions of the protocol that do not understand the **HeaderExtension** will treat it as "unknown messge kind", skip it, and continue processing the submessages that follow it, see 8.3.4.1.

Table 8.15 - Structure of the HeaderExtension Submessage

<u>element</u>	<u>type</u>	meaning
EndiannessFlag	SubmessageFlag	Appears in the Submessage header flags. Indicates endianness.
LengthFlag	SubmessageFlag	Appears in the Submessage header flags. Indicates the messageLength field is present.
<u>TimestampFlag</u>	SubmessageFlag	Appears in the Submessage header flags. Indicates the rtpsSendTimestamp field is present.
<u>UExtensionFlag</u>	SubmessageFlag	Appears in the Submessage header flags. Indicates the uExtension4 field is present.

Deleted: 2.3

34

	1	1
<u>WExtensionFlag</u>	SubmessageFlag	Appears in the Submessage header flags.
		Indicates the wExtension8 field is present.
<b>ChecksumFlags</b>	SubmessageFlag	Appears in the Submessage header flags.
<u>(2 flags)</u>		Indicates the presence and format of the messageChecksum field.
ParametersFlag	SubmessageFlag	Appears in the Submessage header flags.
		Indicates the parameters field is present.
messageLength	MessageLength	Present only if the LengthFlag is set in the header.
		Contains the length of the RTPS Message.
<u>rtpsSendTimestamp</u>	<u>Time_t</u>	Present only if the TimestampFlag is set in the header.
		Contains the timestamp indicating when the RTPS Message was sent from the originating Participant.
uExtension4	UExtension4_t	Present only if the UExtensionFlag is set in the header.
		The content is unspecified. It is left for a future extension of the specification.
wExtension8	WExtension8_t	Present only if the WExtensionFlag is set in the header.
		The content is unspecified. It is left for a future extension of the specification.
messageChecksum	Checksum_t	Present only if the ChecksumFlags are different than 00.
		Contains a checksum of the content of the RTPS Message.
parameters	ParameterList_t	Present only if the ParametersFlag is set in the header.
		Contains information which can be added without breaking interoperability between protocol versions.

# 8.3.3.2.1 messageLength

The *messageLength* indicates the length of the complete RTPS **Message**, starting from the beginning of the RTPS **Header**.

# 8.3.3.2.2 rtpsSendTimestamp

The *rtpsSendTimestamp* indicates the time when the RTPS message was sent by the originating Participant.

The timestamp may be used by the receiving application to estimate the time offset between the clocks of the sending and receiving Participants. For this reason, the *rtpsSendTimestamp* shall collected as close as possible to the moment when the RTPS **Message** is sent over the underlying transport.

The time origin used for the **HeaderExtension** *rtpsSendTimestamp* shall be the same as the one used in the **Timestamp** Submessage Element (see 8.3.5.8).

### 8.3.3.2.3 uExtension4

The *uExtension4* is undefined in this version of the protocol. It is intended for future revisions.

### 8.3.3.2.4 wExtension8

The wExtension8 is undefined in this version of the protocol. It is intended for future revisions.

# 8.3.3.2.5 messageChecksum

The *messageChecksum* provides a checksum computed over the complete of the RTPS **Message**, which includes the RTPS **Header**, the **HeaderExtension**, and all **Submessages** that may follow.

DDSI-RTPS version 2.5,

Deleted: 2.3

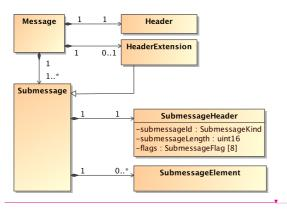
#### 8.3.3.2.6 parameters

The *parameters* provide an extensibility mechanism. It enables revisions of the protocol to add information to the **HeaderExtension** without breaking interoperability with this version, or prior versions, of the RTPS protocol.

#### 8.3.3.3 Submessage structure

Each RTPS **Message** consists of a variable number of RTPS **Submessage** parts. All RTPS Submessages feature the same identical structure shown in Figure 8.11,

# [DDSIRTP25-12 - Inclusion of Message Size & CRC as part of DDSI/RTPS Messages]



Deleted: Figure 8.11Figure 8.10

Formatted: Body Text Char Deleted: Table 8.16

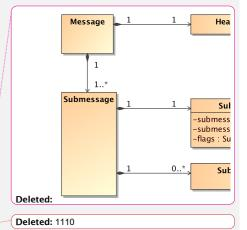


Figure 8.11,- Structure of the RTPS Submessages

All Submessages start with a **SubmessageHeader** part followed by a concatenation of **SubmessageElement** parts. The **SubmessageHeader** identifies the kind of Submessage and the optional elements within that Submessage. The **SubmessageHeader** contains the fields listed in <u>Table 8.16</u>.

Table 8.16 - Structure of the SubmessageHeader

field	type	meaning
submessageId	SubmessageKind	Identifies the kind of Submessage. The possible Submessages are described in 8.3.8.
flags	SubmessageFlag[8]	Identifies the endianness used to encode the Submessage, the presence of optional elements within the Submessage, and possibly modifies the interpretation of the Submessage. There are 8 possible flags. The first flag (index 0) identifies the endianness used to encode the Submessage. The remaining flags are interpreted differently depending on the kind of Submessage and are described separately for each Submessage.
submessageLength	ushort	Indicates the length of the Submessage. Given an RTPS Message consists of a concatenation of Submessages, the Submessage length can be used to skip to the next Submessage.

Deleted: 2.3

36

I

The structure of the RTPS Submessage cannot be changed in this major version (2) of the protocol.

#### 8.3.3.3.1 Submessageld

The *submessageId* identifies the kind of **Submessage**. The valid ID's are enumerated by the possible values of SubmessageKind (see Table 8.13).

The meaning of the Submessage IDs cannot be modified in this major version (2). Additional Submessages can be added in higher minor versions. In order to maintain inter-operability with future versions, Platform Specific Mappings should reserve a range of values intended for protocol extensions and a range of values that are reserved for vendor-specific Submessages that will never be used by future versions of the RTPS protocol.

#### 8.3.3.3.2 flags

The *flags* in the Submessage header contain 8 boolean values. The first flag, the *EndiannessFlag*, is present and located in the same position in all Submessages and represents the endianness used to encode the information in the **Submessage**. The literal 'E' is often used to refer to the *EndiannessFlag*.

If the *EndiannessFlag* is set to FALSE, the **Submessage** is encoded in big-endian format, *EndiannessFlag* set to TRUE means little-endian.

Other flags have interpretations that depend on the type of Submessage.

### 8.3.3.3.3 submessageLength

Indicates the length of the Submessage (not including the Submessage header). In case *submessageLength* > 0, it is either:

- The length from the start of the contents of the Submessage until the start of the header of the next Submessage(in case the Submessage is not the last Submessage in the Message).
- Or else it is the remaining Message length (in case the Submessage is the last Submessage in the Message). An interpreter of the Message can distinguish between these two cases as it knows the total length of the Message.

In case *submessageLength*==0, the **Submessage** is the last **Submessage** in the **Message** and extends up to the end of the **Message**. This makes it possible to send Submessages larger than 64k (the maximum length that can be stored in the *submessageLength* field), provided they are the last **Submessage** in the **Message**.

### 8.3.4 The RTPS Message Receiver

The interpretation and meaning of a **Submessage** within a **Message** may depend on the previous **Submessages** contained within that same **Message**. Therefore, the receiver of a **Message** must maintain state from previously deserialized **Submessages** in the same **Message**. This state is modeled as the state of an RTPS *Receiver* that is reset each time a new message is processed and provides context for the interpretation of each Submessage. The RTPS Receiver is shown in Figure 8.12. Table 8.17 lists the attributes used to represent the state of the RTPS Receiver.

[DDSIRTP25-12 - Inclusion of Message Size & CRC as part of DDSI/RTPS Messages]

DDSI-RTPS version 2.5

Deleted: 2.3

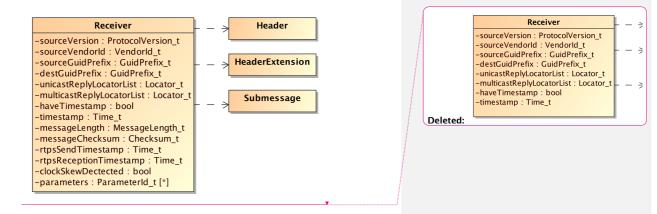


Figure 8.12 - RTPS Receiver

For each new Message, the state of the Receiver is reset and initialized as listed below.

# [DDSIRTP25-12 - Inclusion of Message Size & CRC as part of DDSI/RTPS Messages]

Table 8.17- Initial State of the Receiver

name	initial value
sourceVersion	PROTOCOLVERSION
sourceVendorId	VENDORID_UNKNOWN
sourceGuidPrefix	GUIDPREFIX_UNKNOWN
destGuidPrefix	GUID prefix of the participant receiving the message
UnicastReplyLocatorList	The list is initialized to contain a single Locator_t with the LocatorKind, Address, and Port fields specified below:
	• The LocatorKind is set to the kind that identifies the transport that received the message (e.g., LOCATOR_KIND_UDPv4).
	• The Address is set to the Address of the source of the message, assuming the Transport used supports this (e.g., for UDP the source address is part of the UDP header). Otherwise it is set to LOCATOR_ADDRESS_INVALID.
	The port is set to LOCATOR_PORT_INVALID.

Deleted: 1211

**Deleted:** 1716

Deleted: 2.3

DDSI-RTPS version 2.5,

L

multicastReplyLocatorList	<ul> <li>The list is initialized to contain a single Locator_t with the LocatorKind, an Address and Port fields specified below:</li> <li>The LocatorKind is set to the kind that identifies the transport that received the message (e.g., LOCATOR_KIND_UDPv4).</li> <li>The address is set to LOCATOR_ADDRESS_INVALID.</li> <li>The port is set to LOCATOR_PORT_INVALID.</li> </ul>
haveTimestamp	FALSE
timestamp	TIME_INVALID
messageLength	MESSAGE_LENGTH_INVALID
messageChecksum	CHECKSUM_INVALID
<u>rtpsSendTimestamp</u>	TIME_INVALID
rtpsReceptionTimestamp	TIME_INVALID
<u>clockSkewDetected</u>	FALSE
parameters	The list is initialized as an empty list.

#### 8.3.4.1 Rules Followed by the Message Receiver

The following algorithm outlines the rules that a receiver of any Message must follow:

- 1. If the full Submessage header cannot be read, the rest of the Message is considered invalid.
- 2. The submessageLength field defines where the next Submessage starts or indicates that the Submessage extends to the end of the Message, as explained in Section 8.3.3.3.3. If this field is invalid, the rest of the Message is invalid.
- 3. A Submessage with an unknown SubmessageId must be ignored and parsing must continue with the next Submessage. Concretely: an implementation of RTPS 2.5 must ignore any Submessages with IDs that are outside of the SubmessageKind set defined in version 2.5. SubmessageIds in the vendor-specific range coming from a vendorId that is unknown must also be ignored and parsing must continue with the next Submessage.
- 4. Submessage flags. The receiver of a Submessage should ignore unknown flags. An implementation of RTPS 2.5 should skip all flags that are marked as "X" (unused) in the protocol.
- A valid *submessageLength* field must *always* be used to find the next **Submessage**, even for 5. Submessages with known IDs.
- A known but invalid Submessage invalidates the rest of the Message. Sub clause 8.3.8 6. describes each known.

Submessage and when it should be considered invalid. Reception of a valid header and/or Submessage has two effects:

<u>IDDSIRTP25-12 - Inclusion of Message Size &amp; CRC as part of DDSI/RTP</u>	S Messages
1. It can change the state of the Receiver; this state influences how the following Subme	essages in
the Message are interpreted. 8.3.8 discusses how the state changes for each Submess	sage. In this Deleted: 8.3.88.3.7
version of the protocol, only the Header and the <b>Submessages</b> <u>HeaderExtension</u> . In	foSource,
InfoReply, InfoDestination, and InfoTimestamp change the state of the Receiver.	
<ol> <li>It can affect the behavior of the Endpoint to which the message is destined. This app basicRTPS messages: Data, DataFrag, HeartBeat, AckNack, Gap, HeartbeatFrag, Na</li> </ol>	
Sub clause <u>8.3.8</u> , describes the detailed interpretation of the <b>Header</b> and every <b>Submessage</b> .	(Deleted: 8.3.88.3.7
	Deleted: 2.3
DDSI-RTPS version 2.5	39

### 8.3.5 RTPS SubmessageElements

# [DDSIRTP25-2 - Discriminating the reasons for a GAP]

### [DDSIRTP25-12 - Inclusion of Message Size & CRC as part of DDSI/RTPS Messages]

Each RTPS message contains a variable number of RTPS Submessages. Each RTPS Submessage in turn is built from a set of predefined atomic building blocks called **SubmessageElements**. RTPS <u>2.5</u> defines the <u>submessage</u> elements shown in Figure 8.13 below.

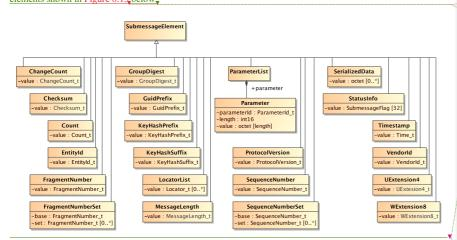


Figure 8.13, - RTPS SubmessageElements

#### 8.3.5.1 The GuidPrefix, and EntityId

These SubmessageElements are used to contain the **GuidPrefix\_t** and **EntityId\_t** parts of a GUID\_t (defined in 8.2.4.1) within Submessages.

Table 8.18 - Structure of the GuidPrefix SubmessageElement

field	type	meaning
value	GuidPrefix_t	Identifies the GuidPrefix_t part of the GUID_t of the Entity that is the source or target of the message.

Table 8.19 - Structure of the EntityId SubmessageElement

field	type	meaning
value	EntityId_t	Identifies the EntityId_t part of the GUID_t of the Entity that is the source or target of the message.

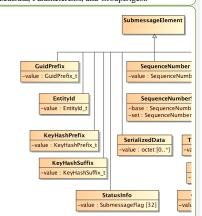
#### 8.3.5.2 Vendorld

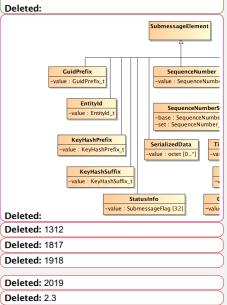
The VendorId identifies the vendor of the middleware implementing the RTPS protocol and allows this vendor to add specific extensions to the protocol. The vendor ID does not refer to the vendor of the device or product that contains DDS middleware.

Table 8.20 - Structure of the Vendorld SubmessageElement

DDSI-RTPS version 2.5,

#### Deleted: 2.52.4 Deleted: Figure 8.13Figure 8.12 Deleted: following Submessage elements: GuidPrefix, EntityId, SequenceNumber, SequenceNumberSet, FragmentNumber, FragmentNumberSet, Vendorld, ProtocolVersion, LocatorList, Timestamp, Count, SerializedData, ParameterList, and GroupDigest.





40

field	type	meaning	
value	VendorId_t	Identifies the vendor of the middleware that implements the protocol.	

The following values are reserved by the protocol: VENDORID UNKNOWN

Other values must be assigned by the OMG.

### 8.3.5.3 ProtocolVersion

The ProtocolVersion defines the version of the RTPS protocol.

 Table 8.21 - Structure of the ProtocolVersion SubmessageElement

	field	type	meaning
v	value	$ProtocolVersion\_t$	Identifies the major and minor version of the RTPS protocol.

The RTPS protocol version  $2.5_{\rm v}$  defines the following special values:

PROTOCOLVERSION\_1\_0 PROTOCOLVERSION\_1\_1 PROTOCOLVERSION\_2\_0 PROTOCOLVERSION\_2\_1 PROTOCOLVERSION\_2\_2 PROTOCOLVERSION\_2\_4

#### 8.3.5.4 SequenceNumber

A sequence number is a 64-bit signed integer, that can take values in the range:  $-2^{63} \le N \le 2^{63-1}$ . The selection of 64 bits as the representation of a sequence number ensures the sequence numbers never<sup>1</sup> wrap. Sequence numbers begin at 1.

ble 8.22 – Struc	ture of the SequenceNu	Deleted: 2221	
field	type	meaning	
value	SequenceNumber_t	Provides the value of the 64-bit sequence number.	

The protocol reserves the following value: SEQUENCENUMBER UNKNOWN

—

# 8.3.5.5 SequenceNumberSet

SequenceNumberSet SubmessageElements are used as parts of several messages to provide binary information about individual sequence numbers within a range. The sequence numbers represented in the SequenceNumberSet are limited to belong to an interval with a range no bigger than 256. In other words, a valid SequenceNumberSet must verify that:

maximum(SequenceNumberSet) - minimum(SequenceNumberSet) < 256
minimum(SequenceNumberSet) >= 1

The above restriction allows **SequenceNumberSet** to be represented in an efficient and compact way using bitmaps.

<sup>1</sup> Even assuming an extremely fast rate of message generation for a single RTPS Writer such as 100 messages per microsecond, the 64-bit integer would not roll over for approximately 3000 years of uninterrupted operation.

DDSI-RTPS version 2.5

Deleted: 2.3

Deleted: 2120

Deleted: 2.4

41

SequenceNumberSet SubmessageElements are used for example to selectively request re-sending of a set of sequence numbers.

 Table 8.23 - Structure of the SequenceNumberSet SubmessageElement

field	type	meaning
base	SequenceNumber_t	Identifies the first sequence number in the set.
set	SequenceNumber_t[*]	A set of sequence numbers, each verifying that: base <= element(set) <= base+255

#### 8.3.5.6 FragmentNumber

A fragment number is a 32-bit unsigned integer and is used by Submessages to identify a particular fragment in fragmented serialized data. Fragment numbers start at 1.

#### Table 8.24 - Structure of the FragmentNumber SubmessageElement

field	type	meaning
value	FragmentNumber_t	Provides the value of the 32-bit fragment number.

#### 8.3.5.7 FragmentNumberSet

**FragmentNumberSet** SubmessageElements are used to provide binary information about individual fragment numbers within a range. The fragment numbers represented in the **FragmentNumberSet** are limited to belong to an interval with a range no bigger than 256. In other words, a valid **FragmentNumberSet** must verify that:

maximum(FragmentNumberSet) - minimum(FragmentNumberSet) < 256
minimum(FragmentNumberSet) >= 1

The above restriction allows **FragmentNumberSet** to be represented in an efficient and compact way using bitmaps.

FragmentNumberSet SubmessageElements are used for example to selectively request re-sending of a set of fragments.

Table 8.25, - Structure of the FragmentNumberSet SubmessageElement
--

field	type	meaning
base	FragmentNumber_t	Identifies the first fragment number in the set.
set	FragmentNumber_t[*]	A set of fragment numbers, each verifying that: base <= element(set) <= base+255

#### 8.3.5.8 Timestamp

**Timestamp** is used to represent time. The representation should be capable of having a resolution of nanoseconds or better.

Table 8.26,- Structure of the Timestamp SubmessageElement

field	type	meaning
value	Time_t	Provides the value of the timestamp

There are three special values used by the protocol:

Deleted: 2.3

Deleted: 2625

42

I

DDSI-RTPS version 2.5,

Deleted: 2423

Deleted: 2524

Deleted: 2322

TIME_ZERC TIME_INVA TIME INFI	LID				
_	neterList				
Paramotor list is	used as part of several ma	sages to contain parameters that may affect the interpretation of the			
	resentation of the parameter	rs follows a mechanism that allows extensions without breaking	Deleted: QoS Deleted: to the QoS		
·	ture of the ParameterList S	ubmessageElement	Pulses & 0700		
			Deleted: 2726		
field	type	meaning			
parameter	Parameter[*]	List of parameters			
Table 8.28 - Struc	ture of each Parameter in a	ParameterList SubmessageElement	Deleted: 2827		
field	type	meaning			
parameterId	ParameterId_t	Uniquely identifies a parameter			
length	short	Length of the parameter value			
value	octet[length]	Parameter value			
<ul> <li>operability or bridging between PSMs and allow for extensions that preserve backwards compatibility, the representation used by all PSMs must comply with the following rules: <ul> <li>There shall be no more than 2^16 possible values of the ParameterId_t parameterId.</li> <li>A range of 2^15 values is reserved for protocol-defined parameters. All the parameter_id values defined by the 2.5 version of the protocol and all future revisions of the same major version must use values in this range.</li> <li>A range of 2^15 values is reserved for vendor-defined parameters. The 2.5 version of the protocol and any future revisions of the protocol that correspond to the same major version are not allowed to use values in this range.</li> <li>The maximum length of any parameter is limited to 2^16 octets.</li> </ul> </li> <li>Subject to the above constraints, different PSMs might choose different representations for the ParameterId_t. For example, a PSM could represent <i>parameterId</i> using short integers while another PSM may use strings.</li> <li>8.3.5.10 Count</li> </ul>					
Table 8 29 - Struc	ture of the Count Submess	ageElement	Deleted: 2928		
			DURIEU. 2920		
field	type	meaning			
value	Count_t	Count value			
IDDSIRTP25-	2 - Discriminating th	e reasons for a GAP]			
8.3.5.11 Chang	geCount				
	used in the Gap Submessaging to a certain category.	ge and enables the sender to indicate the number of changes within	Deleted: 2.3		
DDSI-RTPS versi	DSI-RTPS version 2.5 4B				

#### Table 8.30 - Structure of the ChangeCount SubmessageElement

Deleted: 3028

field	<u>type</u>	meaning
<u>value</u>	ChangeCount_t	The number of changes belonging to a category

#### 8.3.5.12 Checksum

Г

# [DDSIRTP25-12 - Inclusion of Message Size & CRC as part of DDSI/RTPS Messages]

Checksum is used in the HeaderExtension Submessage and enables the receiver to detect messages corrupted by the underlying transport.

Depending on the underlying transport used to send the RTPS message, the transport may already provide sufficient guarantee that messages are not corrupted. In these cases, the **Checksum** may be omitted from the **HeaderExtension**. The specific behavior shall be defined for each Transport PSM.

#### Table 8.31 - Structure of the Checksum SubmessageElement

field	<u>type</u>	meaning
<u>value</u>	Checksum32 t, or Checksum64 t, or Checksum128 t	A checksum of the RTPS Message, including the RTPS Header.

# 8.3.5.13 MessageLength

# [DDSIRTP25-12 - Inclusion of Message Size & CRC as part of DDSI/RTPS Messages]

MessageLength is used in the HeaderExtension Submessage and enables the sender to indicate the length of the RTPS message.

Depending on the underlying transport used to send the RTPS message, the length of the RTPS message may already or be derivable from the information in the transport header. In these cases, the **MessageLength** may be omitted from the **HeaderExtension**. The specific behavior shall be defined for each Transport PSM.

Table 8.32 - Structure of the MessageLength SubmessageElement

field	<u>type</u>	meaning
<u>value</u>	MessageLength_t	The length of the RTPS Message, including the RTPS Header.

#### 8.3.5.14 UExtension4

# [DDSIRTP25-12 - Inclusion of Message Size & CRC as part of DDSI/RTPS Messages]

**UExtension4** is used in the **HeaderExtension** Submessage and enables the sender to add 4 octets of information to the header. This version of the specification does not interpret these bytes. It is intended to support future extensions of the RTPS specification.

#### Table 8.33 - Structure of the UExtension4 SubmessageElement

field	type	meaning	
<u>value</u>	UExtension4_t	Undefined. Intended for a future extension.	

Deleted: 2.3

44

# 8.3.5.15 WExtension8

**WExtension8** is used in the **HeaderExtension** Submessage and enables the sender to add 8 octets of information to the header. This version of the specification does not interpret these bytes. It is intended to support future extensions of the RTPS specification.

# [DDSIRTP25-12 - Inclusion of Message Size & CRC as part of DDSI/RTPS Messages]

Table 8.34 - Structure of the WExtension8 SubmessageElement

field	type	meaning
<u>value</u>	WExtension8_t	Undefined. Intended for a future extension.

#### 8.3.5.16 LocatorList

LocatorList is used to specify a list of locators.

Table 8.35 - Structure of the LocatorList SubmessageElement

field	type	meaning	
value	Locator_t[*]	List of locators	

# 8.3.5.17 SerializedData

SerializedData contains the serialized representation of the value of a data-object. The RTPS protocol does not interpret the serialized data-stream. Therefore, it is represented as opaque data. For additional information see, 10 Serialized Payload Representation.

Table 8.36 – Structure of the SerializedData SubmessageElement

field	type	meaning	
value	octet[*]	Serialized data-stream	

# 8.3.5.18 SerializedDataFragment

SerializedDataFragment contains the serialized representation of a data-object that has been fragmented. Like for unfragmented SerializedData, the RTPS protocol does not interpret the fragmented serialized data-stream. Therefore, it is represented as opaque data. For additional information see, Serialized Payload Representation.

#### Table 8.37 - SerializedDataFragment

field	type	meaning
value	octet[*]	Serialized data-stream fragment

#### 8.3.5.19 GroupDigest

GroupDigest is used to communicate a set of *EntityId\_t* in a compact manner.

#### Table 8.38 - Structure of the GroupDigest SubmessageElement

field	type	meaning

DDSI-RTPS version 2.5

Deleted: 2.3

value	GroupDigest_t	Type used to hold a digest value that uniquely identifies a group of Entities belonging to the same Participant.
-------	---------------	--

# 8.3.6 The RTPS Header

As described in 8.3.3, every RTPS Message must start with a Header.

# 8.3.6.1 Purpose

The **Header** is used to identify the message as belonging to the RTPS protocol, to identify the version of the RTPS protocol used, and to provide context information that applies to the Submessages contained within the message.

### 8.3.6.2 Content

The elements that form the structure of the **Header** were described in 8.3.3.1. The structure of the Header can only be changed if the major version of the protocol is also changed.

#### 8.3.6.3 Validity

A  ${\tt Header}\,$  is invalid when any of the following are true:

- The Message has less than the required number of octets to contain a full **Header**. The number required is defined by the PSM.
- Its *protocol* value does not match the value of  $PROTOCOL_RTPS^2$ .
- The major protocol version is larger than the major protocol version supported by the implementation.

# 8.3.6.4 Change in state of Receiver

The initial state of the **Receiver** is described in 8.3.4. This sub clause describes how the **Header** of a new Message affects the state of the **Receiver**.

```
Receiver.sourceGuidPrefix = Header.guidPrefix
Receiver.sourceVersion = Header.version
Receiver.sourceVendorId = Header.vendorId
Receiver.haveTimestamp = false
```

### 8.3.6.5 Logical Interpretation

# None

# 8.3.7 The RTPS HeaderExtension

[DDSIRTP25-12 - Inclusion of Message Size & CRC as part of DDSI/RTPS Messages]

#### 8.3.7.1 Purpose

The HeaderExtension is used to convey optional information about the RTPS Message. This submessage, if present, shall appear immediately after the RTPS Header.

#### 8.3.7.2 Content

The elements that form the structure of the **HeaderExtension** were described in 8.3.3.2.

Deleted: 2.3

46

 $<sup>^2\,</sup>$  The actual value of the PROTOCOL\_RTPS constant is provided by the PSM.

# 8.3.7.3 Validity This HeaderExtension is invalid when any of the following is true: • The submessage is present but does not immediately follow the RTPS Header. • The *submessageLength* in the **Submessage** header is too small to fit the fields that are present as indicated by the submessage flags. The messageLength is too small to fit the RTPS Header and the HeaderExtension. ٠ • The *parameters* are malformed. 8.3.7.4 Change in state of Receiver The state of the **Receiver** changes is certain fields are present in the **HeaderExtension** as indicated below: IF ( LengthFlag ) { Receiver.messageLength = HeaderExtension.messageLength } IF ( TimestampFlag ) { Receiver.rtpsSendTimestamp = HeaderExtension.rtpsSendTimestamp Receiver.rtpsReceptionTimestamp = GetCurrentTime() RECEIVER.clockSkewDetected = CLOCK SKEW DETECTED(receptionTime, Receiver.rtpsSendTimestamp) } IF ( uExtensionFlag ) { Receiver.uExtension4 = HeaderExtension.uExtension4 IF ( wExtensionFlag ) { Receiver.wExtension8 = HeaderExtension.wExtension8 IF ( ChecksumFlags != 00 ) { Receiver.messageChecksum = HeaderExtension.messageChecksum IF ( ParamatersFlag) { Receiver.parameters = HeaderExtension.parameters 8.3.7.5 Logical Interpretation The HeaderExtension may be sent to communicate the length of the RTPS Message, the time when the message was sent, a checksum of the RTPS Message, or additional information about the RTPS message. The messageLength may be useful for managing memory while receiving incoming RTPS messages. The value of the messageLength shall indicate the length of the entire RTPS Message starting from the beginning of the RTPS Header.

The *rtpsSendTimestamp* represents the time the RTPS message was sent. It is measured using the clock of the sending Participant.

The *rtpsReceptionTimestamp* represents the time when the RTPS message was received. It is measured using the clock of the receiving Participant.

The function CLOCK\_SKEW\_DETECTED() represents an implementation-specific function used to determine whether the sending and receiving participant clocks are not synchronized or have too large a skew. The criteria

DDSI-RTPS version 2.5

Deleted: 2.3

used is implementation-specific, but it could be as simple as detecting a message delay that exceeds a preconfigured threshold.

The value of *clockSkewDetected* represents whether clock skew was detected for this RTPS message. This can be used to correct the source timestamps associated with the DATA messages. See 8.3.8.11.5

The *uExtension4* and *wExtension8* may be useful to communicate additional data on the header in a future version of the RTPS specification.

The *messageChecksum* may be useful to detect message corruption by the underlying transport. It shall be computed over the entire RTPS **Message**. For the purpose of computing the checksum, the value of the *messageChecksum* field in the RTPS **HeaderExtension** shall be set to zero.

The *parameters* contain additional information about the RTPS **Message**. This is intended for future extensibility and vendor extensions. This version of the specification does not define any parameters in the **HeaderExtension**.

# 8.3.8 RTPS Submessages

The RTPS protocol version 2.5 defines several kinds of Submessages. They are categorized into two groups: Entity- Submessages and Interpreter-Submessages. Entity Submessages target an RTPS *Entity*. Interpreter Submessages modify the RTPS *Receiver* state and provide context that helps process subsequent Entity Submessages.

The Entity Submessages are:

- **Data:** Contains information regarding the value of an application Date-object. **Data** Submessages are sent by **Writers** to **Readers**.
- **DataFrag**: Equivalent to **Data**, but only contains a part of the new value (one or more fragments). Allows data to be transmitted as multiple fragments to overcome transport message size limitations.
- Heartbeat: Describes the information that is available in a Writer. Heartbeat messages are sent by a Writer to one or more Readers.
- HeartbeatFrag: For fragmented data, describes what fragments are available in a Writer. HeartbeatFrag messages are sent by a Writer to one or more Readers.
- Gap: Describes the information that is no longer relevant to Readers. Gap messages are sent by a Writer to one or more Readers.
- AckNack: Provides information on the state of a Reader to a Writer. AckNack messages are sent by a Reader to one or more Writers.
- NackFrag: Provides information on the state of a Reader to a Writer, more specifically what fragments the Reader is still missing. NackFrag messages are sent by a Reader to one or more Writers.

The Interpreter Submessages are:


# [DDSIRTP25-12 - Inclusion of Message Size & CRC as part of DDSI/RTPS Messages]

- HeaderExtension: Provides additional information that logically belongs in the RTPS Header. The additional information is included inside this submessage, instead of the HTPS Header, in order to preserve interoperability with earlier versions of the RTPS protocol. RTPS version 2.4 and earlier version are not able to process the HeaderExtension and will skip this submessage.
- InfoSource: Provides information about the source from which subsequent Entity Submessages originated. This Submessage is primarily used for relaying RTPS Submessages. This is not discussed in the current specification.
- InfoDestination: Provides information about the final destination of subsequent Entity Submessages. This Submessage is primarily used for relaying RTPS Submessages. This is not discussed in the current specification.

Deleted: 2.4

Deleted: 2.3

48



Change in State of the <b>Receiver</b>	The interpretation and meaning of a <b>Submessage</b> within a <b>Message</b> may depend on the previous <b>Submessages</b> within that same <b>Message</b> . As described in 8.3.4 this context is modeled as the state of a <b>Receiver</b> object.
Logical interpretation	Description of how the Submessage should be interpreted.

# 8.3.8.1 AckNack

# 8.3.8.1.1 Purpose

This Submessage is used to communicate the state of a *Reader* to a *Writer*. The Submessage allows the Reader to inform the Writer about the sequence numbers it has received and which ones it is still missing. This Submessage can be used to do both positive and negative acknowledgments.

# 8.3.8.1.2 Content

The elements that form the structure of the  ${\bf AckNack}$  message are described in the table below.

 Table 8.40, - Structure of the AckNack Submessage

Deleted: 4034

element	type	meaning
EndiannessFlag	SubmessageFlag	Appears in the Submessage header flags. Indicates endianness.
FinalFlag	SubmessageFlag	Appears in the Submessage header flags. Indicates to the Writer whether a response is mandatory.
readerId	EntityId	Identifies the Reader entity that acknowledges receipt of certain sequence numbers and/or requests to receive certain sequence numbers.
writerId	EntityId	Identifies the Writer entity that is the target of the AckNack message. This is the Writer Entity that is being asked to re-send some sequence numbers or is being informed of the reception of certain sequence numbers.
readerSNState	SequenceNumberSet	Communicates the state of the reader to the writer. All sequence numbers up to the one prior to readerSNState.base are confirmed as received by the reader. The sequence numbers that appear in the set indicate missing sequence numbers on the reader side. The ones that do not appear in the set are undetermined (could be received or not).
count	Count	A counter that is incremented each time a new AckNack message is sent. Provides the means for a Writer to detect duplicate AckNack messages that can result from the presence of redundant communication paths.

# 8.3.8.1.3 Validity

This Submessage is *invalid* when any of the following is true:

- *submessageLength* in the Submessage header is too small.
- readerSNState is invalid (as defined in Section 8.3.5.5).

#### 8.3.8.1.4 Change in state of Receiver

None

50

Deleted: 2.3

DDSI-RTPS version 2.5,

I

#### 8.3.8.1.5 Logical Interpretation

The *Reader* sends the AckNack message to the *Writer* to communicate its state with respect to the sequence numbers used by the *Writer*.

The Writer is uniquely identified by its GUID. The Writer GUID is obtained using the state of the Receiver: writerGUID = { Receiver.destGuidPrefix, AckNack.writerId }

The Reader is uniquely identified by its GUID. The Reader GUID is obtained using the state of the Receiver: readerGUID = { Receiver.sourceGuidPrefix, AckNack.readerId }

The message serves two purposes simultaneously:

- The Submessage *acknowledges* all sequence numbers up to and including the one just before the lowest sequence number in the SequenceNumberSet (that is readerSNState.base -1).
- The Submessage negatively-acknowledges (requests) the sequence numbers that appear explicitly in the set.

The mechanism to explicitly represent sequence numbers depends on the PSM. Typically, a compact representation (such as a bitmap) is used.

The *FinalFlag* indicates whether a **Heartbeat** by the *Writer* is expected by the *Reader* or if the decision is left to the *Writer*. The use of this flag is described in Section 8.4.

# 8.3.8.2 Data

This Submessage is sent from an RTPS Writer to an RTPS Reader.

#### 8.3.8.2.1 Purpose

The Submessage notifies the RTPS *Reader* of a change to a data-object belonging to the RTPS *Writer*. The possible changes include both changes in value as well as changes to the lifecycle of the data-object.

#### 8.3.8.2.2 Contents

The elements that form the structure of the **Data** message are described in the table below.

Table 8.41- Structure of the Data Submessage				
element	type	meaning		
EndiannessFlag	SubmessageFlag	Appears in the Submessage header flags. Indicates endianness.		
InlineQosFlag	SubmessageFlag	Appears in the Submessage header flags. Indicates to the Reader the presence of a ParameterList containing QoS parameters that should be used to interpret the message.		
DataFlag	SubmessageFlag	Appears in the Submessage header flags. Indicates to the Reader that the dataPayload submessage element contains the serialized value of the data-object.		
KeyFlag	SubmessageFlag	Appears in the Submessage header flags. Indicates to the Reader that the dataPayload submessage element contains the serialized value of the key of the data-object.		
NonStandardPayloadFlag	SubmessageFlag	Appears in the Submessage header flags. Indicates to the Reader that the serializedPayload submessage element is not formatted according to Section 10.		

readerId	EntityId	Identifies the RTPS <i>Reader</i> entity that is being informed of the change to the data-object.
writerId	EntityId	Identifies the RTPS <i>Writer</i> entity that made the change to the data-object.
writerSN	SequenceNumber	Uniquely identifies the change and the relative order for all changes made by the RTPS <i>Writer</i> identified by the writerGuid. Each change gets a consecutive sequence number. Each RTPS <i>Writer</i> maintains is own sequence number.
inlineQos	ParameterList	Present only if the InlineQosFlag is set in the header. Contains QoS that may affect the interpretation of the message.
serializedPayload	SerializedPayload	Present only if either the DataFlag or the KeyFlag are set in the header. If the DataFlag is set, then it contains the new value of the data- object after the change. If the KeyFlag is set, then it contains the key of the data-object the message refers to.

#### 8.3.8.2.3 Validity

This Submessage is *invalid* when any of the following is true:

- *submessageLength* in the Submessage header is too small.
- writerSN.value is not strictly positive (1, 2, ...) or is SEQUENCENUMBER\_UNKNOWN.
- inlineQos is invalid.

# 8.3.8.2.4 Change in state of Receiver

None

I

# 8.3.8.2.5 Logical Interpretation

The RTPS *Writer* sends the Data Submessage to the RTPS *Reader* to communicate changes to the dataobjects within the writer. Changes include both changes in value as well as changes to the lifecycle of the dataobject.

Changes to the value are communicated by the presence of the *serializedPayload*. When present, the *serializedPayload* is interpreted either as the value of the data-object or as the key that uniquely identifies the data-object from the set of registered objects.

### [DDSIRTP25-17 – Editorial corrections]

<ul> <li>If the DataFlag is set and the KeyFlag is not set, the serializedPayload element is interpreted as the value of the data_pbject.</li> </ul>	Deleted: dtat-
• If the <i>KeyFlag</i> is set and the <i>DataFlag</i> is not set, the <i>serializedPayload</i> element is interpreted as the value of the key that identifies the registered instance of the data-object.	
If the <i>InlineQosFlag</i> is set, the <i>inlineQos</i> element contains QoS values that override those of the RTPS <i>Writer</i> and should be used to process the update. For a complete list of possible in-line QoS parameters, see <u>Table</u> 8.85.	Deleted: Table 8.85Table 8.81
If the <i>NonStandardPayloadFlag</i> is set then the <i>serializedPayload</i> element is not formatted according to Section 10. This flag is informational. It indicates that the SerializedPayload has been transformed as described in another specification. For example, this flag should be set when the SerializedPayload is transformed as described in the DDS-Security specification.	
The Writer is uniquely identified by its GUID. The Writer GUID is obtained using the state of the Receiver: writerGUID = { Receiver.sourceGuidPrefix, Data.writerId }	Deleted: 2.3
52 DDSI-RTPS version 2.5	

The Reader is uniquely identified by its GUID. The Reader GUID is obtained using the state of the Receiver: readerGUID = { Receiver.destGuidPrefix, Data.readerId }

The Data.readerId can be ENTITYID\_UNKNOWN, in which case the **Data** applies to all *Readers* of that *writerGUID* within the *Participant* identified by the *GuidPrefix\_t* Receiver.destGuidPrefix.

# 8.3.8.3 DataFrag

This Submessage is sent from an RTPS Writer to an RTPS Reader.

### 8.3.8.3.1 Purpose

The **DataFrag** Submessage extends the **Data** Submessage by enabling the *serializedData* to be fragmented and sent as multiple **DataFrag** Submessages. The fragments contained in the **DataFrag** Submessages are then re-assembled by the RTPS *Reader*.

Defining a separate **DataFrag** Submessage in addition to the **Data** Submessage, offers the following advantages:

- It keeps variations in contents and structure of each Submessage to a minimum. This enables
  more efficient implementations of the protocol as the parsing of network packets is simplified.
- It avoids having to add fragmentation information as in-line QoS parameters in the Data Submessage. This may not only slow down performance, it also makes on-the-wire debugging more difficult, as it is no longer obvious whether data is fragmented or not and which message contains what fragment(s).

#### 8.3.8.3.2 Contents

The elements that form the structure of the **DataFrag** Submessage are described in the table below.

Table 8.42 – Structure of the DataFrag Submessage

element	type	meaning
EndiannessFlag	SubmessageFlag	Appears in the Submessage header flags. Indicates endianness.
InlineQosFlag	SubmessageFlag	Appears in the Submessage header flags. Indicates to the Reader the presence of a ParameterList containing QoS parameters that should be used to interpret the message.
NonStandardPayload Flag	SubmessageFlag	Appears in the Submessage header flags. Indicates to the Reader that the serializedPayload submessage element is not formatted according to Section 10.
KeyFlag	SubmessageFlag	Appears in the Submessage header flags. Indicates to the Reader that the dataPayload submessage element contains the serialized value of the key of the data- object.
readerId	EntityId	Identifies the RTPS <i>Reader</i> entity that is being informed of the change to the data-object.
writerId	EntityId	Identifies the RTPS <i>Writer</i> entity that made the change to the data- object.
writerSN	SequenceNumber	Uniquely identifies the change and the relative order for all changes made by the RTPS <i>Writer</i> identified by the writerGuid. Each change gets a consecutive sequence number. Each RTPS <i>Writer</i> maintains is own sequence number.

DDSI-RTPS version 2.5

Deleted: 2.3

5Β

Deleted: 4236

fragmentStartingNum	FragmentNumber	Indicates the starting fragment for the series of fragments in <i>serializedData</i> . Fragment numbering starts with number 1.
fragmentsInSubmessa ge	ushort	The number of consecutive fragments contained in this Submessage, starting at <i>fragmentStartingNum</i> .
dataSize	ulong	The total size in bytes of the original data before fragmentation.
fragmentSize	ushort	The size of an individual fragment in bytes. The maximum fragment size equals 64K.
inlineQos	ParameterList	Present only if the InlineQosFlag is set in the header. Contains QoS that may affect the interpretation of the message.
serializedPayload	SerializedPayload	A consecutive series of fragments, starting at fragmentStartingNum for a total of fragmentsInSubmessage. Represents part of the new value of the data-object after the change. • If the KeyFlag is not set, then it contains a
		consecutive set of fragments of the new value of the data- object after the change.
		<ul> <li>If the KeyFlag is set, then it contains a consecutive set of fragments of the key of the data-object the message refers to.</li> </ul>
		In either case the consecutive set of fragments contains <i>fragmentsInSubmessage</i> fragments and starts with the fragment identified by <i>fragmentStartingNum</i> .

### 8.3.8.3.3 Validity

This Submessage is *invalid* when any of the following is true:

- submessageLength in the Submessage header is too small.
- *writerSN.value* is not strictly positive (1, 2, ...) or is **SEQUENCENUMBER\_UNKNOWN**.
- *fragmentStartingNum.value* is not strictly positive (1, 2, ...) or exceeds the total number of fragments (see below).
- fragmentSize exceeds dataSize.
- The size of serializedData exceeds fragmentsInSubmessage \* fragmentSize.
- inlineQos is invalid.

#### 8.3.8.3.4 Change in state of Receiver

None

#### 8.3.8.3.5 Logical Interpretation

The **DataFrag** Submessage extends the **Data** Submessage by enabling the *serializedData* to be fragmented and sent as multiple **DataFrag** Submessages. Once the *serializedData* is re-assembled by the RTPS *Reader*, the interpretation of the **DataFrag** Submessages is identical to that of the **Data** Submessage.

 $How \ to \ re-assemble \ serialized Data \ using \ the \ information \ in \ the \ {\tt DataFrag} \ Submessage \ is \ described \ below.$ 

The total size of the data to be re-assembled is given by *dataSize*. Each **DataFrag** Submessage contains a contiguous segment of this data in its *serializedData* element. The size of the segment is determined by the size of the *serializedData* element. During re-assembly, the offset of each segment is determined by:

Deleted: 2.3

54

I

(fragmentStartingNum - 1) \* fragmentSize

The data is fully re-assembled when all fragments have been received. The total number of fragments to expect equals:

(dataSize / fragmentSize) + ((dataSize % fragmentSize) ? 1 : 0)

Note that each **DataFrag** Submessage may contain multiple fragments. An RTPS *Writer* will select *fragmentSize* based on the smallest message size supported across all underlying transports. If some RTPS *Readers* can be reached across a transport that supports larger messages, the RTPS *Writer* can pack multiple fragments into a single **DataFrag** Submessage or may even send a regular **Data** Submessage if fragmentation is no longer required. For more details, see 8.4.14.1.

When sending *inlineQos* with **DataFrag** Submessages, it is only required to send the *inlineQos* with the first **DataFrag** Submessage for a given *Writer* sequence number. Sending the same *inlineQos* with every **DataFrag** Submessage for a given *Writer* sequence number is redundant.

#### 8.3.8.4 Gap

8.3.8.4.1 Purpose

# [DDSIRTP25-2 - Discriminating the reasons for a GAP]

This Submessage is sent from an RTPS *Writer* to an RTPS *Reader* and indicates to the RTPS *Reader* that a <u>set</u> of changes in the RTPS *Writer HistoryCache* are not available to one or more RTPS *Reader* endpoints and will not be sent to them. The changes are identified by their corresponding sequence numbers. The set may contain a contiguous range of sequence numbers as well as a list of sequence numbers beyond the range.

In addition, the **Gap** message may also inform the RTPS *Reader* of the number of changes in the **Gap** representing changes filtered for that RTPS *Reader*. These "filtered changes" are changes still present in the *Writer HistoryCache* that will not be sent to the RTPS *Reader* due to the application of a filtering criteria by th *Writer*. Examples of filtering criteria include:

- A content filter specified by the RTPS *Reader*.
- A time filter specified by the RTPS *Reader*.
- A writer-side specification that the sample is written directed to a specific set of RTPS *Reader* endpoints that do not include the RTPS *Reader* that receives the Gap.

Filtered changes should not be treated as samples lost by the RTPS Reader.

# 8.3.8.4.2 Content

The elements that form the structure of the  ${\tt Gap}$  message are described in the table below.

### [DDSIRTP25-2 - Discriminating the reasons for a GAP]

Table 8.43 - Structure of the Gap Submessage

element	type	meaning
EndiannessFlag	SubmessageFlag	Appears in the Submessage header flags. Indicates endianness.
GroupInfoFlag	SubmessageFlag	Appears in the Submessage header flags. Indicates the presence of additional information about the group of writers (Writer Group) the sender belongs to.
<u>FilteredCountFl</u> ag	SubmessageFlag	Appears in the Submessage header flags. Indicates the presence of the filteredCount submessage element.

DDSI-RTPS version 2.5,

**Deleted:** range of sequence numbers is no longer relevant. The set may be a contiguous range of sequence numbers or a specific set of sequence numbers.

Deleted: 4337

Deleted: 2.3

readerId EntityId		Identifies the Reader Entity that is being informed of the set of		Deleted: irrelevance of a
		changes that are not available.		Deleted: sequence numbers
		The readerId may be set to ENTITYID_UNKNOWN to indicate		
		the Gap message applies to all Readers within the receiving		
		Participant that are matched with the Writer specified by the writerId.		
writerId	EntityId	Identifies the Writer Entity to which the not-available changes		
		apply,		<b>Deleted:</b> range of sequence numbers applies
gapStart	SequenceNumber	Identifies the first sequence number in the interval of sequence numbers corresponding to the set of not-available changes.		Deleted: irrelevant
gapList	SequenceNumberSet			
		(1) Identifies the last sequence number in the interval		
		of sequence numbers corresponding to the set of not- available changes.		Deleted: irrelevant
		(2) Identifies an additional list of sequence numbers		
		corresponding to not-available changes		<b>Deleted:</b> that are irrelevant
gapStartGSN	SequenceNumber	Present only if the GroupInfoFlag is set in the header.		
		Identifies the group sequence number corresponding to the sample identified by <i>gapStart</i> .		
gapEndGSN	SequenceNumber	Present only if the GroupInfoFlag is set in the header.		
		Identifies the end of a continuous range of GSNs starting at gapStartGSN that are not available to the Reader.		
		It shall be greater than or equal to the group sequence number corresponding to the sample identified by <i>gapList.bitmapBase</i> .		
<u>filteredCount</u>	ChangeCount	Present only if the FilteredCountFlag is set in the header.		
		Indicates the number of changes corresponding to the set of		
		sequence numbers in the <b>Gap</b> that are still present in the Writer cache but are being filtered for the RTPS Reader.		

### 8.3.8.4.3 Validity

This Submessage is *invalid* when any of the following is true:

- submessageLength in the Submessage header is too small.
- gapStart is zero or negative.
- *gapList* is invalid (as defined in 8.3.5.5).

If GroupInfoFlag is set and:

- gapStartGSN.value is zero or negative
- gapEndGSN.value is zero or negative
- gapEndGSN.value < gapStartGSN.value-1

#### 8.3.8.4.4 Change in state of Receiver

None

# 8.3.8.4.5 Logical Interpretation

# [DDSIRTP25-2 - Discriminating the reasons for a GAP]

The RTPS *Writer* sends the **Gap** message to the RTPS *Reader* to communicate that certain <u>changes are not</u> available to the *Reader*. This is typically caused by Writer-side filtering of the sample (content-filtered topics,

Deleted: 2.3

56

I

time-based filtering) as well as samples being replaced with new samples in a Writer with HISTORY Qos KEEP LAST.

The set of sequence numbers that identify the corresponding changes appear in the **Gap** message divided in two groups:

- 1. All sequence numbers in the range gapStart <= sequence\_number <= gapList.base -1
- 2. All the sequence numbers that appear explicitly listed in the gapList.

This set will be referred to as the Gap::sequence\_number\_set,

The Writer is uniquely identified by its GUID. The Writer GUID is obtained using the state of the Receiver: writerGUID = { Receiver.sourceGuidPrefix, Gap.writerId }

The Reader is uniquely identified by its GUID. The Reader GUID is obtained using the state of the Receiver: readerGUID = { Receiver.destGuidPrefix, Gap.readerId }

# [DDSIRTP25-2 - Discriminating the reasons for a GAP]

The **Gap** *readerld* can be ENTITYID UNKNOWN, in which case the **Gap** applies to all *Readers* of that *writerGUID* within the *Participant*.

The *Writer* sets the *GroupInfoFlag* to indicate the presence of the *gapStartGSN* and *gapEndGSN* elements. These fields provide information related to the *CacheChanges* of *Writers* belonging to a *Writer Group*. See section 8.7.6 for how DDS uses this feature.

The *gapEndGSN* can extend past the *Group* Sequence Number that corresponds to *gapList.bitmapBase* in situations where those additional *Group* Sequence Numbers have been written by other *Writers*.

# [DDSIRTP25-2 - Discriminating the reasons for a GAP]

The *filteredCount* is the count of the sequence numbers in the **Gap**::sequence number set that correspond to changes that are still in the RTPS *Writer HistoryCache* but the Writer will not send as they are considered not relevant to the *Reader* receiving the **Gap**. This means the *Reader* would not have been interested in them because they do not meet some reader-specified criteria or because they were written exclusively targeting othe *Reader* endpoints.

The *filteredCount*, if present, shall include:

- Changes filtered due to the writer-side application of a content-filtered-topic specified by the *Reader*.
- Changes filtered due to the writer-side application a time filter specified by the *Reader*.
- Changes that are written in ways that intend to exclude delivery to the *Reader*.
- Changes that are referenced in a Gap as non-relevant for a *Reader* may still be in the *Writer HistoryCache*. They may be relevant to other *Readers* (e.g. a reader without a content filter).

The *filteredCount* shall **not** include changes that are no longer in the RTPS *Writer HistoryCache* unless the RTPS *Writer* knows that the sample would have been filtered for the *Reader* even if it was still in the cache. In particular, the *filteredCount* does not include changes that correspond to samples replaced by HISTORY Qos set to KEEP\_LAST as well as samples removed from the *Writer* cache due to hitting any resource limit.

# 8.3.8.5 HeaderExtension

# [DDSIRTP25-12 - Inclusion of Message Size & CRC as part of DDSI/RTPS Messages]

This submessage is logically part of the header and it is defined in 8.3.7.

DDSI-RTPS version 2.5

Deleted: 2.3

57

**Deleted:** In this scenario, new data-values may replace the old values of the data-objects that were represented by the sequence numbers that appear as irrelevant in the **Gap**.

Deleted: irrelevant
Deleted: communicated by

Deleted: are composed of

Deleted: irrelevant\_sequence\_number\_list

# 8.3.8.6 Heartbeat

# 8.3.8.6.1 Purpose

This message is sent from an RTPS *Writer* to an RTPS *Reader* to communicate the sequence numbers of changes that the Writer has available.

# 8.3.8.6.2 Content

The elements that form the structure of the **Heartbeat** message are described in the table below.

Table 8.44- Structure of the Heartbeat Submessage

Deleted: 4438

element	type	meaning
EndiannessFlag	SubmessageFlag	Appears in the Submessage header flags. Indicates endianness.
FinalFlag	SubmessageFlag	Appears in the Submessage header flags. Indicates whether the Reader is required to respond to the Heartbeat or if it is just an advisory heartbeat.
LivelinessFlag	SubmessageFlag	Appears in the Submessage header flags. Indicates that the DDS DataWriter associated with the RTPS <i>Writer</i> of the message has manually asserted its LIVELINESS.
GroupInfoFlag	SubmessageFlag	Appears in the Submessage header flags. Indicates the presence of additional information about the group of writers (Writer Group) the sender belongs to.
readerId	EntityId	Identifies the Reader Entity that is being informed of the availability of a set of sequence numbers. Can be set to ENTITYID_UNKNOWN to indicate all readers for the writer that sent the message.
writerId	EntityId	Identifies the Writer Entity to which the range of sequence numbers applies.
firstSN	SequenceNumber	If samples are available in the Writer, identifies the first (lowest) sequence number that is available in the Writer. If no samples are available in the Writer, identifies the lowest sequence number that is yet to be written by the Writer.
lastSN	SequenceNumber	Identifies the last (highest) sequence number that the Writer has ever written.
count	Count	A counter that is incremented each time a new Heartbeat message is sent. Provides the means for a Reader to detect duplicate Heartbeat messages that can result from the presence of redundant communication paths.
currentGSN	SequenceNumber	Present only if the <i>GroupInfoFlag</i> is set in the header. Identifies the last (highest) group sequence number written by any <i>DataWriter</i> in the <i>Writer's Group</i> at the time that the <b>HeartBeat</b> was sent.
firstGSN	SequenceNumber	Present only if the <i>GroupInfoFlag</i> is set in the header. Identifies the group sequence number corresponding to the sample identified by sequence number <i>firstSN</i> .

Deleted: 2.3

58

Ì

SequenceNumber	Present only if the <i>GroupInfoFlag</i> is set in the header. Identifies the group sequence number corresponding to the sample identified by sequence number <i>lastSN</i> .
GroupDigest	Present only if the GroupInfoFlag is set in the header.
	Identifies the subset of <i>Writers</i> that belong to the <i>Writer's Group</i> at the time the sample with <i>currentGSN</i> was written.
GroupDigest	Present only if the <i>GroupInfoFlag</i> is set in the header. Reserved for use by the DDS-Security Specification.
	GroupDigest

The following examples illustrate how the *firstSN.value* and *lastSN.value* are assigned in various scenarios.

**Example 1.** A *Writer* that has never written any samples before sending a **Heartbeat** will send a **Heartbeat** with *firstSN.value* = 1, *lastSN.value* = 0.

**Example 2.** A *Writer* that has only one sample in its cache with sequence number SN will send a **Heartbeat** with *firstSN.value* = *lastSN.value* = SN.

**Example 3.** A *Writer* that has written 10 samples and still has the last 5 samples in its cache will send a **Heartbeat** with *firstSN.value* = 6, *lastSN.value* = 10.

**Example 4.** A *Writer* that has written 10 samples before sending a **Heartbeat** but does not have any samples available at the time of the **Heartbeat** will send a **Heartbeat** with *firstSN.value* = 11, *lastSN.value* = 10.

# 8.3.8.6.3 Validity

This Submessage is *invalid* when any of the following is true:

- submessageLength in the Submessage header is too small
- *firstSN.value* is zero or negative
- lastSN.value is negative
- lastSN.value < firstSN.value 1

# [DDSIRTP25-10 - currentGSN.value < lastGSN.value condition seems wrong]

If GroupInfoFlag is set and:

- *currentGSN.value* is zero or negative
- *firstGSN.value* is zero or negative
- *lastGSN.value* is negative
- lastGSN.value < firstGSN.value 1
- currentGSN.value < firstGSN.value</li>
- currentGSN.value <a> lastGSN.value</a>

# 8.3.8.6.4 Change in state of Receiver

#### None

# 8.3.8.6.5 Logical Interpretation

The Heartbeat message serves two purposes:

1. It informs the *Reader* of the sequence numbers that are available in the writer's *HistoryCache* so that the *Reader* may request (using an AckNack) any that it has missed.

 It requests the *Reader* to send an acknowledgement for the *CacheChange* changes that have been entered into the reader's *HistoryCache* such that the *Writer* knows the state of the reader.

Deleted: 2.3

Deleted: <

DDSI-RTPS version 2.5

59 /

All **Heartbeat** messages serve the first purpose. That is, the Reader will always find out the state of the writer's *HistoryCache* and may request what it has missed. Normally, the RTPS *Reader* would only send an AckNack message if it is missing a *CacheChange*.

The Writer uses the FinalFlag to request the Reader to send an acknowledgment for the sequence numbers it has received. If the Heartbeat has the FinalFlag set, then the Reader is not required to send an AckNack message back. However, if the FinalFlag is not set, then the Reader must send an AckNack message indicating which CacheChange changes it has received, even if the AckNack indicates it has received all CacheChange changes in the writer's HistoryCache.

The *Writer* sets the *LivelinessFlag* to indicate that the DDS DataWriter associated with the RTPS *Writer* of the message has manually asserted its liveliness using the appropriate DDS operation (see the DDS Specification). The RTPS *Reader* should therefore renew the manual liveliness lease of the corresponding remote DDS DataWriter.

The Writer sets the GroupInfoFlag to indicate the presence of the currentGSN, firstGSN, lastGSN, writerSet, and secureWriterSet elements. These fields provide relate the CacheChanges of Writers belonging to a Writer Group. See 8.7.6 for how DDS uses this feature.

The *Writer* is identified uniquely by its GUID. The Writer GUID is obtained using the state of the Receiver: writerGUID = { Receiver.sourceGuidPrefix, Heartbeat.writerId }

The *Reader* is identified uniquely by its GUID. The Reader GUID is obtained using the state of the Receiver: readerGUID = { Receiver.destGuidPrefix, Heartbeat.readerId }

The Heartbeat.readerId can be ENTITYID\_UNKNOWN, in which case the **Heartbeat** applies to all *Readers* of that writerGUID within the *Participant*.

### 8.3.8.7 HeartbeatFrag

### 8.3.8.7.1 Purpose

When fragmenting data and until all fragments are available, the HeartbeatFrag Submessage is sent from an RTPS *Writer* to an RTPS *Reader* to communicate which fragments the *Writer* has available. This enables reliable communication at the fragment level.

Once all fragments are available, a regular Heartbeat message is used.

#### 8.3.8.7.2 Content

The elements that form the structure of the HeartbeatFrag message are described in the table below.

Table 8.45,- Structure of the HeartbeatFrag Submessage

Deleted: 4540

element	type	meaning
EndiannessFlag	SubmessageFlag	Appears in the Submessage header flags. Indicates endianness.
readerId	EntityId	Identifies the Reader Entity that is being informed of the availability of fragments. Can be set to ENTITYID_UNKNOWN to indicate all readers for the writer that sent the message.
writerId	EntityId	Identifies the Writer Entity that sent the Submessage.
writerSN	SequenceNumber	Identifies the sequence number of the data change for which fragments are available.

Deleted: 2.3

60

lastFragmentNum	FragmentNumber	All fragments up to and including this last (highest) fragment are available on the Writer for the change identified by <i>writerSN</i> .
count	Count	A counter that is incremented each time a new HeartbeatFrag message is sent. Provides the means for a Reader to detect duplicate HeartbeatFrag messages that can result from the presence of redundant communication paths.

#### 8.3.8.7.3 Validity

This Submessage is *invalid* when any of the following is true:

- submessageLength in the Submessage header is too small
  - writerSN.value is zero or negative
- lastFragmentNum.value is zero or negative

# 8.3.8.7.4 Change in state of Receiver

None

#### 8.3.8.7.5 Logical Interpretation

The **HeartbeatFrag** message serves the same purpose as a regular **Heartbeat** message, but instead of indicating the availability of a range of sequence numbers, it indicates the availability of a range of fragments for the data change with sequence number *WriterSN*.

The RTPS *Reader* will respond by sending a **NackFrag** message, but only if it is missing any of the available fragments. The *Writer* is identified uniquely by its GUID. The Writer GUID is obtained using the state of the

#### Receiver:

writerGUID = { Receiver.sourceGuidPrefix, HeartbeatFrag.writerId }

The *Reader* is identified uniquely by its GUID. The Reader GUID is obtained using the state of the Receiver: readerGUID = { Receiver.destGuidPrefix, HeartbeatFrag.readerId }

The HeartbeatFrag.readerId can be ENTITYID\_UNKNOWN, in which case the **HeartbeatFrag** applies to all **Readers** of that Writer GUID within the **Participant**.

#### 8.3.8.8 InfoDestination

Table 8.46, - Structure of the InfoDestination Submessage

#### 8.3.8.8.1 Purpose

This message is sent from an RTPS *Writer* to an RTPS *Reader* to modify the GuidPrefix used to interpret the *Reader* entityIds appearing in the Submessages that follow it.

#### 8.3.8.8.2 Content

The elements that form the structure of the InfoDestination message are described in the table below.

elementtypemeaningEndiannessFlagSubmessageFlagAppears in the Submessage header flags. Indicates<br/>endianness.guidPrefixGuidPrefixProvides the GuidPrefix that should be used to reconstruct the<br/>GUIDs of all the RTPS Reader entities whose EntityIds appears in<br/>the Submessages that follow.

DDSI-RTPS version 2.5

Deleted: 4641

Deleted: 2.3

### 8.3.8.8.3 Validity

This Submessage is *invalid* when any of the following is true:

• submessageLength in the Submessage header is too small.

### 8.3.8.8.4 Change in state of Receiver

#### 8.3.8.8.5 Logical Interpretation

None

```
8.3.8.9 InfoReply
```

#### 8.3.8.9.1 Purpose

This message is sent from an RTPS *Reader* to an RTPS *Writer*. It contains explicit information on where to send a reply to the Submessages that follow it within the same message.

#### 8.3.8.9.2 Content

The elements that form the structure of the **InfoReply** message are described in the table below.

#### Table 8.47 - Structure of the InfoReply Submessage

element meaning type EndiannessFlag SubmessageFlag Appears in the Submessage header flags. Indicates endianness. MulticastFlag SubmessageFlag Appears in the Submessage header flags. Indicates whether the Submessage also contains a multicast address. unicastLocatorList LocatorList Indicates an alternative set of unicast addresses that the Writer should use to reach the Readers when replying to the Submessages that follow. Indicates an alternative set of multicast addresses that the multicastLocatorList LocatorList Writer should use to reach the Readers when replying to the Submessages that follow. Only present when the MulticastFlag is set.

### 8.3.8.9.3 Validity

This Submessage is *invalid* when any of the following is true:

• submessageLength in the Submessage header is too small.

Deleted: 2.3

Deleted: 4742

62

#### 8.3.8.9.4 Change in state of Receiver

Receiver.unicastReplyLocatorList =

InfoReply.unicastLocatorList if ( MulticastFlag )

{
 Receiver.multicastReplyLocatorList = InfoReply.multicastLocatorList
} else {

Receiver.multicastReplyLocatorList = <empty>

```
.
```

8.3.8.9.5 Logical Interpretation

None

# 8.3.8.10 InfoSource

8.3.8.10.1 Purpose

This message modifies the logical source of the Submessages that follow.

# 8.3.8.10.2 Content

The elements that form the structure of the **InfoSource** message are described in the table below. [DDSIRTP25-17 – Editorial corrections]

#### Table 8.48 - Structure of the InfoSource Submessage

element	type	meaning		
EndiannessFlag	SubmessageFlag	Appears in the Submessage header flags. Indicates endianness.		
protocolVersion	ProtocolVersion	Indicates the protocol used for subsequent Submessages.		 Deleted: d
vendorId	VendorId	Indicates the VendorId of the vendor that originated the subsequent Submessages.		
guidPrefix	GuidPrefix	Identifies the Participant that is the container of the RTPS <i>Writer</i> entities that are the source of the Submessages that follow.	1	

#### 8.3.8.10.3 Validity

This Submessage is *invalid* when any of the following is true:

• *submessageLength* in the Submessage header is too small.

#### 8.3.8.10.4 Change in state of Receiver

Receiver.sourceGuidPrefix = InfoSource.guidPrefix Receiver.sourceVersion = InfoSource.protocolVersion Receiver.sourceVendorId = InfoSource.vendorId Receiver.unicastReplyLocatorList = { LOCATOR\_INVALID } Receiver.multicastReplyLocatorList = { LOCATOR\_INVALID } haveTimestamp = false

#### 8.3.8.10.5 Logical Interpretation

None

DDSI-RTPS version 2.5,

Deleted: 2.3

**Deleted:** 4843

<u>6</u>β /

#### 8.3.8.11 InfoTimestamp

# 8.3.8.11.1 Purpose

This Submessage is used to send a timestamp which applies to the Submessages that follow within the same message.

#### 8.3.8.11.2 Content

The elements that form the structure of the **InfoTimestamp** message are described in the table below.

Table 8.49 – Structure of the InfoTimestamp Submessage

Deleted: 4944

element	type	meaning
EndiannessFlag	SubmessageFlag	Appears in the Submessage header flags. Indicates endianness.
InvalidateFlag	SubmessageFlag	Indicates whether subsequent Submessages should be considered as having a timestamp or not.
timestamp	Timestamp	Present only if the InvalidateFlag is not set in the header. Contains the timestamp that should be used to interpret the subsequent Submessages.

#### 8.3.8.11.3 Validity

This Submessage is *invalid* when the following is true:

• submessageLength in the Submessage header is too small.

#### 8.3.8.11.4 Change in state of Receiver

#### [DDSIRTP25-12 - Inclusion of Message Size & CRC as part of DDSI/RTPS Messages]

if ( !InfoTimestamp.InvalidateFlag ) {
 Receiver.haveTimestamp = true
 Receiver.timestamp = InfoTimestamp.timestamp

#### 8.3.8.11.5 Logical Interpretation

# [DDSIRTP25-12 - Inclusion of Message Size & CRC as part of DDSI/RTPS Messages]

The reception of the **InfoTimestamp** submessage sets the source timestamp associated with any subsequent **Data** and **DataFrag** submessages. If applicable, the timestamp that appears in the **InfoTimestamp** is adjusted to account for clock skew between the sending and the receiving Participants.

#### 8.3.8.12 NackFrag

#### 8.3.8.12.1 Purpose

The **NackFrag** Submessage is used to communicate the state of a *Reader* to a *Writer*. When a data change is sent as a series of fragments, the **NackFrag** Submessage allows the Reader to inform the Writer about specific fragment numbers it is still missing.

Deleted: 2.3

DDSI-RTPS version 2.5,

64

I

This Submessage can only contain negative acknowledgements. Note this differs from an **AckNack** Submessage, which includes both positive and negative acknowledgements. The advantages of this approach include:

- It removes the windowing limitation introduced by the AckNack Submessage. Given the size of
  a SequenceNumberSet is limited to 256, an AckNack Submessage is limited to NACKing only
  those samples whose sequence number does not not exceed that of the first missing sample by
  more than 256. Any samples below the first missing samples are acknowledged. NackFrag
  Submessages on the other hand can be used to NACK any fragment numbers, even fragments
  more than 256 apart from those NACKed in an earlier AckNack Submessage. This becomes
  important when handling samples containing a large number of fragments.
- Fragments can be negatively acknowledged in any order.

#### 8.3.8.12.2 Content

The elements that form the structure of the NackFrag message are described in the table below.

Table 8.50 - Stru	cture of the Nac	kFrag SubMessage
-------------------	------------------	------------------

-		
element	type	meaning
EndiannessFlag	SubmessageFlag	Appears in the Submessage header flags. Indicates endianness.
readerId	EntityId	Identifies the Reader entity that requests to receive certain fragments.
writerId	EntityId	Identifies the Writer entity that is the target of the NackFrag message. This is the Writer Entity that is being asked to re- send some fragments.
writerSN	SequenceNumber	The sequence number for which some fragments are missing.
fragmentNum berState	FragmentNumberSet	Communicates the state of the reader to the writer. The fragment numbers that appear in the set indicate missing fragments on the reader side. The ones that do not appear in the set are undetermined (could have been received or not).
count	Count	A counter that is incremented each time a new NackFrag message is sent. Provides the means for a Writer to detect duplicate NackFrag messages that can result from the presence of redundant communication paths.

#### 8.3.8.12.3 Validity

This Submessage is *invalid* when any of the following is true:

- submessageLength in the Submessage header is too small.
- writerSN.value is zero or negative.

fragmentNumberState is invalid (as defined in 8.3.5.7).

#### 8.3.8.12.4 Change in state of Receiver

None

#### 8.3.8.12.5 Logical Interpretation

The *Reader* sends the **NackFrag** message to the *Writer* to request fragments from the *Writer*.

DDSI-RTPS version 2.5

Deleted: 2.3

65

Deleted: 5045

The Writer is uniquely identified by its GUID. The Writer GUID is obtained using the state of the Receiver: writerGUID = { Receiver.destGuidPrefix, NackFrag.writerId }

The Reader is identified uniquely by its GUID. The Reader GUID is obtained using the state of the Receiver: readerGUID = { Receiver.sourceGuidPrefix, NackFrag.readerId }

The sequence number from which fragments are requested is given by *writerSN*. The mechanism to explicitly represent fragment numbers depends on the PSM. Typically, a compact representation (such as a bitmap) is used.

#### 8.3.8.13 Pad

#### 8.3.8.13.1 Purpose

The purpose of this Submessage is to allow the introduction of any padding necessary to meet any desired memory- alignment requirements. It has no other meaning.

#### 8.3.8.13.2 Content

This Submessage has no contents. It accomplishes its purposes with only the Submessage header part. The amount of padding is determined by the value of *submessageLength*.

#### 8.3.8.13.3 Validity

This Submessage is always valid.

8.3.8.13.4 Change in state of Receiver

None

8.3.8.13.5 Logical Interpretation

None

### 8.4 Behavior Module

This module describes the dynamic behavior of the RTPS entities. It describes the valid sequences of message exchanges between RTPS *Writer* endpoints and RTPS *Reader* endpoints and the timing constraints of those messages.

#### 8.4.1 Overview

Once an RTPS Writer has been matched with an RTPS Reader, they are both responsible for ensuring that CacheChange changes that exist in the Writer's HistoryCache are propagated to the Reader's HistoryCache.

The Behavior Module describes how the matching RTPS *Writer* and *Reader* pair must behave in order to propagate *CacheChange* changes. The behavior is defined in terms of message exchanges using the RTPS Messages defined in 8.3. The Behavior Module is organized as follows:

- 8.4.2 lists what requirements all implementations of the RTPS protocol must satisfy in terms of behavior. An implementation that satisfies these requirements is considered compliant and will be interoperable with other compliant implementations.
- As implied above, it is possible for multiple implementations to satisfy the minimum requirements, where each implementation may choose a different trade-off between memory requirements, bandwidth usage, scalability, and efficiency. The RTPS specification does not mandate a single implementation with corresponding behavior. Instead, it defines the minimum requirements for interoperability and then provides two Reference Implementations, the Stateless and Stateful Reference Implementations, described in 8.4.3.
- The protocol behavior depends on such settings as the RELIABILITY QoS. 8.4.4 discusses the
  possible combinations.

Deleted: 2.3

DDSI-RTPS version 2.5,

- 8.4.5 and 8.4.6 define notational conventions and define any new types used in this module.
- 8.4.7 through 8.4.12 model the two Reference Implementations.
- 8.4.13 describes the Writer Liveliness Protocol that is used by Participants to assert the liveliness of their contained Writers.
- 8.4.14 discusses some optional behavior, including support for fragmented data.
- Finally, 8.4.15 provides guidelines for actual implementations.

Note that, as discussed earlier in <u>8.2.10</u>, the Behavior Module does not model the interactions between DDS Entities and their corresponding RTPS entities. For example, it simply assumes a DDS DataWriter adds and removes *CacheChange* changes to and from its RTPS *Writer's HistoryCache*. Changes are added by the DDS DataWriter as part of its write operation and removed when no longer needed. It is important to realize the DDS DataWriter may remove a *CacheChange* before it has been propagated to one or more of the matched RTPS *Reader* endpoints. The RTPS *Writer* is not in control of when a *CacheChange* is removed from the *Writer*'s *HistoryCache*. It is the responsibility of the DDS DataWriter to only remove those *CacheChange* changes that can be removed based on the communication status and the DDS DataWriter's QoS. For example, the HISTORY QoS setting of KEEP\_LAST with a depth of 1 allows a DataWriter to remove a *CacheChange* if a more recent change replaces the value of the same data-object.

#### 8.4.1.1 Example Behavior

The contents of this sub clause are not part of the formal specification of the protocol. The purpose of this sub clause is to provide an intuitive understanding of the protocol.

A typical sequence illustrating the exchanges between an RTPS *Writer* and a matched RTPS *Reader* is shown in Figure 8.15. The example sequence in this case uses the Stateful Reference Implementation.

whc : HistoryCache : user 옷 : DataWriter : StatefulWriter : StatefulReader rhc : HistoryCache : DataReader : user 😤 1: write(MyData, MyInstanceHandle) w\_change(MyChangeKind, MyData, 3: MyCacheChange 4: add\_change(MyCacheChange) 5: return \_ \_ \_ 6: return 7: DATA, HEARTBEAT 8: add\_change(MyCach 9: MySeqNum 10: take() 11: get\_change(My 12: MyCacheChang 13: MyDa 14: ACKNACK 15: acked\_changes\_set(MySeqNum 16: return\_ MySeq Num) 17: remove cha 18: return 19: return 20: is\_acked\_by\_all(MySeqNum 21: TRUE 22: rer ove\_change(i 23'\_return\_ \_ DDSI-RTPS version 2.5 67

Deleted: 2.3

Deleted: 8.2.108.2.9

Deleted: Figure 8.15Figure 8.14

igure 8.	15 – Example Behavior	Deleted: 1514
	vidual interactions are described below:	
	The DDS user writes data by invoking the write operation on the DDS <i>DataWriter</i> .	
2.	The DDS <i>DataWriter</i> invokes the new_change operation on the RTPS <i>Writer</i> to create a new <i>CacheChange</i> . Each <i>CacheChange</i> is identified uniquely by a <i>SequenceNumber</i> .	
3.	The new_change operation returns.	
4.	The DDS <i>DataWriter</i> uses the add_change operation to store the <i>CacheChange</i> into the RTPS <i>Writer</i> 's <i>HistoryCache</i> .	
5.	The add_change operation returns.	
6.	The write operation returns, the user has completed the action of writing Data.	
7.	The RTPS <i>Writer</i> sends the contents of the <i>CacheChange</i> changes to the RTPS <i>Reader</i> using the <b>Data</b> Submessage and requests an acknowledgment by also sending <b>a Heartbeat</b> Submessage.	
8.	The RTPS <i>Reader</i> receives the <b>Data</b> message and, assuming that the resource limits allow that, places the <i>CacheChange</i> into the reader's <i>HistoryCache</i> using the add_change operation.	
9.	The <b>add_change</b> operation returns. The <i>CacheChange</i> is visible to the DDS DataReader and the DDS user. The conditions for this depend on the <i>reliabilityLevel</i> attribute of the RTPS <i>Reader</i> .	
	a. For a RELIABLE DDS <i>DataReader</i> , changes in its RTPS <i>Reader</i> 's <i>HistoryCache</i> are made visible to the user application only when all previous changes (i.e., changes with smaller sequence numbers) are also visible.	
	b. For a BEST_EFFORT DDS DataReader, changes in its RTPS <i>Reader</i> 's <i>HistoryCache</i> are made visible to the user only if no future changes have already been made visible (i.e., if there are no changes in the RTPS Receiver's <i>HistoryCache</i> with a higher sequence number).	
10.	The DDS user is notified by one of the mechanisms described in the DDS Specification (e.g., by means of a listener or a <i>WaitSet</i> ) and initiates reading of the data by calling the <b>take</b> operation on the DDS <i>DataReader</i> .	
11.	The DDS <i>DataReader</i> accesses the change using the get_change operation on the <i>HistoryCache</i> .	
12.	The get_change operation returns the CacheChange to the DataReader.	
13.	The take operation returns the data to the DDS user.	
14.	The RTPS <i>Reader</i> sends an AckNack message indicating that the <i>CacheChange</i> was placed into the Reader's <i>HistoryCache</i> . The AckNack message contains the <i>GUID</i> of the RTPS <i>Reader</i> and the <i>SequenceNumber</i> of the change. This action is independent from the notification to the DDS user and the reading of the data by the DDS user. It could have occurred before or concurrently with that.	
15.	The <i>StatefulWriter</i> records that the RTPS <i>Reader</i> has received the <i>CacheChange</i> and adds it to the set of <i>acked_changes</i> maintained by the <i>ReaderProxy</i> using the acked_changes_set operation.	
16.	The DDS user invokes the <b>return_loan</b> operation on the DataReader to indicate that it is no longer using the data it retrieved by means of the previous <b>take</b> operation. This action is independent from the actions on the writer side as it is initiated by the DDS user.	
	The DDS <i>DataReader</i> uses the remove_change operation to remove the data from the HistoryCache.	
18.	The remove_change operation returns.	
19.	The return_loan operation returns.	
20.	The DDS <i>DataWriter</i> uses the operation is_acked_by_all to determine which <i>CacheChanges</i> have been received by all the RTPS <i>Reader</i> endpoints matched with the <i>StatefulWriter</i> .	
21.	The <b>is_acked_by_all</b> returns and indicates that the change with the specified 'seq_num' <b>SequenceNumber</b> has been acknowledged by all RTPS <b>Reader</b> endpoints.	
		Deleted: 2.3

I

- 22. The DDS DataWriter uses the operation remove\_change to remove the change associated with 'seq\_num' from the RTPS Writer's *HistoryCache*. In doing this, the DDS DataWriter also takes into account other DDS QoS such as DURABILITY.
- 23. The operation remove\_change returns.

The description above did not model some of the interactions between the DDS DataReader and the RTPS *Reader*; for example, the mechanism used by the RTPS Reader to alert to the DataReader that it should call read or take to check whether new changes have been received (i.e., what causes step 10 to be taken).

Also unmodeled are some interactions between the DDS DataWriter and the RTPS *Writer*; such as the mechanism used by the RTPS *Writer* to alert to the DataWriter that it should check whether a particular change has been fully acknowledged such that it can be removed from the *HistoryCache* (i.e., what causes step 20 above to be initiated).

The aforementioned interactions are not modeled because they are internal to the implementation of the middleware and have no effect on the RTPS protocol.

#### 8.4.2 Behavior Required for Interoperability

This sub clause describes the requirements that all implementations of the RTPS protocol must satisfy in order to be:

- · compliant with the protocol specification
- · interoperable with other implementations

The scope of these requirements is limited to message exchanges between RTPS implementations by different vendors. For message exchanges between implementations by the same vendor, vendors may opt for a non-compliant implementation or may use a proprietary protocol instead.

#### 8.4.2.1 General Requirements

The following requirements apply to all RTPS Entities.

#### 8.4.2.1.1 All communications must take place using RTPS Messages

No other messages can be used than the RTPS **Messages** defined in 8.3. The required contents, validity and interpretation of each Message is defined by the RTPS specification.

Vendors may extend Messages for vendor specific needs using the extension mechanisms provided by the protocol (see 8.6). This does not affect interoperability.

#### 8.4.2.1.2 All implementations must implement the RTPS Message Receiver

Implementations must implement the rules followed by the RTPS **Message Receiver**, as introduced in 8.3.4, to interpret **Submessages** within the RTPS **Message** and maintain the state of the **Message Receiver**.

This requirement also includes proper Message formatting by preceding **Entity Submessages** with **Interpreter Submessages** when required for proper interpretation of the former, as defined in 8.3.8,

#### 8.4.2.1.3 The timing characteristics of all implementations must be tunable

Depending on the application requirements, deployment configuration and underlying transports, the end-user may want to tune the timing characteristics of the RTPS protocol.

Therefore, where the requirements on the protocol behavior allow delayed responses or specify periodic events, implementations must allow the end-user to tune those timing characteristics.

#### 8.4.2.1.4 Implementations must implement the Simple Participant and Endpoint Discovery Protocols

Implementations must implement the Simple Participant and Endpoint Discovery Protocols to enable the discovery of remote Endpoints (see 8.5).

DDSI-RTPS version 2.5

**Deleted:** 8.3.88.3.7

Deleted: 2.3

RTPS allows the use of different Participant and Endpoint Discovery Protocols, depending on the deployment needs of the application. For the purpose of interoperability, implementations must implement at least the Simple Participant Discovery Protocol and Simple Endpoint Discovery Protocol (see 8.5.1).

#### 8.4.2.2 Required RTPS Writer Behavior

The following requirements apply to RTPS *Writers* only. Unless indicated, the requirements apply to both reliable and best-effort *Writers*.

#### 8.4.2.2.1 Writers must not send data out-of-order

A Writer must send out data samples in the order they were added to its HistoryCache.

#### 8.4.2.2.2 Writers must include in-line QoS values if requested by a Reader

A Writer must honor a Reader's request to receive data messages with in-line QoS.

#### 8.4.2.2.3 Writers must send periodic HEARTBEAT Messages (reliable only)

A *Writer* must periodically inform each matching reliable *Reader* of the availability of a data sample by sending a periodic HEARTBEAT Message that includes the sequence number of the available sample. If no samples are available, no HEARTBEAT Message needs to be sent.

For strict reliable communication, the *Writer* must continue to send HEARTBEAT Messages to a *Reader* until the *Reader* has either acknowledged receiving all available samples or has disappeared. In all other cases, the number of HEARTBEAT Messages sent can be implementation specific and may be finite.

#### 8.4.2.2.4 Writers must eventually respond to a negative acknowledgment (reliable only)

When receiving an ACKNACK Message indicating a *Reader* is missing some data samples, the *Writer* must respond by either sending the missing data samples, sending a GAP message when the sample is not relevant, or sending a HEARTBEAT message when the sample is no longer available.

The *Writer* may respond immediately or choose to schedule the response for a certain time in the future. It can also coalesce related responses so there need not be a one-to-one correspondence between an ACKNACK Message and the *Writer's* response. These decisions and the timing characteristics are implementation specific.

#### 8.4.2.2.5 Sending Heartbeats and Gaps with Writer Group Information

A *Writer* belonging to a *Group* shall send HEARTBEAT or GAP Submessages to its matched *Readers* even if the *Reader* has acknowledged all of that *Writer's* samples. This is necessary for the *Subscriber* to detect the group sequence numbers that are not available in that *Writer*. The exception to this rule is when the *Writer* has sent DATA or DATA\_FRAG Submessages that contain the same information.

#### 8.4.2.3 Required RTPS Reader Behavior

A best-effort *Reader* is completely passive as it only receives data and does not send messages itself. Therefore, the requirements below only apply to reliable *Readers*.

#### 8.4.2.3.1 Readers must respond eventually after receiving a HEARTBEAT with final flag not set

Upon receiving a HEARTBEAT Message with final flag not set, the *Reader* must respond with an ACKNACK Message. The ACKNACK Message may acknowledge having received all the data samples or may indicate that some data samples are missing.

The response may be delayed to avoid message storms.

# 8.4.2.3.2 Readers must respond eventually after receiving a HEARTBEAT that indicates a sample is missing

[DDSIRTP25-17 – Editorial corrections]

Deleted: 2.3

70

Upon receiving a HEARTBEAT Message, a *Reader* that is missing some data samples must respond with an ACKNACK Message indicating which data samples are missing. This requirement only applies if the *Reader* can accommodate these missing samples in its cache and is independent of the setting of the final flag in the HEARTBEAT Message.

The response may be delayed to avoid message storms.

The response is not required when a liveliness HEARTBEAT has both liveliness and final flags set to indicate it is a liveliness-only message.

#### 8.4.2.3.3 Once acknowledged, always acknowledged

Once a *Reader* has positively acknowledged receiving a sample using an ACKNACK Message, it can no longer negatively acknowledge that same sample at a later point.

Once a *Writer* has received positive acknowledgement from all *Readers*, the *Writer* can reclaim any associated resources. However, if a *Writer* receives a negative acknowledgement to a previously positively acknowledged sample, and the *Writer* can still service the request, the *Writer* should send the sample.

#### 8.4.2.3.4 Readers can only send an ACKNACK Message in response to a HEARTBEAT Message

In steady state, an ACKNACK Message can only be sent as a response to a HEARTBEAT Message from a *Writer*. ACKNACK Messages can be sent from a *Reader* when it first discovers a *Writer* as an optimization. *Writers* are not required to respond to these pre-emptive ACKNACK Messages.

### 8.4.3 Implementing the RTPS Protocol

The RTPS specification states that a compliant implementation of the protocol need only satisfy the requirements presented in 8.4.2. Therefore, the behavior of actual implementations may differ as a function of the design trade-offs made by each implementation.

The Behavior Module of the RTPS specification defines two reference implementations: [DDSIRTP25-17 – Editorial corrections]

Stateless Reference Implementation: The Stateless Reference Implementation is optimized for scalability. It keeps virtually no state on remote entities and therefore scales very well with large systems. This involves a trade-off, as improved scalability and reduced memory usage may require additional bandwidth usage. The Stateless Reference Implementation is ideally suited for best-effort communication over multicast.

Stateful Reference Implementation: The Stateful Reference Implementation maintains full state on remote entities. This approach minimizes bandwidth usage, but requires more memory and may imply reduced scalability. In contrast to the Stateless Reference Implementation, it can guarantee strict reliable communication and is able to apply QoS-based or content-based filtering on the *Writer* side.

Both reference implementations are described in detail in the sub clauses that follow.

Actual implementations need not necessarily follow the reference implementations. Depending on how much state is maintained, implementations may be a combination of the reference implementations.

For example, the Stateless Reference Implementation maintains minimal info and state on remote Entities. As such, it is not able to perform time-based filtering on the *Writer* side as this requires keeping track of each remote *Reader* and its properties. It is also not able to drop out-of-order samples on the *Reader* side as this requires keeping track of the largest sequence number received from each remote *Writer*. Some implementations may mimic the Stateless Reference Implementation, but choose to store enough additional state to be able to avoid some of the above limitations. The required additional information can be stored in a permanent fashion, in which case the implementation approaches the Stateful Reference Implementation, or can be slowly aged and kept around on an as needed basis to approximate, to the extent possible, the behavior that would result if the state were maintained.

DDSI-RTPS version 2.5

Deleted: 2.3

Regardless of the actual implementation, in order to guarantee interoperability, it is important that all implementations, including both reference implementations, satisfy the requirements presented in 8.4.2.

### 8.4.4 The Behavior of a Writer with respect to each matched Reader

The behavior of an RTPS *Writer* with respect to each matched *Reader* depends on the setting of the *reliabilityLevel* attribute in the RTPS *Writer* and RTPS *Reader*. This controls whether a best-effort or a reliable protocol is used.

Not all possible combinations of the *reliabilityLevel* are possible. An RTPS *Writer* cannot be matched to an RTPS *Reader* unless either the RTPS *Writer* has the *reliabilityLevel* set to RELIABLE, or else both the RTPS *Writer* and RTPS *Reader* have the *reliabilityLevel* set to BEST\_EFFORT. This is because the DDS specification states that a BEST\_EFFORT DDS DataWriter can only be matched with a BEST\_EFFORT DDS DataReader and a RELIABLE DDS DataWriter can be matched with both a RELIABLE and a BEST\_EFFORT DDS DataReader.

As mentioned in 8.4.3, whether a *Writer* can be matched to a *Reader* does not depend on whether both use the same implementation of the RTPS protocol. That is, a Stateful Writer is able to communicate with a Stateless Reader and vice versa.

#### 8.4.5 Notational Conventions

The reference implementations are described using UML sequence charts and state-diagrams. These diagrams use some abbreviations to refer to the RTPS Entities. The abbreviations used are listed in <u>Table 8.51</u>,

Table 8.51 - Abbreviations used in the sequence charts and state diagrams of the Behavior Module

Acronym	Meaning	Example usage
DW	DDS DataWriter	DW::write
DR	DDS DataReader	DR::read
W	RTPS Writer	W::heartbeatPeriod
RP	RTPS ReaderProxy	RP::unicastLocatorList
RL	RTPS ReaderLocator	RL::locator
R	RTPS Reader	R::heartbeatResponseDelay
WP	RTPS WriterProxy	WP::remoteWriterGuid
WHC	HistoryCache of RTPS Writer	WHC::changes
RHC	HistoryCache of RTPS Reader	RHC::changes

### 8.4.6 Type Definitions

The Behavior Module introduces the following additional types.

### [DDSIRTP25-2 - Discriminating the reasons for a GAP]

 Table 8.52- Types definitions for the Behavior Module

Types used within the RTPS Model classes		
Attribute type	Purpose	

Deleted: 2.3

Deleted: 5247

72

DDSI-RTPS version 2.5,

Deleted: Table 8.51Table 8.46

**Deleted:** 5146

Duration_t	Type used to hold time differences. Should have at least nano-second resolution.
ChangeForReaderStatusKind	Enumeration used to indicate the status of a <i>ChangeForReader.</i> It can take the values: UNSENT, UNACKNOWLEDGED, REQUESTED, ACKNOWLEDGED, UNDERWAY
ChangeFromWriterStatusKind	Enumeration used to indicate the status of a ChangeFromWriter. It can take the values: <u>NOT_AVAILABLE</u> , MISSING, RECEIVED, UNKNOWN There are three sub-kinds of NOT_AVAILABLE: NA_FILTERED, NA_REMOVED, NA_UNSPECIFIED
InstanceHandle_t	Type used to represent the identity of a data-object whose changes in value are communicated by the RTPS protocol.
ParticipantMessageData	Type used to hold data exchanged between <i>Participants</i> . The most notable use of this type is for the <i>Writer</i> Liveliness Protocol.

### 8.4.7 RTPS Writer Reference Implementations

The RTPS *Writer* Reference Implementations are based on specializations of the RTPS *Writer* class, first introduced in 8.2. This sub clause describes the RTPS *Writer* and all additional classes used to model the RTPS *Writer* Reference Implementations. The actual behavior is described in 8.4.8 and 8.4.9.

### 8.4.7.1 RTPS Writer

RTPS *Writer* specializes RTPS *Endpoint* and represents the actor that sends *CacheChange* messages to the matched RTPS *Reader* endpoints. The Reference Implementations *StatelessWriter* and *StatefulWriter* specialize RTPS *Writer* and differ in the knowledge they maintain about the matched *Reader* endpoints.

[DDSIRTP25-2 - Discriminating the reasons for a GAP]

Deleted: LOST

Deleted: 2.3

DDSI-RTPS version 2.5

7B /

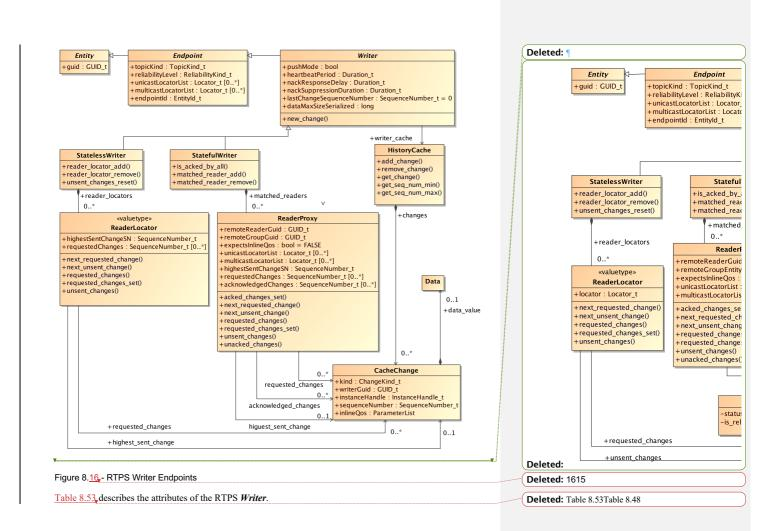


Table 8.53 - RTPS Write	Attributes			 Deleted: 5348
	RTPS W	riter : RTPS Endpoint		
attribute	type	meaning	relation to DDS	
				Deleted: 2.3
74			DDSI-RTPS version 2.5,	

I

pushMode	bool	Configures the mode in which the Writer operates. If pushMode==true, then the Writer will push changes to the reader. If pushMode==false, changes will only be announced via heartbeats and only be sent as response to the request of a reader.	N/A (automatically configured).
heartbeatPeriod	Duration_t	Protocol tuning parameter that allows the RTPS <i>Writer</i> to repeatedly announce the availability of data by sending a Heartbeat Message.	N/A (automatically configured)
nackResponseDelay	Duration_t	Protocol tuning parameter that allows the RTPS <i>Writer</i> to delay the response to a request for data from a negative acknowledgment.	N/A (automatically configured)
nackSuppression Duration	Duration_t	Protocol tuning parameter that allows the RTPS <i>Writer</i> to ignore requests for data from negative acknowledgments that arrive 'too soon' after the corresponding change is sent.	N/A (automatically configured)
lastChangeSequence Number	SequenceNumber_t	Internal counter used to assign increasing sequence number to each change made by the Writer.	N/A (used as part of the logic of the virtual machine)
writer_cache	HistoryCache	Contains the history of CacheChange changes for this Writer.	N/A
dataMaxSize Serialized		Optional attribute that indicates the maximum size of any SerializedPayload that may be sent by the <i>Writer</i> .	N/A (automatically configured)

The attributes of the RTPS *Writer* allow for fine-tuning of the protocol behavior. The operations of the RTPS *Writer* are described in <u>Table 8.54</u>,

Deleted: Table 8.54Table 8.49

Та	able 8. <mark>54</mark> - RTPS Write	er operations			 Deleted: 5449
		RTPS Writer opera	tions		
	operation name	parameter list	type		
D	DSI-RTPS version 2.5	t		<u>Б</u> _/	Deleted: 2.3

new	<return value=""></return>	Writer	
	attribute_values	Set of attribute values required by the Writer and all the super classes.	
new_change	<return value=""></return>	CacheChange	
	kind	ChangeKind_t	
	data	Data	
	inlineQos	ParameterList	
	handle	InstanceHandle_t	

The following sub clauses provide details on the operations.

#### 8.4.7.1.1 Default Timing-Related Values

The following timing-related values are used as the defaults in order to facilitate 'out-of-the-box' interoperability between implementations. nackResponseDelay.sec = 0;

```
nackResponseDelay.nanosec = 200 * 1000 * 1000; //200 milliseconds
nackSuppressionDuration.sec = 0;
nackSuppressionDuration.nanosec = 0;
```

#### 8.4.7.1.2 new

This operation creates a new RTPS Writer.

#### The newly-created writer 'this' is initialized as follows:

```
this.guid := <as specified in the constructor>;
this.unicastLocatorList := <as specified in the constructor>;
this.multicastLocatorList := <as specified in the constructor>;
this.reliabilityLevel := <as specified in the constructor>;
this.topicKind := <as specified in the constructor>;
this.heartbeatPeriod := <as specified in the constructor>;
this.nackResponseDelay := <as specified in the constructor>;
this.nackSuppressionDuration := <as specified in the constructor>;
this.lastChangeSequenceNumber := 0;
this.writer cache := new HistoryCache;
```

#### 8.4.7.1.3 new\_change

This operation creates a new *CacheChange* to be appended to the RTPS *Writer's HistoryCache*. The sequence number of the *CacheChange* is automatically set to be the sequenceNumber of the previous change plus one.

This operation returns the new change.

This operation performs the following logical steps:

```
++this.lastChangeSequenceNumber;
```

RETURN a\_change;

#### 8.4.7.2 RTPS StatelessWriter

Specialization of RTPS *Writer* used for the Stateless Reference Implementation. The RTPS *StatelessWriter* has no knowledge of the number of matched readers, nor does it maintain any state for each matched RTPS *Reader* endpoint. The RTPS *StatelessWriter* maintains only the RTPS *ReaderLocator* list that should be used to send information to the matched readers.

Deleted: 2.3

76

#### Table 8.55 - RTPS StatelessWriter attributes

RTPS StatelessWriter : RTPS Writer						
attribute	type	meaning	relation to DDS			
reader_locators	ReaderLocator[*]	The StatelessWriter maintains the list of locators to which it sends the CacheChanges. This list may include both unicast and multicast locators.	N/A (Automatically configured)			

The RTPS *StatelessWriter* is useful for situations where (a) the writer's *HistoryCache* is small, or (b) the communication is best-effort, or (c) the writer is communicating via multicast to a large number of readers.

The virtual machine interacts with the Stateless Writer using the operations in Table 8.56,

#### Table 8.56 - StatelessWriter operations

StatelessWriter operations					
operation name	parameter list	type			
new	<return value=""></return>	StatelessWriter			
	attribute_values	Set of attribute values required by the StatelessWriter and all the super classes.			
reader_locator_add	<return value=""></return>	void			
	a_locator	Locator_t			
reader_locator_remove	<return value=""></return>	void			
	a_locator	Locator_t			
unsent_changes_reset	<return value=""></return>	void			

#### 8.4.7.2.1 new

This operation creates a new RTPS StatelessWriter.

In addition to the initialization performed on the RTPS *Writer* super class (8.4.7.1.2), the newly-created *StatelessWriter* 'this' is initialized as follows: this.reader\_locators := <empty>;

### 8.4.7.2.2 reader\_locator\_add

This operation adds the *ReaderLocator a\_locator* to the StatelessWriter::reader\_locators. ADD a\_locator TO {this.reader\_locators};

#### 8.4.7.2.3 reader\_locator\_remove

This operation removes the *ReaderLocator* a\_locator from the StatelessWriter::reader\_locators. REMOVE a\_locator FROM {this.reader\_locators};

### 8.4.7.2.4 unsent\_changes\_reset

[DDSIRTP25-2 - Discriminating the reasons for a GAP]

DDSI-RTPS version 2.5,

Deleted: 2.3

77

Deleted: Table 8.56Table 8.51

Deleted: 5651

Deleted: 5550

This operation resets the 'highestSentChangeSN' for all the ReaderLocators in the		Deleted: modifies the set of 'unsent_changes'
StatelessWriter::reader_locators. This operation is useful when called periodically to cause the StatelessWriter		<b>Deleted:</b> The list of unsent changes is reset to match the
to keep re-sending all available changes in its <i>HistoryCache</i> .		complete list of changes available in the writer's
FOREACH readerLocator in {this.reader_locators} DO		HistoryCache
readerLocator.highestSentChangeSN := 0		Deleted: unsent changes
	-	Deleted: ulisent_enanges
8.4.7.3 RTPS ReaderLocator	$\sim$	Deleted: {this.writer_cache.changes}

Valuetype used by the RTPS *StatelessWriter* to keep track of the locators of all matching remote *Readers*.

### [DDSIRTP25-2 - Discriminating the reasons for a GAP]

Table 8.57 - RTPS ReaderLocator attributes

Deleted: 5752

Deleted: Table 8.58Table 8.53

Deleted: 5853

			RTPS ReaderLocator			
	attribute	type	meaning	relation to DDS		
	highestSentChang eSN	<u>SequenceNumber</u> <u>t</u>	The highest sequence number of the changes that have been sent to the ReaderLocator	<u>N/A</u> <u>Used to implement the</u> <u>behavior of the RTPS</u> protocol.		
•	requested Changes	<u>SequenceNumber</u> _t[*]	A list of sequence numbers representing changes that were requested by remote Readers at this ReaderLocator.	N/A Automatically configured	<	Deleted: _c Deleted: CacheChange Deleted: in the writer's HistoryCache
	locator	Locator_t	Unicast or multicast locator through which the readers represented by this ReaderLocator can be reached.	N/A Automatically configured		 Deleted: unsent_changes [1]
	expectsInlineQos	bool	Specifies whether the readers represented by this ReaderLocator expect inline QoS to be sent with every Data Message.			

The virtual machine interacts with the *ReaderLocator* using the operations in <u>Table 8.58</u>,

## [DDSIRTP25-2 - Discriminating the reasons for a GAP]

Table 8.58,- RTPS ReaderLocator operations

	ReaderLocator operation	15	
operation name	parameter list	type	
new	<return value=""></return>	ReaderLocator	
	attribute_values	Set of attribute values required by the ReaderLocator.	
next_requested_change	<return value=""></return>	SequenceNumber t	Deleted: CacheChange
next_unsent_change	<return value=""></return>	SequenceNumber_t	Deleted: CacheChange
requested_changes	<return value=""></return>	SequenceNumber [[*]	Deleted: CacheChange
requested_changes_set	<return value=""></return>	void	

Deleted: 2.3

DDSI-RTPS version 2.5,

78

L

SequenceNumber_t[*]		Deleted: CacheChange[*]
boolean		Deleted: CacheChange[*]
boolean		Deleted: CacheChange[*]
		Deleted: CacheChange[*]
created <i>ReaderLocator</i> 'this' is initialized as		
created <i>ReaderLocator</i> 'this' is initialized as		
created <i>ReaderLocator</i> 'this' is initialized as		
	1	
GAP]		
		Pelatet as t
he constructor;		Deleted: this.unsent_changes := RTPS::Writer.writer_cache.changes;¶
GAPI		
eaderLocator in response to a previous		Deleted: the <i>CacheChange</i> for the <i>ReaderLocator</i> that ha
-		Deleted: packet
	······	Deleted: next seq num := MIN
		{change.sequenceNumber ¶ SUCH-THAT change IN
CADI	/ /	this.requested_changes()};¶
GAP		Deleted: change IN
nges in the <i>Writer HistoryCache</i> that have a hangeSN', This represents the next change that		Deleted: <#> SUCH-THAT (change.sequenceNumber == next_seq_num);¶
Dr.		<b>Deleted:</b> This operation returns the <i>CacheChange</i> for the <i>ReaderLocator</i> that has the lowest sequence number of
<pre>umber &gt; this.highestSentChangeSN }</pre>		Deleted: unsent changes
NCE NUMBER INVALID		g.
nber }		Deleted: next_seq_num :=
		Deleted: change
	~//	<b>Deleted:</b> SUCH-THAT change IN this.unsent changes() }; ¶
GAP]		Formatted: Indent: Left: 0"
that were requested by the RTPS Readers at the	5	Deleted: <#>return change IN
	$  \setminus$	this.unsent_changes() ¶ SUCH-THAT (change.sequenceNumber == next_seq_num);¶
	I N	<b>Deleted:</b> requested changes for this <i>ReaderLocator</i> . This
GAP]		list represents the set
q_num_set' to the requested_changes list.		Deleted: s
		Deleted: with
	L	Deleted: FIND cache_change IN
		RTPS::Writer.writer_cache.changes SUCH- THAT
GAP]	\ \	
GAP]		(cache_change.sequenceNumber==seq_num) Deleted: cache_change
<u>GAP</u>		
	GAP: adderLocator in response to a previous GAP: nges in the Writer HistoryCache that have a hangeSN; This represents the next change that ir. umber > this.highestSentChangeSN } NCE NUMBER INVALID nber } GAP: that were requested by the RTPS Readers at this GAP:	GAP: GAP: me constructor; GAP: maderLocator in response to a previous GAP: mges in the Writer HistoryCache that have a hangeSN', This represents the next change that mber > this.highestSentChangeSN } NCE NUMBER INVALID mber ] GAP: that were requested by the RTPS Readers at this GAP:

This operation returns <u>TRUE if there are changes in the writer's *HistoryCache* that have not been sent yet to this *ReaderLocator*, otherwise it returns FALSE.</u>

return this.next unsent change() != SEQUENCE NUMBER INVALID;

#### 8.4.7.4 RTPS StatefulWriter

Specialization of RTPS *Writer* used for the Stateful Reference Implementation. The RTPS *StatefulWriter* is configured with the knowledge of all matched RTPS *Reader* endpoints and maintains state on each matched RTPS *Reader* endpoint.

By maintaining state on each matched RTPS *Reader* endpoint, the RTPS *StatefulWriter* can determine whether all matched RTPS *Reader* endpoints have received a particular *CacheChange* and can be optimal in its use of network bandwidth by avoiding to send announcements to readers that have received all the changes in the writer's *HistoryCache*. The information it maintains also simplifies QoS-based filtering on the *Writer* side. The attributes specific to the *StatefulWriter* are described in <u>Table 8.59</u>.

### Deleted: the

Deleted: list unsent\_changes for this *ReaderLocator*. This list represents the set of Deleted: .

Deleted: Table 8.59Table 8.54

#### Deleted: 5954

Table 8.59 - RTPS StatefulWriter Attributes

	RTPS StatefulWriter : RTPS Writer							
attribute	type	meaning	relation to DDS					
matched_readers	ReaderProxy[*]	The StatefulWriter keeps track of all the RTPS Readers matched with it. Each matched reader is represented by an instance of the ReaderProxy class.	N/A Automatically configured					

The virtual machine interacts with the StatefulWriter using the operations in Table 8.60,

### [DDSIRTP25-2 - Discriminating the reasons for a GAP]

Table 8.60 - StatefulWriter Operations

Deleted: 6055

Deleted: Table 8.60Table 8.55

	StatefulWriter oper	ations	
operation name	parameter list	type	
new	<return value=""></return>	StatefulWriter	
	attribute_values	Set of attribute values required by the StatefulWriter and all the super classes.	
matched_reader_add	<return value=""></return>	void	
	a_reader_proxy	ReaderProxy	
matched_reader_remove	<return value=""></return>	void	
	a_reader_proxy	ReaderProxy	
matched_reader_lookup	<return value=""></return>	ReaderProxy	
	a_reader_guid	GUID_t	
is_acked_by_all	<return value=""></return>	bool	
	a_change_seq_num	SequenceNumber t	Deleted: Cac

Deleted: 2.3

DDSI-RTPS version 2.5

I

8.4.7.4.1 new This operation creates a new RTPS StatefulWriter. In addition to the initialization performed on the RTPS Writer super class (8.4.7.1.2), the newly-created StatefulWriter 'this' is initialized as follows: this.matched readers := <empty>; 8.4.7.4.2 is\_acked\_by\_all [DDSIRTP25-2 - Discriminating the reasons for a GAP] This operation takes a <u>SequenceNumber t a change seq num</u> as a parameter and determines whether all the Deleted: CacheChange ReaderProxy have acknowledged the CacheChange with that sequence number. The operation will return true if all ReaderProxy have acknowledged the corresponding CacheChange and false otherwise. return true IF and only IF FOREACH proxy IN this.matched readers a change seq num IN proxy acknowledged changes Deleted: TF Deleted: changes 8.4.7.4.3 matched\_reader\_add Deleted: \_f This operation adds the *ReaderProxy* a\_reader\_proxy to the set StatefulWriter::matched\_readers. Deleted: or\_reader THEN¶ ADD a reader proxy TO {this.matched readers}; change.is\_relevant == TRUE
AND change.status == ACKNOWLEDGED 8.4.7.4.4 matched reader remove This operation removes the *ReaderProxy a reader proxy* from the set StatefulWriter::matched readers. REMOVE a\_reader\_proxy FROM {this.matched\_readers}; delete proxy; 8.4.7.4.5 matched\_reader\_lookup This operation finds the *ReaderProxy* with GUID\_t a\_reader\_guid from the set StatefulWriter::matched readers. FIND proxy IN this.matched readers SUCH-THAT (proxy.remoteReaderGuid == a\_reader\_guid); return proxy; 8.4.7.5 RTPS ReaderProxy The RTPS ReaderProxy class represents the information an RTPS StatefulWriter maintains on each matched RTPS Reader. The attributes of the RTPS ReaderProxy are described in Table 8.61, Deleted: Table 8.61 Table 8.56 [DDSIRTP25-2 - Discriminating the reasons for a GAP] Table 8.61 - RTPS ReaderProxy Attributes Deleted: 6156 **RTPS ReaderProxy** attribute type meaning relation to DDS remoteReaderGuid GUID t Identifies the remote matched RTPS N/A Reader that is represented by the Configured by ReaderProxy. discoverv remoteGroupEntityId EntityId\_t Identifies the group to which the matched The EntityId of the Subscriber to which Reader belongs this DataReader belongs.

Deleted: 2.3

	Locator_t[*]		pinations) that can be	N/A Configured by		
			ages to the matched e list may be empty.	discovery		
multicastLocatorList	Locator_t[*]	used to send messa	ocators (transport, binations) that can be ages to the matched e list may be empty.	N/A Configured by discovery		
highestSentChangeSN	<u>SequenceNumb</u> er_t	The highest sequence of the hi	been sent to the	N/A Used to implement the behavior of the RTPS protocol.		
requestedChanges	SequenceNumb er_t[*]	A list of sequence changes that were matched RTPS <i>Re</i>		N/A Used to implement the behavior of the RTPS protocol.		
acknowledgedChanges	SequenceNumb er_t[*]		numbers representing been acknowledged IPS <b>Reader</b> .	<u>N/A</u> <u>Used to implement</u> <u>the behavior of the</u> <u>RTPS protocol.</u>		
expectsInlineQos	bool	*	the remote matched ects in-line QoS to be y data.		<b>Deleted:</b> changes_for_reader	
isActive	bool	Specifics whether				
e matching of an RTPS	<b>StatefulWriter</b> wit	responsive to the <b>J</b> th an RTPS <b>Reader</b>	means that the RTPS S			
e matching of an RTPS , <i>CacheChange</i> changes <i>aderProxy</i> . The matchin taWriter matches a DDS application that uses DI e virtual machine interac DSIRTP25-2 - Disc	StatefulWriter with in the writer's Hi ag is a consequence S DataReader by T DS. cts with the Reade criminating the Operations	responsive to the <b>J</b> th an RTPS <b>Reader</b> istoryCache to the m e of the match of the 'opic, has compatible <i>rProxy</i> using the op e reasons for a (	Writer. means that the RTPS Statched RTPS Reader re e corresponding DDS er e QoS, and is not being erations in <u>Table 8.62</u> , <u>GAP</u>	atefulWriter will send epresented by the ntities. That is, the DDS	Deleted: Table 8.62Table 8.57 Deleted: 6257	
e matching of an RTPS , <i>CacheChange</i> changes <i>aderProxy</i> . The matchin taWriter matches a DDS application that uses DI e virtual machine interact DSIRTP25-2 - Disc DI 8. <u>62</u> - ReaderProxy (	StatefulWriter with in the writer's Hing is a consequence DataReader by T DS. cts with the Reade criminating the Operations R	responsive to the <i>J</i> th an RTPS <i>Reader</i> <i>istoryCache</i> to the m e of the match of the 'opic, has compatible <i>rProxy</i> using the op <u>e reasons for a (</u> <u>teaderProxy operat</u>	Writer. means that the RTPS Si hatched RTPS Reader rate e corresponding DDS er e QoS, and is not being erations in Table 8.62, GAPI	atefulWriter will send epresented by the ntities. That is, the DDS explicitly ignored by		
e matching of an RTPS , <i>CacheChange</i> changes <i>aderProxy</i> . The matchin taWriter matches a DDS application that uses DI e virtual machine interac DSIRTP25-2 - Disc	StatefulWriter with in the writer's Hing is a consequence DataReader by T DS. cts with the Reade criminating the Operations R	responsive to the J th an RTPS Reader istoryCache to the m e of the match of the opic, has compatible rProxy using the op e reasons for a ( ReaderProxy operation parameter list	Writer. means that the RTPS Si hatched RTPS Reader re c corresponding DDS er e QoS, and is not being erations in Table 8.62, SAPI ions paran	atefulWriter will send epresented by the ntities. That is, the DDS		
e matching of an RTPS <i>J</i> <i>CacheChange</i> changes <i>aderProxy</i> . The matchin taWriter matches a DDS application that uses DD e virtual machine interact DSIRTP25-2 - Disc DSIRTP25-2 - Disc DIE 8.62, - ReaderProxy ( <i>operation name</i>	StatefulWriter with in the writer's Hing is a consequence 5 DataReader by T DS. cts with the Reade criminating the Operations	responsive to the J th an RTPS Reader istoryCache to the m e of the match of the opic, has compatible rrProxy using the op e reasons for a ( ceaderProxy operation parameter list	Writer. means that the RTPS Statched RTPS Reader re- e corresponding DDS er e QoS, and is not being erations in Table 8.62, GAPI ions paran ReaderProxy	atefulWriter will send epresented by the ntities. That is, the DDS explicitly ignored by		
e matching of an RTPS <i>J</i> <i>CacheChange</i> changes <i>aderProxy</i> . The matchin taWriter matches a DDS application that uses DD e virtual machine interact DSIRTP25-2 - Disc DSIRTP25-2 - Disc DIE 8.62, - ReaderProxy ( <i>operation name</i>	StatefulWriter with in the writer's Hing is a consequence 5 DataReader by T DS. cts with the Reade criminating the Operations R	responsive to the J th an RTPS Reader istoryCache to the m e of the match of the 'opic, has compatible rrProxy using the op e reasons for a ( teaderProxy operat parameter list value> values	Writer. means that the RTPS Si hatched RTPS Reader re- e corresponding DDS er e QoS, and is not being erations in Table 8.62, GAP] ions ReaderProxy Set of attribute va	atefulWriter will send epresented by the ntities. That is, the DDS explicitly ignored by		
e matching of an RTPS / CacheChange changes aderProxy. The matchin taWriter matches a DDS application that uses DI e virtual machine interact DSIRTP25-2 - Disc DSIRTP25-2 - Disc operation name new	StatefulWriter with in the writer's Hi ing is a consequence 5 DataReader by T DS. cts with the Reade criminating the Operations R //	responsive to the J th an RTPS Reader istoryCache to the m e of the match of the 'opic, has compatible rrProxy using the op e reasons for a ( teaderProxy operat parameter list value> values	Writer. means that the RTPS Statched RTPS Reader responding DDS ere e QoS, and is not being erations in Table 8.62, GAPI ions ReaderProxy Set of attribute va ReaderProxy.	atefulWriter will send epresented by the tities. That is, the DDS explicitly ignored by neter type	Deleted: 6257	
e matching of an RTPS / CacheChange changes aderProxy. The matchin taWriter matches a DDS application that uses DI e virtual machine interact DSIRTP25-2 - Disc DSIRTP25-2 - Disc operation name new	StatefulWriter wite in the writer's Hing is a consequence 5 DataReader by T DS. cts with the Reade criminating the Operations R // // // // // // // // // // // // /	responsive to the J th an RTPS Reader istoryCache to the m e of the match of the opic, has compatible rProxy using the op e reasons for a ( caderProxy operat parameter list ralue> values ralue> ed_seq_num	Writer. means that the RTPS Statched RTPS Reader re- e corresponding DDS er e QOS, and is not being erations in Table 8.62, GAPI ions ReaderProxy Set of attribute va ReaderProxy. void	<i>atefulWriter</i> will send epresented by the ntities. That is, the DDS explicitly ignored by <i>explicitly ignored by</i> <i>neter type</i> lues required by the t		

DDSI-RTPS version 2.5,

82

I

unsent_changes	<return value=""></return>	boolean,		Deleted: C
requested_changes	<return value=""></return>	SequenceNumber_t[*]	(	Deleted: C
requested changes set	<return value=""></return>	void	, A	Deleted: C
requested_enanges_set				Deleted: t
	req_seq_num_set	SequenceNumber_t[*]	. /	RTPS::Wr FOR EACH
unacked_changes	<return value=""></return>	boolean		(this.ch
			1.1	TH ( DDC

#### 8.4.7.5.1 new

This operation creates a new RTPS ReaderProxy. The newly-created reader proxy 'this' is initialized as follows:

## [DDSIRTP25-2 - Discriminating the reasons for a GAP]

this.attributes := <as specified in the constructor>; this.requested changes := <empty>; this.acknowledged changes := <empty>; this.highest sent seq num := 0;

#### 8.4.7.5.2 acked changes set

### [DDSIRTP25-2 - Discriminating the reasons for a GAP]

This operation modifies the 'acknowledged changes' attribute to include all changes with sequence number smaller than or equal to the value 'committed\_seq\_num'

- FOR EACH seq num <= committed seq num DC
  - ADD seq num TO this.acknowledged changes

### 8.4.7.5.3 \_next\_requested\_change

### [DDSIRTP25-2 - Discriminating the reasons for a GAP]

This operation returns the Jowest sequence number in the 'requested changes' attribute. This represents the nex repair change that should be sent to the RTPS Reader represented by the ReaderProxy in response to a previou AckNack message (see <u>8.3.8.1</u>) from the *Reader*.

return MIN( this.requested\_changes(),);

#### 8.4.7.5.4 next\_unsent\_change

#### [DDSIRTP25-2 - Discriminating the reasons for a GAP]

This operation returns the lowest sequence number of all the changes in the Writer HistoryCache that have a sequence number greater than the ReaderProxy 'highest\_sent\_seq\_num'., This represents the next change that should be sent to the RTPS *Reader* represented by the *ReaderProxy*.

#### unsent changes :=

{ changes SUCH-THAT change.sequenceNumber > this.higuest sent seq num

IF unsent\_changes == <empty> return SEQUENCE\_NUMBER\_INVALID ELSE return MIN { unsent changes.sequenceNumber }

#### 8.4.7.5.5 requested\_changes

[DDSIRTP25-2 - Discriminating the reasons for a GAP]

This operation returns the list of sequence numbers for changes that were requested by the RTPS Reader represented by the *ReaderProxy* using an ACKNACK Message. return this.requested changes

DDSI-RTPS version 2.5

8β

### ChangeForReader[\*] ChangeForReader

Beletet
Deleted: ChangeForReader[*]
Deleted: this.changes_for_reader := RTPS::Writer.writer_cache.changes; ¶ FOR_EACH change IN (this.changes for_reader) DO {¶ IF ( DDS_FILTER(this, change) ) THEN change.is_relevant := FALSE; ¶ ELSE change.is_relevant := TRUE;¶ IF ( RTPS::Writer.pushMode == true) THEN change.status := UNSENT; ¶ ELSE change.status := UNACKNOWLEDGED;¶ }¶ The above logic indicates that the newly-created <i>ReaderProxy</i> initializes its set of 'changes_for_reader' to contain all the CacheChanges in the Writer's HistoryCache.¶ The change is marked as 'irrelevant' if the application of any of the DDS-DataReader filters indicates the change is not relevant to that particular reader. The DDS specification indicates that a DataReader may provide a time-based filter as well as a content-based filter. These filters should be applied in a manner consistent with the DDS specification to select any changes that are irrelevant to the DataReader.¶ The status is set depending on the value of the RTPS <i>Writer</i> attribute ' <i>pushMode</i> .'
Deleted: changes
Deleted: ChangeForReader
Deleted: status
<b>Deleted:</b> of a set of changes for the reader represented by <i>ReaderProxy</i> 'the_reader_proxy.' The set of
Deleted: have their status changed to ACKNOWLEDGED

Deleted: FOR EACH change in [3] Deleted: <#> SUCH-THAT [4] Deleted: ChangeForReader for the ReaderProxy that has Deleted: among the changes with status 'REQUESTED.' Deleted: packet Deleted: 8.3.8.18.3.7.1 Deleted: next\_seq\_num := MIN .. [6] Formatted . [7] Deleted: change IN Deleted: Deleted: 1 ... [8] Deleted: CacheChange for the ReaderProxy that has the

Deleted: among

Deleted: 2.3

Deleted: with status 'UNSENT.'

Deleted: return change IN

Deleted: <#>next\_seq\_num := MIN {

Deleted: This operation returns the subset of changes. fp10]

... [9]

. [11]

#### 8.4.7.5.6 requested\_changes\_set

### [DDSIRTP25-2 - Discriminating the reasons for a GAP]

This operation modifies the 'requested changes' attribute to include the set of changes with sequence numbers.

<u>that appear in the parameter</u> 'req\_seq\_num\_set',

<u>FOR EACH seq num IN req seq num set DO</u>

Deleted: have their status changed to REOUESTED

ADD seq num TO this.requested changes; END

۷.....

### 8.4.7.5.7 unsent\_changes

### [DDSIRTP25-2 - Discriminating the reasons for a GAP]

This operation returns 'true' if there are changes in the writer's *HistoryCache* that have not been sent yet to this *ReaderProxy*, otherwise it returns FALSE.

return ( this.next unsent change() != SEQUENCE NUMBER INVALID )

#### 8.4.7.5.8 unacked\_changes

### [DDSIRTP25-2 - Discriminating the reasons for a GAP]

This operation returns <u>true' if there are changes in the writer's *HistoryCache* that have not been acknowledged yet by the RTPS *Reader* represented by the *ReaderProxy*.</u>

highest available seq num := WAX { change.sequenceNumber } highest acked seq num := MAX { this.acknowledged changes }

return ( highest available seq num > highest acked seq num )

### 8.4.8 RTPS StatelessWriter Behavior

#### 8.4.8.1 Best-Effort StatelessWriter Behavior

The behavior of the Best-Effort RTPS *StatelessWriter* with respect to each *ReaderLocator* is described in Figure 8.17,

the RTPS <i>Reader</i> represented by <i>ReaderProxy</i> 'this.' The							
Deleted: have their status changed to REQUESTED							
Deleted: FOR EACH seq_num IN req_seq_num_set DO¶ FIND change_for_reader IN this.changes_for_reader¶ SUCH-THAT							

(change\_for\_reader.sequenceNumber==seq\_ num) change\_for\_reader.status := REQUESTED;1

Deleted: <#>This operation returns the subset of changes for the *ReaderProxy* the have status 'UNSENT.' This represents the set of changes that have not been sent to the RTPS *Reader* represented by the *ReaderProxy*.¶ return change IN this.changes for reader SUCH-THAT (change.status == UNSENT);¶

### Deleted: the

**Deleted:** subset of changes for the *ReaderProxy* that have status 'UNACKNOWLEDGED.' This represents the set of changes ...

Deleted: return

### Deleted: IN this.changes\_for\_reader (

Deleted: SUCH-THAT

(change.status == UNACKNOWLEDGED); Deleted: <#>RTPS ChangeForReader [ The RTPS ChangeForReader is an association class that maintains information of a CacheChange in the RTPS Writer HistoryCache as it pertains to the RTPS Reader represented by the ReaderProxy. The attributes of the RTPS ChangeForReader are described in Table 8.58. Table 8.58 - RTPS ChangeForReader Attributes RTPS ReaderProxy .... [12]

Deleted: Figure 8.17Figure 8.16

Deleted: 2.3

84

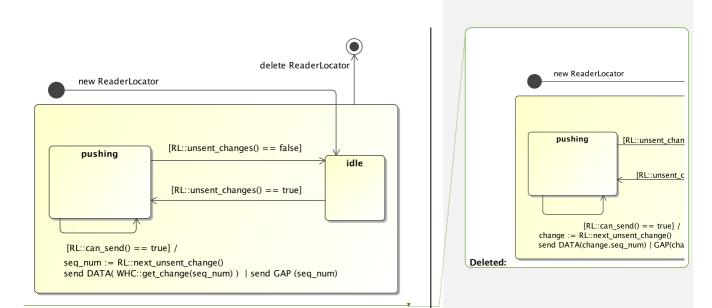


Figure 8.17,- Behavior of the Best-Effort StatelessWriter with respect to each ReaderLocator

The state-machine transitions are listed in Table 8.63,

### [DDSIRTP25-2 - Discriminating the reasons for a GAP]

 Table 8.63 - Transitions for Best-effort StatelessWriter behavior with respect to each ReaderLocator
 Deleted: 6359

Transition	state	event	next state	
T1	initial	RTPS Writer is configured with a ReaderLocator	idle	
T2	idle	GuardCondition:	pushing	
		RL::unsent_changes() == true		 Deleted: !=
T3	pushing	GuardCondition:	idle	 Deleted: <empty></empty>
		RL::unsent_changes() == <u>false</u>		 Deleted: <empty></empty>
T4	pushing	GuardCondition:	pushing	
		RL::can_send() == true		
T5	any state	RTPS Writer is configured to no longer have the ReaderLocator	final	

#### 8.4.8.1.1 Transition T1

This transition is triggered by the configuration of an RTPS Best-Effort *StatelessWriter* 'the\_rtps\_writer' with an RTPS *ReaderLocator*. This configuration is done by the Discovery protocol (8.5) as a consequence of the discovery of a DDS DataReader that matches the DDS DataWriter that is related to 'the\_rtps\_writer.'

The discovery protocol supplies the values for the *ReaderLocator* constructor parameters. The transition performs the following logical actions in the virtual machine:

a\_locator := new ReaderLocator( locator, expectsInlineQos); the\_rtps\_writer.reader\_locator\_add( a\_locator );

DDSI-RTPS version 2.5,

Deleted: 2.3

**Deleted:** 1716

Deleted: Table 8.63Table 8.59

85 /

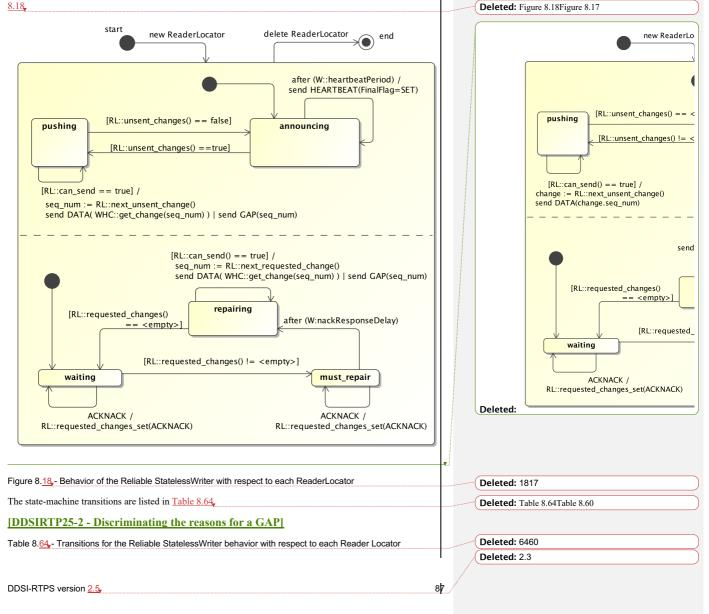
8.4.8.1.2 Transition T2	
[DDSIRTP25-2 - Discriminating the reasons for a GAP]	
This transition is triggered by the guard condition [RL::unsent_changes() = true] indicating that there are some	Deleted: !
changes in the RTPS <i>Writer HistoryCache</i> that have not been sent to the RTPS <i>ReaderLocator</i> .	Deleted: <empty></empty>
The transition performs no logical actions in the virtual machine.	
8.4.8.1.3 Transition T3	
This transition is triggered by the guard condition [RL::unsent_changes() == <u>false</u> ] indicating that all changes in the RTPS <i>Writer HistoryCache</i> have been sent to the RTPS <i>ReaderLocator</i> . Note that this does not indicate that the changes have been received, only that an attempt was made to send them.	Deleted: <empty></empty>
The transition performs no logical actions in the virtual machine.	
8.4.8.1.4 Transition T4	
This transition is triggered by the guard condition [RL::can_send() == true] indicating that the RTPS <i>Writer</i> 'the_writer' has the resources needed to send a change to the RTPS <i>ReaderLocator</i> 'the_reader_locator.'	
[DDSIRTP25-2 - Discriminating the reasons for a GAP]	
The transition performs the following logical actions in the virtual machine:	
<pre>a_change_seq_num := the_reader_locator.next_unsent_change(); IF ( a change seq num &gt; the reader locator.higuest sent seq num +1 ) { GAP = new GAP(the reader locator.higuest sent seq num + 1,</pre>	
<u>)</u>	
<pre>a change := the writer.writer cache.get change(a change seq num); DATA = new DATA(a_change); IF (the_reader_locator.expectsInlineQos) {    DATA.inlineQos := the_writer.related_dds_writer.qos;    DATA.inlineQos += a_change.inlineQos; }</pre>	Deleted: IF a_change IN the_writer.writer_cache.changes {¶
DATA.readerId := ENTITYID_UNKNOWN; sendto the reader locator.locator, DATA;	Deleted: 1
the reader locator.higuest sent seq num := a change seq num; The next unsent change 'a change' present in the Writer Cache may not not have a sequence number that matches the ReaderLocator (higuest sent seq num + 1). This may happen when a CacheChanges is removed from the Writer cache. For example, when using HISTORY QoS set to KEEP_LAST with depth == 1, a new change will cause the DDS DataWriter to remove the previous change from the HistoryCache. In this case a GAP message is sent to indicate a range of sequence numbers not available to the Reader.	Deleted: }¶ ELSE {¶ GAP = new GAP(a_change.sequenceNumber);¶ GAP.readerId := ENTITYID_UNKNOWN;¶ sendto the_reader_locator.locator, GAP;¶ }
Since the GAP messages represent <i>CacheChanges</i> that are not present in the Writer cache, these changes do not appear counted in the GAP message <i>filteredCount</i> .	
After the transition, the following post-conditions hold: the reader locator.higuest sent seq num == a change seq num,	<b>Deleted:</b> ( a_change BELONGS-TO
8.4.8.1.5 Transition T5	<pre>the_reader_locator.unsent_changes() ) == FALSE</pre>
This transition is triggered by the configuration of an RTPS <i>Writer</i> 'the_rtps_writer' to no longer send to the RTPS <i>ReaderLocator</i> 'the_reader_locator.' This configuration is done by the Discovery protocol (8.5) as a	
	Deleted: 2.3
86 DDSI-RTPS version 2.5	

consequence of breaking a pre-existing match of a DDS DataReader with the DDS DataWriter related to 'the\_rtps\_writer.'

The transition performs the following logical actions in the virtual machine: the\_rtps\_writer.reader\_locator\_remove(the\_reader\_locator); delete the\_reader\_locator;

#### 8.4.8.2 Reliable StatelessWriter Behavior

The behavior of the reliable RTPS *StatelessWriter* with respect to each *ReaderLocator* is described in <u>Figure</u> 8.18,



Transition	state	event	next state		
T1	initial	RTPS Writer is configured with a ReaderLocator	announcing		
T2	announcing	GuardCondition:	pushing		
		RL::unsent_changes() = true			Deleted: !=
Т3	pushing	GuardCondition:	announcing		Deleted: <empty></empty>
		RL::unsent_changes() == <u>false</u>			Deleted: <empty></empty>
T4	pushing	GuardCondition:	pushing		
		RL::can_send() == true			
T5	announcing	after(W::heartbeatPeriod)	announcing		
T6	waiting	ACKNACK message is received	waiting	-	
T7	waiting	GuardCondition:	must_repair		
		RL::requested_changes() != <empty></empty>			
T8	must_repair	ACKNACK message is received	must_repair		
Т9	must_repair	after(W::nackResponseDelay)	repairing		
T10	repairing	GuardCondition:	repairing		
		RL::can_send() == true			
T11	repairing	GuardCondition:	waiting		
		RL::requested_changes() == <empty></empty>			
T12	any state	RTPS Writer is configured to no longer have the	final		
		ReaderLocator			

### 8.4.8.2.1 Transition T1

This transition is triggered by the configuration of an RTPS Reliable *StatelessWriter* 'the\_rtps\_writer' with an RTPS *ReaderLocator*. This configuration is done by the Discovery protocol (8.5, 'Discovery Module') as a consequence of the discovery of a DDS DataReader that matches the DDS DataWriter that is related to 'the\_rtps\_writer.'

The discovery protocol supplies the values for the *ReaderLocator* constructor parameters. The transition performs the following logical actions in the virtual machine:

```
a_locator := new ReaderLocator( locator, expectsInlineQos);
the_rtps_writer.reader_locator_add( a_locator );
```

```
8.4.8.2.2 Transition T2
```

DDSIRTP25-2	- Discriminating	the reasons for	r a GAPl

This transition is triggered by the guard condition [RL::unsent\_changes() = true] indicating that there are some changes in the RTPS *Writer HistoryCache* that have not been sent to the *ReaderLocator*. The transition performs no logical actions in the virtual machine.

#### 8.4.8.2.3 Transition T3

## [DDSIRTP25-2 - Discriminating the reasons for a GAP]

This transition is triggered by the guard condition [RL::unsent\_changes = <u>false</u>] indicating that all changes in the RTPS *Writer HistoryCache* have been sent to the *ReaderLocator*. Note that this does not indicate that the changes have been received, only that there has been an attempt made to send them. The transition performs no logical actions in the virtual machine.

Deleted: !=

Deleted: <empty>

Deleted: <empty>

Deleted: 2.3

88

### 8.4.8.2.4 Transition T4

This transition is triggered by the guard condition [RL::can\_send() == true] indicating that the RTPS *Writer* 'the\_writer' has the resources needed to send a change to the RTPS *ReaderLocator* 'the\_reader\_locator.'

## [DDSIRTP25-2 - Discriminating the reasons for a GAP]

The transition performs the following logical actions in the virtual machine:	
<pre>a_change seq num := the_reader_locator.next_unsent_change();</pre>	
IF ( a change seq num > the reader locator.higuest sent seq num +1 ) $\{$	
GAP = new GAP(the reader locator.higuest sent seq num + 1,	
a_change_seq_num - 1);	
GAP.readerId := ENTITYID UNKNOWN;	
<pre>GAP.filteredCount := 0; sendto the reader locator.locator, GAP;</pre>	
<u>}</u>	
a change in the uniter uniter scale set change (a change see num).	
a change := the writer.writer cache.get change(a change seq num);	
DATA = new DATA(a_change);	
<pre>IF (the_reader_locator.expectsInlineQos) {     DATA.inlineQos :=</pre>	
the writer.related dds writer.qos;	
}	
DATA.readerId := ENTITYID_UNKNOWN;	
sendto the_reader_locator.locator, DATA;	
the reader locator.higuest sent seq num := a change seq num;	
The next uncent change 'a change' magent in the Writer Ceche may not not have a sequence number that	
The next unsent change 'a change' present in the Writer Cache may not not have a sequence number that	
matches the ReaderLocator ( <i>higuest seq_num + 1</i> ). This may happen when a <i>CacheChanges</i> is removed from	
the Writer cache. For example, when using HISTORY QoS set to KEEP LAST with depth == 1, a new change	
will cause the DDS DataWriter to remove the previous change from the <i>HistoryCache</i> . In this case a GAP	
message is sent to indicate a range of sequence numbers not available to the Reader.	
Since the GAP messages represent CacheChanges that are not present in the Writer cache, these changes do not	
appear counted in the GAP message <i>filteredCount</i> .	
After the transition the following post-conditions hold:	
the reader locator.higuest sent seq num == a change seq num	
8.4.8.2.5 Jransition T5	
	Deleted: <#>( a_change BELONGS-TO the reader locator.unsent changes() ) ==
This transition is triggered by the firing of a periodic timer configured to fire each W::heartbeatPeriod.	FALSE
The transition performs the following logical actions in the virtual machine for the <i>Writer</i> 'the_rtps_writer' and	
ReaderLocator 'the_reader_locator.'	
<pre>seq_num_min := the_rtps_writer.writer_cache.get_seq_num_min();</pre>	
<pre>seq_num_max := the_rtps_writer.writer_cache.get_seq_num_max();</pre>	
HEARTBEAT := new HEARTBEAT(the_rtps_writer.writerGuid, seq_num_min,	
<pre>seq_num_max);</pre>	
HEARTBEAT.FinalFlag := SET;	
HEARTBEAT.readerId := ENTITYID_UNKNOWN; sendto the reader locator, HEARTBEAT;	
Sendto the reader rotator, maniferi,	
8.4.8.2.6 Transition T6	
This transition is triggered by the reception of an ACKNACK message destined to the RTPS StatelessWriter	
'the rtps writer' originating from some RTPS <i>Reader</i> .	
The transition performs the following logical actions in the virtual machine:	

DDSI-RTPS version 2.5

Deleted: 2.3

Note that the processing of this message uses the reply locators in the RTPS *Receiver*. This is the only source of information for the StatelessWriter to determine where to send the reply to. Proper functioning of the protocol requires that the RTPS *Reader* inserts an **InfoReply** Submessage ahead of the **AckNack** such that these fields are properly set.

#### 8.4.8.2.7 Transition T7

This transition is triggered by the guard condition [RL::requested\_changes() != < empty>] indicating that there are changes that have been requested by some RTPS *Reader* reachable at the RTPS *ReaderLocator*. The transition performs no logical actions in the virtual machine.

#### 8.4.8.2.8 Transition T8

This transition is triggered by the reception of an ACKNACK message destined to the RTPS *StatelessWriter* 'the\_rtps\_writer' originating from some RTPS *Reader*. The transition performs the same logical actions performed by Transition T6 (8.4.8.2.6).

#### 8.4.8.2.9 Transition T9

This transition is triggered by the firing of a timer indicating that the duration of W::nackResponseDelay has elapsed since the state **must\_repair** was entered. The transition performs no logical actions in the virtual machine.

#### 8.4.8.2.10 Transition T10

### [DDSIRTP25-2 - Discriminating the reasons for a GAP]

This transition is triggered by the guard condition [RL::can\_send() == true] indicating that the RTPS *Writer* 'the\_writer' has the resources needed to send a change to the RTPS *ReaderLocator* 'the\_reader\_locator.' The transition performs the following logical actions in the virtual machine.

```
a_change_seq_num := the_reader_locator.next_requested_change();
    a_change := the_writer.writer_cache.get_change(a_change_seq_num );
    IF ( a_change != <nil> ) {
    DATA = new DATA(a change);
                                                                                                      Deleted: IN
                                                                                                      the writer.writer cache.changes.
         IF (the reader locator.expectsInlineQos) {
            DATA.inlineQos := the writer.related dds writer.qos;
            DATA.inlineQos += a change.inlineQos;
         DATA.readerId := ENTITYID_UNKNOWN;
         sendto the_reader_locator.locator, DATA;
    ELSE {
        GAP = new GAP(a change.sequenceNumber);
        GAP.readerId := ENTITYID UNKNOWN;
        GAP.filteredCount := 0;
sendto the reader locator.locator, GAP;
     }
After the transition the following post-conditions hold:
     ( a_change_seq_num_BELONGS-TO the_reader_locator.requested_changes() ) == FALSE
```

Note that it is possible that the requested change had already been removed from the *HistoryCache* by the DDS *DataWriter*. In that case, the *StatelessWriter* sends a GAP Message. The GAP message does not count the change in its message *filteredCount* because it corresponds to a change not present in the *HistoryCache*.

Deleted: 2.3

90

#### 8.4.8.2.11 Transition T11

This transition is triggered by the guard condition [RL::requested\_changes() == <empty>] indicating that there are no further changes requested by an RTPS *Reader* reachable at the RTPS *ReaderLocator*. The transition performs no logical actions in the virtual machine.

#### 8.4.8.2.12 Transition T12

This transition is triggered by the configuration of an RTPS *Writer* 'the\_rtps\_writer' to no longer send to the RTPS *ReaderLocator* 'the\_reader\_locator.' This configuration is done by the Discovery protocol (8.5) as a consequence of breaking a pre-existing match of a DDS DataReader with the DDS DataWriter related to 'the rtps writer.'

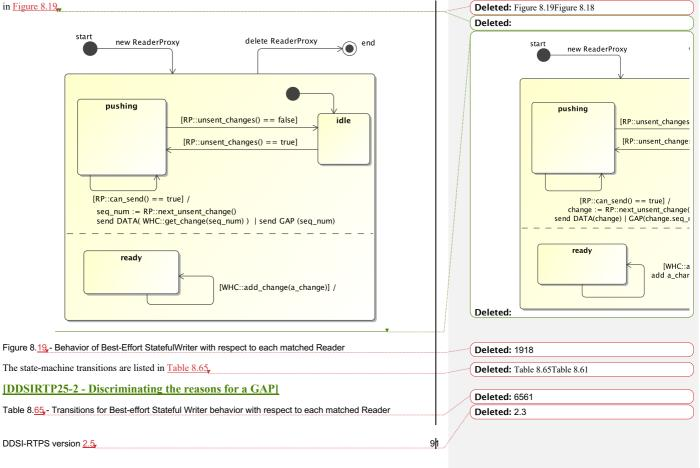
The transition performs the following logical actions in the virtual machine:

the\_rtps\_writer.reader\_locator\_remove(the\_reader\_locator);
delete the\_reader\_locator;

### 8.4.9 RTPS StatefulWriter Behavior

### 8.4.9.1 Best-Effort StatefulWriter Behavior

The behavior of the Best-Effort RTPS *StatefulWriter* with respect to each matched RTPS *Reader* is described in Figure 8.19,



Transition	state	event	next state	
T1	initial	RTPS Writer is configured with a matched RTPS Reader	idle	
T2	idle	GuardCondition:	pushing	
		RP::unsent_changes() = true		Deleted: !
Т3	pushing	GuardCondition:	idle	Deleted: <empty></empty>
		RP::unsent_changes() == <u>false</u>		Deleted: <empty></empty>
T4	pushing	GuardCondition:	pushing	
		RP::can_send() == true		
T5	ready	A new change was added to the RTPS Writer's HistoryCache.	ready	
Т6	any state	RTPS Writer is configured to no longer be matched with the RTPS Reader	final	
a_reader	_proxy :=	<pre>n the virtual machine: new ReaderProxy( remoteReaderGuid,</pre>		
DSIRTP25	5-2 - Discri	minating the reasons for a GAP		
e ReaderProx	cy'a_reader 1	proxy' is initialized as discussed in 8.4.7.5.		<b>Deleted:</b> This includes initializing the set of unsent
				changes and applying DDS_FILTER to each of the change
4.9.1.2 Trans	5-2 - Discri	minating the reasons for a GAP		
DSIRTP25		minating the reasons for a GAP] the guard condition [RP::unsent_changes() = true] indicating that	there are some	Deleted: !
DSIRTP25	s triggered by			Deleted: ! Deleted: <empty></empty>
DSIRTP25 is transition is anges in the F <i>caderProxy</i> . ote that for a B	s triggered by RTPS <i>Writer</i> Best-Effort <i>Wi</i>	the guard condition [RP::unsent_changes() = true] indicating that	ented by the	
DSIRTP25 is transition is anges in the F paderProxy. bute that for a B priter always pu	s triggered by RTPS <i>Writer</i> Best-Effort <i>Wi</i> ushes out data	the guard condition [RP::unsent_changes() <b>true</b> ] indicating that <i>HistoryCache</i> that have not been sent to the RTPS <i>Reader</i> represent <i>riter</i> , W::pushMode == true, as there are no acknowledgements. The	ented by the	
DSIRTP25 tis transition is anges in the F <i>paderProxy</i> . Due that for a B <i>riter</i> always pr	s triggered by RTPS <i>Writer</i> Best-Effort <i>Wr</i> ushes out data erforms no log	the guard condition [RP::unsent_changes() = true] indicating that HistoryCache that have not been sent to the RTPS Reader represent titer, W::pushMode == true, as there are no acknowledgements. The as it becomes available.	ented by the	
DSIRTP25 iis transition is anges in the F <i>eaderProxy</i> . Dote that for a B <i>riter</i> always pu he transition pe 4.9.1.3 Trans	s triggered by RTPS <i>Writer</i> Best-Effort <i>Wi</i> ushes out data erforms no log sition T3	the guard condition [RP::unsent_changes() = true] indicating that HistoryCache that have not been sent to the RTPS Reader represent titer, W::pushMode == true, as there are no acknowledgements. The as it becomes available.	ented by the	
DSIRTP25 is transition is anges in the F aderProxy. ote that for a B riter always pro- e transition pe 4.9.1.3 Trans DSIRTP25 is transition is e RTPS Writer s does not ind	s triggered by RTPS <i>Writer</i> Best-Effort <i>Wr</i> ushes out data erforms no log sition T3 5-2 - Discri s triggered by r HistoryCach	the guard condition [RP::unsent_changes() = true] indicating that HistoryCache that have not been sent to the RTPS Reader represent titer, W::pushMode == true, as there are no acknowledgements. The as it becomes available. gical actions in the virtual machine.	ented by the erefore, the all changes in <i>oxy</i> . Note that	
DSIRTP25 is transition is anges in the F aderProxy. the that for a B riter always pri- e transition pro- section of the section DSIRTP25 is transition is e RTPS Writer s does not ind em.	s triggered by RTPS <i>Writer</i> Best-Effort <i>Wr</i> ushes out data erforms no log <b>sition T3</b> 5-2 - Discri s triggered by <i>r HistoryCach</i> icate that the	the guard condition [RP::unsent_changes() <b>rule</b> ] indicating that <i>HistoryCache</i> that have not been sent to the RTPS <i>Reader</i> represent <i>iter</i> , W::pushMode == true, as there are no acknowledgements. The as it becomes available. gical actions in the virtual machine. <b>minating the reasons for a GAP</b> ] the guard condition [RP::unsent_changes() == <u>false</u> ] indicating that the have been sent to the RTPS <i>Reader</i> represented by the <i>ReaderPr</i>	ented by the erefore, the all changes in <i>oxy</i> . Note that	Deleted: <empty></empty>
DSIRTP25 is transition is anges in the F aderProxy. obte that for a B riter always pu he transition po 4.9.1.3 Trans DSIRTP25 his transition is a RTPS Writer s does not ind em.	s triggered by RTPS <i>Writer</i> Best-Effort <i>Wr</i> ushes out data erforms no log <b>sition T3</b> 5-2 - Discri s triggered by <i>r HistoryCach</i> icate that the	the guard condition [RP::unsent_changes() <b>true</b> ] indicating that <i>HistoryCache</i> that have not been sent to the RTPS <i>Reader</i> represen- <i>iter</i> , W::pushMode == true, as there are no acknowledgements. The the as it becomes available. gical actions in the virtual machine. <b>minating the reasons for a GAP</b> ] the guard condition [RP::unsent_changes() == <u>false</u> ] indicating that <i>he</i> have been sent to the RTPS <i>Reader</i> represented by the <i>ReaderPr</i> changes have been received, only that there has been an attempt ma	ented by the erefore, the all changes in <i>oxy</i> . Note that	Deleted: <empty></empty>
DSIRTP25 is transition is anges in the F aderProxy. the that for a B riter always pri- e transition pro- section of the section DSIRTP25 is transition is e RTPS Writer s does not ind em.	s triggered by RTPS <i>Writer</i> Best-Effort <i>Wr</i> ushes out data erforms no log <b>sition T3</b> 5-2 - Discri s triggered by <i>r HistoryCach</i> icate that the	the guard condition [RP::unsent_changes() <b>true</b> ] indicating that <i>HistoryCache</i> that have not been sent to the RTPS <i>Reader</i> represen- <i>iter</i> , W::pushMode == true, as there are no acknowledgements. The the as it becomes available. gical actions in the virtual machine. <b>minating the reasons for a GAP</b> ] the guard condition [RP::unsent_changes() == <u>false</u> ] indicating that <i>he</i> have been sent to the RTPS <i>Reader</i> represented by the <i>ReaderPr</i> changes have been received, only that there has been an attempt ma	ented by the erefore, the all changes in <i>oxy</i> . Note that	Deleted: <empty></empty>

92

I

1



This transition is triggered by the guard condition [RP::can\_send() == true] indicating that the RTPS *Writer* 'the\_rtps\_writer' has the resources needed to send a change to the RTPS *Reader* represented by the *ReaderProxy* 'the\_reader\_proxy.'

### [DDSIRTP25-2 - Discriminating the reasons for a GAP]

The transition performs the following logical actions in the virtual machine: a\_change\_seq\_num := the\_reader\_proxy.next unsent change();

GAP.readerId := ENTITYID UNKNOWN; send GAP; Deleted: a change := the writer.writer cache.get change(a change seq num ); Formatted: Right: 0", Space Before: 0.85 pt, Line if ( DDS FILTER(the reader proxy, a change) )
DATA = new DATA(a\_change); spacing: single Deleted: a change.status := UNDERWAY; ¶ IF (the\_reader\_proxy.expectsInlineQos) { DATA.inlineQos := the\_rtps\_writer.related\_dds\_writer.qos; DATA.inlineQos += a\_change.inlineQos; Deleted: .is relevant DATA.readerId := ENTITYID UNKNOWN; send DATA; else { GAP = new GAP(a\_change.sequenceNumber); GAP.readerId := ENTITYID\_UNKNOWN; GAP.filteredCount := 1; send GAP; Deleted: S the reader proxy.higuest sent seq num := a change seq num;

The next unsent change 'a change' present in the Writer Cache may not not have a sequence number that matches the ReaderProxy (*higuest sent seq num* + 1). This may happen when a **CacheChanges** is removed from the Writer cache. For example, when using HISTORY QoS set to KEEP\_LAST with depth = 1 and a new change for the same instance (key) replaces the previous one from the **HistoryCache**. In this case a GAP message is sent to indicate a range of sequence numbers not available to the Reader. This GAP represents **CacheChanges** that are not present in the Writer cache. Therefore, these changes **do not** appear counted in the GAP message *filteredCount*.

The next unsent change 'a\_change' present in the Writer Cache may not pass a DDS\_FILTER that indicates that the change is not relevant to thet Reader. This may happen, for example, of the Reader specified a Content Filter. In this case a GAP is sent. However, this GAP represents *CacheChanges* that are present in the Writer cache but are not sent due to not being relevant. These changes do appear counted in the GAP message *filteredCount*.

The above logic is not meant to imply that each DATA Submessage is sent in a separate RTPS Message. Rather multiple Submessages can be combined into a single RTPS message.

After the transition, the following post-conditions hold:

the reader proxy.higuest sent seq num == a change seq num

Deleted: 2.3

DDSI-RTPS version 2.5,

9B

<b>8.4.9.1.5 Transition T5</b> This transition is triggered by the addition of a new <i>CacheChange</i> 'a change' to the <i>HistoryCache</i> of the RTPS	 <pre>Deleted: &lt;#&gt;( a_change BELONGS-TO the_reader_proxy.unsent_changes() ) == FALSE</pre>
Writer 'the_rtps_writer' by the corresponding DDS DataWriter, [DDSIRTP25-2 - Discriminating the reasons for a GAP]	 <b>Deleted:</b> Whether the change is relevant to the RTPS <i>Reader</i> represented by the <i>ReaderProxy</i> 'the_reader_proxy' is determined by the DDS FILTER
The transition performs the following logical actions in the virtual machine: ADD a_change TO the rtps writer writer cache:	 Deleted: reader proxy
After the transition the following post-condition holds: FOREACH proxy IN the rtps writer.matched readers	 Deleted: changes_for_reader
proxy.unsent_changes() == true).	Formatted: Indent: Left: 0.32", First line: 0", Space Before: 2.3 pt
This transition is triggered by the configuration of an RTPS <i>Writer</i> 'the_rtps_writer' to no longer be matched with the RTPS <i>Reader</i> represented by the <i>ReaderProxy</i> 'the_reader_proxy'. This configuration is done by the Discovery protocol (8.5) as a consequence of breaking a pre-existing match of a DDS DataReader with the DDS DataWriter related to 'the_rtps_writer.' The transition performs the following logical actions in the virtual machine:	Formatted: Font: Times New Roman, 12 pt Deleted: <#>IF (DDS_FILTER(the_reader_proxy, change)) THEN change.is_relevant := FALSE; ELSE change.is_relevant := TRUE;¶ ¶ IF (the_rtps_writer.pushMode == true) THEN change.status := UNSENT;¶ ELSE change.status := UNACKNOWLEDGED;
delete the_reader_proxy; 8.4.9.2 Reliable StatefulWriter Behavior	
The behavior of the Reliable RTPS <i>StatefulWriter</i> with respect to each matched RTPS <i>Reader</i> is described in Figure 8.20,	 <b>Deleted:</b> Figure 8.20Figure 8.19

Deleted: 2.3

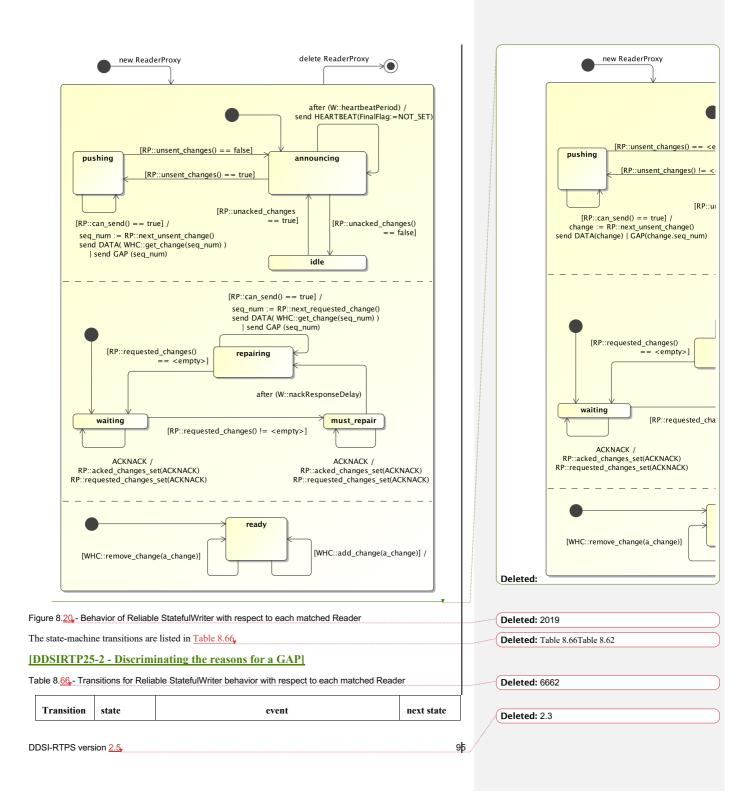
DDSI-RTPS version 2.5,

94

I

[DDSIRTP25-2 - Discriminating the reasons for a GAP]

I



T1	initial	RTPS Writer is configured with a matched RTPS Reader	announcing
72	announcing	GuardCondition:	pushing
		RP::unsent_changes() = true	
Т3	pushing	GuardCondition:	announcing
		$RP::unsent\_changes() == \underline{false}$	
T4	pushing	GuardCondition:	pushing
		RP::can_send() == true	
Т5	announcing	GuardCondition:	idle
		RP::unacked_changes() == <u>false</u>	
Т6	idle	GuardCondition:	announcing
		RP::unacked_changes() = true	
T7	announcing	after(W::heartbeatPeriod)	announcing
T8	waiting	ACKNACK message is received	waiting
Т9	waiting	GuardCondition:	must_repair
		RP::requested_changes() != <empty></empty>	
T10	must_repair	ACKNACK message is received	must_repair
T11	must_repair	after(W::nackResponseDelay)	repairing
T12	repairing	GuardCondition:	repairing
		RP::can_send() == true	
T13	repairing	GuardCondition:	waiting
		RP::requested_changes() == <empty></empty>	
T14	ready	A new change was added to the RTPS Writer's HistoryCache.	ready
T15	ready	A change was removed from the RTPS Writer's HistoryCache.	ready
T16	any state	RTPS Writer is configured to no longer be matched with the RTPS Reader	final

### 8.4.9.2.1 Transition T1

This transition is triggered by the configuration of an RTPS Reliable *StatefulWriter* 'the\_rtps\_writer' with a matching RTPS *Reader*. This configuration is done by the Discovery protocol (8.5) as a consequence of the discovery of a DDS DataReader that matches the DDS DataWriter that is related to 'the\_rtps\_writer.'

The discovery protocol supplies the values for the *ReaderProxy* constructor parameters. The transition performs the following logical actions in the virtual machine:

the\_rtps\_writer.matched\_reader\_add(a\_reader\_proxy);

The *ReaderProxy* 'a\_reader\_proxy' is initialized as discussed in 8.4.7.5. This includes initializing the set of unsent changes and applying a filter to each of the changes.

Deleted: 2.3

96

I

#### 8.4.9.2.2 Transition T2

This transition is triggered by the guard condition [RP::unsent\_changes() != <empty>] indicating that there are some changes in the RTPS *Writer HistoryCache* that have not been sent to the RTPS *Reader* represented by the *ReaderProxy*.

The transition performs no logical actions in the virtual machine.

### 8.4.9.2.3 Transition T3 [DDSIRTP25-2 - Discriminating the reasons for a GAP] This transition is triggered by the guard condition [RP::unsent\_changes() == false] indicating that all changes in Deleted: <empty> the RTPS Writer HistoryCache have been sent to the RTPS Reader represented by the ReaderProxy. Note that this does not indicate that the changes have been received, only that there has been an attempt made to send them. The transition performs no logical actions in the virtual machine. 8.4.9.2.4 Transition T4 This transition is triggered by the guard condition [RP::can\_send() == true] indicating that the RTPS Writer 'the\_rtps\_writer' has the resources needed to send a change to the RTPS Reader represented by the ReaderProxy 'the\_reader\_proxy.' [DDSIRTP25-2 - Discriminating the reasons for a GAP] The transition performs the following logical actions in the virtual machine: a\_change\_seq num := the\_reader\_proxy.next\_unsent\_change(); if ( a change seq num > the reader proxy.higuest sent seq num +1 ) ( GAP.readerId := ENTITYID\_UNKNOWN; GAP.filteredCount := 0; a change := the writer.writer cache.get change(a change seq num ); if ( DDS FILTER(the reader proxy, a change) ) { DATA = new DATA(a\_change); Deleted: a\_change.status := UNDERWAY; ¶ τ..... DATA = new DATA(a\_change), IF (the\_reader\_proxy.expectsInlineQos) { DATA.inlineQos := the\_rtps\_writer.related\_dds\_writer.qos; if (a change.is relevant) { DATA.inlineQos += a change.inlineQos; DATA.readerId := ENTITYID\_UNKNOWN; // or ReaderProxy.entityId send DATA; else { GAP = new GAP(a\_change.sequenceNumber); GAP.filteredCount := 1; GAP.readerId := ENTITYID\_UNKNOWN; // or ReaderProxy.entityId send GAP; the reader proxy.higuest sent seq num := a change seq num; The next unsent change 'a\_change' present in the Writer Cache may not not have a sequence number that matches the ReaderProxy (highest\_sent\_seq\_num + 1). This may happen when a CacheChanges is removed from the Writer cache. For example, when using HISTORY QoS set to KEEP\_LAST with depth == 1 and a new change for the same instance (key) replaces the previous one from the *HistoryCache*. In this case a GAP Deleted: 2.3

97

message is sent to indicate a range of sequence numbers not available to the Reader. This GAP represents CacheChanges that are not present in the Writer cache. Therefore, these changes <b>do not</b> appear counted in the	
GAP message filteredCount.	
The next unsent change 'a change' present in the Writer Cache may not pass a DDS_FILTER that indicates that the change is not relevant to that Reader. This may happen, for example, of the Reader specified a Content Filter. In this case a GAP is sent. However, this GAP represents <i>CacheChanges</i> that are present in the Writer cache but are not sent due to not being relevant. These changes <b>do</b> appear counted in the GAP message	
filteredCount.	
The above logic is not meant to imply that each DATA or GAP Submessage is sent in a separate RTPS Message. Rather multiple Submessages can be combined into a single RTPS message.	
The above illustrates the simplified case where a GAP Submessage includes a single sequence number. This would result in potentially many Submessages in cases where many sequence numbers in close proximity refer to charge that are not relevant to the Proder Efficient implementations will true to combine multiple text.	
to changes that are not relevant to the Reader. Efficient implementations will try to combine multiple 'not available' sequence numbers into a single GAP message.	Deleted: irrelevant'
After the transition, the following post-conditions hold:	Deleted: as much as possible
the reader proxy.higuest sent seq num == a change seq num	
8.4.9.2.5 Transition T5	Deleted: <#>( a_change BELONGS-TO
[DDSIRTP25-2 - Discriminating the reasons for a GAP]	the_reader_proxy.unsent_changes() ) == FALSE¶
This transition is triggered by the guard condition [RP::unacked_changes() == <u>false</u> ] indicating that all changes in the RTPS <i>Writer HistoryCache</i> have been acknowledged by the RTPS <i>Reader</i> represented by the <i>ReaderProxy</i> .	Deleted: <empty></empty>
The transition performs no logical actions in the virtual machine.	
8.4.9.2.6 Transition T6	
[DDSIRTP25-2 - Discriminating the reasons for a GAP]	
This transition is triggered by the guard condition [RP::unacked_changes() == true] indicating that	Deleted: !
there are changes in the RTPS <i>Writer HistoryCache</i> have not been acknowledged by the RTPS <i>Reader</i> represented by the <i>ReaderProxy</i> .	Deleted: <empty></empty>
The transition performs no logical actions in the virtual machine.	
8.4.9.2.7 Transition T7	
This transition is triggered by the firing of a periodic timer configured to fire each W::heartbeatPeriod.	
The transition performs the following logical actions for the <i>StatefulWriter</i> 'the_rtps_writer' in the virtual machine:	
<pre>seq_num_min := the_rtps_writer.writer_cache.get_seq_num_min(); seq_num_max := the_rtps_writer.writer_cache.get_seq_num_max(); HEARTBEAT := new HEARTBEAT(the_rtps_writer.writerGuid, seq_num_min, seq_num_max);</pre>	
HEARTBEAT.FinalFlag := NOT_SET; HEARTBEAT.readerId := ENTITYID_UNKNOWN; send HEARTBEAT;	
8.4.9.2.8 Transition T8	
This transition is triggered by the reception of an ACKNACK Message destined to the RTPS StatefulWriter	
	Deleted: 2.3
	/
98 DDSI-RTPS version 2.5	

I



A requested change is identified by its sequence number. This change may still be in the Writer Cache or may have already been removed:

- If the change is still in the Writer cache the writer will check if it is relevant to the Reader (i.e. if passes any reader-specified filters and was not specifically directed to other readers). If the change is relevant the Writer will send a DATA message with the change information. If it is not relevant it will send a GAP message and account for the filtering in the GAP's *filteredCount*.
- If the change is no longer in the Writer cache, the Writer will send a GAP and that change will not be counted in the GAP's *filteredCount*.

The above logic is not meant to imply that each DATA or GAP Submessage is sent in a separate RTPS message. Rather multiple Submessages can be combined into a single RTPS message.

The above illustrates the simplified case where a GAP Submessage includes a single sequence number. This would result in potentially many Submessages in cases where many sequence numbers in close proximity refer to changes that are not <u>available</u> to the Reader. Efficient implementations will combine multiple '<u>not available</u>' sequence numbers as much as possible into a single GAP message.

After the transition the following post-condition holds:

( a\_change BELONGS-TO the\_reader\_proxy.requested\_changes() ) == FALSE

#### 8.4.9.2.13 Transition T13

This transition is triggered by the guard condition [RP::requested\_changes() = <empty>] indicating that there are no more changes requested by the RTPS *Reader* represented by the *ReaderProxy*.

The transition performs no logical actions in the virtual machine.

#### 8.4.9.2.14 Transition T14

This transition is triggered by the addition of a new *CacheChange* 'a\_change' to the *HistoryCache* of the RTPS *Writer* 'the\_rtps\_writer' by the corresponding DDS DataWriter.

### [DDSIRTP25-2 - Discriminating the reasons for a GAP]

The transition performs the following logical actions in the virtual machine: ADD a\_change TO the rtps writer writer cache;

After the transition the following post-condition holds: FOREACH proxy IN the rtps writer.matched readers proxy.unsent changes() == true

#### 8.4.9.2.15 Transition T15

#### [DDSIRTP25-2 - Discriminating the reasons for a GAP]

This transition is triggered by the removal of a *CacheChange* 'a\_change' from the *HistoryCache* of the RTPS *Writer* 'the\_rtps\_writer' by the corresponding DDS DataWriter. For example, when using HISTORY QoS set to KEEP\_LAST with depth = 1, a new change will cause the DDS DataWriter to remove the previous change for the same instance (key) from the *HistoryCache*.

### 8.4.9.2.16 Transition T16

This transition is triggered by the configuration of an RTPS *Writer* 'the\_rtps\_writer' to no longer be matched with the RTPS *Reader* represented by the *ReaderProxy* 'the\_reader\_proxy.' This configuration is done by the Discovery protocol (8.5) as a consequence of breaking a pre-existing match of a DDS DataReader with the DDS DataWriter related to 'the\_rtps\_writer.'

Deleted: relevant Deleted: irrelevant'

**Deleted:** Whether the change is relevant to the RTPS *Reader* represented by the *ReaderPraxy* 'the\_reader\_proxy' is determined by the DDS\_FILTER.

Deleted: reader\_proxy
Deleted: changes for reader

Deleted: <#>IF (DDS\_FILTER(the\_reader\_proxy, change)) THEN a\_change.is\_relevant := FALSE; ELSE a\_change.is\_relevant := TRUE;¶ IF (the\_rtps\_writer.pushMode == true) THEN a\_change.status := UNSENT; ¶ ELSE a\_change.status := UNACKNOWLEDGED;¶

#### Deleted: 1

The transition performs the following logical actions in the virtual machine: a\_change.is\_relevant := FALSE;

Deleted: 2.3

100

The transition performs the following logical actions in the virtual machine:

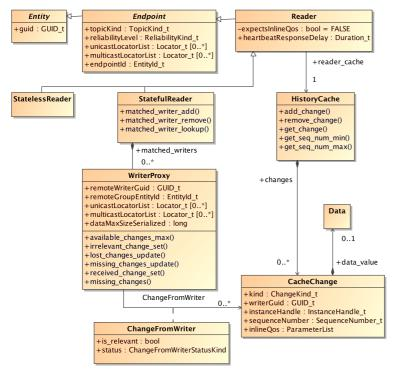
the\_rtps\_writer.matched\_reader\_remove(the\_reader\_proxy);
delete the\_reader\_proxy;

#### 8.4.10 RTPS Reader Reference Implementations

The RTPS *Reader* Reference Implementations are based on specializations of the RTPS *Reader* class, first introduced in 8.2. This sub clause describes the RTPS *Reader* and all additional classes used to model the RTPS *Reader* Reference Implementations. The actual behavior is described in 8.4.11 and 8.4.12.

#### 8.4.10.1 RTPS Reader

RTPS *Reader* specializes RTPS *Endpoint* and represents the actor that receives *CacheChange* messages from one or more RTPS *Writer* endpoints. The Reference Implementations *StatelessReader* and *StatefulReader* specialize RTPS *Reader* and differ in the knowledge they maintain about the matched *Writer* endpoints.



#### Deleted: ¶ ChangeForReader illustrated¶

The *ChangeForReader* keeps track of the communication status (attribute *status*) and relevance (attribute *is\_relevant*) of each *CacheChange* with respect to a specific remote RTPS *Reader*, identified by the corresponding *ReaderProxy*.

The attribute is\_relevant is initialized to TRUE or FALSE when the ChangeForReader is created, depending on the DDS QoS and Filters that may apply. A ChangeForReader that initially has is\_relevant set to TRUE may have the setting modified to FALSE when the corresponding CacheChange has become irrelevant for the RTPS Reader because of a later CacheChange. This can happen, for example, when the DDS QoS of the related DDS DataWriter specifies a HISTORY kind KEEP\_LAST and a later CacheChange modifies the value of the same dataobject (identified by the instanceHandle attribute of the CacheChange) making the previous CacheChange irrelevant. The behavior of the RTPS StatefulWriter described in Figure 8.20 and Figure 8.21 modifies each ChangeForReader as a side-effect of the operation of the protocol. To further define the protocol, it is illustrative to

examine the finite State Machine representing the value of the status attribute for any given **ChangeForReader**. This is shown in Figure 8.22 below for a Reliable **StatefulWriter**. A Best-Effort **StatefulWriter** uses only a subset of the state-diagram.¶

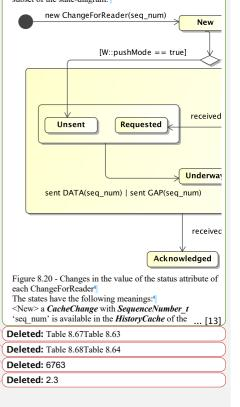


Figure 8.21 - RTPS Reader endpoints

The configuration attributes of the RTPS *Reader* are listed in <u>Table 8.67</u> and allow for fine-tuning of the protocol behavior. The operations on an RTPS *Reader* are listed in <u>Table 8.68</u>.

Table 8.67, - RTPS Reader configuration attributes

**RTPS Reader: RTPS Endpoint** 

DDSI-RTPS version 2.5

attribute	type	meaning	relation to DDS
heartbeatResponseDelay	Duration_t	Protocol tuning parameter that allows the RTPS <i>Reader</i> to delay the sending of a positive or negative acknowledgment (see 8.4.12.2).	N/A
heartbeatSuppressionDuration	Duration_t	Protocol tuning parameter that allows the RTPS <i>Reader</i> to ignore HEARTBEATs that arrive 'too soon' after a previous HEARTBEAT was received.	N/A
reader_cache	History Cache	Contains the history of CacheChange changes for this RTPS <i>Reader</i> .	N/A
expectsInlineQos	bool	Specifies whether the RTPS Reader expects in-line QoS to be sent along with any data.	

Table 8.68 - RTPS Reader operations

Deleted: 6864

RTPS Reader operations			
operation name	parameter list	type	
new	<return value=""></return>	Reader	
	attribute_values	Set of attribute values required by the Reader and all the super classes.	

The following sub clauses provide details on the operations.

### 8.4.10.1.1 Default Timing-Related Values

The following timing-related values are used as the defaults in order to facilitate 'out-of-the-box' interoperability between implementations.

heartbeatResponseDelay.sec = 0;

```
heartbeatResponseDelay.nanosec = 500 * 1000 * 1000; // 500 milliseconds
```

heartbeatSuppressionDuration.sec = 0;

heartbeatSuppressionDuration.nanosec = 0;

### 8.4.10.1.2 new

#### This operation creates a new RTPS Reader.

### The newly-created reader 'this' is initialized as follows:

this.guid := <as specified in the constructor>; this.unicastLocatorList := <as specified in the constructor>; this.multicastLocatorList := <as specified in the constructor>; this.reliabilityLevel := <as specified in the constructor>; this.topicKind := <as specified in the constructor>; this.expectsInlineQos := <as specified in the constructor>;

this.heartbeatResponseDelay := <as specified in the constructor>; this.reader\_cache := new HistoryCache;

Deleted: 2.3

102

I

#### 8.4.10.2 RTPS StatelessReader

Specialization of RTPS *Reader*. The RTPS *StatelessReader* has no knowledge of the number of matched writers, nor does it maintain any state for each matched RTPS *Writer*.

In the current Reference Implementation, the *StatelessReader* does not add any configuration attributes or operations to those inherited from the *Reader* super class. Both classes are therefore identical. The virtual machine interacts with the *StatelessReader* using the operations in <u>Table 8.69</u>.

ble 8. <u>69</u> - StatelessReader	 Deleted: 6965		
operation name	parameter list	parameter type	
new	<return value=""></return>	StatelessReader	
	attribute_values	Set of attribute values required by the StatelessReader and all the super classes.	

#### 8.4.10.2.1 new

This operation creates a new RTPS *StatelessReader*. The initialization is performed as on the RTPS *Reader* super class (8.4.10.1.2).

#### 8.4.10.3 RTPS StatefulReader

Specialization of RTPS *Reader*. The RTPS *StatefulReader* keeps state on each matched RTPS *Writer*. The state kept on each writer is maintained in the RTPS *WriterProxy* class.

# Table 8.70 - RTPS StatefulReader Attributes

RTPS StatefulReader: RTPS Reader					
attribute	attribute type meaning				
matched_writers	WriteProxy[*]	Used to maintain state on the remote Writers matched up with the Reader.	N/A		

The virtual machine interacts with the *StatefulReader* using the operations in Table 8.71,

#### Table 8.71 - StatefulReader Operations

StatefulReader operations					
operation name	parameter list	parameter type			
new	<return value=""></return>	StatefulReader			
	attribute_values	Set of attribute values required by the StatefulReader and all the super classes.			
matched_writer_add	<return value=""></return>	void			
	a_writer_proxy	WriterProxy			

DDSI-RTPS version 2.5,

Deleted: 2.3

Deleted: 7066

Deleted: 7167

Deleted: Table 8.71Table 8.67

Deleted: Table 8.69Table 8.65

I

matched_writer_remove <return value=""></return>		void
	a_writer_proxy	WriterProxy
matched_writer_lookup	<return value=""></return>	WriterProxy
	a_writer_guid	GUID_t

#### 8.4.10.3.1 new

This operation creates a new RTPS *StatefulReader*. The newly-created stateful reader 'this' is initialized as follows: this.attributes := <as specified in the constructor>; this.matched\_writers := <empty>;

### 8.4.10.3.2 matched\_writer\_add

This operation adds the *WriterProxy* a\_*writer\_proxy* to the StatefulReader::matched\_writers. ADD a\_writer\_proxy TO {this.matched\_writers};

#### 8.4.10.3.3 matched\_writer\_remove

This operation removes the *WriterProxy* a\_writer\_proxy from the set StatefulReader::matched\_writers. REMOVE a\_writer\_proxy FROM {this.matched\_writers}; delete a\_writer\_proxy;

#### 8.4.10.3.4 matched\_writer\_lookup

This operation finds the *WriterProxy* with GUID\_t *a\_writer\_guid* from the set StatefulReader::matched writers.

FIND proxy IN this.matched\_writers SUCH-THAT (proxy.remoteWriterGuid == a\_writer\_guid);

return proxy;

# 8.4.10.4 RTPS WriterProxy

The RTPS *WriterProxy* represents the information an RTPS *StatefulReader* maintains on each matched RTPS *Writer*. The attributes of the RTPS *WriterProxy* are described in <u>Table 8.72</u>,

The association is a consequence of the matching of the corresponding DDS Entities as defined by the DDS specification, that is the DDS DataReader matching a DDS DataWriter by Topic, having compatible QoS, belonging to a common partition, and not being explicitly ignored by the application that uses DDS.

#### Table 8.72 - RTPS WriterProxy Attributes

RTPS WriterProxy					
attribute	type	meaning	relation to DDS		
remoteWriterGuid	GUID_t	Identifies the matched Writer.	N/A Configured by discovery		
unicastLocatorList	Locator_t[*]	List of unicast (address, port) combinations that can be used to send messages to the matched Writer or Writers. The list may be empty.	N/A Configured by discovery		

**Deleted:** Table 8.72Table 8.68 Formatted: Body Text Char

Deleted: 7268

Deleted: 2.3

104

multicastLocatorList	Locator_t[*]	List of multicast (address, port) combinations that can be used to send messages to the matched Writer or Writers. The list may be empty.	N/A Configured by discovery
dataMaxSizeSerialized	long	Optional attribute that indicates the maximum size of any <b>SerializedPayload</b> that may be sent by the matched Writer.	N/A Configured by discovery
changes_from_writer	CacheChange[*]	List of <i>CacheChange</i> changes received or expected from the matched RTPS <i>Writer</i> .	N/A Used to implement the behavior of the RTPS protocol
remoteGroupEntityId	EntityId_t	Identifies the group to which the matched Reader belongs	The EntityId of the Subscriber to which this DataReader belongs

The virtual machine interacts with the *WriterProxy* using the operations in Table 8.73,

# [DDSIRTP25-2 - Discriminating the reasons for a GAP]

ble 8.73 - WriterProxy Operation	ons		Deleted: 7369
	WriterProxy operations		
operation name	parameter list	parameter type	
new	<return value=""></return>	WriterProxy	
	attribute_values	Set of attribute values required by the WriterProxy.	_
available_changes_max	<return value=""></return>	SequenceNumber_t	
non available change set	<return value=""></return>	void	Deleted: irrelevant
	a_seq_num_seq	SequenceNumber_t[]	-
	filteredCount	ChangeCount_t	
lost_changes_update	<return value=""></return>	void	
	first_available_seq_num	SequenceNumber_t	
	changes_removed	boolean	
missing_changes	<return value=""></return>	SequenceNumber_t[]	
missing_changes_update	<return value=""></return>	void	
	last_available_seq_num	SequenceNumber_t	
received_change_set	<return value=""></return>	void	
	a_seq_num	SequenceNumber_t	

DDSI-RTPS version 2.5,

Deleted: 2.3

Deleted: Table 8.73Table 8.69

105

8.4.10.4.1 new	
This operation creates a new RTPS WriterProxy.	
The newly-created writer proxy 'this' is initialized as follows: this.attributes := <as constructor="" in="" specified="" the="">; this.changes_from_writer := <all and="" from="" future="" past="" samples="" the="" writer="">;</all></as>	
[DDSIRTP25-2 - Discriminating the reasons for a GAP]	
The <i>changes_from_writer</i> of the newly-created <i>WriterProxy</i> is initialized to contain all past and future samples from the <i>Writer</i> presented by the <i>WriterProxy</i> . This is a conceptual representation only, used to describe the Stateful Reference Implementation. The <i>ChangeFromWriter</i> status of each <i>CacheChange</i> in <i>changes_from_writer</i> is initialized to UNKNOWN, indicating the StatefulReader initially does not know whether any of these changes actually already exist. As discussed in 8.4.12.3, the status will change to	
MISSING, RECEIVED, NOT AVAILABLE (NA UNSPECIFIED, NA FILTERED, or NA REMOVED) as the StatefulReader is informed about their existence via a HEARTBEAT message, receives the actual changes	Deleted: MISSING
via DATA or DATA_FRAG messages, or it is informed that the change is not available to the <i>Reader</i> and will	
not be delivered via a GAP or HEARTBEAT message.	<b>Deleted:</b> or is informed about their existence via a
8.4.10.4.2 available_changes_max	
This operation returns the maximum <i>SequenceNumber_t</i> among the <i>changes_from_writer</i> changes in the RTPS <i>WriterProxy</i> that are available for access by the DDS DataReader.	
The condition to make any <i>CacheChange</i> 'a_change' available for 'access' by the DDS DataReader is that there are no changes from the RTPS <i>Writer</i> with <i>SequenceNumber_t</i> smaller than or equal to a_change.sequenceNumber that have status MISSING or UNKNOWN. In other words, the	
available_changes_max and all previous changes are either RECEIVED or <u>NOT_AVAILABLE</u> .	Deleted: LOST
Logical action in the virtual machine: <pre>seq_num := MAX { change.sequenceNumber SUCH-THAT    ( change IN this.changes_from_writer</pre>	
return seq_num;	Deleted: LOST
8.4.10.4.3 <u>not available</u> change_set	Deleted: irrelevant
[DDSIRTP25-2 - Discriminating the reasons for a GAP]	
This operation modifies the status of a <i>ChangeFromWriter</i> to indicate that the <i>CacheChange</i> with the	
SequenceNumber_t 'a_seq_num' is not_available to the RTPS Reader.	Deleted: irrelevant
The <i>filteredCount</i> parameter indicates the number of changes in the set that are still in the <i>Writer</i> cache but have been filtered for this <i>Reader</i> . The other changes are no longer present in the <i>Writer</i> cache so they should be considered as removed.	
This operation may provide bulk notification on a set of changes, identified by their sequence numbers. In this	
<u>case it may not be possible to determine wether a specific change was filtered or removed. That will happen if</u> value of the <i>filteredCount</i> does not equal zero or the total number of changes in the set. If it is not possible to	
<u>value of the <i>filtereac ount</i> does not equal zero of the total number of changes in the set. If it is not possible to</u> determine whether a change was filtered or removed, then the change status should be set to	
NA_UNSPECIFIED. Otherwise it should be set to NA_FILTERED or NA_REMOVED, as appropriate.	
Logical action in the virtual machine:	Deleted: FIND
FOREACH change FROM this.changes from writer SUCH-THAT	Deleted: ==
(change.sequenceNumber <u>IN a seq num set);</u> IF ( filteredCount == COUNT(this. a seq num set) ) THEN	Deleted: change.status := RECEIVED;
change.status := NA FILTERED;	Deleted: change.is_relevant := FALSE
ELSE IF ( filteredCount == 0)	Deleted: 2.3
106 DDSI-RTPS version 2.5,	

change.status := NA REMOVED;	
ELSE	
change.status := NA UNSPECIFIED;	
8.4.10.4.4 lost_changes_update	
[DDSIRTP25-2 - Discriminating the reasons for a GAP]	
This operation modifies the status stored in <i>ChangeFromWriter</i> for any changes in the <i>WriterProxy</i> whose status is MISSING or UNKNOWN and have sequence numbers lower than 'first available seq num.' The	
status of those changes, is modified to NA_REMOVED or NA_UNSPECIFIED, depending on the value of the	Deleted:
parameter 'changes_removed'. If 'changes_removed' is true, it_indicates that the changes are no longer available in the <i>WriterHistoryCache</i> of the RTPS <i>Writer</i> represented by the RTPS <i>WriterProxy</i> .	Deleted: LOST
	Deleted: indicating
Logical action in the virtual machine: FOREACH change IN this.changes from writer	
SUCH-THAT ( change.status == UNKNOWN OR change.status == MISSING	
AND seq_num < first_available_seq_num ) DO { change.status := NA_REMOVED;	Deleted: LOST
}	
8.4.10.4.5 missing_changes	
This operation returns the subset of changes for the <i>WriterProxy</i> that have status 'MISSING.' The changes with status 'MISSING' represent the set of changes available in the <i>HistoryCache</i> of the RTPS <i>Writer</i> represented by the RTPS <i>WriterProxy</i> that have not been received by the RTPS <i>Reader</i> . return { change IN this.changes_from_writer SUCH-THAT change.status == MISSING};	
8.4.10.4.6 missing_changes_update	
This operation modifies the status stored in <i>ChangeFromWriter</i> for any changes in the <i>WriterProxy</i> whose status is UNKNOWN and have sequence numbers smaller or equal to 'last_available_seq_num.' The status of those changes is modified from UNKNOWN to MISSING indicating that the changes are available at the <i>WriterHistoryCache</i> of the RTPS <i>Writer</i> represented by the RTPS <i>WriterProxy</i> but have not been received by the RTPS <i>Reader</i> .	
Logical action in the virtual machine: FOREACH change IN this.changes_from_writer SUCH-THAT ( change.status == UNKNOWN AND seq_num <= last_available_seq_num ) DO { change.status := MISSING; }	
8.4.10.4.7 received_change_set	
This operation modifies the status of the ChangeFromWriter that refers to the CacheChange with the	
<pre>SequenceNumber_t `a_seq_num.' The status of the change is set to `RECEIVED,' indicating it has been received. Logical action in the virtual machine:     FIND change FROM this.changes_from_writer         SUCH-THAT change.sequenceNumber == a_seq_num;     change.status := RECEIVED</pre>	
8.4.10.5 RTPS ChangeFromWriter	
The RTPS <i>ChangeFromWriter</i> is an association class that maintains information of a <i>CacheChange</i> in the RTPS <i>Reader HistoryCache</i> as it pertains to the RTPS <i>Writer</i> represented by the <i>WriterProxy</i> .	Deleted: 2.3
DDSI-RTPS version 2.5 10	

#### The attributes of the RTPS ChangeFromWriter are described in Table 8.74,

[DDSIRTP25-2 - Discriminating the reasons for a GAP]

Table 8.74 - RTPS ChangeFromWriter Attributes

Deleted: Table 8.74Table 8.70

Deleted: 7470

**RTPS ReaderProxy** attribute relation to DDS type meaning ChangeFromWr Indicates the status of a N/A. Used by the protocol. status iter StatusKind CacheChange relative to the RTPS Writer represented by the WriterProxy. is relevant bool Indicates whether the change is The determination of relevant Deleted: ir relevant to the RTPS Reader. changes is affected by DDS DataReader TIME\_BASED\_FILTER QoS and also by the use of DDS ContentFilteredTopics.

The type ChangeFromWriter StatusKind is an enumeration that can take the following values:

- UNKNOWN. This means that the *Reader* has not received the change and it is not known if the change is in the *WriterCache*. It may be not have been written yet (i.e. is a change potentially in the future), it may be in the *WriterCache*, or it may have been written and removed from the *WriterCache*.
- MISSING. This means that the *Reader* has been informed that the Writer has potentially this change in its *WriterCache* so the *Reader* can request it.
- <u>RECEIVED. This means that the Reader has received the change via DATA or DATA\_FRAG</u>
   <u>messages.</u>
- NOT\_AVAILABLE. This means that the *Reader* has been informed that the change will not be sent by the *Writer*. There are three possible sub-statuses:
  - NA FILTERED. This the change is in the *WriterCache* but it will not be sent to the *Reader* because the *Writer* has filtered it for the *Reader*.
  - NA REMOVED. This means the change was at some point in the *WriterCache* but it is no longer there and therefore it will not be delivered to the *Reader*.
  - NA\_UNSPECIFIED. This means that the *Writer* did not provide enough information for the the *Reader* to determine the reason why the change is not available to the *Reader*.

## 8.4.11 RTPS StatelessReader Behavior

#### 8.4.11.1 Best-Effort StatelessReader Behavior

The behavior of the Best-Effort RTPS *StatelessReader* is independent of any writers and is described in Figure 8.22.

Deleted: 2.3

108

_				
		waiting		
new RTPS Rea		<pre></pre>		
delete RTPS R	eader			
Č				
Ura 9.22 Bahavia	r of the Boot Effort S	[DATA] / a_change := DATA RHC::add_change(a_change)		
-	r of the Best-Effort Si			
	insitions are listed in	•••••		Deleted: Table 8.75Table 8.71
ible 8. <u>75</u> - Transitio	ns for Best-effort Sta	telessReader behavior		Deleted: 7571
Transition	state	event	next state	
T1	initial	RTPS Reader is created	waiting	
T2	waiting	DATA message is received	waiting	
T3	waiting	RTPS Reader is deleted	final	
ne transition perform	S DataReader as desons no logical actions	of an RTPS <i>StatelessReader</i> 'the_rtps_recribed in <u>8.2.10</u> , in the virtual machine.	eader.' This is the result of	<b>Deleted:</b> 8.2.108.2.9
ne transition perform 4.11.1.2 Transition his transition is trigg	S DataReader as desons no logical actions <b>1 T2</b> gered by the reception	ribed in <u>8.2.10</u> , in the virtual machine. n of a DATA message by the RTPS <i>Read</i>	ler 'the_rtps_reader.' The	
the transition perform 4.11.1.2 Transition his transition is trigg ATA message contra- ne stateless nature of the stateless nature of the highest sequence sets the corresponding DS DataReader is contrastication	DataReader as desc ns no logical actions <b>n T2</b> gered by the reception ains the change 'a_ch of the <i>StatelessReade</i> number received so f ng DDS DataReader	ribed in <u>8.2.10</u> , in the virtual machine. n of a DATA message by the RTPS <i>Reac</i> hange.' The representation is described in <i>r</i> prevents it from maintaining the inform far from the originating RTPS <i>Writer</i> . The may be presented duplicate or out-of ord at by 'source timestamp,' any available of	<i>ler</i> 'the_rtps_reader.' The <u>8.3.8.2</u> ation required to determine e consequence is that in tho er changes. Note that if the	<b>Deleted:</b> 8.3.8.28.3.7.2
the transition perform 4.11.1.2 Transition his transition is trigg ATA message contra- the stateless nature of e highest sequence ses the correspondin DS DataReader is of der when accessing as mentioned in 8.4 formation in non-po	DataReader as desc ms no logical actions <b>n T2</b> gered by the reception ains the change 'a_ch of the <i>StatelessReade</i> number received so f ng DDS DataReader onfigured to order da the data through the 3, actual stateless imp rmanent fashion (usi	ribed in <u>8.2.10</u> , in the virtual machine. n of a DATA message by the RTPS <i>Reac</i> hange.' The representation is described in <i>r</i> prevents it from maintaining the inform far from the originating RTPS <i>Writer</i> . The may be presented duplicate or out-of ord at by 'source timestamp,' any available of	<i>ler</i> 'the_rtps_reader.' The 8.3.8.2, ation required to determine e consequence is that in tho er changes. Note that if the lata will still be presented in tion and maintain this mation after a certain time)	Deleted: 8.3.8.28.3.7.2 se
the transition perform 4.11.1.2 Transition his transition is trigg ATA message contained the stateless nature of the stateless nature of the stateless nature of the stateless nature of the stateless nature of the stateless	DataReader as desc ns no logical actions <b>n T2</b> gered by the reception ains the change 'a_ch of the <i>StatelessReade</i> number received so f ng DDS DataReader onfigured to order da the data through the 3, actual stateless impermanent fashion (usi- e extent possible, the	ribed in <u>8.2.10</u> , in the virtual machine. nof a DATA message by the RTPS <i>Read</i> hange.' The representation is described in <i>r</i> prevents it from maintaining the inform far from the originating RTPS <i>Writer</i> . The may be presented duplicate or out-of ord tata by 'source timestamp,' any available of DDS DataReader.	<i>ler</i> 'the_rtps_reader.' The 8.3.8.2, ation required to determine e consequence is that in tho er changes. Note that if the lata will still be presented in tion and maintain this mation after a certain time)	Deleted: 8.3.8.28.3.7.2 se
the transition perform 4.11.1.2 Transition his transition is trigg ATA message contained the stateless nature of the stateless nature of the stateless nature of the stateless nature of the stateless nature of the stateless	DataReader as desc ms no logical actions <b>n T2</b> gered by the reception ains the change 'a_ch of the <i>StatelessReader</i> number received so f ng DDS DataReader onfigured to order da the data through the 3, actual stateless imp ermanent fashion (usi e extent possible, the ms the following logi new CacheChange	cribed in <u>8.2.10</u> , in the virtual machine. in of a DATA message by the RTPS <i>Read</i> hange.' The representation is described in <i>r</i> prevents it from maintaining the inform far from the originating RTPS <i>Writer</i> . The may be presented duplicate or out-of ord ta by 'source timestamp,' any available of DDS DataReader. plementations may try to avoid this limita- ing for example a cache that expires infor- behavior that would result if the state v cal actions in the virtual machine:	<i>ler</i> 'the_rtps_reader.' The 8.3.8.2, ation required to determine e consequence is that in tho er changes. Note that if the lata will still be presented in tion and maintain this mation after a certain time)	Deleted: 8.3.8.28.3.7.2 se
the transition perform 4.11.1.2 Transition his transition is trigg ATA message contained the stateless nature of the stateless nature of the stateless nature of the stateless nature of the stateless nature of the stateless	S DataReader as desc ms no logical actions <b>n T2</b> gered by the reception ains the change 'a_ch of the <i>StatelessReade</i> number received so f ng DDS DataReader configured to order da the data through the 3, actual stateless imp ermanent fashion (usi e extent possible, the ms the following logi new CacheChange ader.reader_cach	ribed in <u>8.2.10</u> , in the virtual machine. n of a DATA message by the RTPS <i>Reac</i> hange.' The representation is described in <i>r</i> prevents it from maintaining the inform far from the originating RTPS <i>Writer</i> . The may be presented duplicate or out-of ord ata by 'source timestamp,' any available of DDS DataReader. belementations may try to avoid this limitating for example a cache that expires infor behavior that would result if the state v cal actions in the virtual machine: (DATA) ;	<i>ler</i> 'the_rtps_reader.' The 8.3.8.2, ation required to determine e consequence is that in tho er changes. Note that if the lata will still be presented in tion and maintain this mation after a certain time)	Deleted: 8.3.8.28.3.7.2 se
the transition perform 4.11.1.2 Transition his transition is trigg ATA message contra- ne stateless nature of e highest sequence ses the correspondi DS DataReader is c der when accessing s mentioned in 8.4.: formation in non-per- approximate, to the he transition perform a_change := the_rtps_rea 4.11.1.3 Transition his transition is trigg	DataReader as desc ms no logical actions <b>n T2</b> gered by the reception ains the change 'a_ch of the <i>StatelessReade</i> number received so f ng DDS DataReader onfigured to order da the data through the 3, actual stateless imp ermanent fashion (usi- e extent possible, the ms the following logi new CacheChange ader.reader_cach <b>n T3</b>	ribed in <u>8.2.10</u> , in the virtual machine. In of a DATA message by the RTPS <i>Reac</i> hange.' The representation is described in <i>r</i> prevents it from maintaining the inform far from the originating RTPS <i>Writer</i> . The may be presented duplicate or out-of ord ata by 'source timestamp,' any available of DDS DataReader. belementations may try to avoid this limitating for example a cache that expires infor behavior that would result if the state v cal actions in the virtual machine: (DATA) ; we.add_change(a_change); ion of an RTPS <i>Reader</i> 'the_rtps_reader.	<i>ler</i> 'the_rtps_reader.' The <u>8.3.8.2</u> ation required to determine e consequence is that in tho er changes. Note that if the lata will still be presented in tion and maintain this mation after a certain time) were maintained.	Deleted: 8.3.8.28.3.7.2 se
the transition perform <b>4.11.1.2 Transition</b> this transition is trigg ATA message contains the stateless nature of the stateless nature of t	S DataReader as desc ms no logical actions <b>n T2</b> gered by the reception ains the change 'a_ch of the <i>StatelessReade</i> number received so f ng DDS DataReader onfigured to order da the data through the 3, actual stateless imp ermanent fashion (usi e extent possible, the ms the following logi new CacheChange ader.reader_cach <b>n T3</b> gered by the destruction DataReader as desc	ribed in <u>8.2.10</u> , in the virtual machine. In of a DATA message by the RTPS <i>Reac</i> hange.' The representation is described in <i>r</i> prevents it from maintaining the inform far from the originating RTPS <i>Writer</i> . The may be presented duplicate or out-of ord ata by 'source timestamp,' any available of DDS DataReader. belementations may try to avoid this limitating for example a cache that expires infor behavior that would result if the state v cal actions in the virtual machine: (DATA) ; we.add_change(a_change); ion of an RTPS <i>Reader</i> 'the_rtps_reader.	<i>ler</i> 'the_rtps_reader.' The <u>8.3.8.2</u> ation required to determine e consequence is that in tho er changes. Note that if the lata will still be presented in tion and maintain this mation after a certain time) were maintained.	Deleted: 8.3.8.28.3.7.2
the transition perform <b>4.11.1.2 Transition</b> this transition is trigg ATA message contains the stateless nature of the stateless nature of t	S DataReader as desc ms no logical actions <b>n T2</b> gered by the reception ains the change 'a_ch of the <i>StatelessReade</i> number received so f ng DDS DataReader onfigured to order da the data through the 3, actual stateless imp ermanent fashion (usi e extent possible, the ms the following logi new CacheChange ader.reader_cach <b>n T3</b> gered by the destruction DataReader as desc	ribed in <u>8.2.10</u> , in the virtual machine. in of a DATA message by the RTPS <i>Read</i> hange.' The representation is described in <i>r</i> prevents it from maintaining the inform far from the originating RTPS <i>Writer</i> . The may be presented duplicate or out-of ord tata by 'source timestamp,' any available of DDS DataReader. blementations may try to avoid this limitating for example a cache that expires infor behavior that would result if the state v cal actions in the virtual machine: (DATA); i.e. add_change(a_change); ion of an RTPS <i>Reader</i> 'the_rtps_reader. ribed in <u>8.2.10</u> ,	<i>ler</i> 'the_rtps_reader.' The <u>8.3.8.2</u> ation required to determine e consequence is that in tho er changes. Note that if the lata will still be presented in tion and maintain this mation after a certain time) were maintained.	Deleted: 8.3.8.28.3.7.2
the transition perform <b>4.11.1.2 Transition</b> this transition is trigg ATA message contains the stateless nature of the stateless nature of t	S DataReader as desc ms no logical actions <b>n T2</b> gered by the reception ains the change 'a_ch of the <i>StatelessReade</i> number received so f ng DDS DataReader onfigured to order da the data through the 3, actual stateless imp ermanent fashion (usi e extent possible, the ms the following logi new CacheChange ader.reader_cach <b>n T3</b> gered by the destruction DataReader as desc	ribed in <u>8.2.10</u> , in the virtual machine. in of a DATA message by the RTPS <i>Read</i> hange.' The representation is described in <i>r</i> prevents it from maintaining the inform far from the originating RTPS <i>Writer</i> . The may be presented duplicate or out-of ord tata by 'source timestamp,' any available of DDS DataReader. blementations may try to avoid this limitating for example a cache that expires infor behavior that would result if the state v cal actions in the virtual machine: (DATA); i.e. add_change(a_change); ion of an RTPS <i>Reader</i> 'the_rtps_reader. ribed in <u>8.2.10</u> ,	<i>ler</i> 'the_rtps_reader.' The <u>8.3.8.2</u> ation required to determine e consequence is that in tho er changes. Note that if the lata will still be presented in tion and maintain this mation after a certain time) were maintained.	Deleted: 8.3.8.28.3.7.2 se n- Deleted: 8.2.108.2.9

#### 8.4.11.2 Reliable StatelessReader Behavior

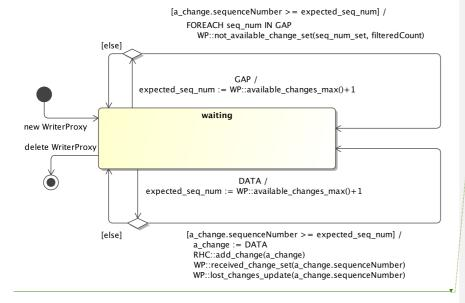
This combination is not supported by the RTPS protocol. In order to implement the reliable protocol, the RTPS *Reader* must keep some state on each matched RTPS *Writer*.

# 8.4.12 RTPS StatefulReader Behavior

### 8.4.12.1 Best-Effort StatefulReader Behavior

The behavior of the Best-Effort RTPS *StatefulReader* with respect to each matched *Writer* is described in Figure 8.23.

# [DDSIRTP25-2 - Discriminating the reasons for a GAP]



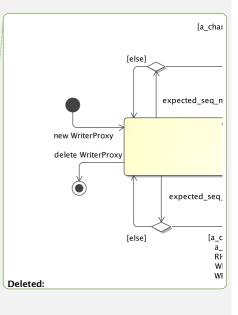


Figure 8.23 - Behavior of the Best-Effort StatefulReader with respect to each matched Writer

RTPS Writer

GAP message is received

e state-machine	e transitions are	Deleted: Table 8.76Table 8.72		
ble 8. <u>76</u> ,- Trans	sitions for Best-E	ffort StatefulReader behavior with respect to each matched write		Deleted: 7672
Transition	state	event	next state	
T1	initial	RTPS Reader is configured with a matched RTPS Writer	waiting	
T2	waiting	DATA message is received from the matched Writer	waiting	
T3	waiting	RTPS Reader is configured to no longer be matched with the	final	

Deleted: 2.3

waiting

T4

110

I

DDSI-RTPS version 2.5,

waiting

#### 8.4.12.1.1 Transition T1

This transition is triggered by the configuration of an RTPS Reader 'the\_rtps\_reader' with a matching RTPS Writer. This configuration is done by the Discovery protocol (8.5) as a consequence of the discovery of a DDS DataWriter that matches the DDS DataReader that is related to 'the\_rtps\_reader.' The discovery protocol supplies the values for the WriterProxy constructor parameters. The transition performs the following logical actions in the virtual machine: a\_writer\_proxy := new WriterProxy(remoteWriterGuid, remoteGroupEntityId, unicastLocatorList, multicastLocatorList); the\_rtps\_reader.matched\_writer\_add(a\_writer\_proxy); The Writer Proxy is initialized with all past and future samples from the Writer as discussed in 8.4.10.4. 8.4.12.1.2 Transition T2 This transition is triggered by the reception of a DATA message by the RTPS Reader 'the rtps reader.' The DATA message contains the change 'a change.' The representation is described in 8.3.8.2 Deleted: 8.3.8.28.3.7.2 The Best-Effort reader checks that the sequence number associated with the change is strictly greater than the highest sequence number of all changes received in the past from this RTPS Writer (WP::available changes max()). If this check fails, the RTPS Reader discards the change. This ensures that there are no duplicate changes and no out-of-order changes. The transition performs the following logical actions in the virtual machine: a change := new CacheChange(DATA); writer guid := {Receiver.SourceGuidPrefix, DATA.writerId}; writer\_proxy := the\_rtps\_reader.matched\_writer\_lookup(writer\_guid); expected\_seq\_num := writer\_proxy.available\_changes\_max() + 1; if ( a\_change.sequenceNumber >= expected\_seq\_num ) { the rtps reader.reader cache.add change(a change); writer\_proxy.received\_change\_set(a\_change.sequenceNumber); if ( a\_change.sequenceNumber > expected\_seq\_num ) { writer\_proxy.lost\_changes\_update(a\_change.sequenceNumber, false); 1 1 After the transition the following post-conditions hold: writer\_proxy.available\_changes\_max() >= a\_change.sequenceNumber 8.4.12.1.3 Transition T3 This transition is triggered by the configuration of an RTPS Reader 'the rtps reader' to no longer be matched with the RTPS Writer represented by the Writer Proxy 'the\_writer\_proxy.' This configuration is done by the Discovery protocol (8.5) as a consequence of breaking a pre-existing match of a DDS DataWriter with the DDS DataReader related to 'the\_rtps\_reader.' The transition performs the following logical actions in the virtual machine: the rtps reader.matched writer remove(the writer proxy); delete the\_writer\_proxy; 8.4.12.1.4 Transition T4

# This transition is triggered by reception of a GAP message destined to the RTPS *StatefulReader* 'the\_reader' originating from the RTPS *Writer* represented by the *WriterProxy* 'the\_writer\_proxy'.

# [DDSIRTP25-2 - Discriminating the reasons for a GAP]

DDSI-RTPS version 2.5,

Deleted: 2.3

111 /

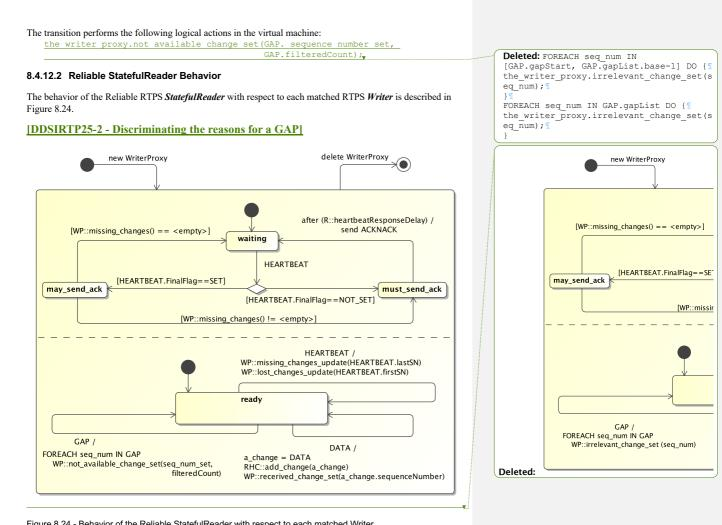


Figure 8.24 - Behavior of the Reliable StatefulReader with respect to each matched Writer

The state-machine transitions are listed in Table 8.77,

Table 8.77,- Transitions for Reliable reader behavior with respect to a matched writer							
	Transition	state	event	next state			
	T1	initial1	RTPS Reader is configured with a matched RTPS Writer.	waiting			

Deleted: 2.3

Deleted: 7773

Deleted: Table 8.77Table 8.73

112

I

T2	waiting	HEARTBEAT message is received.	if (HB.FinalFlag == NOT_SET) then must_send_ack else if (HB.LivelinessFlag == NOT_SET) then may_send_ack else waiting
Т3	may_send_ack	GuardCondition: WP::missing_changes() == <empty></empty>	waiting
T4	may_send_ack	GuardCondition: WP::missing_changes() != <empty></empty>	must_send_ack
Т5	$must\_send\_ack$	after(R::heartbeatResponseDelay)	waiting
Т6	initial2	RTPS Reader is configured with a matched RTPS Writer.	ready
T7	ready	HEARTBEAT message is received.	ready
T8	ready	DATA message is received.	ready
Т9	ready	GAP message is received.	ready
T10	any state	RTPS Reader is configured to no longer be matched with the RTPS Writer.	final

#### 8.4.12.2.1 Transition T1

This transition is triggered by the configuration of an RTPS Reliable *StatefulReader* 'the\_rtps\_reader' with a matching RTPS *Writer*. This configuration is done by the Discovery protocol (8.5) as a consequence of the discovery of a DDS DataWriter that matches the DDS DataReader that is related to 'the\_rtps\_reader.'

The discovery protocol supplies the values for the *WriterProxy* constructor parameters. The transition performs the following logical actions in the virtual machine:

The Writer Proxy is initialized with all past and future samples from the Writer as discussed in 8.4.10.4.

#### 8.4.12.2.2 Transition T2

This transition is triggered by the reception of a HEARTBEAT message destined to the RTPS *StatefulReader* 'the\_reader' originating from the RTPS *Writer* represented by the *WriterProxy* 'the\_writer\_proxy.'

The transition performs no logical actions in the virtual machine. Note however that the reception of a HEARTBEAT message causes the concurrent transition T7 (8.4.12.2.7), which performs logical actions.

#### 8.4.12.2.3 Transition T3

This transition is triggered by the guard condition [W::missing\_changes() == <empty>] indicating that all changes known to be in the *HistoryCache* of the RTPS *Writer* represented by the *WriterProxy* have been received by the RTPS *Reader*.

The transition performs no logical actions in the virtual machine.

DDSI-RTPS version 2.5

Deleted: 2.3

#### 8.4.12.2.4 Transition T4

This transition is triggered by the guard condition [W::missing\_changes() != <empty>] indicating that there are some changes known to be in the *HistoryCache* of the RTPS *Writer* represented by the *WriterProxy*, which have not been received by the RTPS *Reader*.

The transition performs no logical actions in the virtual machine.

#### 8.4.12.2.5 Transition T5

This transition is triggered by the firing of a timer indicating that the duration of R::heartbeatResponseDelay has elapsed since the state **must\_send\_ack** was entered.

The transition performs the following logical actions for the *WriterProxy* 'the\_writer\_proxy' in the virtual machine:

missing\_seq\_num\_set.base := the\_writer\_proxy.available\_changes\_max() +1; missing\_seq\_num\_set.set := <empty>; FOREACH change IN the\_writer\_proxy.missing\_changes() DO ADD change.sequenceNumber TO missing\_seq\_num\_set.set; send ACKNACK(missing\_seq\_num\_set);

# [DDSIRTP25-2 - Discriminating the reasons for a GAP]

The above logical action does not express the fact that the PSM mapping of the ACKNACK message will be limited in its capacity to contain sequence numbers. In the case where the ACKNACK message cannot accommodate the complete list of missing sequence numbers it should be constructed such that it contains the subset with <u>smallest</u> value of the sequence number.

#### 8.4.12.2.6 Transition T6

I

Similar to T1 (8.4.12.2.1), this transition is triggered by the configuration of an RTPS Reliable StatefulReader

'the\_rtps\_reader' with a matching RTPS Writer.

The transition performs no logical actions in the virtual machine.

#### 8.4.12.2.7 Transition T7

This transition is triggered by the reception of a HEARTBEAT message destined to the RTPS *StatefulReader* 'the\_reader' originating from the RTPS *Writer* represented by the *WriterProxy* 'the\_writer\_proxy.'

#### [DDSIRTP25-2 - Discriminating the reasons for a GAP]

The firstSN in the HEARTBEAT message indicates the lowest sequence number in the Writer cache. For this reason, the call to lost\_changes\_updates sets the parameter removed\_samples to 'true'.

The transition performs the following logical actions in the virtual machine:

```
the writer_proxy.missing changes_update(HEARTBEAT.lastSN);
the_writer_proxy.lost_changes_update(HEARTBEAT.firstSN, true);
```

#### 8.4.12.2.8 Transition T8

This transition is triggered by the reception of a DATA message destined to the RTPS *StatefulReader* 'the\_reader' originating from the RTPS *Writer* represented by the *WriterProxy* 'the\_writer\_proxy.'

The transition performs the following logical actions in the virtual machine:

a\_change := new CacheChange(DATA); the\_reader.reader\_cache.add\_change(a\_change); the\_writer\_proxy.received\_change\_set(a\_change.sequenceNumber);

\_ \_ \_ \_ \_ \_

Any filtering is done when accessing the data using the DDS DataReader read or take operations, as described in <u>8.2.10</u>,

Deleted: 8.2.108.2.9

Deleted: smaller

Deleted: 2.3

114

#### 8.4.12.2.9 Transition T9

This transition is triggered by the reception of a GAP message destined to the RTPS *StatefulReader* 'the\_reader' originating from the RTPS *Writer* represented by the *WriterProxy* 'the\_writer\_proxy.'

# [DDSIRTP25-2 - Discriminating the reasons for a GAP]

The transition performs the following logical actions in the virtual machine: the writer proxy.not available change set(GAP. sequence number set, GAP.filteredCount);

#### 8.4.12.2.10 Transition T10

This transition is triggered by the configuration of an RTPS *Reader* 'the\_rtps\_reader' to no longer be matched with the RTPS *Writer* represented by the *WriterProxy* 'the\_writer\_proxy.' This configuration is done by the Discovery protocol (8.5) as a consequence of breaking a pre-existing match of a DDS DataWriter with the DDS DataReader related to 'the\_rtps\_reader.'

The transition performs the following logical actions in the virtual machine:

the\_rtps\_reader.matched\_writer\_remove(the\_writer\_proxy);
delete the writer proxy;

# 8.4.12.3 ChangeFromWriter illustrated

The *ChangeFromWriter* keeps track of the communication status (attribute *status*) and relevance (attribute *is\_relevant*) of each *CacheChange* with respect to a specific remote RTPS *Writer*.

The behavior of the RTPS *StatefulReader* described in Figure 8.24 modifies each *ChangeFromWriter* as a side-effect of the operation of the protocol. To further define the protocol, it is illustrative to examine the State Machine representing the value of the *status* attribute for any given *ChangeFromWriter*. This is shown in Figure 8.25 for a Reliable *StatefulReader*. A Best-Effort *StatefulReader* uses only a subset of the state-diagram.

# [DDSIRTP25-2 - Discriminating the reasons for a GAP]

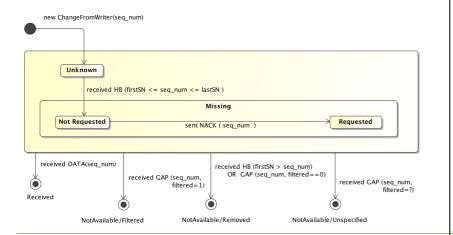


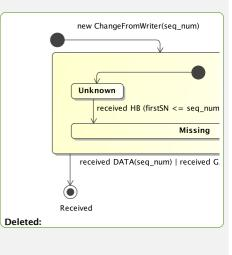
Figure 8.25 - Changes in the value of the status attribute of each ChangeFromWriter

# [DDSIRTP25-2 - Discriminating the reasons for a GAP]



Deleted: FOREACH seq\_num IN
[GAP.gapStart, GAP.gapList.base-1] DO {
 the\_writer\_proxy.irrelevant\_change\_set(
 seq\_num);

FOREACH seq\_num IN GAP.gapList DO {
 the\_writer\_proxy.irrelevant\_change\_set(
 seq\_num); ¶



Deleted: 2.3	

115

The states have the following meanings:

- <Unknown>: A CacheChange with SequenceNumber\_t seq\_num may or may not be available yet at the RTPS Writer.
- <Missing>: The *CacheChange* with *SequenceNumber\_t* seq\_num is available in the RTPS *Writer* and has not been received yet by the RTPS *Reader*.
- <NotRequested>: The *CacheChange* with *SequenceNumber t* seq\_num has not been requested from the RTPS *Writer*, no response is expected
- \_\_<Requested>: The *CacheChange* with *SequenceNumber\_t* seq\_num was requested from the RTPS *Writer*, a response might be pending or underway.
- \_\_\_\_<Received>: The CacheChange with SequenceNumber\_t seq\_num was received: as a DATA.
- <<u>NotAvailable</u>: The *CacheChange* with *SequenceNumber t* seq num is no longer available at the RTPS *Writer*. It will not be received. The *Reader* has received this information via a <u>HEARTBEAT</u> or a GAP without an indication that the change was filtered. There are 3 <u>substates:</u>
- <Filtered>: The *CacheChange* with *SequenceNumber t* seq\_num was received as a GAP with an indication the that change was filtered by the Writer for this reader.
- <Removed>: The *CacheChange* with *SequenceNumber t* seq\_num was received as a GAP with an indication the that change was not filtered by the Writer. Or it was received as a HEARTBEAT and the *Reader* is reliable.
- <<u>Unspecified>:</u> The *CacheChange* with *SequenceNumber t* seq\_num was received as a GAP with not enough information to determine whether it was filtered or not.

The following describes the main events that trigger transitions in the State Machine. Note that this statemachine just keeps track of the '*status*' attribute of a particular *ChangeForReader* and does not perform any specific actions nor send any messages.

#### [DDSIRTP25-2 - Discriminating the reasons for a GAP]

- new ChangeFromWriter(seq\_num): The WriterProxy has created a ChangeFromWriter association class to track the state of a CacheChange with SequenceNumber\_t seq\_num.
- received HB(firstSN <= seq\_num <= lastSN): The *Reader* has received a HEARTBEAT with HEARTBEAT.firstSN <= seq\_num <= HEARTBEAT.lastSN, indicating a *CacheChange* with that sequence number is available from the RTPS *Writer*.
- sent NACK(seq\_num): The *Reader* has sent an ACKNACK message containing the seq\_num inside the ACKNACK.readerSNState, indicating the RTPS *Reader* has not received the *CacheChange* and is requesting it is sent again.
- received GAP(seq\_num): The *Reader* has received a GAP message where seq\_num is inside GAP.gapList, which means that the seq\_num\_will not be sent to the RTPS *Reader*.
- The GAP may contain an indication that the cache change is still available in the *Writer* but was filtered for the *Reader*.
- received DATA(seq\_num): The *Reader* has received a DATA message with DATA.sequenceNumber == seq\_num.
- received HB(firstSN > seq\_num): The *Reader* has received a HEARTBEAT with HEARTBEAT.firstSN > seq\_num, indicating the *CacheChange* with that sequence number is no longer present in the RTPS *Writer*, cache.

# 8.4.13 Writer Liveliness Protocol

The DDS specification requires the presence of a liveliness mechanism. RTPS realizes this requirement with the *Writer* Liveliness Protocol. The *Writer* Liveliness Protocol defines the required information exchange between two *Participants* in order to assert the liveliness of *Writers* contained by the *Participants*.

All implementations must support the Writer Liveliness Protocol in order to be interoperable.

\_\_\_\_

116

Deleted: <#> if the seq\_num is relevant to the RTPS *Reader* or as a GAP if the seq\_num is irrelevant." Deleted: <#>Lost

Deleted: <#>

Deleted: is irrelevant

 Deleted: available

 Deleted: from the

 Deleted: .

Deleted: 2.3

#### 8.4.13.1 General Approach

The Writer Liveliness Protocol uses pre-defined built-in Endpoints. The use of built-in Endpoints means that once a Participant knows of the presence of another Participant, it can assume the presence of the built-in Endpoints made available by the remote **Participant** and establish the association with the locally matching built-in Endpoints

The protocol used to communicate between built-in Endpoints is the same as used for application-defined Endpoints.

#### 8.4.13.2 Built-in Endpoints Required by the Writer Liveliness Protocol

The built-in Endpoints required by the Writer Liveliness Protocol are the BuiltinParticipantMessageWriter and BuiltinParticipantMessageReader. The names of these Endpoints reflect the fact that they are general-purpose. These Endpoints are used for liveliness but can be used for other data in the future.

The RTPS Protocol reserves the following values of the *EntityId\_t* for these built-in Endpoints: ENTITYID\_P2P\_BUILTIN\_PARTICIPANT\_MESSAGE\_WRITER ENTITYID\_P2P\_BUILTIN\_PARTICIPANT\_MESSAGE\_READER

The actual value for each of these *EntityId\_t* instances is defined by each PSM.

#### 8.4.13.3 BuiltinParticipantMessageWriter and BuiltinParticipantMessageReader QoS

For interoperability, both the BuiltinParticipantMessageWriter and BuiltinParticipantMessageReader shall use the following QoS values:

- durability.kind = TRANSIENT\_LOCAL\_DURABILITY
- history.kind = KEEP\_LAST\_HISTORY\_QOS
- history.depth = 1

The BuiltinParticipantMessageWriter shall use reliability.kind = RELIABLE\_RELIABILITY\_QOS.

The BuiltinParticipantMessageReader may be configured to use either RELIABLE RELIABILITY QOS or BEST\_EFFORT\_RELIABILITY\_QOS then the BEST\_EFFORT\_RELIABILITY\_QOS then the BEST\_EFFORT\_PARTICIPANT\_MESSAGE\_DATA\_READER flag in ParticipantProxy::builtinEndpointQos

shall be set.

If the ParticipantProxy::builtinEndpointQos is included in the SPDPdiscoveredParticipantData, then the BuiltinParticipantMessageWriter shall treat the BuiltinParticipantMessageReader as indicated by the flags. If the ParticipantProxy::builtinEndpointQos is not included then the BuiltinParticipantMessageWriter shall treat the BuiltinParticipantMessageReader as if it is configured with RELIABLE\_RELIABILITY QOS.

#### 8.4.13.4 Data Types Associated with Built-in Endpoints used by Writer Liveliness Protocol

Each RTPS *Endpoint* has a *HistoryCache* that stores changes to the data-objects associated with the *Endpoint*. This is also true for the RTPS built-in *Endpoints*. Therefore, each RTPS built-in *Endpoint* depends on some DataType that represents the logical contents of the data written into its HistoryCache.

Figure 8.26 defines the ParticipantMessageData datatype associated with the RTPS built-in Endpoint for the DCPSParticipantMessage Topic.

Pa	<mark>articipantMessage</mark> Data
+	guid:GUID_t kind:octet[4]
+	data : octet [0*]

Figure 8.26 - Participant Message Data

DDSI-RTPS version 2.5

Deleted: 2.3

117

# 8.4.13.5 Implementing Writer Liveliness Protocol Using the BuiltinParticipantMessageWriter and Builtin- ParticipantMessageReader

The liveliness of a subset of *Writers* belonging to a *Participant* is asserted by writing a sample to the *BuiltinParticipantMessageWriter*. If the *Participant* contains one or more *Writers* with a liveliness of AUTOMATIC\_LIVELINESS\_QOS, then one sample is written at a rate faster than the smallest lease duration among the *Writers* sharing this QoS. Similarly, a separate sample is written if the *Participant* contains one or more *Writers* with a liveliness of MANUAL\_BY\_PARTICIPANT\_LIVELINESS\_QOS at a rate faster than the smallest lease duration among these *Writers*. The two instances are orthogonal in purpose so that if a *Participant* contains *Writers* of each of the two liveliness kinds described, two separate instances must be periodically written. The instances are distinguished using their DDS key, which is comprised of the *participantGuidPrefix* and *kind* fields. Each of the two types of liveliness QoS handled through this protocol will result in a unique *kind* field and therefore form two distinct instances in the *HistoryCache*.

In both liveliness cases the *participantGuidPrefix* field contains the GuidPrefix\_t of the *Participant* that is writing the data (and therefore asserting the liveliness of its *Writers*).

The DDS liveliness kind MANUAL\_BY\_TOPIC\_LIVELINESS\_QOS is not implemented using the *BuiltinParticipantMessageWriter* and *BuiltinParticipantMessageReader*. It is discussed in 8.7.2.2.3.

# 8.4.14 Optional Behavior

This sub clause describes optional features of the RTPS protocol. Optional features may not be supported by all RTPS implementations. An optional feature does not affect basic interoperability, but is only available if all implementations involved support it.

#### 8.4.14.1 Large Data

As described in 7.6, RTPS poses very few requirements on the underlying transport. It is sufficient that the transport offers a connectionless service capable of sending packets best-effort.

That said, a transport may impose its own limitations. For example, it may limit the maximum packet size (e.g., 64K for UDP) and hence the maximum RTPS Submessage size. This mainly affects the **Data** Submessage, as it limits the maximum size of the *serializedData* or also, the maximum serialized size of the data type used.

In order to address this limitation, 8.3.	introduces the following Submessages to enable fragmenting large data:	Deleted: 8

- DataFrag
- HeartbeatFrag
- NackFrag

The following sub clauses list the corresponding behavior required for interoperability.

#### 8.4.14.1.1 How to select the fragment size

The fragment size is determined by the Writer and must meet the following requirements:

- All transports available to the *Writer* must be able to accommodate DataFrag Submessages containing at least one fragment. This means the transport with the smallest maximum message size determines the fragment size.
- The fragment size must be fixed for a given *Writer* and is identical for all remote *Readers*. By fixing the fragment size, the data a fragment number refers to does not depend on a particular remote *Reader*. This simplifies processing negative acknowledgements (NackFrag) from a *Reader*.
- The fragment size must satisfy: fragment size <= 65536 bytes.</li>

Note the fragment size is determined by all transports available to the *Writer*, not simply the subset of transports required to reach all currently known *Readers*. This ensures newly discovered *Readers*, regardless of the

Deleted: 2.3

.88.3.7

118

transport they can be reached on, can be accommodated without having to change the fragment size, which would violate the above requirements.

#### 8.4.14.1.2 How to send fragments

If fragmentation is required, a **Data** Submessage is replaced by a sequence of **DataFrag** Submessages. The protocol behavior for sending **DataFrag** Submessages matches that for sending regular **Data** Submessages with the following additional requirements:

- DataFrag Submessages are sent in order, where ordering is defined by increasing fragment numbers. Note this does not guarantee in order arrival.
- Data must only be fragmented if required. If multiple transports are available to the *Writer* and some transports do not require fragmentation, a regular Data Submessage must be sent on those transports instead. Likewise, for variable size data types, a regular Data Submessage must be used if fragmentation is not required for a particular sequence number.
- For a given sequence number, if in-line QoS parameters are used, they must be included with the first DataFrag Submessage (containing the fragment with fragment number equal to 1). They may also be included withsubsequent DataFrag submessages for this sequence number, but this is not required.

If a transport can accommodate multiple fragments of the given fragment size, it is recommended that implementations concatenate as many fragments as possible into a single **DataFrag** message.

When sending multiple **DataFrag** messages, flow control may be required to avoid flooding the network. Possible approaches include a leaky bucket or token bucket flow control scheme. This is not part of the RTPS specification.

#### 8.4.14.1.3 How to re-assemble fragments

**DataFrag** Submessages contain all required information to re-assemble the serialized data. Once all fragments have been received, the same protocol behavior applies as for a regular **Data** Submessage.

Note that implementations must be able to handle out-of-order arrival of DataFrag submessages.

# 8.4.14.1.4 Reliable Communication

The protocol behavior for reliably sending **DataFrag** Submessages matches that for sending regular **Data** Submessages with the following additional requirements:

- The semantics for a Heartbeat Submessage remains unchanged: A Heartbeat message must only
  include those sequence numbers for which *all* fragments are available.
- The semantics for an AckNack Submessage remain unchanged: an AckNack message must only
  positively acknowledge a sequence number when all fragments were received for that sequence
  number. Likewise, a sequence number must be negatively acknowledged only when all fragments are
  missing.
- In order to negatively acknowledge a subset of fragments for a given sequence number, a NackFrag Submessage must be used. When data is fragmented, a Heartbeat may trigger both AckNack and NackFrag Submessages.

#### Additional considerations:

• As mentioned above, a **Heartbeat** Submessage can only include a sequence number once all fragments for that sequence number are available. If a *Writer* wants to inform a *Reader* on the partial

DDSI-RTPS version 2.5,

Deleted: 2.3

availability of fragments for a given sequence number, a **HeartbeatFrag** Submessage can be used instead. Fragment level reliability may be helpful for very large data and when using flow control.

A NackFrag Submessage can only be sent in response to a Heartbeat or HeartbeatFrag submessage.

#### 8.4.15 Implementation Guidelines

The contents of this sub clause are not part of the formal specification of the protocol. The purpose of this sub clause is to provide guidelines for high-performance implementations of the protocol.

# 8.4.15.1 Implementation of ReaderProxy and WriterProxy

The PIM models the *ReaderProxy* as maintaining an association with each *CacheChange* in the *Writer's HistoryCache*. This association is modeled as being mediated by the association class *ChangeForReader*. The direct implementation of this model would result in a lot of information being maintained for each *ReaderProxy*. In practice, what is required is that the *ReaderProxy* is able to implement the operations used by the protocol and this does not require the use of explicit associations.

For example, the operations unsent\_changes() and next\_unsent\_change() can be implemented by having the *ReaderProxy* maintain a single sequence number 'highestSeqNumSent.' The highestSeqNumSent would record the highest value of the sequence number of any *CacheChange* sent to the *ReaderProxy*. Using this the operation unsent\_changes() could be implemented by looking up all changes in the *HistoryCache* and selecting the ones with sequenceNumber greater than highestSeqNumSent. The implementation of next\_unsent\_change() would also look at the *HistoryCache* and return the *CacheChange* that has the next-highest sequence number greater than highestSeqNumSent. These operations could be done efficiently if the *HistoryCache* maintains an index by sequenceNumber.

The same techniques can be used to implement, requested\_changes(), requested\_changes\_set(), and next\_requested\_change(). In this case, the implementation can maintain a sliding window of sequence numbers (which can be efficiently represented by a *SequenceNumber\_t lowestRequestedChange* and a fixed-length bitmap) to store whether a particular sequence number is currently requested. Requests that do not fit in the window can be ignored as they correspond to sequence numbers higher than the ones in the window and the reader can be relied on resending the request later if it is still missing the change.

Similar techniques can be used to implement acked\_changes\_set() and unacked\_changes().

#### 8.4.15.2 Efficient use of Gap and AckNack Submessages

Both Gap and AckNack Submessages are designed such that they can contain information about a set of sequence numbers. For simplicity, the virtual machine used in the protocol description did not always attempt to fully use these Submessages to store all the sequence numbers for which they would apply. The result would be that sometimes multiple Gap or AckNack messages would be sent when, a more efficient implementation, would have combined these Submessages into a single one. All these implementations are compliant with the protocol and interoperable. However, implementations that combine multiple Gap and AckNack Submessages and take advantage of the ability of these Submessages to contain a set of sequence number will be more efficient in both bandwidth and CPU usage.

#### 8.4.15.3 Coalescing multiple Data Submessages

The RTPS protocol allows multiple Submessages to be coalesced into a single RTPS message. This means that they will all share a single RTPS Header and be sent in a single 'network-transport transaction.' Most network-transports have a relatively-large fixed overhead compared with the extra cost of additional bytes in the message. Therefore, implementations that combine Submessages into a single RTPS message will in general make better utilization of CPU and bandwidth.

A particularly common case is the coalescing of multiple **Data** Submessages into a single RTPS message. The need for this can occur in a response to an **AckNack** requesting multiple changes or as a result of multiple

Deleted: 2.3

120

changes made on the writer side that have not yet been propagated to the reader. In all these cases, it is generally beneficial to coalesce the Submessages into fewer RTPS messages.

Note that the coalescing of **Data** Submessages is not restricted to Submessages originating from the same RTPS Writer. It is also possible to coalesce Submessages originating from multiple RTPS Writer entities. RTPS Writer entities that correspond to DDS DataWriter entities belonging to the same DDS Publisher are prime candidates for this.

# 8.4.15.4 Piggybacking HeartBeat Submessages

The RTPS protocol allows Submessages of different kinds to be coalesced into a single RTPS message. A particularly useful case is the piggybacking of **HeartBeat** Submessages following **Data** Submessages. This allows the RTPS *Writer* to explicitly request an acknowledgment of the changes it sent without the additional traffic needed to send a separate **HeartBeat**.

#### 8.4.15.5 Sending to unknown readerld

As described in the Messages Module, it is possible to send RTPS Messages where the readerId is left unspecified (ENTITYID\_UNKNOWN). This is required when sending these Messages over Multicast, but also allows to send a single Message over unicast to reach multiple *Readers* within the same *Participant*. Implementations are encouraged to use this feature to minimize bandwidth usage.

#### 8.4.15.6 Reclaiming Finite Resources from Unresponsive Readers

An implementation likely has finite resources to work with. For a *Writer*, reclaiming queue resources should happen when all *Readers* have acknowledged a sample in the queue and resources limits dictate that the old sample entry is to be used for a new sample.

There may be scenarios where an alive *Reader* becomes unresponsive and will never acknowledge the *Writer*. Instead of blocking on the unresponsive *Reader*, the *Writer* should be allowed to deem the *Reader* as 'Inactive' and proceed in updating its queue. The state of a *Reader* is either Active or Inactive. Active *Readers* have sent ACKNACKs that have been recently received. The *Writer* should determine the inactivity of a *Reader* by using a mechanism based on the rate and number of ACKNACKs received. Then samples that have been acknowledged by all Active *Readers* can be freed, and the *Writer* can reclaim those resources if necessary. Note that strict reliability is not guaranteed when a *Reader* becomes Inactive.

#### 8.4.15.7 Setting Count in Heartbeat, HeartbeatFrag, AckNack, and NackFrag submessages

The Count element of a HEARTBEAT differentiates between logical HEARTBEATs. A received HEARTBEAT with the same Count as a previously received HEARTBEAT can be ignored to prevent triggering a duplicate repair session. So, an implementation should ensure that same logical HEARTBEATs are tagged with the same Count.

The HEARTBEATS received by a *Reader* should have Counts greater than all older HEARTBEATs from the same *Writer*. Otherwise they can be discarded. As long as this requirement is met, it is up to the implementation to decide whether a *Writer* keeps a Count specific to each *Reader* or the Count is shared among all of its matching *Readers*. The same logic applies for Counts of ACKNACKs. It is up to the implementation to decide whether a *Reader* keeps a Count specific to each *Writer* or if it is shared among all of its matching *Writers*.

The Count element should be incremented and compared according to modular arithmetic rules in order to accommodate the integer overflow.

# 8.5 Discovery Module

The RTPS Behavior Module assumes RTPS Endpoints are properly configured and paired up with matching remote Endpoints. It does not make any assumptions on how this configuration took place and only defines how to exchange data between these Endpoints.

DDSI-RTPS version 2.5

Deleted: 2.3

In order to be able to configure Endpoints, implementations must obtain information on the presence of remote Endpoints and their properties. How to obtain this information is the subject of the Discovery Module.

The Discovery Module defines the RTPS discovery protocol. The purpose of the discovery protocol is to allow each RTPS *Participant* to discover other relevant *Participants* and their *Endpoints*. Once remote Endpoints have been discovered, implementations can configure local Endpoints accordingly to establish communication.

The DDS specification equally relies on the use of a discovery mechanism to establish communication between matched DataWriters and DataReaders. DDS implementations must automatically discover the presence of remote entities, both when they join and leave the network. This discovery information is made accessible to the user through DDS built-in topics.

The RTPS discovery protocol defined in this Module provides the required discovery mechanism for DDS.

# 8.5.1 Overview

- The RTPS specification splits up the discovery protocol into two independent protocols:
  - 1. Participant Discovery Protocol
  - 2. Endpoint Discovery Protocol

A *Participant* Discovery Protocol (PDP) specifies how *Participants* discover each other in the network. Once two *Participants* have discovered each other, they exchange information on the *Endpoints* they contain using an *Endpoint* Discovery Protocol (EDP). Apart from this causality relationship, both protocols can be considered independent.

Implementations may choose to support multiple PDPs and EDPs, possibly vendor-specific. As long as two Participants have at least one PDP and EDP in common, they can exchange the required discovery information. For the purpose of interoperability, all RTPS implementations must provide at least the following discovery protocols:

- 1. Simple Participant Discovery Protocol (SPDP)
- 2. Simple Endpoint Discovery Protocol (SEDP)

Both are basic discovery protocols that suffice for small to medium scale networks. Additional PDPs and EDPs that are geared towards larger networks may be added to future versions of the specification.

Finally, the role of a discovery protocol is to provide information on discovered remote *Endpoints*. How this information is used by a *Participant* to configure its local *Endpoints* depends on the actual implementation of the RTPS protocol and is not part of the discovery protocol specification. For example, for the reference implementations introduced in 8.4.7, the information obtained on the remote *Endpoints* allows the implementation to configure:

- The RTPS ReaderLocator objects that are associated with each RTPS StatelessWriter.
- · The RTPS ReaderProxy objects associated with each RTPS StatefulWriter.
- The RTPS WriterProxy objects associated with each RTPS StatefulReader.

The Discovery Module is organized as follows:

- The SPDP and SEDP rely on pre-defined RTPS built-in Writer and Reader Endpoints to exchange discovery information. 8.5.2 introduces these RTPS built-in Endpoints.
- The SPDP is discussed in 853.
- The SEDP is discussed in 854.

# 8.5.2 RTPS Built-in Discovery Endpoints

The DDS specification specifies that discovery takes place using "built-in" DDS *DataReaders* and *DataWriters* with pre- defined Topics and QoS.

Deleted: 2.3

122

•

There are four pre-defined built-in Topics: "DCPSParticipant," "DCPSSubscription," "DCPSPublication," and "DCPSTopic." The DataTypes associated with these Topics are also specified by the DDS specification and mainly contain Entity QoS values.

For each of the built-in Topics, there exists a corresponding DDS built-in DataWriter and DDS built-in DataReader. The built-in DataWriters are used to announce the presence and QoS of the local DDS Participant and the DDS Entities it contains (DataReaders, DataWriters and Topics) to the rest of the network. Likewise, the built-in DataReaders collect this information from remote Participants, which is then used by the DDS implementation to identify matching remote Entities. The built-in DataReaders act as regular DDS DataReaders and can also be accessed by the user through the DDS API.

The approach taken by the RTPS Simple Discovery Protocols (SPDP and SEDP) is analogous to the built-in Entity concept. RTPS maps each built-in DDS DataWriter or DataReader to an associated built-in RTPS *Endpoint*. These built- in Endpoints act as regular Writer and Reader Endpoints and provide the means to exchange the required discovery information between Participants using the regular RTPS protocol defined in the Behavior Module.

The SPDP, which concerns itself with how Participants discover each other, maps the DDS built-in Entities for the "DCPSParticipant" Topic. The SEDP, which specifies how to exchange discovery information on local Topics, DataWriters and DataReaders, maps the DDS built-in Entities for the "DCPSSubscription," "DCPSPublication" and "DCPSTopic" Topics.

### 8.5.3 The Simple Participant Discovery Protocol

The purpose of a PDP is to discover the presence of other Participants on the network and their properties.

A Participant may support multiple PDPs, but for the purpose of interoperability, all implementations must support at least the Simple Participant Discovery Protocol.

#### 8.5.3.1 General Approach

The RTPS Simple Participant Discovery Protocol (SPDP) uses a simple approach to announce and detect the presence of Participants in a domain.

For each *Participant*, the SPDP creates two RTPS built-in Endpoints: the *SPDPbuiltinParticipantWriter* and the SPDPbuiltinParticipantReader.

The SPDPbuiltinParticipantWriter is an RTPS Best-Effort StatelessWriter. The HistoryCache of the SPDPbuiltinParticipantWriter contains a single data-object of type SPDPdiscoveredParticipantData. The value of this data-object is set from the attributes in the Participant. If the attributes change, the data-object is replaced.

The SPDPbuiltinParticipantWriter periodically sends this data-object to a pre-configured list of locators to announce the Participant's presence on the network. This is achieved by periodically calling StatelessWriter::unsent\_changes\_reset, which causes the StatelessWriter to resend all changes present in its HistoryCache to all locators. The periodic rate at which the SPDPbuiltinParticipantWriter sends out the SPDPdiscoveredParticipantData defaults to a PSM specified value. This period should be smaller than the leaseDuration specified in the SPDPdiscoveredParticipantData (see also 8.5.3.3.2).

The pre-configured list of locators may include both unicast and multicast locators. Port numbers are defined by each PSM. These locators simply represent possible remote Participants in the network, no Participant need actually be present. By sending the *SPDPdiscoveredParticipantData* periodically, Participants can join the network in any order.

The SPDPbuiltinParticipantReader receives the SPDPdiscoveredParticipantData announcements from the remote Participants. The contained information includes what Endpoint Discovery Protocols the remote Participant supports. The proper Endpoint Discovery Protocol is then used for exchanging Endpoint information with the remote Participant.

DDSI-RTPS version 2.5

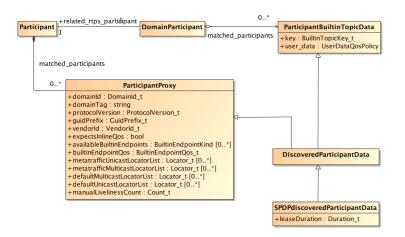
Deleted: 2.3

Implementations can minimize any start-up delays by sending an additional *SPDPdiscoveredParticipantData* in response to receiving this data-object from a previously unknown Participant, but this behavior is optional. Implementations may also enable the user to choose whether to automatically extend the pre-configured list of locators with new locators from newly discovered Participants. This enables asymmetric locator lists. These last two features are optional and not required for the purpose of interoperability.

#### 8.5.3.2 SPDPdiscoveredParticipantData

The SPDP discovered Participant Data defines the data exchanged as part of the SPDP.

Figure 8.27 illustrates the contents of the *SPDPdiscoveredParticipantData*. As shown in the figure, the *SPDPdiscoveredParticipantData* specializes the *ParticipantProxy* and therefore includes all the information necessary to configure a discovered *Participant*. The *SPDPdiscoveredParticipantData* also specializes the DDS-defined DDS::ParticipantBuiltinTopicData providing the information the corresponding DDS built-in DataReader needs.



#### Figure 8.27 - SPDPdiscoveredParticipantData

The attributes of the *SPDPdiscoveredParticipantData* and their interpretation are described in Table 8.78. Deleted: Table 8.78Table 8.74

#### [DDSIRTP25-25 - Revise list of Submessages EntityIDs and PIDs reserved for ...]

Table 8.78 - RTPS SPDPdiscoveredParticipantData attributes

RTPS SPDPdiscoveredParticipantData			
attribute	type	meaning	
domainId	DomainId_t	Identifies the DDS domainId of the associated DDS DomainParticipant.	
domainTag	string	Identifies the DDS domainTag of the associated DDS DomainParticipant.	
protocolVersion	ProtocolVersion_t	Identifies the RTPS protocol version used by the Participant.	

Deleted: 2.3

Deleted: 7874

124

I

guidPrefix	GuidPrefix_t	The common GuidPrefix_t of the Participant and all the Endpoints contained within the Participant.	
vendorId	VendorId_t	Identifies the vendor of the DDS middleware that contains the Participant.	
expectsInlineQos	bool	Describes whether the Readers within the Participant expect that the QoS values that apply to each data modification are encapsulated included with each Data.	
metatrafficUnicastLocatorL ist	Locator_t[*]	List of unicast locators (transport, address, port combinations) that can be used to send messages to the built-in Endpoints contained in the Participant.	
metatrafficMulticastLocato rList	Locator_t[*]	List of multicast locators (transport, address, port combinations) that can be used to send messages to the built-in Endpoints contained in the Participant.	
defaultUnicastLocatorList	Locator_t[1*]	Default list of unicast locators (transport, address, port combinations) that can be used to send messages to the user-defined Endpoints contained in the Participant. These are the unicast locators that will be used in case the Endpoint does not specify its own set of Locators, so at least one Locator must be present.	
defaultMulticastLocator List	Locator_t[*]	Default list of multicast locators (transport, address, port combinations) that can be used to send messages to the user-defined Endpoints contained in the Participant. These are the multicast locators that will be used in case the Endpoint does not specify its own set of Locators.	
availableBuiltinEndpoints	BuiltinEndpointSet_t	All Participants must support the SEDP. This attribute identifies the kinds of built-in SEDP Endpoints that are available in the Participant. This allows a Participant to indicate that it only contains a subset of the possible built- in Endpoints. See also <u>8.5.3.2.1 and 9.3.2.12</u>	Deleted: 8.5.4.3.1
leaseDuration	Duration_t	How long a Participant should be considered alive every time an announcement is received from the Participant. If a Participant fails to send another announcement within this time period, the Participant can be considered gone. In that case, any resources associated to the Participant and its Endpoints can be freed.	<ul> <li>Possible members in the BuiltinEndpointSet_t are:</li> <li>PUBLICATIONS_DETECTOR,</li> <li>PUBLICATIONS_ANNOUNCER,</li> <li>SUBSCRIPTIONS_DETECTOR,</li> <li>SUBSCRIPTIONS_ANNOUNCER,</li> <li>TOPICS_DETECTOR, TOPICS_ANNOUNCER</li> <li>PARTICIPANT_MESSAGE_READER</li> <li>PARTICIPANT_MESSAGE_WRITER</li> <li>Vendor specific extensions may be used to denote support</li> </ul>
manualLivelinessCount	Count_t	Used to implement MANUAL_BY_PARTICIPANT liveliness QoS. When liveliness is asserted, the manualLivelinessCount is incremented and a new SPDPdiscoveredParticipantData is sent.	for additional EDPs
builtinEndpointQos	BuiltinEndpointQos_t	Provides additional information on the QoS of the built- in Endpoints supported by the Participant.	

As mentioned in 8.5.3.1, the *SPDPdiscoveredParticipantData* lists the Endpoint Discovery Protocols supported by the *Participant*. The attributes shown in <u>Table 8.78</u> only reflect the mandatory SEDP. There are currently no other Endpoint Discovery Protocols defined by the RTPS specification. In order to extend

Deleted: Table 8.78Table 8.74

DDSI-RTPS version 2.5,

Deleted: 2.3

125

<i>SPDPdiscoveredParticipantData</i> to include additional EDPs, the standard RTPS extension mechanisms can be used. Please refer to <u>9.6.3</u> for additional information.			<b>Deleted:</b> 9.6.39.6.2
3.5.3.2.1 The available	BuiltinEndpoints attr	ibute	
<u> DDSIRTP25-25 - R</u>	evise list of Subm	essages EntityIDs and PIDs reserved for]	
The <b>SPDPdiscoveredPar</b>	ticipantData provides	information about the builtin endpoints supported by the	
<b>Participant</b> . This informa	tion is contained in th	e availableBuiltinEndpoints attribute.	
PUBLICATIONS_DETE SUBSCRIPTIONS_ANN	CTOR, PUBLICATIO OUNCER, TOPICS	the <i>availableBuiltinEndpoints</i> <sup>4</sup> nclude: DNS ANNOUNCER, SUBSCRIPTIONS DETECTOR, DETECTOR, TOPICS ANNOUNCER, ARTICIPANT_MESSAGE_WRITER.	
The <i>availableBuiltinEndj</i> 9.3.2.12.	points may also annou	nce builtin endpoints defined in other DDS specifications. See	
8.5.3.3 The built-in I	Endpoints used by	the Simple Participant Discovery Protocol	
Figure 8.28, illustrates the	built-in Endpoints in	troduced by the Simple Participant Discovery Protocol.	Deleted: Figure 8.28Figure 8.28
SPDPbuiltinPar Figure 8.28 - The built-in The Protocol reserves the ENTITYID_SPDP_E ENTITYID_SPDP_E 8.5.3.3.1 SPDPbuiltinP	following values of th DUILTIN_PARTICIPA UILTIN_PARTICIPA articipantWriter ues for configuring the	Seader (Protocol. Discovery. Simple Discovery) Seader (Protocol. Discovery. Simple Discovery. Simple Discovery) Seader (Protocol. Discovery. Simple Discovery) Seader (Protocol. Discovery. Simple Discovery. Simple Discovery) Seader (Protocol. Discovery. Simple Discov	Deleted: Table 8.79Table 8.75 Deleted: 7975
	SPDPb	uiltinParticipantWriter	
attribute	type	value	
			Deleted: 2.3

l

unicastLocatorList	Locator_t[*]	<auto-detected> Transport-kinds and addresses are either auto-detected or configured by the application. Ports are a parameter to the SPDP initialization or else are set to a PSM-specified value that depends on the domainId.</auto-detected>
multicastLocatorList	Locator_t[*]	<pre><parameter initialization="" spdp="" the="" to=""> Defaults to a PSM-specified value.</parameter></pre>
reliabilityLevel	ReliabilityKind_t	BEST_EFFORT
topicKind	TopicKind_t	WITH_KEY
resendPeriod	Duration_t	<pre><parameter initialization="" spdp="" the="" to=""> Defaults to a PSM-specified value.</parameter></pre>
readerLocators	ReaderLocator[*]	<pre><parameter initialization="" spdp="" the="" to=""></parameter></pre>

#### 8.5.3.3.2 SPDPbuiltinParticipantReader

The SPDPbuiltinParticipantReader is configured with the attribute values shown in Table 8.80,

Table 8.80,- Attributes of the RTPS StatelessReader used by the SPDP

SPDPbuiltinParticipantReader				
attribute	type	value		
unicastLocatorList	Locator_t[*]	<auto-detected> Transport-kinds and addresses are either auto-detected or configured by the application. Ports are a parameter to the SPDP initialization or else are set to a PSM-specified value that depends on the domainId.</auto-detected>		
multicastLocatorList	Locator_t[*]	<pre><parameter initialization="" spdp="" the="" to="">. Defaults to a PSM-specified value.</parameter></pre>		
reliabilityLevel	ReliabilityKind_t	BEST_EFFORT		
topicKind	TopicKind_t	WITH_KEY		

The *HistoryCache* of the *SPDPbuiltinParticipantReader* contains information on all active discovered participants; the key used to identify each data-object corresponds to the *Participant* GUID.

Each time information on a participant is received by the *SPDPbuiltinParticipantReader*, the SPDP examines the HistoryCache looking for an entry with a key that matches the Participant GUID. If an entry with a matching key is not there, a new entry is added keyed by the GUID of the Participant.

Periodically, the SPDP examines the SPDPbuiltinParticipantReader HistoryCache looking for stale entries defined as those that have not been refreshed for a period longer than their specified leaseDuration. Stale entries are removed.

#### 8.5.3.4 Logical ports used by the Simple Participant Discovery Protocol

As mentioned above, each *SPDPbuiltinParticipantWriter* uses a pre-configured list of locators to announce a Participant's presence on the network.

DDSI-RTPS version 2.5,

Deleted: 2.3

127

Deleted: Table 8.80Table 8.76

Deleted: 8076

In order to enable plug-and-play interoperability, the pre-configured list of locators must use the following wellknown logical ports:

Table 8.81 - Logical ports used by the Simple Participant Discovery Protocol

Port	Locators configured using this port		
SPDP_WELL_KNOWN_UNICAST_PORT	entries in SPDPbuiltinParticipantReader.unicastLocatorList, unicast entries in SPDPbuiltinParticipantWriter.readerLocators		
SPDP_WELL_KNOWN_MULTICAST_PORT	entries in SPDPbuiltinParticipantReader.multicastLocatorList, multicast entries in SPDPbuiltinParticipantWriter.readerLocators		

The actual value for the logical ports is defined by the PSM.

# 8.5.4 The Simple Endpoint Discovery Protocol

An Endpoint Discovery Protocol defines the required information exchange between two *Participants* in order to discover each other's *Writer* and *Reader* Endpoints.

A Participant may support multiple EDPs, but for the purpose of interoperability, all implementations must support at least the *Simple Endpoint Discovery Protocol*.

#### 8.5.4.1 General Approach

Similar to the SPDP, the Simple Endpoint Discovery Protocol uses pre-defined built-in Endpoints. The use of pre-defined built-in Endpoints means that once a *Participant* knows of the presence of another *Participant*, it can assume the presence of the built-in Endpoints made available by the remote participant and establish the association with the locally-matching built-in Endpoints.

The protocol used to communicate between built-in Endpoints is the same as used for application-defined Endpoints. Therefore, by reading the built-in *Reader* Endpoints, the protocol virtual machine can discover the presence and QoS of the DDS Entities that belong to any remote *Participants*. Similarly, by writing the built-in *Writer* Endpoints a *Participant* can inform the other *Participants* of the existence and QoS of local DDS Entities.

The use of built-in topics in the SEDP therefore reduces the scope of the overall discovery protocol to the determination of which *Participants* are present in the system and the attribute values for the *ReaderProxy* and *WriterProxy* objects that correspond to the built-in Endpoints of these *Participants*. Once that is known, everything else results from the application of the RTPS protocol to the communication between the built-in RTPS *Readers* and *Writers*.

#### 8.5.4.2 The built-in Endpoints used by the Simple Endpoint Discovery Protocol

The SEDP maps the DDS built-in Entities for the "DCPSSubscription," "DCPSPublication," and "DCPSTopic" Topics. According to the DDS specification, the reliability QoS for these built-in Entities is set to 'reliable.' The SEDP therefore maps each corresponding built-in DDS DataWriter or DataReader into corresponding *reliable* RTPS Writer and Reader Endpoints.

For example, as illustrated in Figure 8.29, the DDS built-in DataWriters for the "DCPSSubscription," "DCPSPublication," and "DCPSTopic" Topics can be mapped to reliable RTPS *StatefulWriters* and the corresponding DDS built-in DataReaders to reliable RTPS *StatefulReaders*. Actual implementations need not use the stateful reference implementation. For the purpose of interoperability, it is sufficient that an

Deleted: 2.3

128

DDSI-RTPS version 2.5,

Deleted: 8177

implementation provides the required built-in Endpoints and reliable communication that satisfies the general requirements listed in 8.4.2.

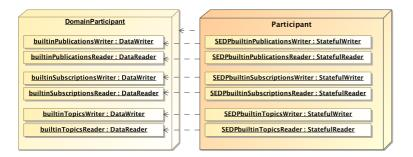


Figure 8.29 - Example mapping of the DDS Built-in Entities to corresponding RTPS built-in Endpoints

The RTPS Protocol reserves the following values of the *EntityId\_t* for the built-in Endpoints:

ENTITYID\_SEDP\_BUILTIN\_PUBLICATIONS\_ANNOUNCER ENTITYID\_SEDP\_BUILTIN\_PUBLICATIONS\_DETECTOR ENTITYID\_SEDP\_BUILTIN\_SUBSCRIPTIONS\_ANNOUNCER ENTITYID\_SEDP\_BUILTIN\_SUBSCRIPTIONS\_DETECTOR ENTITYID\_SEDP\_BUILTIN\_TOPICS\_ANNOUNCER\_ENTITYID\_SEDP\_BUILTIN\_TOPICS\_DETECTOR

The actual value for the reserved *EntityId\_t* is defined by each PSM.

#### 8.5.4.3 Built-in Endpoints required by the Simple Endpoint Discovery Protocol

Implementations are not required to provide all built-in Endpoints.

As mentioned in the DDS specification, Topic propagation is optional. Therefore, it is not required to implement the *SEDPbuiltinTopicsReader* and *SEDPbuiltinTopicsWriter* built-in Endpoints and for the purpose of interoperability, implementations should not rely on their presence in remote Participants.

As far as the remaining built-in Endpoints are concerned, a Participant is only required to provide the built-in Endpoints required for matching up local and remote Endpoints. For example, if a DDS Participant will only contain DDS DataWriters, the only required RTPS built-in Endpoints are the SEDPbuiltinPublicationsWriter and the SEDPbuiltinSubscriptionsReader. The SEDPbuiltinPublicationsReader and the SEDPbuiltinSubscriptionsWriter built-in Endpoints serve no purpose in this case.

The SPDP specifies how a Participant informs other Participants about what built-in Endpoints it has available. This is discussed in 8.5.3.2.

# 8.5.4.4 Data Types associated with built-in Endpoints used by the Simple Endpoint Discovery Protocol

Each RTPS *Endpoint* has a *HistoryCache* that stores changes to the data-objects associated with the *Endpoint*. This also applies to the RTPS built-in *Endpoints*. Therefore, each RTPS built-in *Endpoint* depends on some DataType that represents the logical contents of the data written into its *HistoryCache*.

Figure 8.30 defines the *DiscoveredWriterData*, *DiscoveredReaderData*, and *DiscoveredTopicData* DataTypes associated with the RTPS built-in Endpoints for the "DCPSPublication," "DCPSSubscription," and "DCPSTopic" Topics. The DataType associated with the "DCPSParticipant" Topic is defined in 8.5.3.2.

The DataType associated with each RTPS built-in Endpoint contains all the information specified by DDS for the corresponding built-in DDS Entity. For this reason, *DiscoveredReaderData* extends the DDS-defined

Deleted: Figure 8.30Figure 8.30 Formatted: Body Text Char

Deleted: 2.3

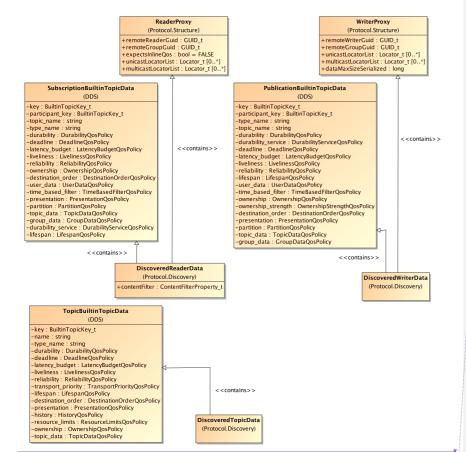
DDSI-RTPS version 2.5

129

DDS::SubscriptionBuiltinTopicData, *DiscoveredWriterData* extends DDS::PublicationBuiltinTopicData, and *DiscoveredTopicData* extends DDS::TopicBuiltinTopicData.

In addition to the data needed by the associated built-in DDS Entities, the "Discovered" DataTypes also include all the information that may be needed by an implementation of the protocol to configure the RTPS Endpoints. This information is contained in the RTPS *ReaderProxy* and *WriterProxy*.

# [DDSIRTP25-3 - Incomplete specification of how a Publisher and ... identified]






Figure 8.30 - Data types associated with built-in Endpoints used by the Simple Endpoint Discovery Protocol

An implementation of the protocol need not necessarily send all information contained in the DataTypes. If any information is not present, the implementation can assume the default values, as defined by the PSM. The PSM also defines how the discovery information is represented on the wire.

The RTPS built-in Endpoints used by the SEDP and their associated DataTypes are shown in Figure 8.31.

Deleted: 2.3

130

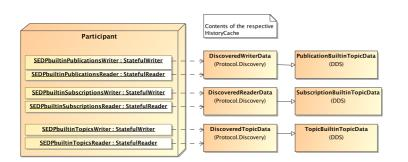


Figure 8.31 - Built-in Endpoints and the DataType associated with their respective HistoryCache

The contents of the *HistoryCache* for each built-in Endpoint can be described in terms of the following aspects: DataType, Cardinality, Data-object insertion, Data-object modification, and Data-object deletion.

- DataType. The type of the data stored in the cache. This is partly defined by the DDS specification.
- Cardinality. The number of different data-objects (each with a different key) that can potentially be stored in the cache.
- Data-object insertion. Conditions under which a new data-object is inserted into the cache.
- Data-object modification. Conditions under which the value of an existing data-object is modified.
- Data-object deletion. Conditions under which an existing data-object is removed from the cache. It is illustrative to describe the *HistoryCache* for each of the built-in Endpoints.

# 8.5.4.4.1 SEDPbuiltinPublicationsWriter and SEDPbuiltinPublicationsReader

Table 8.82 describes the HistoryCache for the SEDPbuiltinPublicationsWriter and           SEDPbuiltinPublicationsReader.	 (	Deleted: Table 8.82Table 8.78
Table 8.82 <sub>4</sub> - Contents of the HistoryCache for the SEDPbuiltinPublicationsWriter and SEDPbuiltinPublicationsReader	 (	Deleted: 8278

ī

T

131

	-
aspect	description
DataType	DiscoveredWriterData
Cardinality	The number of DataWriters contained by the DomainParticipant. There is a one-to-one correspondence between each DataWriter in the participant and a data-object that describes the DataWriter stored in the WriterHistoryCache for the SEDPbuiltinPublicationsWriter.
Data-Object insertion	Each time a DataWriter is created in the DomainParticipant.
Data-Object modification	Each time the QoS of an existing DataWriter is modified.
Data-Object deletion	Each time an existing DataWriter belonging to the DomainParticipant is deleted.

# 8.5.4.4.2 SEDPbuiltinSubscriptionsWriter and SEDPbuiltinSubscriptionsReader

Table 8.83 describes the HistoryCache for the SEDPbuiltinSubscriptionsWriter and	 Deleted: Table 8.83Table 8.79
SEDPbuiltinSubscriptionsReader.	 

Table 8.83 - Contents of the HistoryCache for the SEDPbuiltinSubscriptionsWriter and

DDSI-RTPS version 2.5

Deleted: 8379 Deleted: 2.3

Delete

#### SEDPbuiltinSubscriptionsReader

aspect	description
DataType	DiscoveredReaderData
Cardinality	The number of DataReaders contained by the DomainParticipant. There is a one-to-one correspondence between each DataReaders in the Participant and a data-object that describes the DataReaders stored in the WriterHistoryCache for the SEDPbuiltinSubscriptionsWriter.
Data-Object insertion	Each time a DataReader is created in the DomainParticipant.
Data-Object modification	Each time the QoS of an existing DataReader is modified.
Data-Object deletion	Each time an existing DataReader belonging to the DomainParticipant is deleted.

# 8.5.4.4.3 SEDPbuiltinTopicsWriter and SEDPbuiltinTopicsReader

Table 8.84 describes the HistoryCache for the SEDPbuiltinTopicsWriter and builtinTopicsReader.

**Deleted:** 8480

Deleted: Table 8.84Table 8.80

Table 8.84 - Contents of the HistoryCache for the SEDPbuiltinTopicsWriter and SEDPbuiltinTopicsReader

aspect	description	
DataType	DiscoveredTopicData	
Cardinality	The number of Topics created by the DomainParticipant. There is a one-to-one correspondence between each Topic created by the DomainParticipant and a data-object that describes the Topic stored in the WriterHistoryCache for the builtinTopicsWriter.	
Data-Object insertion	Each time a Topic is created in the DomainParticipant.	
Data-Object modification	Each time the QoS of an existing Topic is modified.	
Data-Object deletion	Each time an existing Topic belonging to the DomainParticipant is deleted.	

# 8.5.5 Interaction with the RTPS virtual machine

To further illustrate the SPDP and SEDP, this specification describes how the information provided by the SPDP can be used to configure the SEDP built-in Endpoints in the RTPS virtual machine.

#### 8.5.5.1 Discovery of a new remote Participant

Using the *SPDPbuiltinParticipantReader*, a local *Participant 'local\_participant*' discovers the existence of another **Participant** described by the **DiscoveredParticipantData** participant\_data. The discovered **Participant** uses the SEDP.

The pseudo code below configures the local SEDP built-in *Endpoints* within *local\_participant* to communicate with the corresponding SEDP built-in *Endpoints* in the discovered *Participant*.

Deleted: 2.3

132

I

```
Note that how the Endpoints are configured depends on the implementation of the protocol. For the stateful
reference implementation, this operation performs the following logical steps:
    // Check that the domainId of the discovered participant equals the local one.
    //\ {\tt If} it is not equal then there the local endpoints are not configured to
    // communicate with the discovered participant.
    IF ( participant_data.domainId != local_participant.domainId ) THEN
       RETURN;
    ENDIE
    // Check that the domainTag of the discovered participant equals the local one.
// If it is not equal then there the local endpoints are not configured to
    // communicate with the discovered participant.
    IF ( !STRING EQUAL(participant data.domainTag, local participant.domainTag) )
    THEN
       RETURN:
    ENDIF
    IF ( PUBLICATIONS_DETECTOR IS_IN participant_data.availableEndpoints ) THEN
        guid = <participant data.guidPrefix,</pre>
        ENTITYID SEDP BUILTIN PUBLICATIONS DETECTOR>; writer =
        local_participant.SEDPbuiltinPublicationsWriter;
        proxy = new ReaderProxy( guid,
                          participant_data.metatrafficUnicastLocatorList,
                           participant_data.metatrafficMulticastLocatorList);
        writer.matched_reader_add(proxy); ENDIF
    IF ( PUBLICATIONS_ANNOUNCER IS_IN participant_data.availableEndpoints ) THEN
        guid = <participant data.guidPrefix,
                ENTITYID_SEDP_BUILTIN_PUBLICATIONS_ANNOUNCER>;
         reader = local participant.SEDPbuiltinPublicationsReader;
        proxy = new WriterProxy( guid,
                          participant_data.metatrafficUnicastLocatorList,
                          participant_data.metatrafficMulticastLocatorList);
        reader.matched_writer_add(proxy);
    ENDIF
    IF ( SUBSCRIPTIONS_DETECTOR IS_IN participant_data.availableEndpoints ) THEN
        guid = <participant_data.guidPrefix,</pre>
                ENTITYID SEDP BUILTIN SUBSCRIPTIONS DETECTOR>; writer =
        local participant.SEDPbuiltinSubscriptionsWriter;
        proxy = new ReaderProxy( guid,
                          participant_data.metatrafficUnicastLocatorList,
                          participant data.metatrafficMulticastLocatorList);
        writer.matched_reader_add(proxy);
    ENDIF
    IF ( SUBSCRIPTIONS ANNOUNCER IS IN participant data.availableEndpoints ) THEN
         guid = <participant_data.guidPrefix,</pre>
                ENTITYID_SEDP_BUILTIN_SUBSCRIPTIONS_ANNOUNCER>;
        reader = local_participant.SEDPbuiltinSubscriptionsReader;
        proxy = new WriterProxy( guid,
        participant data.metatrafficUnicastLocatorList,
        participant data.metatrafficMulticastLocatorList);
        reader.matched writer add(proxy);
    ENDIF
    IF ( TOPICS_DETECTOR IS_IN participant_data.availableEndpoints ) THEN
        guid = <participant_data.guidPrefix,
                 ENTITYID_SEDP_BUILTIN_TOPICS_DETECTOR>; writer =
        local_participant.SEDPbuiltinTopicsWriter;
        proxy = new ReaderProxy( guid,
                          participant_data.metatrafficUnicastLocatorList,
participant_data.metatrafficMulticastLocatorList);
        writer.matched_reader_add(proxy);
                                                                                                  Deleted: 2.3
DDSI-RTPS version 2.5
                                                                                        133
```

8.5.5.2 Removal of a previously discovered Participant

Based on the remote *Participant's leaseDuration*, a local *Participant 'local\_participant'* concludes that a previously discovered *Participant* with GUID\_t *participant\_guid* is no longer present. The *Participant 'local\_participant*' must reconfigure any local Endpoints that were communicating with Endpoints in the *Participant* identified by the GUID\_t *participant\_guid*.

For the stateful reference implementation, this operation performs the following logical steps:

```
guid = <participant guid.guidPrefix,
        ENTITYID SEDP BUILTIN PUBLICATIONS DETECTOR>;
writer = local participant.SEDPbuiltinPublicationsWriter;
proxy = writer.matched_reader_lookup(guid);
writer.matched_reader_remove(proxy);
guid = <participant_guid.guidPrefix,</pre>
       ENTITYID SEDP BUILTIN PUBLICATIONS ANNOUNCER>;
reader = local_participant.SEDPbuiltinPublicationsReader;
proxy = reader.matched_writer_lookup(guid);
reader.matched_writer_remove(proxy);
guid = <participant guid.guidPrefix,
        ENTITYID_SEDP_BUILTIN_SUBSCRIPTIONS_DETECTOR>;
writer = local_participant.SEDPbuiltinSubscriptionsWriter;
proxy = writer.matched_reader_lookup(guid);
writer.matched reader remove(proxy);
guid = <participant guid.guidPrefix,</pre>
        ENTITYID_SEDP_BUILTIN_SUBSCRIPTIONS_ANNOUNCER>;
reader = local participant.SEDPbuiltinSubscriptionsReader;
proxy = reader.matched_writer_lookup(guid);
reader.matched_writer_remove(proxy);
guid = <participant_guid.guidPrefix, ENTITYID_SEDP_BUILTIN_TOPICS_DETECTOR>;
writer = local_participant.SEDPbuiltinTopicsWriter;
proxy = writer.matched_reader_lookup(guid);
writer.matched_reader_remove(proxy);
guid = <participant_guid.guidPrefix, ENTITYID_SEDP_BUILTIN_TOPICS_ANNOUNCER>;
reader = local_participant.SEDPbuiltinTopicsReader;
proxy = reader.matched writer lookup(guid);
reader.matched_writer_remove(proxy);
```

#### 8.5.6 Supporting Alternative Discovery Protocols

The requirements on the Participant and Endpoint Discovery Protocols may vary depending on the deployment scenario. For example, a protocol optimized for speed and simplicity (such as a protocol that would be deployed in embedded devices on a LAN) may not scale well to large systems in a WAN environment.

For this reason, the RTPS specification allows implementations to support multiple PDPs and EDPs. There are many possible approaches to implementing a Discovery Protocol including the use of static discovery, filebased discovery, a central look-up service, etc. The only requirement imposed by RTPS for the purpose of interoperability is that all RTPS implementations support at least the SPDP and SEDP. It is expected that over time, a collection of interoperable Discovery Protocols will be developed to address specific deployment needs.

Deleted: 2.3

134

If an implementation supports multiple PDPs, each PDP may be initialized differently and discover a different set of remote Participants. Remote Participants using a different vendor's RTPS implementation must be contacted using at least the SPDP to ensure interoperability. There is no such requirement when the remote Participant uses the same RTPS implementation.

Even when the SPDP is used by all Participants, remote Participants may still use different EDPs. Which EDPs a Participant supports is included in the information exchanged by the SPDP. All Participants must support at least the SEDP, so they always have at least one EDP in common. However, if two Participants both support another EDP, this alternative protocol can be used instead. In that case, there is no need to create the SEDP built-in Endpoints, or if they already exist, no need to configure them to match the new remote Participant. This approach enables a vendor to customize the EDP if desired without compromising interoperability.

# 8.6 Versioning and Extensibility

Implementations of this version of the RTPS protocol should be able to process RTPS Messages not only with the same major version but possibly higher minor versions.

## 8.6.1 Allowed Extensions within this major Version

Within this major version, future minor versions of the protocol can augment the protocol in the following ways:

- Additional Submessages with other *submessageIds* can be introduced and used anywhere in an RTPS Message. An implementation should skip over unknown Submessages using the *submessageLength* field in the SubmessageHeader.
- Additional fields can be added to the end of a Submessage that was already defined in the current minor version. An implementation should skip over additional fields using the *submessageLength* field in the SubmessageHeader.
- Additional built-in Endpoints with new IDs can be added. An implementation should ignore any unknown built-in Endpoints.Additional parameters with new *parameterIds* can be added. An implementation should ignore any unknown parameters.

All such changes require an increase of the minor version number.

# 8.6.2 What cannot change within this major Version

[DDSIRTP25-17 – Editorial corrections]

The following items cannot be changed within the same major version:

- A Submessage cannot be deleted.
- A Submessage cannot be modified except as described in 8.6.1.
- The meaning of *submessageIds* cannot be modified.

All such changes require an increase in the major version number.

# 8.7 Implementing DDS QoS and advanced DDS features using RTPS

The RTPS protocol and its extension mechanisms provide the core functionality required to implement DDS. This sub clause defines how to use RTPS to implement the DDS QoS parameters.

In addition, this sub clause defines the RTPS protocol extensions required for implementing the following advanced DDS features:

- Content-filtered Topics, see 8.7.3
- Instance State Changes 8.7.4
- Group Ordered Access, see 8.7.5
- Coherent Sets, see 8.7.6

DDSI-RTPS version 2.5

Deleted: 2.3

135 /

All extensions are based on the standard extension mechanisms provided by RTPS.

This sub clause forms a normative part of the specification for the purpose of interoperability.

#### 8.7.1 Adding in-line Parameters to Data Submessages

Data and DataFrag Submessages optionally contain a ParameterList SubmessageElement for storing in-line QoS parameters and other information.

In case a *Reader* does not keep a list of matching remote *Writers* or the QoS parameters they were configured with (i.e., is a stateless *Reader*), a Data Submessage with in-line QoS parameters contains all the information needed to enable the *Reader* to apply all *Writer*-specific QoS parameters.

A stateless *Reader's* need for receiving in-line QoS to get information on remote *Writers* is the justification for requiring a *Writer* to send in-line QoS if the *Reader* requests them (8.4.2.2.2).

For immutable QoS, all RxO QoS are sent in-line to allow a stateless *Reader* to reject samples in case of incompatible QoS. Mutable QoS relevant to the *Reader* are sent in-line so they may take effect immediately, regardless of the amount of state kept on the *Reader*. Note that a stateful *Reader* has the option of relying on its cached information of remote *Writers* rather than the received in-line QoS.

A stateless *Reader* uses the discovery protocol to announce to remote *Writers* that it expects to receive QoS parameters in-line, as discussed in the Discovery Module (8.5). If in-line QoS parameters are expected, implementations must also include the topic name as an in-line parameter. This ensures that on the receiving side, the Submessage can be passed to all *Readers* for that topic, including the stateless *Readers*.

Independent of whether *Readers* expect in-line QoS parameters, a **Data** Submessage may also contain in-line parameters related to coherent sets and content-filtered topics. This is described in more detail in the sub clauses that follow.

For improved performance, stateful implementations may ignore in-line QoS and instead rely solely on cached values obtained through Discovery. Note that not parsing in-line QoS may delay the point in time when a new QoS takes effect, as it first must be propagated through Discovery.

# 8.7.2 DDS QoS Parameters

Table 8.85 provides an overview of which QoS parameters affect the RTPS wire protocol and which can appear as in-line QoS. The parameters that affect the wire protocol are discussed in more detail in the subsub clauses below.

Table 8.85 - Implementing DDS QoS Parameters using the RTPS Wire Protocol

QoS	Effect on RTPS Protocol	May appear as in-line QoS
USER_DATA	None	No
TOPIC_DATA	None	No
GROUP_DATA	None	No
DURABILITY	See 8.7.2.2.1	Yes
DURABILITY_SERVICE	None	No
PRESENTATION	See 8.7.2.2.2	Yes
DEADLINE	None	Yes
LATENCY_BUDGET	None	Yes

Deleted: Table 8.85Table 8.81

Deleted: 8581

Deleted: 2.3

136

OWNERSHIP	None	Yes
OWNERSHIP_STRENGTH	None	Yes
LIVELINESS	See 8.7.2.2.3	Yes
TIME_BASED_FILTER	See 8.7.2.2.4	No
PARTITION	None	Yes
RELIABILITY	See 8.7.2.2.5	Yes
TRANSPORT_PRIORITY	None	Yes
LIFESPAN	None	Yes
DESTINATION_ORDER	See 8.7.2.2.6	Yes
HISTORY	None	No
RESOURCE_LIMITS	None	No
ENTITY_FACTORY	None	No
WRITER_DATA_LIFECYCLE	See 8.7.2.2.7	No
READER_DATA_LIFECYCLE	None	No

#### 8.7.2.1 In-line DDS QoS Parameters

Table 8.85 lists the standard DDS QoS parameters that may appear in-line.

If a *Reader* expects to receive in-line QoS parameters and any of these QoS parameters are missing, it will assume the default value for that QoS parameter, where the default is defined by DDS.

In-line parameters are added to data submessages to make them self-describing. In order to achieve self-describing messages, not only the parameters defined in <u>Table 8.85</u> have to be sent with the submessage, but also a parameter TOPIC\_NAME. This parameter contains the name of the topic that the submessage belongs to.

#### 8.7.2.2 DDS QoS Parameters that affect the wire protocol

#### 8.7.2.2.1 DURABILITY

While volatile and transient-local durability do not affect the RTPS protocol, support for transient and persistent durability may. This is not covered in the current version of the specification.

#### 8.7.2.2.2 PRESENTATION

Sub clause 8.7.5 defines how to implement the GROUP ordered access policy of the PRESENTATION QoS.

Sub clause 8.7.6 defines how to implement the coherent access policy of the PRESENTATION QoS. The other aspects of this QoS do not affect the RTPS protocol.

#### 8.7.2.2.3 LIVELINESS

Implementations must follow the approaches below:

- DDS\_AUTOMATIC\_LIVELINESS\_QOS : liveliness is maintained through the *BuiltinParticipantMessageWriter*. For a given *Participant*, in order to maintain the liveliness of its *Writer* Entities with LIVELINESS QoS set to AUTOMATIC, implementations must refresh the *Participant's* liveliness (i.e., send the *ParticipantMessageData*, see (8.4.13.5) at a rate faster than the smallest lease duration among the *Writers*.
- DDS\_MANUAL\_BY\_PARTICIPANT\_LIVELINESS\_QOS : liveliness is maintained through the *BuiltinParticipantMessageWriter*. If the *Participant* has any

DDSI-RTPS version 2.5

Deleted: 2.3

137

Deleted: Table 8.85Table 8.81

Deleted: Table 8.85Table 8.81

MANUAL\_BY\_PARTICIPANT *Writers*, implementations must check periodically to see if **write()**, **assert\_liveliness()**, **dispose()**, or **unregister\_instance()** was called for any of them. The period for this check equals the smallest lease duration among the *Writers*. If any of the operations were called, implementations must refresh the *Participant's* liveliness (i.e., send the *ParticipantMessageData*, see 8.4.13.5).

 DDS\_MANUAL\_BY\_TOPIC\_LIVELINESS\_QOS: liveliness is maintained by sending data or an explicit Heartbeat message with liveliness flag set. The standard RTPS Messages that result from calling write(), dispose(), or unregister\_instance() on a Writer Entity suffice to assert

the liveliness of a *Writer* with LIVELINESS QoS set to MANUAL\_BY\_TOPIC. When **assert\_liveliness()** is called, the *Writer* must send a **Heartbeat** Message with final flag and liveliness flag set.

#### **8.7.2.2.4** TIME\_BASED\_FILTER [DDSIRTP25-17 – Editorial corrections]

Implementations may optimize bandwidth usage by applying a time-based filter on the *Writer* side. That way, data that would be dropped on the *Reader* side is never sent.

When one or more data updates are filtered out on the *Writer* side, implementations must send a **Gap** Submessage instead, indicating which samples were filtered out. This Submessage must be sent before the next update and notifies the Reader the missing updates were filtered out and not simply lost.

#### 8.7.2.2.5 RELIABILITY

Implementations must meet the reliable RTPS protocol requirements for interoperability, defined in 8.4.2.

# 8.7.2.2.6 DESTINATION\_ORDER

In order to implement the DDS\_BY\_SOURCE\_TIMESTAMP\_DESTINATIONORDER\_QOS policy, implementations must include an **InfoTimestamp** Submessage with every update from a *Writer*.

#### 8.7.2.2.7 WRITER\_DATA\_LIFECYCLE

If *autodispose\_unregistered\_instances* is enabled, **Data** Messages that unregister an instance must also dispose it. This restricts the allowable values of the DisposedFlag and UnregisteredFlag flags.

#### 8.7.3 Content-filtered Topics

Content-filtered topics make it possible for a DDS DataReader to request the middleware to filter out data samples based on their contents.

When filtering on the Reader side only, samples which do not pass the filter are simply dropped by the middleware. In this case, no further extensions to RTPS are needed.

In many cases, implementations will benefit from filtering on the Writer side, in addition to filtering on the Reader side. When filtering on the Writer side, a sample that does not pass a Reader side filter may sometimes not be sent to that *Reader*. This conserves bandwidth.

In order to support Writer side filtering, standard RTPS extension mechanisms are used to:

- Include Reader filter information during the Endpoint discovery phase.
- Include filter results with each data sample.

The *Writer* may indicate to a *Reader* that a Sample has been filtered due to the application of the readerspecified content filter by sending a directed **Data** message that includes only the key information (DataFlag=0), indicating in the Inline Qos that the instance state is ALIVE\_FILTERED. See 8.7.3.2. The *Reader* may use this information to transition the specified instance to InstanceState ALIVE\_FILTERED.

Deleted: 2.3

138

The *Writer* may indicate to a *Reader* that it has applied a set of filters to a Sample and the corresponding result by including the *ContentFilteredInfo\_t* into the Data message, see 8.7.3.3. Readers can use *ContentFilteredInfo\_t* to determine whether their filter has been already applied by the *Writer* and avoid having to apply the filter again.

Alternatively, the *Writer* may not send a **Data** message at all. This is only allowed if the previous sample for that Instance was already filtered for that *Reader*, see 8.7.4.

#### 8.7.3.1 Exchanging filter information using the built-in Endpoints

Content-filtered topics are defined on the Reader side. In order to implement Writer side filtering, information on the filter used by a given Reader must be propagated to matching remote Writers. This requires extending the data type associated with RTPS built-in Endpoints.

As illustrated in Figure 8.31, the data types associated with RTPS built-in Endpoints extend the DDS built-in topic data types, which include all relevant QoS. Since DDS does not define content-filtered topics as a Reader QoS policy (instead, DDS defines separate Content-filtered Topics), RTPS adds an additional *ContentFilterProperty\_t* field to DiscoveredReaderData, defined in <u>Table 8.86</u>,



ContentFilterProperty_t				
attribute	type	value		
contentFilteredTopicName	string	Name of the Content-filtered Topic associated with the Reader. Must have non-zero length.		
relatedTopicName	string	Name of the Topic related to the Content- filtered Topic. Must have non-zero length.		
filterClassName	string	Identifies the filter class this filter belongs to. RTPS can support multiple filter classes (SQL, regular expressions, custom filters, etc). Must have non-zero length. RTPS predefines the following values: "DDSSQL" Default filter class name if none specified. Matches the SQL filter specified by DDS, which must be available in all implementations.		
filterExpression	string	The actual filter expression. Must be a valid expression for the filter class specified using <i>filterClassName</i> . Must have non-zero length.		
expressionParameters	stringSequence	Defines the value for each parameter in the filter expression. Can have zero length if the filter expression contains no parameters.		

The *ContentFilterProperty\_t* field provides all the required information to enable content filtering on the Writer side. For example, for the default DDSSQL filter class, a valid filter expression for a data type containing members a, b and c could be "(a < 5) AND (b = %0) AND (c > %1)" with expression parameters "5" and "3." In order for the Writer to apply the filter, it must have been configured to handle filters of the specified filter class. If not, the Writer will simply ignore the filter information and not filter any data samples.

DDSI-RTPS version 2.5

Deleted: Table 8.86Table 8.82 Deleted: 8682

Deleted: 2.3

DDS allows the user to modify the modified, the updated information updating a mutable QoS value.			
8.7.3.2 Indicating to a Read	ler that a Sample has	been filtered	
	Filter. When this happens	to a <i>Reader</i> that a sample was written but it does not s, the <i>Writer</i> can use a Data submessage that does not =1, see 8.3.8.2.2	Deleted: 8.3.8.2.28.3.7.2.2
8.7.3.3 Including in-line filte	er results with each d	lata sample	
Reader's filter. In that case, the <b>Da</b> is not considered 'lost' on the Read	der side. This approach r der side. This approach r discussion only refers to	mple is not sent if it does not pass the remote aced by a <b>Gap</b> submessage. This ensures the sample natches that of applying a time-based filter on the <b>Data</b> Submessages, but the same approach is	
when sending data using multicast that case, the Writer need only sen	t. Another use case is mu ad a single RTPS message different filter however,	ve a sample that did not pass its filter, for example ltiple Readers belonging to the same Participant. In e, destined to ENTITYID_UNKNOWN (see in which case the Writer needs to apply multiple	
<ol> <li>The sample passes some writer mustinclude infor the according result.</li> </ol>	e of the filters for any of t blaced by a <b>Gap</b> submess e or all of the filters. In the rmation with the <b>Data</b> s		
The <i>inlineQos</i> element of the <b>Dat</b>		include the necessary filter information. More	
specifically, a new parameter is ad	Ided, containing the infor	rmation shown in <u>Table 8.87</u>	Deleted: Table 8.87Table 8.83
specifically, a new parameter is ad Table 8. <u>87</u> ,- Content filter info asso		mation shown in Table 8.87,	Deleted: Table 8.87Table 8.83 Deleted: 8783
		rmation shown in <u>Table 8.87</u> ,	
	ociated with a data samp	rmation shown in <u>Table 8.87</u> ,	
Table 8. <u>87</u> - Content filter info asso	ociated with a data samp ContentFilte	rmation shown in <u>Table 8.87</u> le erInfo_t	
Table 8. <u>87</u> - Content filter info asso	ContentFilte	rmation shown in <u>Table 8.87</u> le erInfo_t Value For each filter signature, the results indicate	
Table 8.87- Content filter info asso         attribute         filterResult         filterSignatures         A filter signature FilterSignature         Table 8.86, How to represent and other sets and the set of th	ContentFilte ContentFilte type FilterResult_t FilterSignature_t[] tuniquely identifies a fi calculate a filter signatur	rmation shown in <u>Table 8.87</u> le erInfo_t For each filter signature, the results indicate whether the sample passed the filter.	
Table 8.87,- Content filter info asso         attribute         filterResult         filterSignatures         A filter signature FilterSignature         Table 8.86, How to represent and of the filters that were applied on the PSM.         Note that a filter signature changes parameter values, a Writer side filter	ContentFilte ContentFilte type FilterResult_t FilterSignature_t[] tuniquely identifies a fi calculate a filter signatur Writer side is encoded s when the filter's express ter may be using outdates signature expected by the	rmation shown in Table 8.87, le erInfo_t For each filter signature, the results indicate whether the sample passed the filter. A list of filters that were applied to the sample. Iter and is based on the filter properties listed in e is defined by the PSM. Whether the sample passed	Deleted: 8783
Table 8.87,- Content filter info asso         attribute         filterResult         filterSignatures         A filter signature FilterSignature_ Table 8.86, How to represent and of the filters that were applied on the PSM.         Note that a filter signature changes parameter values, a Writer side filt filter signature will not match the signat	ContentFilte ContentFilte type FilterResult_t FilterSignature_t[] tuniquely identifies a fi calculate a filter signatur Writer side is encoded s when the filter's express ter may be using outdates signature expected by the	Image: Transformed state         Image: Tr	Deleted: 8783

I

I

I

#### 8.7.3.4 Requirements for Interoperability

Writer side filtering constitutes an optimization and is optional, so it is not required for interoperability. Samples will always be filtered on the Reader side if:

- The Writer side did not apply any filtering.
- The Writer side did not apply the filter expected by the Reader. As mentioned earlier, this may occur if the Writer has not yet been informed about updated filter parameters.
- The Reader side does not support Writer side filtering (and therefore ignores in-line filter information).

Likewise, Writers may not filter samples because:

- The implementation does not support Content-filtered Topics (in which case the filter properties of the Reader are ignored).
- The Reader's filter information was rejected (e.g., unrecognized filter class). If an
  implementation supports Content-filtered Topics, it must at least recognize the "DDSSQL" filter
  class, as mandated by the DDS specification. For all other filter classes, both implementations
  must allow the user to register the same custom filter class.
- Other implementation-specific restrictions, such as a resource limit on the number of remote readers each writer is able to store filter information for.

Even if the *Writer* is performing writer-side filtering, the *Writer* must provide enough information for the *Reader* to correctly transition the instance state to ALIVE\_FILTERED. This means that even if a Sample does not pass the reader filter, the *Writer* must still send a **Data** submessage unless it the previous sample for that Instance also did not pass the content filter. See 8.7.3.2.

This requirement effectively means that a *Writer* needs maintain state per Instance and per "content filtered" *Reader*. In this state it must remember whether the last sample written to that Instance passed the reader filter.

#### 8.7.4 Changes in the Instance State

A DDS DataWriter may register data object instances (operation **register\_instance**), update their value (operation **write**), dispose data-object instances (operation **dispose**), and unregister them (operation **unregister\_instance**). When the value of an instance is updated, the new value may not pass the content filter specified by a subset of the DataReaders.

Each one of these operations may cause notifications to be dispatched to the matched DDS DataReaders. The DDS DataReader can determine the nature of the change by inspecting the *InstanceState instance\_state* field in the *SampleInfo* that is returned on the DDS DataReader *read* or *take* call.

RTPS uses regular **Data** Submessages and the in-line QoS parameter extension mechanism to communicate instance state changes. The serialized information within the inline QoS contains the new *InstanceState*, that is, whether the instance has been registered, unregistered, or disposed. The actual details depend on the PSM (e.g., 9.6.4.4).

[DDSIRTP25-17 - Editorial corrections
---------------------------------------

When RTPS sends a **Data** Submessage to communicate instance state changes it may include only the Key of the Data-Object within the SerializedPayload submessage element (see <u>8.3.8.2</u>). This is because the Key is sufficient to uniquely identify the Data-Object instance to which the *InstanceState* change applies.

An implementation of RTPS is not required to propagate registration changes until the DDS DataWriter writes the first value for that Data-Object instance.

If a DataWriter updates the value of an instance (operation write), the updated value may not pass the content filter specified by one (or more) matched DataReaders. In this situation, there are two possibilities:

DDSI-RTPS version 2.5,

Deleted: 9.6.4.49.6.3.4

Deleted: 8.3.8.28.3.7.2

Deleted: 2.3

1 I	nce passed the filter, then the Writer must send a Data Submessage , or else indicates the InstanceState is ALIVE_FILTERED. See	Deleted: 9.6.4.59.6.3.5			
<ol> <li>If the previous update to the insta Data Submessage to the Reader.</li> </ol>	nce did not pass the filter, then the Writer may omit sending the				
The rules above ensure the Writer provides ALIVE_FILTERED.					
are several possibilities which dictate wheth	ion dispose) or unregisters an instance (operation unregister), there er the Writer must send a <b>Data</b> Submessage that indicates the or NOT_ALIVE_NO_WRITERS, respectively. This so called f any of the following conditions is met:				
1. The Reader does not have a Conte	ent Filter.				
2. The Writer has previously sent a l	Data message to the Reader for that same instance.				
<ol><li>The Reader has OWNERSHIP Que could be some values for the Insta</li></ol>	osPolicy kind EXCLUSIVE and the Reader Filter is such that there unce that pass the filter.				
In all other cases, the "instance state change	" message may be omitted as an optimization.				
These conditions ensure that the Reader is a the instance.	ble to determine consistently the ownership and InstanceState for				
8.7.5 Group Ordered Access					
	The DDS Specification provides the functionality for <i>CacheChanges</i> made by <i>DataWriter</i> entities attached to the same <i>Publisher</i> object to be made available to subscribers in the same order they occur.				
	TPS uses the in-line QoS parameter extension mechanism to include <i>nge</i> . The additional information denotes ordering within the scope the <i>Writers</i> belonging to the <i>Publisher</i> .				
sequence number and publisher w	a submessage is used to include the necessary group riter information. Two new parameters are added to DDSIRTP25-3 - Incomplete specification of how a				
Table 9.19):		Deleted: Table 9.15			
<ul> <li>PID_GROUP_SEQ_NUM to conta</li> </ul>	in the group sequence number.				
PID_WRITER_GROUP_INFO to	contain the <i>WriterGroupInfo_t</i> defined in Table 8.88,	Deleted: Table 8.88Table 8.84			
Table 8.88 – Group Writer Info associated w	ith a data sample	Deleted: 8884			
	WriterGroupInfo_t				
attribute type	value				
writerSet GroupDigest_t	Identifies the set of <i>Writer EntityIds</i> that are announced in the <i>DiscoveredWriterData</i> that belonged to the <i>Publisher</i> at the time the sample was written.				
142	DDSI-RTPS version 2.5,	Deleted: 2.3			

l

When a **Publisher** is configured with access scope **GROUP**, all **Data** submessages and the first **DataFrag** submessage from any **Writer** within the Publisher are accompanied with a **GROUP** sequence number sent as part of the in-line QoS. The **GROUP** sequence number is a strictly monotonically increasing sequence number originating from the **Publisher**. Each time that a **DataWriter** attached to a **Publisher** makes a **CacheChange** (i.e., increments its own **Writer** sequence number), the **GROUP** sequence number is incremented.

A **DataReader** attached to a **Subscriber** configured with access scope **GROUP** first orders the samples from a remote **Writer** as it would in the cases where access scope **GROUP** is not set. Once a sample is ready to be committed to the DDS **DataReader**, it will not commit it. Instead, it will hand it off to a **HistoryCache** of the **Subscriber** where ordering across remote **DataWriters** belonging to the same **Publisher** occurs. A sample with **GROUP** sequence number *GSN* can be committed to the DDS **DataReader** from the **Subscriber's** history cache if any of the following conditions apply:

- GSN-1 has been already been committed.
- It has been determined that none of the remote *DataWriters* that match reliable *DataReaders* have *GSN-1*. This condition is met when both of the following conditions apply:
  - The Subscriber has received a Heartbeat from one of the DataWriters with Heartbeat.currentGSN.value >= GSN and the Heartbeat.writerSet (and Heartbeat.secureWriterSet) matches the set of discovered DataWriters.
  - AND for every matched *DataWriter* belonging to the *Publisher* that matches a reliable *DataReader*, the *DataWriter* has:
    - Either advanced past the GSN-1 (by committing a Data sample with Data.inlineQos.groupSequenceNumber >= GSN) to the Subscriber history cache or a Gap message with Gap.gapEndGSN.value >= GSN-1
    - OR announced it does not have the GSN-1 by sending a Heartbeat with Heartbeat.currentGSN.value >= GSN and GSN-1 ∉ [\_Heartbeat.firstGSN.value\_, \_Heartbeat.lastGSN.value ]

The above rules should only take into consideration DataWriters that have not lost their liveliness, see 8.7.2.2.3.

Implementations could use additional timeout-based rules to limit delays.

# 8.7.6 Coherent Sets

The DDS specification provides the functionality to define a set of sample updates as a coherent set. A DataReader is only notified of the arrival of new updates once all updates in the coherent set have been received.

A "Publisher coherent set" is defined as the set of all *CacheChanges* performed by all *DataWriters* in the *Publisher* delimited by the operations begin\_coherent\_changes() and end coherent changes().

Resulting from each "Publisher coherent set" there may be one or more "Subscriber coherent sets" defined for each *Subscriber* in the system. What constitutes a "Subscriber coherent set" depends on the *PRESENTATION access\_scope* of the *Subscriber*:

- If the Subscriber has PRESENTATION coherent\_access=FALSE then there are no Subscriber coherent sets. Alternatively, this could be interpreted as if each individual CacheChange was an independent Subscriber coherent set.
- If the Subscriber has PRESENTATION access\_scope=INSTANCE or TOPIC then there is a separate "Subscriber" coherent set for each DataWriter containing the subset of samples that are written by each of the DataWriters in the Publisher.

DDSI-RTPS version 2.5

Deleted: 2.3

14B

• If the *Subscriber* has *PRESENTATION* access\_scope=GROUP then the *Subscriber* coherent set matches the *Publisher* coherent set.

A "Subscriber-relevant coherent set" is the subset of changes in the "Subscriber coherent set" that the **Subscriber** must receive in order to consider the coherent set complete. Incomplete coherent sets shall not be added to the history of the RTPS DataReaders and the corresponding **CacheChanges** shall be discarded by the **Subscriber**.

The "Subscriber-relevant coherent set" is defined as the subset of the "Subscriber coherent change" obtained after removing the following *CacheChanges*:

- Changes that belong to *DataWriters* that are not matched with corresponding *DataReaders* in the *Subscriber*.
- Changes that are filtered by content or time.

Note that samples replaced due to history depth are considered part of the "Subscriber-relevant coherent set" if any is not received the coherent set is not complete. Likewise, for samples lost due to the use of best-effort protocol or other reasons.

In order to support coherent sets, RTPS uses the in-line QoS parameter extension mechanism to include additional information in-line with each **Data** Submessage. The additional information denotes membership to a particular coherent set. The remainder of the discussion only refers to **Data** Submessages, but the same approach is followed for **DataFrag** Submessages.

For access scope TOPIC, all **Data** Submessages belonging to the same coherent set have strict monotonically increasing sequence numbers (as they originated from the same *Writer*). Therefore, a coherent set is uniquely identified by the sequence number of the first sample update belonging to the coherent set. All sample updates belonging to the same coherent set contain an in-line QoS parameter with this same sequence number. This approach also allows the *Reader* to easily determine when the coherent set started.

The end of a Writer's coherent set is defined by the arrival of one of the following:

- A Data Submessage from this Writer that belongs to a new coherent set.
- A Data Submessage from this *Writer* that does not contain a coherent set in-line QoS parameter or alternatively, contains a coherent set in-line QoS parameter with value SEQUENCENUMBER\_UNKNOWN. Both approaches are equivalent.

Note that a **Data** Submessage need not necessarily contain *serializedPayload*. This makes it possible to notify the *Reader* about the end of a coherent set before the next data is written by the *Writer*.

For access scope *GROUP*, all **Data** submessages and the first **DataFrag** submessage belonging to the same coherent set have strictly monotonically increasing group sequence numbers (as they originated from the same *Publisher*). Therefore, a group coherent set is uniquely identified by the group sequence number of the first sample belonging to the coherent set. All **Data** submessages and the first **DataFrag** submessage belonging to the same group coherent set shall have three in-line QoS parameters:

- The PID\_GROUP\_SEQ\_NUM shall contain the group sequence number.
- The PID\_COHERENT\_SET shall contain the sequence number of the first sample update belonging to the coherent set from the *Writer*.
- The PID\_GROUP\_COHERENT\_SET shall contain the group sequence number of the first sample update belonging to the coherent set across all *Writers* within the *Publisher*.

A group's coherent set is marked as being finished by sending an End Coherent Set (ECS) Data submessage from all *Writers* within the *Publisher*. The ECS Data Submessage shall have the following properties:

- It does not contain a serializedPayload
- Its group sequence number is equal to one greater than the group sequence number of the final sample in the group coherent set.

Deleted: 2.3

- It is not filtered by time, content, history, lifespan, etc. It can only be removed from the RTPS *Writer* cache when all data samples belonging to the coherent set are removed.
- It does not count towards resource limits.
- It has the *InlineQos* parameters PID\_GROUP\_SEQ\_NUM, PID\_GROUP\_COHERENT\_SET, PID WRITER GROUP INFO.
- If required, it may also contain PID\_SECURE\_WRITER\_GROUP\_INFO. See section <u>9.6.4.5</u>, for details.

The ECS Data Submessage is sent with in-line QoS parameters:

- PID\_GROUP\_SEQ\_NUM: The group sequence number one greater than the group sequence number of the last sample in the coherent set.
- PID\_GROUP\_COHERENT\_SET: The group sequence number of the coherent set that it marks the end of.
- PID\_GROUP\_WRITER\_INFO: The writer group information encoding which writers were contained in the *Publisher* during the time that the coherent set was written. Note that Writers are not allowed to be added or removed from a *Publisher* from the time that a coherent set begins until after it ends.

A *DataReader* that receives samples in a group coherent set first waits for the complete coherent set from each remote *DataWriter* separately. Once a coherent set from a *DataWriter* is complete, the *DataReader* commits the entire set to the *HistoryCache* of the *Subscriber*. The *Subscriber* orders these individual coherent sets from each *DataReader* according to the same rules that are applied for ordered access with scope set to *GROUP*. The group coherent set becomes ready to be committed to the DDS *DataReader* once an ECS sample is committed to the *Subscriber* and the ECS sample meets the criteria for being committed to the DDS *DataReader*.

Once the group coherent set becomes ready to be committed the *Subscriber* shall determine if the subscriberrelevant coherent set is complete and if so, make it available to the application.

# 8.7.7 Directed Write

Direct peer-to-peer communications where a Writer explicitly identifies a Subset of its matched Readers as the intended destination for a particular sample is useful in some application scenarios.

RTPS supports directed writes by using the in-line QoS parameter extension mechanism. The serialized information denotes the GUIDs of the targeted reader(s).

When a writer sends a directed sample, only recipients with a matching GUID accept the sample; all other recipients acknowledge but absorb the sample, as if it were a GAP message.

#### 8.7.8 Property Lists

Property lists are lists of user-definable properties applied to a DDS Entity. An entry in the list is a generic name-value pair. A user defines a pair to be a property for a DDS Participant, DataWriter, or DataReader. This extensible list enables non-DDS-specified properties to be applied.

The RTPS protocol supports Property Lists as in-line parameters. Properties can then be propagated during Discovery or as in-line QoS.

#### 8.7.9 Original Writer Info

A service supporting the TransientLocal, Transient, or Persistent level of DDS Durability QoS needs to send the data that has been received and stored on behalf of the persistent writer.

This service that forwards messages needs to indicate that the forwarded message belongs to the messagestream of another writer, such that if the reader receives the same messages from another source (for example, another forwarding service or the original writer), it can treat them as duplicates. [DDSIRTP25-17 – Editorial corrections]

DDSI-RTPS version 2.5

Deleted: 9.6.4.59.6.3.5

Deleted: 2.3

The RTPS protocol supports this forwarding of messages by including information of the original writer.

When a RTPS Reader receives this information, it will treat it as a normal CacheChange, but once the CacheChange is ready to be committed to the DDS DataReader, it will not commit it. Instead, it will hand if off to the HistoryCache of the RTPS Reader that is communicating with the RTPS Writer indicated in the ORIGINAL\_WRITER\_INFO in-line QoS and treat is as having the sequence number which appears there.

Table 8.89, - Original writer info

OriginalWriterInfo_t				
attribute	type	value		
originalWriterGUID	GUID_t	The GUID of the RTPS Writer that first generated the message.		
originalWriterSN	SequenceNumber_t	The Sequence Number of the CacheChange as sent from the original writer.		

# 8.7.10 Key Hash

The Key Hash provides a hint for the key that uniquely identifies the data-object that is being changed within the set of objects that have been registered by the DDS DataWriter.

Nominally the key is part of the serialized data of a data submessage. Using the key hash benefits implementations by providing a faster alternative than deserializing the full key from the received data-object.

When the key hash is not received by a DataReader, it should be computed from the data itself. If there is no data in the submessage, then a default zero-valued key hash should be used by the DataReader.

A Key Hash, if present, shall be computed as described in 9.6.4.3,

Deleted: 9.6.4.39.6.3.3

Deleted: 8985

Deleted: 2.3

I

DDSI-RTPS	version	2.5	

147

Deleted: 2.3

# 9 Platform Specific Model (PSM): UDP/IP

# 9.1 Introduction

This clause defines the Platform Specific Model (PSM) that maps the Protocol PIM to UDP/IP. The goal for this PSM is to provide a mapping with minimal overhead directly on top of UDP/IP. [DDSIRTP25-17 – Editorial corrections]

The suitability of UDP/IP as a transport for DDS applications stems from several factors:

- Universal availability. Being a core part of the IP stack, UDP/IP is available on virtually all operating systems.
- Light-weight. UDP/IP is a very simple protocol that adds minimal services on top of IP. Its use enables the use of IP- based networks with the minimal possible overhead.
- Best-effort. UDP/IP provides a best-effort service that maps well to Quality-of-service needs of many real-time data streams. In the situations where it is needed, the RTPS protocol provides the mechanism to attain reliable delivery on top of the best-effort service provided by UDP.
- Connectionless. UDP/IPoffers a connectionless service; this allows multiple RTPS endpoints to share a single operating system UDP resource (socket/port) while allowing for interleaving of messages effectively providing an out-of- band mechanism for each separate data-stream.
- Predictable behavior. Unlike TCP, UDP does not introduce timers that would cause operations to block for varying amounts of time. As such, it is simpler to model the impact of using UDP on a real-time application.
- Scalability and multicast support. UDP/IP natively supports multicast which allows efficient distribution of a single message to a large number of recipients.

# 9.2 Notational Conventions

## 9.2.1 Name Space

All the definitions in this document are part of the "RTPS" name-space. To facilitate reading and understanding, the name-space prefix has been left out of the definitions and classes in this document.

### 9.2.2 IDL Representation of Structures and CDR Wire Representation

The following sub clauses often define structures, such as:

```
typedef octet OctetArray3[3];
struct EntityId_t {
    OctetArray3 entityKey;
    octet entityKind;
};
```

These definitions use the OMG IDL (Interface Definition Language). When these structures are sent on the wire, they are encoded using the corresponding CDR representation.

# 9.2.3 Representation of Bits and Bytes

This document often uses the following notation to represent an octet or byte:

In this notation, the leftmost bit (bit 7) is the most significant bit ("MSB") and the rightmost bit (bit 0) is the least significant bit ("LSB").

Deleted: -Deleted: -

Deleted: 2.3

148

Streams of bytes are ordered per lines of 4 bytes each as follows:

02	.7	15		
+-+-+-+-+-+-+	+-+-+-+-+-	+-+-+-+-+-+-+	-+-+-+-+-	+-+-+-+-+-+
first byte	1		1	4th byte
+-+-+-+-+-+-+	+-+-+-+-+-	+-+-+-+-+-+-+	-+-+-+-+-	+-+-+-+-+-+
		stream-		
		Stream-		-////

In this representation, the byte that comes first in the stream is on the left. The bit on the extreme left is the MSB of the first byte; the bit on the extreme right is the LSB of the 4th byte.

# 9.3 Mapping of the RTPS Types

# 9.3.1 The Globally Unique Identifier (GUID)

The GUID is an attribute present in all RTPS Entities that uniquely identifies them within the DDS domain (see 8.2.4.1). The PIM defines the GUID as composed of a *GuidPrefix\_t prefix* capable of holding 12 bytes, and an *EntityId\_t entityId* capable of holding 4 bytes. This sub clause defines how the PSM maps those structures.

# 9.3.1.1 Mapping of the GuidPrefix\_t

The PSM maps the *GuidPrefix\_t* to the following structure:

typedef octet GuidPrefix\_t[12];

#### The reserved constant GUIDPREFIX\_UNKNOWN defined by the PIM is mapped to:

## 9.3.1.2 Mapping of the EntityId\_t

8.2.4.3 states that the <i>EntityId_t</i> is the unique identification of the <i>Endpoint</i> within the <i>Participant</i> . The P	۶M
maps the <i>EntityId_t</i> to the following structure:	
[DDSIRTP25-17 – Editorial corrections]	

typedef octet OctetArray3[3]; struct EntityId t { OctetArray3 entityKey; octet entityKind; };

The reserved constant ENTITYID\_UNKNOWN defined by the PIM is mapped to:

#define ENTITYID UNKNOWN {{0x00, 0x00}, 0x00}

The *entityKind* field within *EntityId\_t* encodes the kind of *Entity (Participant, Reader, Writer, Reader Group, Writer Group)* and whether the *Entity* is a built-in *Entity* (fully pre-defined by the Protocol, automatically instantiated), a user-defined *Entity* (defined by the Protocol, but instantiated by the user only as needed by the application) or a vendor-specific *Entity* (defined by a vendor- specific extension to the Protocol, can therefore be ignored by another vendor's implementation).

When not pre-defined (see below), the *entityKey* field within the *EntityId\_t* can be chosen arbitrarily by the middleware implementation as long as the resulting *EntityId\_t* is unique within the *Participant*.

The information on whether the object is a built-in entity, a vendor-specific entity, or a user-defined entity is encoded in the two most-significant bits of the *entityKind*. These two bits are set to:

•	$\frac{2}{8}$ for user-defined entities.	 Deleted: 00'
	'11' for built-in entities	

• '01' for vendor-specific entities.

DDSI-RTPS version 2.5

Deleted: 2.3

149 /

The information on the kind of *Entity* is encoded in the last six bits of the *entityKind* field. Table 9.1 provides a complete list of the possible values of the *entityKind* supported in version  $2.5^{\circ}$  of the protocol. These are fixed in this major version (2) of the protocol. New *entity Kinds* may be added in higher minor versions of the protocol in order to extend the model with new kinds of *Entities*.

Table 9.1 - entityKind octet of an EntityId\_t

I

Kind of Entity	User-defined Entity	Built-in Entity
unknown	0x00	0xc0
Participant	N/A	0xc1
Writer (with Key)	0x02	0xc2
Writer (no Key)	0x03	0xc3
Reader (no Key)	0x04	0xc4
Reader (with Key)	0x07	0xc7
Writer Group	0x08	0xc8
Reader Group	0x09	0xc9

#### 9.3.1.3 Predefined EntityIds

As mentioned above, the entity IDs for built-in entities are fully predefined by the RTPS Protocol.

The PIM specifies that the *EntityId\_t* of a *Participant* has the pre-defined value ENTITYID\_PARTICIPANT (8.2.4.2). The corresponding PSM mapping of all pre-defined *Entity* IDs appears in Table 9.2 - EntityId\_t values fully predefined by the RTPS Protocol. The meaning of these *Entity* IDs cannot change in this major version (2) of the protocol, but future minor versions may add additional reserved *Entity* IDs.

Table 9.2 - EntityId\_t values fully predefined by the RTPS Protocol

Entity	Corresponding value for entityId_t (NAME = value)
participant	ENTITYID_PARTICIPANT = {{00,00,01},c1}
SEDPbuiltinTopicWriter	ENTITYID_SEDP_BUILTIN_TOPICS_ANNOUNCER = {{00,00,02},c2}
SEDPbuiltinTopicReader	ENTITYID_SEDP_BUILTIN_TOPICS_DETECTOR = {{00,00,02},c7}
SEDPbuiltinPublicationsWriter	ENTITYID_SEDP_BUILTIN_PUBLICATIONS_ANNOUNCER = {{00,00,03},c2}
SEDPbuiltinPublicationsReader	ENTITYID_SEDP_BUILTIN_PUBLICATIONS_DETECTOR = {{00,00,03},c7}
SEDPbuiltinSubscriptionsWriter	ENTITYID_SEDP_BUILTIN_SUBSCRIPTIONS_ANNOUNCER = {{00,00,04},c2}
SEDPbuiltinSubscriptionsReader	ENTITYID_SEDP_BUILTIN_SUBSCRIPTIONS_DETECTOR = {{00,00,04},c7}
SPDPbuiltinParticipantWriter	ENTITYID_SPDP_BUILTIN_PARTICIPANT_ANNOUNCER = {{00,01,00},c2}
SPDPbuiltinParticipantReader	ENTITYID_SPDP_BUILTIN_PARTICIPANT_DETECTOR = {{00,01,00},c7}

Deleted: 2.3

150

I

DDSI-RTPS version 2.5,

Deleted: 2.4

BuiltinParticipantMessageWriter	ENTITYID_P2P_BUILTIN_PARTICIPANT_MESSAGE_WRITER = {{00,02,00},c2}
BuiltinParticipantMessageReader	ENTITYID_P2P_BUILTIN_PARTICIPANT_MESSAGE_READER = {{00,02,00},c7}

#### 9.3.1.3.1 EntityIds Reserved by other Specifications

Other specifications may reserve EntityIds. Table 9.3 lists the EntityIds reserved for use by other specifications and future revisions thereof.

# [DDSIRTP25-25 - Revise list of Submessages EntityIDs and PIDs reserved for ...]

Table 9.3 - Entitylds Reserved by other Specifications

Specification	Reserved EntityId
DDS-Security 1.1 (see section 7.3.7.1)	EntityIds that have both an entityKey in the range $\{ff, 00, 00\} - \{ff, ff, ff\}$ and an entityKind in the range 0xc0-0xff (inclusive).
DDS-Security 1.1	$\{\{00, 02, 01\}, c3\}$ and $\{\{00, 02, 01\}, c4\}$
(see section 7.3.7.1)	
DDS-XTypes 1.2	$\{\{00, 03, 00\}, c3\}, \{\{00, 03, 00\}, c4\},\$
(see section 7.6.2.3.3)	$\{\{00, 03, 01\}, c3\}, \{\{00, 03, 01\}, c4\}$
DDS-XTypes 1.3	
(see section 7.6.3.3.3)	

#### 9.3.1.4 Deprecated EntityIds in version 2.2 of the Protocol

The Discovery Protocol used in version 2.2 of the protocol deprecates the EntityIds shown in Table 9.4 - Deprecated EntityIds in version 2.2 of the protocol. These EntityIds should not be used by future versions of the protocol unless they are used with the same meaning as in versions prior to 2.2. Implementations that wish to discover earlier versions should utilize these EntityIds.

Table 9.4 - Deprecated EntityIds in version 2.2 of the protocol

Entity	Corresponding entityId	
Client	0x05	
Server	0x06	
writerApplications	{{00,00,01},c2}	
readerApplications	{{00,00,01},c7}	
writerClients	{{00,00,05},c2}	
readerClients	{{00,00,05},c7}	
writerServices	{{00,00,06},c2}	
readerServices	{{00,00,06},c7}	
writerManagers	{{00,00,07},c2}	
readerManagers	{{00,00,07},c7}	
writerApplicationsSelf	{{00,00,08},c2}	

# 9.3.1.5 Mapping of the GUID\_t

The PSM maps the *GUID\_t* to the following structure:

```
struct GUID_t {
   GuidPrefix_t guidPrefix;
   EntityId_t entityId;
```

DDSI-RTPS version 2.5

Deleted: 2.3

Sub clause 8.2.4 states that all RTPS Entities with a DomainParticipant share the same *guidPrefix*. Furthermore 8.2.4.2 states that implementors have freedom to choose the *guidPrefix* as long as each DomainParticipant within a DDS Domain has a unique *guidPrefix*. The PIM restricts this freedom.

To comply with this specification, implementations of the RTPS protocol shall set the first two bytes of the *guidPrefix* to match their assigned *vendorId* (see 8.3.3.1.3). This ensures that the *guidPrefix* remains unique within a DDS Domain even if multiple implementations of the protocol are used. In other words, implementations of the RTPS protocol are free to use any technique they deem appropriate to generate unique values for the *guidPrefix* as long as they meet the following constraint:

quidPrefix[0] = vendorId[0] guidPrefix[1] = vendorId[1]

Future versions of the RTPS 2.x protocol shall also follow this rule for generating the guidPrefix.

The value of these first two bytes is set as specified above with the sole purpose of enabling the generation of unique *guidPrefix* across implementations. This value should not be relied upon for other purposes. This ensures the change does not break interoperability with previous versions of the protocol.

Use of the reserved vendorId is further described in 9.4.4.

The reserved constant GUID\_UNKNOWN defined by the PIM is mapped to:

#define GUID UNKNOWN{ GUIDPREFIX UNKNOWN, ENTITYID UNKNOWN }

# 9.3.2 Mapping of the Types that Appear Within Submessages or Built-in Topic Data

#### [DDSIRTP25-1 - SEQUENCENUMBER UNKNOWN missing from PSM]

#### 9.3.2.1 IDL Definitions

};

The following IDL specifies the PSM mapping of the types that are introduced by the PIM that appear within messages sent by the protocol. There is no need to map the types that are used exclusively by the virtual machine, but do not appear in the messages. The subsections following the IDL provide additional information for the mapped types which require further clarification beyond the IDL type.

typedef unsigned long DomainId\_t;

```
// TIME_ZERO: seconds = 0, fraction = 0
// TIME_INVALID: seconds = 0xfffffff, fraction = 0xfffffff
// TIME_INFINITE: seconds = 0xffffffff, fraction = 0xfffffffe
struct Time_t {
    unsigned long seconds; // time in seconds
    unsigned long fraction; // time in sec/2^32
};
// DURATION_ZERO: seconds = 0, fraction = 0
// DURATION_INFINITE: seconds = 0x7fffffff, fraction = 0xffffffff
struct Duration_t {
    long seconds; // time in seconds
    unsigned long fraction; // time in sec/2^32
};
```

```
// VENDORID_UNKNOWN: VendorId_t[0] = 0, VendorId_t[1] = 0
typedef octet VendorId_t[2];
```

# [DDSIRTP25-1 - SEQUENCENUMBER\_UNKNOWN missing from PSM]

 $\frac{// \mbox{ SEQUENCENUMBER UNKNOWN: high = -1, low = 0}}{// \mbox{ Using this structure, the 64-bit sequence number is: }}$ 

Deleted: 2.3

152

```
// seq_num = high * 2^32 + low
struct SequenceNumber_t {
        long high;
        unsigned long low;
    };
[DDSIRTP25-2 - Discriminating the reasons for a GAP]
    struct ChangeCount t {
        long high;
unsigned long low;
    typedef unsigned long FragmentNumber_t;
    const long LOCATOR_KIND_INVALID = -1;
    const long LOCATOR_KIND_RESERVED = 0;
    const long LOCATOR_KIND_UDPv4 = 1;
const long LOCATOR_KIND_UDPv6 = 2;
    const unsigned long LOCATOR_PORT_INVALID = 0;
    // LOCATOR_INVALID: kind = LOCATOR_KIND_INVALID
// port = LOCATOR_PORT_INVALID
    11
                         address = LOCATOR_ADDRESS_INVALID
    struct Locator_t {
        long kind;
        unsigned long port;
        octet address[16];
    }:
    // The values of the following constants as defined in the DDS Specification
    // should be mapped to the below values before being sent on the wire.
    const long BEST_EFFORT = 1;
    const long RELIABLE = 2;
    typedef long ReliabiliyKind_t;
    typedef long Count t;
    // The implementations following this version of the document
    // implement protocol version 2.4
    struct ProtocolVersion_t {
        octet major;
        octet minor;
    };
    typedef octet KeyHash_t[16];
    typedef octet StatusInfo t[4];
    typedef short ParameterId_t;
    struct ContentFilterProperty t {
        string<256> contentFilteredTopicName;
        string<256> relatedTopicName;
        string<256> filterClassName;
        string filterExpression;
        sequence<string> expressionParameters;
    };
    typedef sequence<long> FilterResult_t;
    typedef long FilterSignature_t[4];
    typedef sequence<FilterSignature_t> FilterSignatureSequence;
    struct ContentFilterInfo_t {
        FilterResult_t filterResult;
```

DDSI-RTPS version 2.5

Deleted: 2.3

15B

```
FilterSignatureSequence filterSignatures;
};
struct Property_t {
    string name;
    string value;
};
typedef string EntityName_t;
struct OriginalWriterInfo t {
    GUID t originalWriterGUID;
    SequenceNumber t originalWriterSN;
    ParameterList originalWriterQos;
};
typedef octet GroupDigest_t[4];
/\star The following bitmask identifies protocol-specific builtin endpoints.
   Vendor-specific builtin endpoints may be identified by a new vendor-specific
   ParameterId. Refer to section 9.6.2.2.1 ParameterId space for the range of
   ParameterIds that are available for vendor-specific extensions.
bitmask BuiltinEndpointSet_t {
    @position(0) DISC_BUILTIN_ENDPOINT_PARTICIPANT_ANNOUNCER,
@position(1) DISC_BUILTIN_ENDPOINT_PARTICIPANT_DETECTOR,
    Oposition(1)
    Oposition(2) DISC BUILTIN ENDPOINT PUBLICATIONS ANNOUNCER,
    @position(3) DISC_BUILTIN_ENDPOINT_PUBLICATIONS_DETECTOR,
    @position(4) DISC_BUILTIN_ENDPOINT_SUBSCRIPTIONS_ANNOUNCER,
    @position(5) DISC_BUILTIN_ENDPOINT_SUBSCRIPTIONS_DETECTOR,
    /* The following have been deprecated in version 2.4 of the
       specification. These bits should not be used by versions of the
       protocol equal to or newer than the deprecated version unless
       they are used with the same meaning as in versions prior to the
       deprecated version.
        @position(6) DISC_BUILTIN_ENDPOINT_PARTICIPANT_PROXY_ANNOUNCER,
        Oposition(7)
                      DISC_BUILTIN_ENDPOINT_PARTICIPANT_PROXY_DETECTOR,
        (position(8) DISC_BUILTIN_ENDPOINT_PARTICIPANT_STATE_ANNOUNCER,
        @position(9) DISC_BUILTIN_ENDPOINT_PARTICIPANT_STATE_DETECTOR,
    @position(10) BUILTIN_ENDPOINT_PARTICIPANT_MESSAGE_DATA_WRITER,
    Oposition(11) BUILTIN_ENDPOINT_PARTICIPANT_MESSAGE_DATA_READER,
    /* Bits 12-15 have been reserved by the DDS-Xtypes 1.2 Specification
       and future revisions thereof.
       Bits 16-27 have been reserved by the DDS-Security 1.1 Specification
       and future revisions thereof.
    @position(28) DISC_BUILTIN_ENDPOINT_TOPICS_ANNOUNCER,
    Oposition (29) DISC BUILTIN ENDPOINT TOPICS DETECTOR
};
bitmask BuiltinEndpointQos_t {
    @position(0) BEST_EFFORT_PARTICIPANT_MESSAGE_DATA_READER
};
// PROTOCOL_RTPS:
      ProtocolId_t[0] = 'R'
11
```

Deleted: 2.3

154

```
ProtocolId t[1] = 'T'
11
11
      ProtocolId t[2] = 'P'
11
       ProtocolId_t[3] = 'S'
typedef octet ProtocolId_t[4];
```

# [DDSIRTP25-12 - Inclusion of Message Size & CRC as part of DDSI/RTPS Messages]

// RTPS HeaderExtension typedef unsigned long MessageLength t; const MessageLength t MESSAGE LENGTH INVALID = 0;

typedef octet UExtension4 t[4]; typedef octet WExtension8 t[8]; typedef octet Checksum32 t[4];

typedef octet Checksum64 t[8]; typedef octet Checksum128 t[16];

# 9.3.2.2 Time\_t

The representation of the time is the one defined by the IETF Network Time Protocol (NTP) Standard (IETF RFC 1305). In this representation, time is expressed in seconds and fractions of seconds using the formula: time = seconds + (fraction  $/ 2^{(32)}$ )

#### [DDSIRTP25-12 - Inclusion of Message Size & CRC as part of DDSI/RTPS Messages]

#### 9.3.2.3 Duration t

The representation of the time is the one defined by the IETF Network Time Protocol (NTP) Standard (IETF RFC 1305). In this representation, time is expressed in seconds and fractions of seconds using the formula: time = seconds + (fraction  $/ 2^{(32)}$ )

Versions of the RTPS specification previous to version 2.4 did not specify the representation of Duration\_t, therefore implementations should take into account the vendor and protocol version when interpreting these fields.

# 9.3.2.4 Locator\_t

If the Locator\_t kind is LOCATOR\_KIND\_UPDv4, the address contains an IPv4 address. In this case, the leading 12 octets of the address must be zero. The last 4 octets are used to store the IPv4 address. The mapping between the dot-notation "a.b.c.d" of an IPv4 address and its representation in the address field of a Locator t is: 

If the Locator\_t kind is LOCATOR\_KIND\_UPDv6, the address contains an IPv6 address. IPv6 addresses typically use a shorthand hexadecimal notation that maps one-to-one to the 16 octets in the address field. For example, the representation of the IPv6 address "FF00:4501:0:0:0:0:0:32" is:

address = (0xff,0,0x45,0x01,0,0,0,0,0,0,0,0,0,0,0,0,0x32)

The range of Locator t kinds has been divided into the following ranges:

- 0x00000003 0x01ffffff (inclusive) are reserved for vendor-specific Locator\_t kinds and will not be used by any future versions of the RTPS protocol.
- 0x02000000 - 0x02ffffff (inclusive) are reserved for future use by the RTPS specification
- 0 x 0 3 0 0 0 0 0 0 and greater are reserved for Locator\_t kinds that identify a transport developed by a third-party (i.e., are neither vendor nor protocol-specific) and will not be used by any future versions of the RTPS protocol.

#### 9.3.2.5 GroupDigest t

This type is used to represent a group of Entities belonging to the same Participant. The representation uses the IDL structure *EntityIdSet\_t* defined below:

typedef octet OctetArray3[3];

DDSI-RTPS version 2.5

Deleted: 2.3

155

**Deleted:** The time origin is represented by the reserved value TIME ZERO and corresponds to the UNIX prime epoch 0h, 1 January 1970.

```
struct {
    OctetArray3 entityKey;
    octet entityKind;
};
struct EntityIdSet_t {
    sequence<EntityId_t> entityIds;
};
```

In the construction of the *entityIds* sequence, the values are sorted by increasing values of the *EntityId\_t*. To perform the ordering the *EntityId\_t*, which is 4 octets, is re-interpreted as if it was the little-endian serialized representation of a 32-bit signed integer (the IDL4 int32 primitive type).

The *GroupDigest\_t* is computed from an *EntityIdSet\_t* by first computing a 128 bit MD5 Digest (IETF RFC 1321) applied to the CDR Big-Endian serialization of the structure *EntityIdSet\_t*. The *GroupDigest\_t* is the leading 4 octets of the MD5 Digest.

The empty group is represented by a zero value of the *GroupDigest\_t*. It is not computed as the hash of the serialized empty sequence.

[DDSIRTP25-12 - Inclusion of Message Size & CRC as part of DDSI/RTPS Messages]

9.3.2.6 Checksum32 t, Checksum64 t, Checksum128 t

These types are used to represent checksums of various lengths: *Checksum32\_t* represents a 32-bit checksum. *Checksum64\_t*, and *Checksum128\_t* represent a 64-bit, and 128-bit checksum, respectively.

```
typedef octet Checksum32 t[4];
typedef octet Checksum64 t[8];
typedef octet Checksum128 t[16];
```

#### 9.3.2.7 MessageLength t

This type is used to represent the length of an RTPS message. The representation uses a 32-bit unsigned integer.

typedef unsigned long MessageLength t;

#### 9.3.2.8 UExtension4 t

This type is used to represent an undefined 4-byte value.

typedef octet UExtension4 t;

# 9.3.2.9 WExtension8 t

This type is used to represent an undefined 8-byte value.

typedef octet WExtension8\_t;

[DDSIRTP25-1 - SEQUENCENUMBER UNKNOWN missing from PSM]

#### 9.3.2.10 SequenceNumber t

This type is used to represent a 64-bit sequence number.

The sequence number is represented using a structure that contains two 32-bit integers: high and low.

```
struct SequenceNumber t {
    long high;
    unsigned long low;
};
```

<u>The 64-bit sequence number is obtained using the formula:</u> <u>sequence number = low + high \* 2^(32)</u>

Deleted: 2.3

156

9.3.2.11 ChangeCount t
[DDSIRTP25-2 - Discriminating the reasons for a GAP]
This type is used to represent a 64-bit count.
The change count is represented using a structure that contains two 32-bit integers: high and low.
<pre>struct ChangeCount_t {     long high;     unsigned long low; };</pre>
The 64-bit count is obtained using the formula: <u>change count = low + high * 2^(32)</u>
9.3.2.12 BuiltinEndpointSet_t
[DDSIRTP25-25 - Revise list of Submessages EntityIDs and PIDs reserved for]
This type is used to represent a list of builtin endpoints.
This type is used to represent a list of ountil endpoints.
The set of endpoints is represented using a bitmap. Each bit in the bitmap represents a specific builtin endpoint:
bitmask BuiltinEndpointSet t {
<pre>@position(0) DISC BUILTIN ENDPOINT PARTICIPANT ANNOUNCER,</pre>
<pre>@position(1) DISC_BUILTIN_ENDPOINT_PARTICIPANT_DETECTOR,</pre>
<pre>@position(2) DISC BUILTIN ENDPOINT PUBLICATIONS ANNOUNCER,</pre>
@position(3) DISC BUILTIN ENDPOINT PUBLICATIONS DETECTOR,
(position(4) DISC BUILTIN ENDPOINT SUBSCRIPTIONS ANNOUNCER,
(position(5) DISC BUILTIN ENDPOINT SUBSCRIPTIONS DETECTOR,
eposition (c) bibe bomin Embroni bebecktritono billeron,
/* Positions 6-9 were deprecated in version 2.4 */
@position(10) BUILTIN ENDPOINT PARTICIPANT MESSAGE DATA WRITER,
@position(11) BUILTIN ENDPOINT PARTICIPANT MESSAGE DATA READER,
/* Positions 12-15 are reserved by DDS-Xtypes 1.2 and revisions */
/* Positions 16-27 are reserved by DDS-Security 1.1 and revisions */
/ Tobiciono To 2, are reserved by bbb becarrey 1.1 and revisions ,
@position(28) DISC BUILTIN ENDPOINT TOPICS ANNOUNCER,
@position(29) DISC BUILTIN ENDPOINT TOPICS DETECTOR
);
Other DDS specifications may also define builtin endpoints and may communicate their presence setting bits
within the <i>BuiltinEndpointSet t</i> :
when the Dummenapointset 1.
<ul> <li>Desitions 12.15 are recorded by DDS VT most 1.2 and its requisitions thereof DDS VT 1.2 -loss</li> </ul>
<ul> <li>Positions 12-15 are reserved by DDS-XTypes 1.2 and its revisions thereof, see DDS-XTypes 1.2 claus</li> </ul>
7.6.2.3.4 and DDS-XTypes 1.3 clause 7.6.3.3.4.
• Positions 16-27 are reserved by DDS-Security 1.1 and revisions thereof, see DDS-Security 1.1 clause
7.4.1.4.

# 9.4 Mapping of the RTPS Messages

# 9.4.1 Overall Structure

Sub clause 8.3.3 in the PIM defined the overall structure of a **Message** as composed of a leading **Header** followed by a variable number of **Submessages**.

DDSI-RTPS version 2.5

Deleted: 2.3

#### The PSM aligns each Submessage on a 32-bit boundary with respect to the start of the Message.

Message: 027152331 +++++++++++++++++++++++++++++
Header
+-
Submessage
+-
+-
Submessage
+-

A **Message** has a well-known length. This length is not sent explicitly by the RTPS protocol but is part of the underlying transport with which **Messages** are sent. In the case of UDP/IP, the length of the **Message** is the length of the UDP payload.

# 9.4.2 Mapping of the PIM SubmessageElements

Each RTPS **Submessage** is built from a set of predefined atomic building blocks called "submessage elements," as defined in 8.3.5. This sub clause describes the PSM mapping for each of the **SubmessageElements** defined by the PIM.

#### 9.4.2.1 EntityId

The PSM mapping for the **EntityId** SubmessageElement defined in 8.3.5.1 is given by the following IDL definition:

typedef EntityId t EntityId;

Following the CDR encoding, the wire representation of the **EntityId** SubmessageElement is:

#### 9.4.2.2 GuidPrefix

The PSM mapping for the **GuidPrefix** SubmessageElement defined in 8.3.5.1 is given by the following IDL definition:

```
typedef GuidPrefix_t GuidPrefix;
```

 $Following \ the \ CDR \ encoding, \ the \ wire \ representation \ of \ the \ {\tt GuidPrefix} \ Submessage Element \ is:$ 

#### 9.4.2.3 Vendorld

The PSM mapping for the **VendorId** SubmessageElement defined in 8.3.5.2 is given by the following IDL definition:

Deleted: 2.3

158

I

typedef VendorId t VendorId;

Following the CDR encoding, the wire representation of the **VendorId** SubmessageElement is:

# 9.4.2.4 ProtocolVersion

The PSM mapping for the **ProtocolVersion** SubmessageElement defined in 8.3.5.3 is given by the following IDL definition:

typedef ProtocolVersion\_t ProtocolVersion;

Following the CDR encoding, the wire representation of the **ProtocolVersion** SubmessageElement is:

ProtocolVersion:

# 9.4.2.5 SequenceNumber

The PSM mapping for the **SequenceNumber** SubmessageElement defined in 8.3.5.4 is given by the following IDL definition:

typedef SequenceNumber\_t SequenceNumber;

Following the CDR encoding, the wire representation of the SequenceNumber SubmessageElement is:

SequenceNum	ber:		
02	8	1624.	
+-+-+-+-+	-+	+-+-+-+++++++++++++++++++++++++++++++++	-+
I	long	high	I
+		++	+
	unsigned lon	g low	1
+	+	++	+

#### 9.4.2.6 SequenceNumberSet

The PSM maps the **SequenceNumberSet** SubmessageElement defined in 8.3.5.5 to the following structure:

typedef sequence<long, 8> LongSeq8;

```
struct SequenceNumberSet {
    SequenceNumber_t bitmapBase;
    LongSeq8 bitmap;
};
```

The above structure offers a compact representation encoding a set of up to 256 sequence numbers. The representation of the *SequenceNumberSet* includes the first sequence number in the set (*bitmapBase*) and a *bitmap* of up to 256 bits. The number of bits in the *bitmap* is denoted by numBits. The value of each bit in the *bitmap* indicates whether the SequenceNumber obtained by adding the offset of the bit to the *bitmapBase* is included (bit=1) or excluded (bit=0) from the *SequenceNumberSet*.

DDSI-RTPS version 2.5

Deleted: 2.3

More precisely a *SequenceNumber* '*seqNum*' belongs to the *SequenceNumberSet* '*seqNumSet*,' if and only if the following two conditions apply:

where

deltaN = seqNum - seqNumSet.bitmapBase

A valid SequenceNumberSet must satisfy the following conditions:

• bitmapBase >= 1

• 0 <= numBits <= 256

 there are M=(numBits+31)/32 longs containing the pertinent bits This document uses the following notation for a specific bitmap:

bitmapBase/numBits:bitmap

In the *bitmap*, the bit corresponding to sequence number *bitmapBase* is on the left. The ending "0" bits can be represented as one "0."

For example, in *bitmap* "1234/12:00110", *bitmapBase*=1234 and *numBits*=12. The bits apply as follows to the sequence numbers:

Table 9.5 - Example of bitmap: meaning of "1234/12:00110"

SequenceNumber	Bit
1234	0
1235	0
1236	1
1237	1
1238-1245	0

#### The wire representation of the **SequenceNumberSet** SubmessageElement is:

SequenceNumberSet	3						
+-+-++++++++++++++++++++++++++++++++++		-+-+-+-+-+			+=+=+=+=	+-+-+	+-+   + 
+	5	+ d long	numB		+		++
+	long	bitmap[	0]				+   +
! +	long	bitmap[					
	· 	···					   ++
 +	long	bitmap[]	M-1]	M = (r	umBits+	31)/32	,   +

The *numBits* field encodes both the number of significant bits and the number of bitmap elements. Due to this optimization, this SubmessageElement does not follow CDR encoding.

Deleted: 2.3

160

I

#### 9.4.2.7 FragmentNumber

The PSM mapping for the **FragmentNumber** SubmessageElement defined in 8.3.5.6 is given by the following IDL definition:

typedef FragmentNumber t FragmentNumber;

Following the CDR encoding, the wire representation of the FragmentNumber SubmessageElement is:

# 9.4.2.8 FragmentNumberSet

The PSM maps the FragmentNumberSet SubmessageElement defined in 8.3.5.7 to the following structure:

```
typedef sequence<long, 8> LongSeq8; struct
FragmentNumberSet {
    FragmentNumber_t
    bitmapBase; LongSeq8
    bitmap;
};
```

The above structure offers a compact representation encoding a set of up to 256 fragment numbers. The representation of the **FragmentNumberSet** includes the first fragment number in the set (*bitmapBase*) and a *bitmap* of up to 256 bits. The interpretation matches that of a **SequenceNumberSet**.

The wire representation of the FragmentNumberSet SubmessageElement is:

```
FragmentNumberSet
fragmentNumber bitmapBase
  ____+
       unsigned long numBits
  ____+
       long
           bitmap[0]
   _____
           long bitmap[1]
   ____+
            --+-
            . . .
  ____+
  long bitmap[M-1] M = (numBits+31)/32 |
```

The *numBits* field encodes both the number of significant bits and the number of bitmap elements. Due to this optimization, this SubmessageElement does not follow CDR encoding.

# 9.4.2.9 Timestamp

The PSM mapping for the **Timestamp** SubmessageElement defined in 8.3.5.8 is given by the following IDL definition:

typedef Time\_t Timestamp;

Following the CDR encoding, the wire representation of the **Timestamp** SubmessageElement is:

DDSI-RTPS version 2.5

Deleted: 2.3

++   ++	unsigned long	 +   +

# 9.4.2.10 LocatorList

The PSM mapping for the **LocatorList** SubmessageElement defined in 8.3.5.16 is given by the following IDL definition:

typedef sequence<Locator\_t, 8> LocatorList;

Following the CDR encoding, the wire representation of the LocatorList SubmessageElement is:

LocatorList:			
08.			31
+-	+-	-+	-+-+-+
1	unsigned long	numLocators	1
++-	+	++	+
	Locator_t	locator_1	1
~			~
	Locator_t	locator_numLocators	1
++-	+		+

Where each Locator\_t has the following wire representation:

+-	-+-+-+-+-+-+	-+
1	long	kind
++	+	+
	unsigned long	port
++	+	+
1		1
+		+
		1
+	octet	address[16] +
		1
+		+
		1
++	+	+

#### 9.4.2.11 ParameterList

[DDSIRTP25-12 - Inclusion of Message Size & CRC as part of DDSI/RTPS Messages]

A **ParameterList** contains a list of **Parameters**, <u>each identified by a *parameterId*, optionally terminated with a sentinel.</u>

[DDSIRTP25-12 - Inclusion of Message Size & CRC as part of DDSI/RTPS Messages]

### 9.4.2.11.1 Serialized Wire Representation

Each **Parameter** within the **ParameterList** starts aligned on a 4-byte boundary with respect to the start of the **ParameterList**.

The IDL representation for each **Parameter** is:

typedef short ParameterId\_t;

```
struct Parameter {
    ParameterId_t parameterId;
    short length;
    octet value[length]; // Pseudo-IDL: array of non-const length
```

Deleted: 2.3

162

L

The *parameterId* identifies the type of parameter.

};

The *length* encodes the number of octets following the *length* to reach the ID of the next parameter (or the ID of the sentinel). Because every *parameterId* starts on a 4-byte boundary, the *length* is always a multiple of four.

The value contains the CDR representation of the Parameter type that corresponds to the specified parameterId.

For alignment purposes, the CDR stream is logically reset for each parameter value (i.e., no initial padding is required) after the *parameterId* and *length* are serialized.

The **ParameterList** may contain multiple Parameters with the same value for the *parameterId*. This is used to provide a collection of values for that kind of Parameter.

The use of **ParameterList** representation makes it possible to extend the protocol and introduce new parameters and still be able to preserve interoperability with earlier versions of the protocol.

The wire representation for the  ${\tt ParameterList}$  is:

ParameterList	
2	.16
+-	-+
short parameterId 1	short length 1
+	++
	1
~ octet value 1	length 1] ~
+++	+++++++
short parameterId 2	short length 2
+	++++
~ octet value 2[	length 2] ~
+	+++++++
~	~
+	·-++
PID SENTINEL	ignored
++	

There are two predefined values of the parameterId:

#define PID\_PAD (0)
#define PID SENTINEL (1)

The PID\_SENTINEL is used to terminate the parameter list and its length is ignored. The PID\_PAD is used to enforce alignment of the parameter that follows and its length can be anything (as long as it is a multiple of 4).

# [DDSIRTP25-12 - Inclusion of Message Size & CRC as part of DDSI/RTPS Messages]

The presence of the PID\_SENTINEL is required in situations where it is not possible to determine the end of the ParameterList by some other mechanism.

- The presence of the PID\_SENTINEL is not required in the ParameterList that appears in the HeaderExtension. See 9.4.5.2.
- The presence of the PID\_SENTINEL is required in all other cases.

The complete set of possible values for the parameterId in version 2.5 of the protocol appears in 9.6.4

DDSI-RTPS version 2.5

 Deleted: 2.4

 Deleted: 9.6.49.6.3

 Deleted: 2.3

# [DDSIRTP25-12 - Inclusion of Message Size & CRC as part of DDSI/RTPS Messages]

<u>9.4.2.11.2 Parameterid s</u> [DDSIRTP25-17 – Ed		ections]		Moved (insertion) [1]
<u>As described in 9.4.2.11.1, the ParameterId space is 16 bits wide. In order to accommodate vendor specific</u> options and future extensions to the protocol, the ParameterId space is partitioned into multiple subspaces. The				Deleted: 9.4.2.11
ParameterId subspaces are		· · · · ·	* *	Deleted: Table 9.6Table 9.12
[DDSIRTP25-12 - In	clusion of <b>I</b>	Message Size & CRC as part of D	DSI/RTPS Messages]	
Table 9.6 - Parameterld su	<u>ibspaces</u>			Deleted: 612
Bit	Value	Meaning		
ParameterId & 8000	<u>0</u>	Reserved ParameterId.		
<u>(Reserved or Vendor</u> Specific)	1	Vendor-specific ParameterId. Will not be recognized by other vendors	5' implementations.	Deleted: MSB
ParameterId & 4000	<u>0</u>	If the ParameterId is not recognized, ski	ip and ignore the parameter.	
(Ignore or Must Understand)	<u>1</u>	If the ParameterId is not recognized, tre	at it as an error.	<b>Deleted:</b> the parameter as an incompatible QoS
		If the ParameterId appears in the Heade entire RTPS message.	rExtension, ignore the	
		If the ParameterId appears in any other	Submessage, ignore the	
		Submessage and continue with the next		
message, if any,				<b>Deleted:</b> ¶ In this case, no communication will be established between
<u>The first subspace division</u> can add new parameters up		lor-specific ParameterIds. Future minor ver m ParameterId of 0x7fff.	sions of the RTPS protocol	the two Entities.
<u>The range 0x8000 to 0xfff</u> of the protocol.	f is reserved f	or vendor-specific options and will not be	used by any future versions	
		ns of the protocol-specific range of Paramet		Deleted: Table 9.7Table 9.13
		pecifications and future revisions thereof. ( range of ParameterIds. Table 9.7, lists the I		Deleted: Table 9.7Table 9.13
by other specifications and				Deleted. Table 9./Table 9.15
<u>Table 9.7- Parameterids F</u>	Reserved by o	ther Specifications (all ranges are inclusive	)	Deleted: 713
Specification	<u>n</u>	<b>Reserved ParameterIds</b>		
DDS-Security 1.1		0x1000-0x10ff and 0x5000-0x50ff		
DDS-XTypes 1.2		• 0x0069		
		• <u>0x0072-0x0075</u>		
		<ul> <li><u>0x3f01-0x3fff</u></li> <li>0x7f01-0x7fff</li> </ul>		
			]	
		baces are subdivided again. If a Parameter la ue. Similarly, if a Parameter Id is present bu		
will either skip and ignore	the parameter	r or treat the parameter as an incompatible		
depends on the ParameterI	d value, see T	<u>`able_9.6</u>		Deleted: Table 9.6Table 9.12
				Deleted: 2.3
			/	
164			DDSI-RTPS version 2.5	

I

#### 9.4.2.12 SerializedPayload

A **SerializedPayload** SubmessageElement contains the serialized representation of either value of an application- defined data-object or the value of the key that uniquely identifies the data-object.

The specification of the process used to encode the application-level data-type into a serialized byte-stream is not strictly part of the RTPS protocol. For the purpose of interoperability, all implementations must however use a consistent representation (See, 10 Serialized Payload Representation).

The wire representation for the **SerializedPayload** is:

Seri	lalizedPayload				
0	.2			4 3	2
+	+-	+		++	
 ~	octet	SPI	rializedPavloa	d[]	~
	00000				
+	+-	+		++	

#### 9.4.2.13 Count

Count

The PSM maps the **Count** SubmessageElement defined in 8.3.5.10 to the structure:

typedef Count\_t Count;

Following the CDR encoding, the wire representation of the **Count** SubmessageElement is:

02	8	16		
+-+-+-+-+-+	-+-+-+-+-+-+-+-+-+-+-+-++++++	+-+-+-+-+	-+-+-+-+-+-+-	+-+-+-+
1	long	value		1
+	+	+		+

# 9.4.2.14 ChangeCount

#### [DDSIRTP25-2 - Discriminating the reasons for a GAP]

The PSM maps the **ChangeCount** SubmessageElement defined in 8.3.5.11 to the structure:

typedef ChangeCount t ChangeCount;

-----+

[DDSIRTP25-12 - Inclusion of Message Size & CRC as part of DDSI/RTPS Messages]

# 9.4.2.15 Checksum

The **Checksum** submessage element only appears as part of the **HeaderExtension** submessage. Dependint on the value of the *ChecksumFlags* that appear in the **HeaderExtension** flags, see 9.4.5.2.1.

The PSM maps the **Checksum** SubmessageElement defined in 8.3.5.12 to one of three structures: *Checksum32 t*, *Checksum64 t*, or *Checksum128 t*.

This format and interpretation of the **Checksum** is described in Table 9.8.

[DDSIRTP25-34 - Change the CRC-64 polynomial introduced in issue DDSIRTP25-12]

Deleted: 2.3

DDSI-RTPS version 2.5

165 /

#### Table 9.8 - Format and interpretation of the Checksum

<u>ChecksumFlags</u>	<u>Format</u>	Interpretation
<u>(C1, C2)</u>		
<u>0, 0</u>	<u>N/A</u>	The messageChecksum is not included in the HeaderExtension
<u>0, 1</u>	<u>Checksum32_t</u>	The messageChecksum is a 32-bit checksum. It shall hold the big- endian representation of the CRC-32C (Castagnoli) checksum of the RTPS message. The result of the CRC calculation is a 32-bit integer. It shall be serialized into the 4-bytes of the Checksum32_t type using CDR big endian encoding,
<u>1, 0</u>	<u>Checksum64_t</u>	The messageChecksum is a 64-bit checksum. It shall hold the big- endian representation of the CRC-64/XZ checksum of the RTPS message. The result of the CRC calculation is a 64-bit integer. It shall be serialized into the 8-bytes of the Checksum64_t type using CDR big- endian encoding
<u>1,1</u>	Checksum128_t	The messageChecksum is a 128-bit checksum. It shall hold the MD5 digest of the RTPS message.

Following the CDR encoding, the wire representation of the **Checksum** SubmessageElement is one of the following:

#### For ChecksumFlags (C1,C2) equal to (0,1)

+-+-+-+++++++++++++++++++++++++++++++++	
	-+-+-+
Checksum32 t value	

#### For ChecksumFlags (C1,C2) equal to (1,0)

|

# For ChecksumFlags (C1,C2) equal to (1,1)

Note that as specified 8.3.7.2, the checksum shall be computed over the content of the RTPS **Message**, which includes the RTPS **Header** and **HeaderExtension** submessage. Moreover, for the purpose of computing the checksum, all the bytes of the *messageChecksum* field in the RTPS **HeaderExtension** shall be set to zero.

#### 9.4.2.15.1 CRC Computation Parameters

[DDSIRTP25-34 - Change the CRC-64 polynomial introduced in issue DDSIRTP25-12]

Deleted: 2.3

DDSI-RTPS version 2.5,

166

I

algorithm defined in IETF RFC 4960 Appendix B. This corresponds to the use of the CRC divisor (a.k.a. polynomial) shown below: ¶  $x^{32} + x^{28} + x^{27} + x^{26} + x^{25} + x^{23} + x^{22} + x^{20} + x^{19} + x^{18} + x^{14} + x^{13} + x^{11} + x^{10} + x^9 + x^8 + x^6 + 1$ 

Deleted: The CRC-32C shall be computed using the

**Deleted:** The CRC-64 shall be computed using the algorithm defined in ISO/IEC 13239:2002. This corresponds to the use of the CRC divisor (a.k.a. polynomial) shown below:¶  $x^{64} + x^4 + x^3 + x + 1$ 

The full specification of the CRC checksum computation requires specifying the following parameters:

- CRC result width. The number of bits used to encode the resulting checksum.
- Polynomial. The polynomial used for the CRC computation. It may be represented explicitly, or using more compact representations, such as, msbit-first (also known as the 'normal' representation) and lsbit-first (also known as 'reversed' representation).
- Input data reflected. Boolean value that defines whether the bits of each input byte are reflected before being processed.
- Result data reflected. Boolean value that defines whether the bits of the result are reflected. The resul is reflected over a number of bits that correspond to the CRC result width. That is, over 32-bit for a CRC-32 and 64 bits for a CRC-64.
- Initial value. Integer value that defines the start condition for the CRC algorithm. The integer has the same bit size as the CRC result width. That is, 32-bits for a CRC-32 and 64 bits for a CRC-64.
- Final XOR value. This Value is XORed at the end of the computation, resulting in the value of the checksum.

9.4.2.15.2 Parameters used by Checksum32\_t

# [DDSIRTP25-34 - Change the CRC-64 polynomial introduced in issue DDSIRTP25-12]

The parameters and the algorithm used shall correspond to the CRC-32C algorithm defined in IETF RFC 4960 Appendix B[6]. These parameters are shown in the table below:

#### Table 9.9 - Parameters used in the Checksum32 t computation (CRC-32C)

<b>Parameter</b>	Value
CRC result width	<u>32 bits</u>
Polynomial	Normal representation: 0x1EDC6F41 Explicit representation:
	$\frac{x^{32} + x^{28} + x^{27} + x^{26} + x^{25} + x^{23} + x^{22} + x^{20} + x^{19} + x^{18} + x^{14} + x^{13} + x^{11} + x^{10}}{+x^9 + x^8 + x^6 + 1}$
Input data reflected	TRUE
Result data reflected	TRUE
Initial value	<u>0xFFFFFFF</u>
Final XOR value	<u>0xFFFFFFF</u>

The following table illustrates the results of computing the checksum on various inputs.

#### Table 9.10 – Example Checksum32\_t computation

Input bytes	CRC-32C value	Checksum32 t bytes
<u>0x00 0x00 0x00 0x00</u>	0x48674BC7	0x48 0x67 0x4B 0xC7
0xFF 0xFF 0xFF 0xFF	0xffffffff	OxFF OxFF OxFF OxFF
0x33 0x22 0x55 0xAA 0xBB 0xCC 0xDD 0xEE 0xFF	0xB59CA09B	0xB5 0x9C 0xA0 0x9B

Deleted: 2.3

#### 9.4.2.15.3 Parameters used by Checksum64 t

### [DDSIRTP25-34 - Change the CRC-64 polynomial introduced in issue DDSIRTP25-12]

The parameters and algorithm used shall be as defined in the AUTOSAR Classic Platform release R20-11, Specification of CRC Routines, section 7.2.4 "64-bit CRC Calculation [7]. This corresponds to the CRC-64/XZ parameters shown in the table below. The polynomial used is also known as the ECMA-182 CRC-64 polynomial.

Table 9.11 - Parameters used in the Checksum64 t computation (CRC-64/XZ)

<b>Parameter</b>	Value
CRC result width	<u>64 bits</u>
Polynomial	Normal representation: 0x42F0E1EBA9EA3693
	Explicit representation:
	$x^{64} + x^{62} + x^{57} + x^{55} + x^{54} + x^{53} + x^{52} + x^{47} + x^{46} + x^{45} + x^{40} + x^{40}$
	$ x^{39} + x^{38} + x^{37} + x^{35} + x^{33} + x^{32} + x^{31} + x^{29} + x^{27} + x^{24} + x^{23} + x^{24} + x^{23} + x^{24} + $
	$\frac{x^{22} + x^{21} + x^{19} + x^{17} + x^{13} + x^{12} + x^{10} + x^{9} + x^{7} + x^{4} + x + 1}{2}$
Input data reflected	TRUE
Result data reflected	TRUE
Initial value	<u>0xFFFFFFFFFFFFFFFFFFFFFFFFFFFFFFFFFFFF</u>
Final XOR value	0xFFFFFFFFFFFFFFFFFFF
That Hole value	

The following table illustrates the results of computing the checksum on various inputs.

### Table 9.12 – Example Checksum64 t computation

Input bytes	CRC-64/XZ value	Checksum64 t bytes
<u>0x00 0x00 0x00 0x00</u>	0xF4A586351E1B9F4B	0xF4 0xA5 0x86 0x35 0x1E 0x1B 0x9F 0x4B
0xff 0xff 0xff 0xff	0xFFFFFFFF00000000	0xFF 0xFF 0xFF 0xFF 0x00 0x00 0x00 0x00
0x33 0x22 0x55 0xAA 0xBB 0xCC 0xDD 0xEE 0xFF	0x701ECEB219A8E5D5	0x70 0x1E 0xCE 0xB2 0x19 0xA8 0xE5 0xD5

#### 9.4.2.16 MessageLength

# [DDSIRTP25-12 - Inclusion of Message Size & CRC as part of DDSI/RTPS Messages]

The PSM maps the **MessageLength** SubmessageElement defined in 8.3.5.13 to the structure:

typedef MessageLength\_t MessageLength;

 $\underline{Following \ the \ CDR \ encoding, \ the \ wire \ representation \ of \ the \ \texttt{Length} \ SubmessageElement \ is:}$ 

# 9.4.2.17 UExtension4


# [DDSIRTP25-12 - Inclusion of Message Size & CRC as part of DDSI/RTPS Messages]

The PSM maps the **Port** SubmessageElement defined in 8.3.5.14 to the structure: typedef UExtension4 t UExtension4;

Deleted: 2.3

168

L



The PSM maps the **GroupDigest** SubmessageElement defined in 8.3.5.10 to the structure:

typedef GroupDigest\_t GroupDigest;

Following the CDR encoding, the wire representation of the **GroupDigest** SubmessageElement is: GroupDigest

GIGUPDIGCOU	-			
02	8			
+-+-+-+-+	+-	-+-+-+-+-+-	-+-+-+-+-+-+-+-	+-+-+-+-+-+
1	OC.	tet valı	ue [ 4 ]	
+	+	+	+	+

#### 9.4.3 Additional SubmessageElements

In addition to the SubmessageElements introduced by the PIM, the UDP PSM introduces the following additional SubmessageElements.

#### 9.4.3.1 LocatorUDPv4

The LocatorUDPv4 SubmessageElement is identical to a LocatorList SubmessageElement containing a single locator of kind LOCATOR\_KIND\_UDPv4. LocatorUDPv4 is introduced to provide a more compact representation when using UDP on IPv4.

Table 9.13 - Structure of the LocatorUDPv4 SubmessageElement

field	type	meaning
value	LocatorUDPv4_t	A single IPv4 address and port.

The PSM maps the  $\verb"LocatorUDPv4"$  SubmessageElement to the structure:

typedef LocatorUDPv4\_t LocatorUDPv4;

 $Following \ the \ CDR \ encoding, \ the \ wire \ representation \ of \ the \ {\tt LocatorUDPv4} \ Submessage Element \ is:$ 

DDSI-RTPS version 2.5

Deleted: 97

Deleted: 2.3

LocatorUDPv4: 028	
unsigned long address	
unsigned long port	
9.4.4 Mapping of the RTPS Header	
······	PTDS Header The DSM
Sub clause <u>8.3.8</u> , in the PIM specifies that all messages should include a leading mapping of the RTPS Header is shown below:	Deleted: 8.3.88.3.7
Header: 02	
+-+-+-+-++-+-++-++-++-++-++-++-++-++-++	
ProtocolVersion version   VendorId vendorId	
+ GuidPrefix guidPrefix	+
+	+
ı ++++++	+
The structure of the Header cannot change in this major version (2) of the proto	pcol.
<ul><li>9.4.5 Mapping of the RTPS Submessages</li></ul>	
9.4.5.1 Submessage Header	
Sub clause <u>8.3.3.3</u> , in the PIM defined the structure of all Submessages as comp SubmessageHeader followed by a variable number of SubmessageEler	-
The PSM maps the SubmessageHeader into the following structure:	
<pre>struct SubmessageHeader {     octet submessageId; octet flags;     unsigned short submessageLength; /* octetsToNextHea };</pre>	ader */
With the byte stream representation defined in 9.2.3, the submessageLength is of from the start of the contents of the Submessage to the start of the next Submess definition, the remainder of the UDP PSM will refer to submessageLength as 9.4.5.1.3.	sage header. Given this
Following the CDR encoding, the wire representation of the SubmessageHeat	ader is shown below:
SubmessageHeader: 028	
submessageId   flags  E  ushort octetsToNext	tHeader
following are the	
<pre>&gt; I IOLLOWING are the &gt; contents of Submessage</pre>	~ (Deleted: 2.3
170	DDSI-RTPS version 2.5

I

	1
++++++	+

This general structure cannot change in this major version (2) of the protocol. The following sub clauses discuss each member of the **SubmessageHeader** in more detail.

#### 9.4.5.1.1 SubmessageId

This octet identifies the kind of **Submessage**. Submessages with IDs 0x00 to 0x7f (inclusive) are protocolspecific. They are defined as part of the RTPS protocol. Version 2.5 defines the following Submessages:

#### [DDSIRTP25-12 - Inclusion of Message Size & CRC as part of DDSI/RTPS Messages]

enum submessagen.	LIIU (	
@value(0x00)	RTPS HE,	/* HeaderExtension */
@value(0x01)	PAD,	/* Pad */
@value(0x06)	ACKNACK	/* AckNack */
@value(0x07)	HEARTBEAT	/* Heartbeat */
@value(8x08)	GAP	/* Gap */
@value(0x09)	INFO TS	/* InfoTimestamp */
@value(0x0c)	INFO SRC	/* InfoSource */
@value(0x0d)	INFO REPLY IP4	/* InfoReplyIp4 */
@value(0x0e)	INFO DST	/* InfoDestination */
@value(0x0f)	INFO REPLY	/* InfoReply */
@value(0x12)	NACK FRAG	✓* NackFrag */
@value(0x13)	HEARTBEAT FRAG	/* HeartbeatFrag */
@value(0x15)	DATA	/* Data */
@value(0x16)	DATA_FRAG	/* DataFrag */
1.		

};

The meaning of the Submessage IDs cannot be modified in this major version (2). Additional Submessages can be added in higher minor versions. Submessages with ID's 0x80 to 0xff (inclusive) are vendor-specific; they will not be defined by future versions of the protocol. Their interpretation is dependent on the *vendorld* that is current when the Submessage is encountered.

#### 9.4.5.1.1.1 Submessage Ranges Reserved by other Specifications

Other specifications may reserve portions of the protocol-specific range of Submessage IDs. <u>Table 9.14</u> lists the Submessage IDs reserved for use by other specifications and future revisions thereof.

Table 9.14 - Submessage IDs Reserved by other Specifications (all ranges are inclusive)

Specification		Reserved Submessage IDs	
	DDS-Security 1.1	0x30-0x3f	

#### 9.4.5.1.2 flags

Sub clause <u>8.3.3.3</u>, in the PIM defines the *EndiannessFlag* as a flag present in all Submessages that indicates the endianness used to encode the Submessage. The PSM maps the *EndiannessFlag* flag into the least-significant bit (LSB) of the *flags*. This bit is therefore always present in all **Submessages** and represents the endianness used to encode the information in the **Submessage**. The *EndiannessFlag* is represented with the literal 'E'. E=0 means big-endian, E=1 means little-endian.

The value of the *EndiannessFlag* can be obtained from the expression: E = SubmessageHeader.flags & 0x01

E - Submessageneader.IIags & 0x01

Other bits in the *flags* have interpretations that depend on the type of **Submessage**.

In the following descriptions of the **Submessages**, the character 'X' is used to indicate a flag that is unused in version  $2.5_{4}$  of the protocol. Implementations of RTPS version  $2.5_{4}$  should set these to zero when sending and ignore these when receiving. Higher minor versions of the protocol can use these flags.

DDSI-RTPS version 2.5

Deleted: 2.4	
Formatted: Font: 10 pt	

<b>Deleted:</b> →→= 0x01
Deleted: = 0x06,
<b>Deleted:</b> = 0x07,
Deleted: = 0x08,
<b>Deleted:</b> = 0x09,
Deleted: = 0x0c,
Deleted: = 0x0d,
Deleted: = 0x0e,
Deleted: = 0x0f,
Deleted: = 0x12,
Deleted: = 0x13,
Deleted: = 0x15,
Deleted: = 0x16,

Table 9.14 lists the	Deleted: Table 9.10Table 9.8
	Deleted: 108
1	
1	
es that indicates the e least-significant	<b>Deleted:</b> 8.3.3.38.3.3.2
s the endianness	
the literal 'E'. E=0	

Deleted: 2.4

Deleted: 2.4

Deleted: 2.3

171

#### 9.4.5.1.3 octetsToNextHeader

The representation of this field is a CDR unsigned short (ushort).

In case *octetsToNextHeader* > 0, it is the number of octets from the first octet of the contents of the Submessage until the first octet of the header of the next **Submessage** (in case the **Submessage** is not the last **Submessage** in the **Message**) OR it is the number of octets remaining in the **Message** (in case the **Submessage** is the last **Submessage**). An interpreter of the **Message** can distinguish these two cases as it knows the total length of the **Message**.

In case *octetsToNextHeader*==0 and the kind of Submessage is NOT PAD or INFO\_TS, the **Submessage** is the last **Submessage** in the **Message** and extends up to the end of the **Message**. This makes it possible to send Submessages larger than 64k (the size that can be stored in the *octetsToNextHeader* field), provided they are the last **Submessage** in the **Message**.

In case the *octetsToNextHeader*=0 and the kind of Submessage is PAD or INFO\_TS, the next **Submessage** header starts immediately after the current **Submessage** header OR the PAD or INFO\_TS is the last **Submessage** in the **Message**.

#### 9.4.5.2 HeaderExtension Submessage

# [DDSIRTP25-12 - Inclusion of Message Size & CRC as part of DDSI/RTPS Messages]

Sub clause 8.3.7 in the PIM defines the logical contents of **HeaderExtension** Submessage. The PSM maps the **HeaderExtension** Submessage to the following wire representation:

_				32
+-+-		-+-+-+-+-+-+-+-+-+-+-+-+-+-+-+-+++-	-+-+-+-+-+-+-+-+-+-+-+-+-++	·+ 
+	MessageLength		[only if L == 1]	+
+	+	+	+	+
+	Timestamp	rtpsSendTimestamp	[only if T == 1]	+
+	UExtension4	+ uExtension4 +	[only if U == 1]	+
 + 	WExtension8	wExtension8	[only if W == 1]	+
+	+			·+ 
~	Checksum	messageChecksum	[only if CC != 00]	~
+	+			+
~	ParameterList	parameters	[only if P != 0]	~
+	+	++	+	+

#### 9.4.5.2.1 Flags in the Submessage Header

#### [DDSIRTP25-12 - Inclusion of Message Size & CRC as part of DDSI/RTPS Messages]

In addition to the *EndiannessFlag*, The **HeaderExtension** Submessage introduces the *LengthFlag*, *TimestampFlag*, UExtension4Flag, WExtension8Flag, ChecksumFlags and ParametersFlag. See 8.3.7.2.

The *LengthFlag* is represented with the literal 'L'. L=1 means the **HeaderExtension** includes the *messageLength*.

The value of the LengthFlag can be obtained from the expression:

Deleted: 2.3

172

L = SubmessageHeader.flags & 0x02	1
The <i>TimestampFlag</i> is represented with the literal 'T'. T=1 means the <b>HeaderExtension</b> includes <i>Timestamp</i> submessage element.	the
<u>The value of the UExtension4Flag can be obtained from the expression:</u> <u>T = SubmessageHeader.flags &amp; 0x04</u>	
The UExtension4Flag is represented with the literal 'U'. U=1 means the <b>HeaderExtension</b> include <i>uExtension4</i> submessage element.	les the
<u>The value of the UExtension4Flag can be obtained from the expression:</u> U = SubmessageHeader.flags & 0x08	
The WExtension8Flag is represented with the literal 'W'. W=1 means the <b>HeaderExtension</b> inclu <i>wExtension8</i> submessage element.	ides the
The value of the WExtension4Flag can be obtained from the expression: W = SubmessageHeader.flags & 0x10	
The <i>ChecksumFlags</i> are represented with the literal 'C'. There are three two flags: C1 and C2. When 'C' flags are set to zero, the <b>HeaderExtension</b> does not include the <i>messageChecksum</i> , any other the flags indicates the <i>messageChecksum</i> is included.	
<u>The value of the C1 and C2 flags can be obtained from the expressions:</u> <u>C1 = SubmessageHeader.flags &amp; 0x40</u> <u>C2 = SubmessageHeader.flags &amp; 0x20</u>	
The <i>ParamatersFlag</i> is represented with the literal 'P'. P=1 means the <b>HeaderExtension</b> includes <i>parameters</i> .	s the
The value of the ParamatersFlag can be obtained from the expression: <u>P</u> = SubmessageHeader.flags & 0x80	
9.4.5.3 AckNack Submessage	
Sub clause 8.3.8.1 in the PIM defines the logical contents of the AckNack Submessage. The PSM m	aps the Deleted: 8.3.8.18.3.7.1
AckNack         Submessage into the following wire representation:           02	
+-+-+-++++++++++++++++++++++++++++++++	
+-+-+-++++++++++++++++++++++++++++++++	
+-++++++++++++++++++++++++++++++++++++	
+-++++++++++++++++++++++++++++++++++++	
+-++++++++++++++++++++++++++++++++++++	
++++++++++++++++++++++++++++++++++++	
++++++++++++++++++++++++++++++++++++	on page
<pre>++++++++++++++++++++++++++++++++++++</pre>	

The value of the <i>FinalFlag</i> can be obtained from the expression:	
<pre>F = SubmessageHeader.flags &amp; 0x02 9.4.5.4 Data Submessage</pre>	
Sub clause 8.3.8.2 in the PIM defines the logical contents of the Data Submessage. The PSM maps the Data	Deleted: 8.3.8.28.3.7.2
Submessage into the following wire representation:	
028	
++   Flags extraFlags   octetsToInlineQos   ++	
EntityId readerId	
++   EntityId writerId	
++ + SequenceNumber writerSN +	
<pre>- ParameterList inlineQos [only if Q==1] ~</pre>	
++ ~ SerializedPayload serializedPayload [only if D==1    K==1] ~	
++	
9.4.5.4.1 Flags in the Submessage Header	
In addition to the <i>EndiannessFlag</i> , The <b>Data</b> Submessage introduces the <i>InlineQosFlag</i> , <i>DataFlag</i> , and <i>Key</i> (see 8.3.8.3.2). The PSM maps these flags as follows:	<b>Deleted:</b> 8.3.8.3.28.3.7.3.2
<pre>inlineQos SubmessageElement. The value of the InlineQosFlag can be obtained from the expression:     Q = SubmessageHeader.flags &amp; 0x02 The DataFlag is represented with the literal 'D.' The value of the DataFlag can be obtained from the expression.</pre>	
D = SubmessageHeader.flags & 0x04	
The <i>KeyFlag</i> is represented with the literal 'K.' The value of the <i>KeyFlag</i> can be obtained from the expression. K = SubmessageHeader.flags & 0x08	
<ul> <li>The DataFlag is interpreted in combination with the KeyFlag as follows:</li> <li>D=0 and K=0 means that there is no serializedPayload SubmessageElement.</li> <li>D=1 and K=0 means that the serializedPayload SubmessageElement contains the serialized Data.</li> <li>D=0 and K=1 means that the serializedPayload SubmessageElement contains the serialized Key.</li> <li>D=1 and K=1 is an invalid combination in this version of the protocol.</li> </ul>	
The NonStandardPayloadFlag is represented with the literal 'N.' The value of the NonStandardPayloadFlag can be obtained from the expression. N = SubmessageHeader.flags & 0x10	
9.4.5.4.2 extraFlags	
The <i>extraFlags</i> field provides space for an additional 16 bits of flags beyond the 8 bits provided as in the submessage header. These additional bits will support evolution of the protocol without compromising backwards compatibility.	
This version of the protocol should set all the bits in the <i>extraFlags</i> to zero.	Deleted: 2.3
174 DDSI-RTPS version 2.5	

I

I

#### 9.4.5.4.3 octetsToInlineQos

The representation of this field is a CDR unsigned short (ushort).

The *octetsToInlineQos* field contains the number of octets starting from the first octet immediately following this field until the first octet of the inlineQos SubmessageElement. If the *inlineQos* SubmessageElement is not present (i.e., the *InlineQosFlag* is not set), then *octetsToInlineQos* contains the offset to the next field after the *inlineQos*.

Implementations of the protocol that are processing a received submessage should always use the *octetsToInlineQos* to skip any submessage header elements it does not expect or understand and continue to process the *inlineQos* SubmessageElement (or the first submessage element that follows *inlineQos* if the *inlineQos* is not present). This rule is necessary so that the receiver will be able to interoperate with senders that use future versions of the protocol which may include additional submessage headers before the *inlineQos*.

#### 9.4.5.5 DataFrag Submessage

Sub clause <u>8.3.8.3</u> in the PIM defines the logical contents of the **DataFrag** Submessage. The PSM maps the **DataFrag** 

Submessage into the following wire representation:

	.8		
_	X X X X N K Q E		tHeader
Flags	extraFlags	octetsToIn]	ineQos
	ityId	readerId	
1	ityId	writerId	l I
+ Sec	quenceNumber	writerSN	+
Fra	agmentNumber	fragmentStarting	
ushort fragme	ntsInSubmessage		agmentSize
ur	isigned long	sampleSize	
~ Par	rameterList	inlineQos [only	1
~ Ser	rializedPayload	serializedE	Payload ~

#### 9.4.5.5.1 Flags in the Submessage Header

In addition to the *EndiannessFlag*, The **DataFrag** Submessage introduces the *KeyFlag* and *InlineQosFlag* (see 8.3.8.1.2). The PSM maps these flags as follows:

The *InlineQosFlag* is represented with the literal 'Q'. Q=1 means that the **DataFrag** Submessage contains the inlineQos SubmessageElement.

The value of the *InlineQosFlag* can be obtained from the expression: Q = SubmessageHeader.flags & 0x02

The KeyFlag is represented with the literal 'K.'

The value of the KeyFlag can be obtained from the expression: K = SubmessageHeader.flags & 0x04

Deleted: 2.3

Deleted: 8.3.8.38.3.7.3

Dele

K=0 means that the serializedPayload SubmessageElement cont serializedPayload SubmessageElement contains the serialized K		
The NonStandardPayloadFlag is represented with the literal 'N. can be obtained from the expression. N = SubmessageHeader.flags & 0x08	' The value of the NonStandardPayloadFlag	
9.4.5.6 Gap Submessage		
Sub clause 8.3.8.4, in the PIM defines the logical contents of the	Gap Submessage. The PSM maps the Gap	Deleted: 8.3.8.48.3.7.4
Submessage into the following wire representation:		
[DDSIRTP25-2 - Discriminating the reasons for a	<u>GAP1</u>	
[DDSIRTP25-7 - PSM and PIM description of Ga		
02715		
GAP  X X X X  <b>X</b>   <b>F</b>   <b>G</b>   <b>E</b>   octet +	sToNextHeader	Deleted: X
EntityId readerId		Deleted: X
EntityId writerId	1	
++++++++      ++	+	
	- - -	
 + SequenceNumber gapStartGS	N [ only if G==1 ] +	
 ~ SequenceNumber gapEndGSN   +	<u> </u>	
 + ChangeCount filteredCo	unt [ only id F==1 ] +	
<ul> <li><u>+</u></li></ul>		
DDSIRTP25-7 - PSM and PIM description of Ga		
In addition to the EndiannessFlag, the Gap Submessage introdu	ces the GroupInfoFlag (8.3.8.4.2) and the	Deleted: 8.3.8.4.28.3.7.4.2
FilteredCountFlag <sub>7</sub> The PSM maps the GroupInfoFlag flag into the 2nd least-signifi	cant bit (LSB) of the flags.	<b>Deleted:</b> This Submessage has no flags in addition to the <i>EndiannessFlag</i> .
The GroupInfoFlag is represented with the literal 'G. G=1 mean gapEndGSN.	is the Gap also includes a <i>gapStartGSN</i> and a	
The value of the GroupInfoFlag can be obtained from the express <u>G = SubmessageHeader.flags &amp; 0x02</u>	ssion:	Deleted: 2.3
176	DDSI-RTPS version 2.5	

I

I

The PSM maps the FilteredCountFlag flag into	the 3rd least-significant bit (LSB) of the flag	<u>s.</u>			
The FilteredCountFlag is represented with the li	teral 'F'. F=1 means the Gap also includes a	filteredCount.			
<u>The value of the <i>FilteredCountFlag</i> can be obtain</u> <u>F</u> = SubmessageHeader.flags & 0x0					
9.4.5.7 HeartBeat Submessage		1			
Sub clause 8.3.8.6 in the PIM defines the logical	contents of the HeartBeat Submessage.	The PSM maps the	<b>Deleted:</b> 8.3.8.68.3.7.5		
HeartBeat Submessage into the following w	ire representation:				
[DDSIRTP25-10 - 8.3.7.5 / 9.4.5.6 Hea	rtBeat Submessage]				
	15				
HEARTBEAT  X X X C L F E	++++++++++++++++++++++++++++++++++++++		Deleted: X		
Entitutd	++				
EntityId	++				
 + SequenceNumber 		+   + 			
+ SequenceNumber		•   •			
Count	count	+   + <b> </b>			
 + SequenceNumber 	currentGSN [ only if G==1 ]	· - - -			
	firstGSN [ only if G==1 ]	<u>-</u>			
   + SequenceNumber 	· · · · ·	<u>+</u> 			
9.4.5.7.1 Flags in the Submessage Header [DDSIRTP25-10 - 8.3.7.5 / 9.4.5.6 Hea	· · ·	<u>+</u>			
In addition to the <i>EndiannessFlag</i> , the HeartBeat Submessage introduces the <i>FinalFlag</i> the <i>LivelinessFlag</i> . and the <i>GroupInfoFlag</i> (8.3.8.6.2). The PSM maps the <i>FinalFlag</i> flag into the 2nd least-significant bit (LSB) of the flags, the <i>LivelinessFlag</i> into the 3rd least-significant bit (LSB) of the flags, and the <i>GroupInfoFlag</i> into the 4th least-significant bit (LSB) of the flags.					
The <i>FinalFlag</i> is represented with the literal 'F'. <i>Reader</i> . F=0 means the <i>Reader</i> must respond to		sponse from the			
The value of the FinalFlag can be obtained from	The value of the <i>FinalFlag</i> can be obtained from the expression:				
			Deleted: 2.3	)	
DDSI-RTPS version 2.5, 177					

F = SubmessageHea	der.flags & Ox	02			
		il 'L'. L=1 means the DDS DataReade	er associated with the		
RTPS Reader should refresh	the 'manual' liveli	ness of the DDS DataWriter associate			
L = SubmessageHea		an be obtained from the expression: 04			
[DDSIRTP25-10 - 8.3.					
		al 'G'. G=1 means the HeartBeat	includes the currentGSN		
		<i>tessFlag</i> can be obtained from the ex			
<u>G = SubmessageHea</u>	der.flags & Ox	<u>08</u>			
9.4.5.8 HeartBeatFrag	Submessage				
Υ		l contents of the HeartBeatFrag	Submessage. The PSM	Deleted: 8.3.8.78.3.7.7	
-		the following wire representation:	20		
+-	-+-+-+-+-+-+-+	-+			
		E  octetsToNextHeader -+	+		
Entit	-	readerId -++++	+		
Entit		writerId -+	+		
	enceNumber	writerSN			
1			T I		
Fragn	entNumber	-+++	i i		
+ Count		-+++	+		
+		-+++	+		
9.4.5.8.1 Flags in the Sub	message Header				
The HeartBeatFrag Sub	message introduces	s no other flags in addition to the Endi	annessFlag.		
9.4.5.9 InfoDestination	n Submessage				
Sub clause 8.3.8.8 in the PIN	A defines the logica	l contents of the InfoDestinatio	n Submessage. The PSM	<b>Deleted:</b> 8.3.8.88.3.7.8	
maps the InfoDestinat	ion Submessage	nto the following wire representation	:		
		.16			
		E  octetsToNextHeader			
			+ 		
+ 	GuidPrefix	guidPrefix	+		
+			+		
+		-+++	+		
9.4.5.9.1 Flags in the Sub	message Header				
This Submessage has no flag	gs in addition to the	EndiannessFlag.			
9.4.5.10 InfoReply Sub	nessage				
Sub clause 8.3.8.9 in the PIN	A defines the logica	l contents of the InfoReply Subme	essage. The PSM maps the	<b>Deleted:</b> 8.3.8.98.3.7.9	
InfoReply Submessage				Deleted: 2.3	

I

-	_		X   X   X   X   M   3					I
			unicastLoc		-			 ~ 
	LocatorLi	st	multicastL	ocatorL:	ist [ o	nly if N	4==1 ]	 ~ 

## 9.4.5.10.1 Flags in the Submessage Header

In addition to the *EndiannessFlag*, The **InfoReply** Submessage introduces the *MulticastFlag* (8.3.6.2). The PSM maps the *MulticastFlag* flag into the 2nd least-significant bit (LSB) of the flags.

The *MulticastFlag* is represented with the literal 'M'. M=1 means the **InfoReply** also includes a *multicastLocatorList*. The value of the *MulticastFlag* can be obtained from the expression:

M = SubmessageHeader.flags & 0x02

## 9.4.5.11 InfoSource Submessage

Sub clause 8.3.8.10 in t	he PIM defines the logical cor	Deleted: 8.3.8.108.3.7.10				
the InfoSource Su	bmessage into the following v	vire representation:				
02	8		32			
+-+-+-+-+-+-+	-+	-+	+-+-+			
INFO SRC	X X X X X X X E	octetsToNextHeader	1			

INFO_SRC	X   X   X   X   X   X   X   E	octetsToNextHeader	
long		unused	l
ProtocolVersic	on version	VendorId vendorId	+
+	-+	++	+ 
+	GuidPrefix	guidPrefix	+
+ 			+
+	++	+++	+

## 9.4.5.11.1 Flags in the Submessage Header

This Submessage has no flags in addition to the EndiannessFlag.

#### 9.4.5.12 InfoTimestamp Submessage

Sub clause <u>8.3.8.11</u> in the PIM defines the logical contents of the **InfoTimestamp** Submessage. The PSM **Deleted:** 8.3.8.118.3.7.11 **Deleted:** 8.3.8.118.3.7.11

0.	2	8	6	
+-	+-	+-+-+-+-+-++-++-++-++-+++++++++++++++++	-+	-+-+-+
	-	X   X   X   X   X   X   I   E		1
+-		++	++	+
L				I
+	Timestamp	timestamp	[ only if	I==0 ] +
I				
+-		++	++	+

Deleted: 2.3

DDSI-RTPS version 2.5,

17þ /

## 9.4.5.12.1 Flags in the Submessage Header In addition to the EndiannessFlag, The InfoTimestamp Submessage introduces the InvalidateFlag (8.3.6.2). The PSM maps the InvalidateFlag flag into the 2nd least-significant bit (LSB) of the flags. The InvalidateFlag is represented with the literal 'I'. I=0 means the InfoTimestamp also includes a timestamp. I=1 means subsequent Submessages should not be considered to have a valid timestamp. The value of the InvalidateFlag can be obtained from the expression: I = SubmessageHeader.flags & 0x02 9.4.5.13 Pad Submessage Sub clause 8.3.8.13, in the PIM defines the logical contents of the Pad Submessage. The PSM maps the Pad Deleted: 8.3.8.138.3.7.13 Submessage into the following wire representation: PAD |X|X|X|X|X|X|X|E| octetsToNextHeader 1 9.4.5.13.1 Flags in the Submessage Header This Submessage has no flags in addition to the EndiannessFlag. 9.4.5.14 NackFrag Submessage Sub clause 8.3.8.12, in the PIM defines the logical contents of the NackFrag Submessage. The PSM maps the Deleted: 8.3.8.128.3.7.12 NackFrag Submessage into the following wire representation: | NACK FRAG |X|X|X|X|X|X|E| octetsToNextHeader ----+-----EntityId readerId EntityId writerId \_\_\_\_\_+ SequenceNumber writerSN \_\_\_\_\_ FragmentNumberSet fragmentNumberState Count count 9.4.5.14.1 Flags in the Submessage Header This Submessage has no flags in addition to the EndiannessFlag. 9.4.5.15 InfoReplyIp4 Submessage (PSM specific) The InfoReplyIp4 Submessage is an additional Submessage introduced by the UDP PSM. Its use and interpretation are identical to those of an **InfoReply** Submessage containing a single unicast and possibly a single multicast locator, both of kind LOCATOR\_KIND\_UDPv4. It is provided for efficiency reasons and can be used instead of the **InfoReply** Submessage to provide a more compact representation. The PSM maps the **InfoReplyIp4** Submessage into the following wire representation: Deleted: 2.3 180 DDSI-RTPS version 2.5

+-+-+-+-+-+-   INFO_REPLY	8	+-+-+-+-+-+-+ <theader th=""  <=""><th></th></theader>	
 + Locat 	corUDPv4 unicastLocator	+	
 + Locat 	corUDPv4 multicastLocator [ onl;	/ if M==1 ] +	
	he Submessage Header		
maps the MulticastFla	<i>liannessFlag</i> , The <b>InfoReplyIp4</b> Submessage ag flag into the 2nd least-significant bit (LSB) of <u>– Editorial corrections]</u>	<u> </u>	и
The MulticastFlag is multicastLocator.	represented with the literal 'M'. M=1 means the 1	infoReplyIp4 also includes a	Deleted: R
	<i>icastFlag</i> can be obtained from the expression:		
9.5 Mappi	ng to UDP/IP Transport Messa	ges	
When RTPS is used o	over UDP/IP, a Message is the contents (payload	) of exactly one UDP/IP Datagram.	
9.6 Mappi	ng of the RTPS Protocol		
9.6.1 Parame	terld definitions in the HeaderExte	nsion	
	- Inclusion of Message Size & CRC as		
	otocol does not specify any ParameterId that may		
implementations enco	e for parameters in the <b>HeaderExtension</b> sha puntering an unrecognized ParameterId within the reject the entire RTPS <b>Message</b> , as specified in	HeaderExtension shall either skip	
-	Locators		
9.6.2.1 Discover	y traffic		
	e traffic generated by the Participant and Endpoir (SPDP and SEDP), discovery traffic is the traffic o		
	<i>udpoints</i> are configured using well-known ports (s he port number expressions listed in Table 9.15.	ee 8.5.3.4). The UDP PSM maps these	Deleted: Table 9.11Table 9.9
Table 9. <u>15</u> - Ports use	ed by built-in Endpoints	Deleted: 119	
Discovery traffic type	SPDP well-known port	Default port number expression	
Multicast	SPDP_WELL_KNOWN_MULTICAST_PORT	PB + DG * domainId + d0	
			Deleted: 2.3

Unicast	SPDP_WELL_KNOWN_UNICAST_PORT	PB + DG * domainId + d1 + PG *
		participantId

where

```
domainId = DDS Domain identifier
participantId = Participant identifier
```

PB, DG, d0, d1 = tunable parameters (defined below)

The *domainId* and *participantId* identifiers are used to avoid port conflicts among *Participants* on the same node. Each *Participant* on the same node and in the same domain must use a unique *participantId*. In the case of multicast, all *Participants* in the same domain share the same port number, so the *participantId* identifier is not used in the port number expression.

To simplify the configuration of the SPDP, *participantId* values ideally start at 0 and are incremented for each additional *Participant* on the same node and in the same domain. That way, for a given domain, *Participants* can announce their presence to up to N remote *Participants* on a given node, by announcing to port numbers on that node corresponding to *participantId* 0 through N-1.

The default ports used by the SEDP built-in *Endpoints* match those used by the SPDP. If a node chooses not to use the default ports for the SEDP, it can include the new port numbers as part of the information exchanged during the SPDP.

#### 9.6.2.2 User traffic

User traffic is the traffic exchanged between user-defined Endpoints (i.e., non-built-in *Endpoints*). As such, it pertains to all the traffic that is not related to discovery. By default, user-defined *Endpoints* use the port number expressions listed in <u>Table 9.16</u>,

Table 9.16 - Ports used by user-defined Endpoints

User traffic type	Default port number expression
Multicast	PB + DG * domainId + d2
Unicast	PB + DG * domainId + d3 + PG * participantId

User-defined Endpoints may choose to not use the default ports. In that case, remote Endpoints obtain the port number as part of the information exchanged during the Simple Endpoint Discovery Protocol.

## 9.6.2.3 Default Port Numbers

[DDSIRTP25-17 – Editorial corrections]

The port number expressions use the following parameters:

- DG = DomainId Gain
- PG = ParticipantId Gain PB = Port Base number
- d0, d1, d2, d3 = additional offsets

Implementations must expose these parameters so they can be customized by the user.

In order to enable out-of-the-box interoperability, the following default values must be used:

PB = 7400DG = 250PG = 2d0 = 0d1 = 10d2 = 1d3 = 11

Deleted: 2.3

Deleted: Table 9.12Table 9.10

**Deleted:** 1210

Deleted: s

182

Given UDP port numbers are limited to 64K, the above defaults enable the use of about 230 domains with up to 120 Participants per node per domain.

## 9.6.2.4 Default Settings for the Simple Participant Discovery Protocol

When using the SPDP, each Participant sends announcements to a pre-configured list of locators. What ports to use when configuring these locators is discussed above. This sub clause describes any remaining settings that are required to enable plug-and-play interoperability.

#### 9.6.2.4.1 Default multicast address

In order to enable plug-and-play interoperability, the default pre-configured list of locators must include the following multicast locator (assuming UDPv4):

```
DefaultMulticastLocator = {LOCATOR KIND UDPv4, "239.255.0.1", PB + DG *
domainId + d0}
```

#### All Participants must announce and listen on this multicast address.

```
SPDPbuiltinParticipantWriter.readerLocators CONTAINS DefaultMulticastLocator
SPDPbuiltinParticipantReader.multicastLocatorList CONTAINS
DefaultMulticastLocator
```

#### 9.6.2.4.2 Default announcement rate

The default rate by which SPDP periodic announcements are sent equals 30 seconds. SPDPbuiltinParticipantWriter.resendPeriod = {30, 0};

#### 9.6.3 Data representation for the built-in Endpoints

#### 9.6.3.1 Data Representation for the ParticipantMessageData Built-in Endpoints

The Behavior module within the PIM (8.4) defines the DataType ParticipantMessageData. This type is the logical content of the BuiltinParticipantMessageWriter and BuiltinParticipantMessageReader built-in Endpoints.

The PSM maps the ParticipantMessageData type into the following IDL:

```
typedef octet OctetArray4[4];
typedef sequence<octet> OctetSeq;
struct ParticipantMessageData {
   GuidPrefix_t
OctetArray4
                      participantGuidPrefix;
                      kind;
   OctetSeq
                     data;
};
```

The following values for the kind field are reserved by RTPS:

#define PARTICIPANT\_MESSAGE\_DATA\_KIND\_UNKNOWN {0x00, 0x00, 0x00, 0x00} #define PARTICIPANT\_MESSAGE\_DATA\_KIND\_AUTOMATIC\_LIVELINESS\_UPDATE {0x00, 0x00, 0x00, 0x #define PARTICIPANT\_MESSAGE\_DATA\_KIND\_MANUAL\_LIVELINESS\_UPDATE {0x00, 0x00, 0x00, 0x02} 0x01} RTPS also reserves for future use all values of the kind field where the most significant bit is not set. Therefore: kind.value[0] & 0x80 == 0 // reserved by RTPS
kind.value[0] & 0x80 == 1 // vendor specific kind Implementations can decide the upper length of the data field but must be able to support at least 128 bytes. Following the CDR encoding, the wire representation of the ParticipantMessageData structure is: 

```
GuidPrefix_t participantGuidPrefix
DDSI-RTPS version 2.5
```

Deleted: 2.3

 +	octet[4]	kind
	unsigned long	data.length
 ~ 	octet[]	data.value ~

## 9.6.3.2 Simple Discovery Protocol built-in Endpoints

The Discovery Module within the PIM (8.5) defines the DataTypes *SPDPdiscoveredParticipantData*, *DiscoveredWriterData*, *DiscoveredReaderData*, and *DiscoveredTopicData*. These types define the logical contents of the data sent between the RTPS built-in Endpoints.

The PSM maps these types into the following IDL:

```
struct SPDPdiscoveredParticipantData {
    DDS::ParticipantBuiltinTopicData ddsParticipantData;
    ParticipantProxy participantProxy;
    Duration_t leaseDuration;
};
struct DiscoveredWriterData {
    DDS::PublicationBuiltinTopicData ddsPublicationData;
    WriterProxy mWriterProxy;
};
struct DiscoveredReaderData {
    DDS::SubscriptionBuiltinTopicData ddsSubscriptionData;
    ReaderProxy mReaderProxy;
   ContentFilterProperty_t contentFilter;
};
struct DiscoveredTopicData {
    DDS::TopicBuiltinTopicData ddsTopicData;
};
```

where each DDS built-in topic data type is defined by the DDS specification.

The discovery data is sent using standard **Data** Submessages. In order to allow for QoS extensibility while preserving interoperability between versions of the protocol, the wire-representation of the *SerializedData* within the **Data** Submessage uses the format of a **ParameterList** SubmessageElement. That is, the *SerializedData* contains each QoS and other information within a separate parameter identified by a ParameterId. Within each parameter, the parameter value is represented using CDR.

For example, in order to add a vendor-specific Endpoint Discovery Protocol (EDP) in the *SPDPdiscoveredParticipantData*, a vendor could define a vendor-specific parameterId and use it to add a new parameter to the **ParameterList** contained in *SPDPdiscoveredParticipantData*. The presence of this parameterId would denote support for the corresponding EDP. As this is a vendor-specific parameterId, other vendors' implementations would simply ignore the parameter and the information it contains. The parameter itself would contain any additional data required by the vendor-specific EDP represented using CDR.

Deleted: 2.3

184

For optimization, implementations of contains information that is redundant		e	s a
result of this optimization an implem 9.17.	entation shall omit the serialization	of the parameters listed in <u>Table</u>	Deleted: Table 9.13 Table 9.11
The key-only messages for the built-in containing the <i>SPDPdiscoveredPartic</i> <b>ParameterList</b> shall be the PID_ one of <i>SEDPdiscoveredPublicationD</i> with KeyFlag=1, the only parameterle PID_ENDPOINT_GUID.	cipantData with KeyFlag=1, the onl PARTICIPANT_GUID. In the case Data, SEDPdiscoveredSubscriptionL	y parameterId present within the of a DATA submessage containing <i>Data</i> , or <i>SEDP discovered TopicData</i>	
Table 9.17, - Omitted Builtin Endpoir	nt Parameters		Deleted: 1311
BuiltInEndpoint	Parameter that shall be omitted	Parameter where the information on the omitted parameter can be found	
SPDPdiscoveredParticipantData	ParticipantProxy::guidPrefix	ParticipantBuiltinTopicData::key	
DiscoveredReaderData	ReaderProxy::remoteReaderGuid	SubscriptionBuiltinTopicData::key	у
DiscoveredWriterData	WriterProxy::remoteWriterGuid	PublicationBuiltinTopicData::key	
"SubscriptionBuiltinTopicData::key".           9.6.3.2.1         ParameterID values			Moved up [1]: <#>ParameterId space¶ As described in 9.4.2.11, the ParameterId space is 16 bits wide. In order to accomodate vendor specific options and future extensions to the protocol, the ParameterId space is partitioned into multiple subspaces. The ParameterId subspaces are listed in Table 9.12.¶ Table 9.12 - ParameterId subspaces¶ Bit
[DDSIRTP25-12 - Inclusion o	f Massaga Siza & CDC as no	art of DDSI/DTDS Mossagos	Deleted: <#>Bit [14]
			Deleted: ParameterId & 8000 (MSB) [15]
[DDSIRTP25-12 - Inclusion o	-		<b>Deleted:</b> 1 [16]
Table 9.18, summarizes the lis Entities. [DDSIRTP25-3 - Inc			Deleted: Table 9.14
Table 9.19 lists the Entities to which o		ault value. Unrecognized	Deleted: Table 9.15
parameterIDs shall be treated as speci	-		Deleted: Table .Table .Table .Table .Table .Table 9.6
IDDSIRTP25-3 - Incomplete s IDDSIRTP25-12 - Inclusion o	÷		
Table 9. <u>18</u> - Parameterld Values			Deleted: 14
Name	ID	Туре	
PID_PAD	0x0000	N/A	
PID_SENTINEL	0x0001	N/A	
PID_USER_DATA	0x002c	UserDataQosPolicy	-
L	1	1	Deleted: 2.3
DDSI-RTPS version 2.5,		18	185

PID_TOPIC_NAME	0x0005	string<256>
PID_TYPE_NAME	0x0007	string<256>
PID_GROUP_DATA	0x002d	GroupDataQosPolicy
PID_TOPIC_DATA	0x002e	TopicDataQosPolicy
PID_DURABILITY	0x001d	DurabilityQosPolicy
PID_DURABILITY_SERVICE	0x001e	DurabilityServiceQosPolicy
PID_DEADLINE	0x0023	DeadlineQosPolicy
PID_LATENCY_BUDGET	0x0027	LatencyBudgetQosPolicy
PID_LIVELINESS	0x001b	LivelinessQosPolicy
PID_RELIABILITY	0x001a	ReliabilityQosPolicy <sup>3</sup>
PID_LIFESPAN	0x002b	LifespanQosPolicy
PID_DESTINATION_ORDER	0x0025	DestinationOrderQosPolicy
PID_HISTORY	0x0040	HistoryQosPolicy
PID_RESOURCE_LIMITS	0x0041	<b>ResourceLimitsQosPolicy</b>
PID_OWNERSHIP	0x001f	<b>OwnershipQosPolicy</b>
PID_OWNERSHIP_STRENGTH	0x0006	OwnershipStrengthQosPolicy
PID_PRESENTATION	0x0021	PresentationQosPolicy
PID_PARTITION	0x0029	PartitionQosPolicy
PID_TIME_BASED_FILTER	0x0004	TimeBasedFilterQosPolicy
PID_TRANSPORT_PRIORITY	0x0049	TransportPriorityQoSPolicy
PID <u>&lt;</u>	0x000f	DomainId_t
PID_DOMAIN_TAG	0x4014	string<256>
PID_PROTOCOL_VERSION	0x0015	ProtocolVersion_t
PID_VENDORID	0x0016	VendorId_t
PID_UNICAST_LOCATOR	0x002f	Locator_t
PID_MULTICAST_LOCATOR	0x0030	Locator_t
PID_DEFAULT_UNICAST_LOCATOR	0x0031	Locator_t
PID_DEFAULT_MULTICAST_LOCATOR	0x0048	Locator_t
PID_METATRAFFIC_UNICAST_LOCATOR	0x0032	Locator_t
PID_METATRAFFIC_MULTICAST_LOCATOR	0x0033	Locator_t
PID_EXPECTS_INLINE_QOS	0x0043	boolean
PID_PARTICIPANT_MANUAL_LIVELINESS_COUNT	0x0034	Count_t
PID_PARTICIPANT_LEASE_DURATION	0x0002	Duration_t
PID_CONTENT_FILTER_PROPERTY	0x0035	ContentFilterProperty_t
PID_PARTICIPANT_GUID	0x0050	GUID_t

Deleted: DOMAIN\_ID

<sup>3</sup> The encoding of DDS::ReliabilityQoSPolicy::kind is defined by RTPS::ReliabilityKind\_t (9.3.2)

Deleted: 2.3

186

I

PID_GROUP_GUID	0x0052	GUID_t
PID GROUP ENTITY ID	<u>0x0053</u>	<u>EntityId t</u>
PID_BUILTIN_ENDPOINT_SET	0x0058	BuiltinEndpointSet_t
PID_BUILTIN_ENDPOINT_QOS	0x0077	BuiltinEndpointQos_t
PID_PROPERTY_LIST	0x0059	sequence <property_t></property_t>
PID_TYPE_MAX_SIZE_SERIALIZED	0x0060	long
PID_ENTITY_NAME	0x0062	EntityName_t
PID_ENDPOINT_GUID	0x005a	GUID_t

## [DDSIRTP25-3 - Incomplete specification of how a Publisher and ... identified]

Table 9.19 - ParameterId mapping and default values

Name	Used For Fields	Default
PID_PAD	-	N/A
PID_SENTINEL	-	N/A
PID_USER_DATA	ParticipantBuiltinTopicData:user_data PublicationBuiltinTopicData::user_data SubscriptionBuiltinTopicData::user_data	See DDS Specification.
PID_TOPIC_NAME	TopicBuiltinTopicData::name PublicationBuiltinTopicData::topic_name SubscriptionBuiltinTopicData::topic_name	N/A
PID_TYPE_NAME	TopicBuiltinTopicData::type_name PublicationBuiltinTopicData::type_name SubscriptionBuiltinTopicData::type_name	N/A
PID_GROUP_DATA	PublicationBuiltinTopicData::group_data SubscriptionBuiltinTopicData::group_data	See DDS Specification.
PID_TOPIC_DATA	TopicBuiltinTopicData::topic_data PublicationBuiltinTopicData::topic_data SubscriptionBuiltinTopicData::topic_data	See DDS Specification.
PID_DURABILITY	TopicBuiltinTopicData::durability PublicationBuiltinTopicData::durability SubscriptionBuiltinTopicData::durability	See DDS Specification.
PID_DURABILITY_SERVICE	TopicBuiltinTopicData::durability_service PublicationBuiltinTopicData::durability_service	See DDS Specification.
PID_DEADLINE	TopicBuiltinTopicData::deadline PublicationBuiltinTopicData::deadline SubscriptionBuiltinTopicData::deadline	See DDS Specification.
PID_LATENCY_BUDGET	TopicBuiltinTopicData::latency_budget PublicationBuiltinTopicData::latency_budget SubscriptionBuiltinTopicData::latency_budget	See DDS Specification.
PID_LIVELINESS	TopicBuiltinTopicData::liveliness PublicationBuiltinTopicData::liveliness SubscriptionBuiltinTopicData::liveliness	See DDS Specification.

Deleted: 2.3

DDSI-RTPS version 2.5

187

Deleted: 15

PID_RELIABILITY	TopicBuiltinTopicData::reliability PublicationBuiltinTopicData::reliability SubscriptionBuiltinTopicData::reliability	See DDS Specification.
PID_LIFESPAN	TopicBuiltinTopicData::lifespan PublicationBuiltinTopicData::lifespan	See DDS Specification.
PID_DESTINATION_ORDER	TopicBuiltinTopicData::destination_order PublicationBuiltinTopicData::destination_order SubscriptionBuiltinTopicData::destination_order	See DDS Specification.
PID_HISTORY	TopicBuiltinTopicData::history	See DDS Specification.
PID_RESOURCE_LIMITS	TopicBuiltinTopicData::resource_limits	See DDS Specification.
PID_OWNERSHIP	TopicBuiltinTopicData::ownership PublicationBuiltinTopicData::ownership SubscriptionBuiltinTopicData::ownership	See DDS Specification.
PID_OWNERSHIP_STRENGTH	PublicationBuiltinTopicData::ownership_strength	See DDS Specification.
PID_PRESENTATION	PublicationBuiltinTopicData::presentation SubscriptionBuiltinTopicData::presentation	See DDS Specification.
PID_PARTITION	PublicationBuiltinTopicData::partition SubscriptionBuiltinTopicData::partition	See DDS Specification.
PID_TIME_BASED_FILTER	SubscriptionBuiltinTopicData::time_based_filter	See DDS Specification.
PID_DOMAIN_ID	ParticipantProxy::domainId	The domainId of the local participant receiving the SPDPdiscoveredPartic cipantData
PID_DOMAIN_TAG	ParticipantProxy::domainTag	"" (empty, zero- length string)
PID_PROTOCOL_VERSION	ParticipantProxy::protocolVersion	N/A
PID_VENDORID	ParticipantProxy::vendorId	N/A
PID_UNICAST_LOCATOR	ReaderProxy::unicastLocatorList WriterProxy::unicastLocatorList	N/A
PID_MULTICAST_LOCATOR	ReaderProxy::multicastLocatorList WriterProxy::multicastLocatorList	N/A
PID_DEFAULT_ UNICAST_LOCATOR	ParticipantProxy::defaultUnicastLocatorList	N/A
PID_DEFAULT_ MULTICAST_LOCATOR	ParticipantProxy::defaultMulticastLocatorList	N/A
PID_METATRAFFIC_ UNICAST_LOCATOR	ParticipantProxy::metatrafficUnicastLocatorList	N/A
PID_METATRAFFIC_ MULTICAST_LOCATOR	ParticipantProxy::metatrafficMulticastLocatorList	N/A
PID_EXPECTS_INLINE_QOS	ParticipantProxy::expectsInlineQos	FALSE
PID_PARTICIPANT_MANUAL_ LIVELINESS_COUNT	ParticipantProxy::manualLivelinessCount	N/A

Deleted: 2.3

188

I

PID_BUILTIN_ENDPOINT_SET	ParticipantProxy::availableBuiltinEndpoints		
PID_BUILTIN_ENDPOINT_QOS	ParticipantProxy::builtinEndpointQos	N/A	
PID_PARTICIPANT_LEASE_ DURATION	SPDPdiscoveredParticipantData::leaseDuration	{100, 0}	
PID_PARTICIPANT_GUID	ParticipantBuiltinTopicData::key PublicationBuiltinTopicData::participant_key SubscriptionBuiltinTopicData::participant_key	N/A	
PID_GROUP_GUID	WriterProxy::remoteGroupGuid ReaderProxy::remoteGroupGuid	GUID UNKNOWN	<b>Deleted:</b> <i>Reserved for future use by the protocol</i>
PID_GROUP_ENTITY_ID	WriterProxy::remoteGroupGuid.entityId	ENTITYID_UNKNO	Deleted: EntityId
	ReaderProxy::remoteGroupGuid.entityId	WN	· · · · · · · · · · · · · · · · · · ·
PID_ENDPOINT_GUID	TopicBuiltinTopicData::key SubscriptionBuiltinTopicData::key	N/A	- Deleted: EntityId
	PublicationBuiltinTopicData::key		
PID_CONTENT_FILTER_ PROPERTY	DiscoveredReaderData::contentFilter	N/A	
PID_DATA_MAX_SIZE_ SERIALIZED	WriterProxy::dataMaxSizeSerialized	N/A	

## 9.6.4 ParameterId Definitions used to Represent In-line QoS

DDSI-RTPS version 2.5

The Messages module within the PIM (8.3) provides the means for the Data (8.3.8.2) and DataFrag (8.3.8.3) Submessages to include QoS policies in-line with the Submessage. The QoS policies are contained using a ParameterList. Deleted: 8.3.8.38.37.3

## [DDSIRTP25-12 - Inclusion of Message Size & CRC as part of DDSI/RTPS Messages]

Sub clause 8.7.2.1 defines the complete set of parameters that can appear within the inlineQos SubmessageElement. The corresponding set of parameterIds is listed in Table 9.20, Unrecognized parameterID Deleted: Table 9.16 shall be treated as specified in Table 9.6, Deleted: Table .Table .Table .Table .Table .Table 9.6 Table 9.20, - Inline QoS parameters Deleted: 16 ID Name IDL description of the contents PID\_PAD N/A PID\_SENTINEL N/A PID\_TOPIC\_NAME string<256> PID DURABILITY **DurabilityQosPolicy** See [DDSIRTP25-12 Formatted: Table Paragraph PID\_PRESENTATION PresentationQosPolicy Inclusion of Formatted: Body Text Char, Font: Italic Message Size & PID\_DEADLINE **DeadlineQosPolicy** CRC as part of PID\_LATENCY\_BUDGET LatencyBudgetQosPolicy DDSI/RTPS PID\_OWNERSHIP **OwnershipQosPolicy** Messages] Table 9.18 Deleted: Table 9.14Table 9.14 PID\_OWNERSHIP\_STRENGTH **OwnershipStrengthQosPolicy** PID\_LIVELINESS LivelinessQosPolicy PID\_PARTITION **PartitionQosPolicy** Deleted: 2.3

PID_RELIABILITY		<b>ReliabilityQosPolicy</b>
PID_TRANSPORT_PRIORITY		TransportPriorityQoSPolicy
PID_LIFESPAN		LifespanQosPolicy
PID_DESTINATION_ORDER		<b>DestinationOrderQosPolicy</b>
PID_CONTENT_FILTER_INFO	0x0055	ContentFilterInfo_t
PID_COHERENT_SET	0x0056	SequenceNumber_t
PID_DIRECTED_WRITE	0x0057	GUID_t <sup>4</sup>
PID_ORIGINAL_WRITER_INFO	0x0061	OriginalWriterInfo_t
PID_GROUP_COHERENT_SET	0x0063	SequenceNumber_t
PID_GROUP_SEQ_NUM	0x0064	SequenceNumber_t
PID_WRITER_GROUP_INFO	0x0065	WriterGroupInfo_t
PID_SECURE_WRITER_GROUP_INFO	0x0066	WriterGroupInfo_t
PID_KEY_HASH	0x0070	KeyHash_t
PID_STATUS_INFO	0x0071	StatusInfo_t

The policies that can appear in-line include a subset of the DataWriter QoS policies (ParameterId defined in 9.6.3) and some additional QoS (for which a new ParameterId is defined).

The following sub clauses describe these additional QoS in more detail.

9.6.4.1 Content filter info (PID\_CONTENT\_FILTER\_INFO)

Following the CDR encoding, the wire representation of the *ContentFilterInfo\_t* (see 9.3.2) in-line QoS is:

	8	.16	2
+-+-+-+-+	unsigned long	-+-+-+-+-+-+-+-+-+-+-+-+-+-+-+-+-+-+-+	
+	long	bitmap_1	
 +	long	bitmap_numBitmaps	
 +	unsigned long	numSignatures   -++	
 +		 +	
 +	FilterSignature_t	signature_1   +	
 +		 +	
 +	+	-++	
 ~		~	
 +	+	-++	
 +		 +	

<sup>4</sup> RTPS protocol versions prior to 2.4 defined this as a sequence<GUID\_t>. However, some vendors were sending a GUID\_t instead. Therefore, when interacting with protocol versions earlier than 2.4 this parameter should be ignored unless the receiver knows the format used by the vendor that sent the InlineQos.

Deleted: 2.3

190

L

I

DDSI-RTPS version 2.5,

Deleted: 9.6.39.6.2

	Tiltan Cimatum ta simatum ann Cimatums	
	FilterSignature_t signature_numSignatures	
+		+
		1
+		+
		1
+	+++++++	+

The *filterResult* member is encoded as a bitmap. Bit 0 (MSB) corresponds to the first filter signature, bit 1 to the second filter signature, and so on. The content filter info in-line QoS is invalid unless

numBitmaps == ([numSignatures/32] + (numSignatures%32 ? 1 : 0))

The bitmap is interpreted as follows:

Table 9.21,- Interpretation of filterResult member in content filter info in-line QoS

bit value	Interpretation
0	Sample was filtered by the corresponding filter and did not pass.
1	Sample was filtered by the corresponding filter and passed.

A filter's signature is calculated as the 128-bit MD5 checksum of all strings in the filter's *ContentFilterProperty\_t*. More precisely, all strings are combined into the following character array:

[ contentFilteredTopicName relatedTopicName filterClassName filterExpression expressionParameters[0] expressionParameters[1] ... expressionParameters[numParams - 1] ]

where each individual string includes its NULL termination character. The filter signature is calculated by taking the MD5 checksum of the above character sequence.

## 9.6.4.2 Coherent set (PID\_COHERENT\_SET)

The coherent set in-line QoS parameter uses the CDR encoding for SequenceNumber\_t.

As defined in 8.7.5, all **Data** and **DataFrag** Submessages that belong to the same coherent set must contain the coherent set in-line QoS parameter with value equal to the sequence number of the first sample in the set.

For example, assume a coherent set contains sample updates with sequence numbers 3, 4, 5 and 6 from a given *Writer*. Samples in this coherent set are identified by including the coherent set in-line QoS parameter with value 3. Some example **Data** submessages that the *Writer* can use to denote the end of this coherent set are listed in Table 9.22.

Data Submessage Elements (subset)	Example 1 (new coherent set)	Example 2 (no coherent set)	Example 3 (no coherent set)
DataFlag	1	0	0
InlineQosFlag	1	1	0
writerSN	7	7	7
InlineQos (PID_COHERENT_SET)	7	SEQUENCENUMBER_ UNKNOWN	N/A
SerializedData	Valid data	N/A	N/A

Deleted: 18

Deleted: Table 9.18

Deleted: 17

Deleted: 2.3

DDSI-RTPS version 2.5

191 /

## 9.6.4.3 Group Coherent Set (PID\_GROUP\_COHERENT\_SET)

The group coherent set in-line QoS parameter uses the CDR encoding for SequenceNumber\_t.

As defined in 8.7.6, all **Data** submessages and the first **DataFrag** submessage belonging to a sample must contain the group coherent set in-line QoS parameter with value equal to the group sequence number of the first sample in the set.

For example, assume a group coherent set contains samples with group sequence numbers 11, 12, and 13 from two *Writers*. Samples in the coherent set are identified by including coherent set in-line QoS parameters and group coherent set in-line QoS parameters, among others. Example **Data** Submessages are listed in <u>Table 9.23</u>,

Table 9.23 - Example Data Submessages in a GROUP coherent set

Data Submessage Elements (subset)	Data Submessage 1 (Writer 1)	Data Submessage 2 (Writer 2)	Data Submessage 3 (Writer 1)	End Coherent Set Sample (Writer 1)	End Coherent Set Sample (Writer 2)
DataFlag	1	1	1	0	0
InlineQosFlag	1	1	1	1	1
writerSN	4	8	5	6	9
InlineQos (PID_GROUP_SEQ_N UM)	11	12	13	14	14
InlineQos (PID_COHERENT_ SET)	4	8	4	4	8
InlineQos (PID_GROUP_COH ERENT_SET)	11	11	11	11	11
InlineQos (PID_GROUP_WRI TER_INFO_SET)	N/A	N/A	N/A	MD5([Writer1 Id, Writer2Id])	MD5([Writer1 Id, Writer2Id])
SerializedData	Valid data	Valid data	Valid data	N/A	N/A

Deleted: Table 9.19

Deleted: 19

#### 9.6.4.4 Group Sequence Number (PID\_GROUP\_SEQ\_NUM)

The group sequence number in-line QoS parameter uses the CDR encoding for SequenceNumber\_t.

As defined in 8.7.5, all **Data** submessages and the first **DataFrag** submessage sent by **DataWriters** belonging to a **Publisher** with Presentation access scope **GROUP** must contain the group sequence number in-line QoS parameter with value equal to the group sequence number.

## 9.6.4.5 Publisher Writer Info (PID\_WRITER\_GROUP\_INFO)

The publisher writer info in-line QoS parameter uses the CDR encoding for *WriterGroupInfo\_t*. See clause 8.7.5.

As defined in 8.7.5, for *DataWriters* belonging to a *Publisher* with Presentation *access scope GROUP*, the **Data** submessages and the first **DataFrag** submessage of each sample shall contain the publisher writer info in-line QoS parameter.

Deleted: 2.3

192

The *End Coherent Set* **Data** submessage (see clause 8.7.6) for those *DataWriters* shall also contain the publisher writer info in-line QoS parameter.

## 9.6.4.6 Secure Publisher Writer Info (PID\_SECURE\_WRITER\_GROUP\_INFO)

The secure publisher writer info in-line QoS parameter uses the CDR encoding for *WriterGroupInfo\_t*. See clause 8.7.5.

The secure publisher writer info in-line QoS is reserved for DDS Security. In the cases when it is used it shall be added anywhere that the *PID\_WRITER\_GROUP\_INFO* in-line QoS is required.

## 9.6.4.7 Original Writer Info (PID\_ORIGINAL\_WRITER\_INFO)

Following the CDR encoding, the wire representation of the *OriginalWriterInfo\_t* (see 9.3.2) in-line QoS shall be:

OriginalWriterI	nfo_t:	
02	.8	
+-+-+-+-+-+-+-+	-+	-+-+-+
		1
+		+
		1
+	GUID t originalWriterGUID	+
	_	1
+		+
		1
+	-+++++++	+
		1
+	SequenceNumber originalWriterSN	+
		1
+	-+++++++	+

The original writer info parameter may appear in the Data or in the DataFrag submessages.

## 9.6.4.8 KeyHash (PID\_KEY\_HASH)

The key hash inline parameter contains the CDR encoding of the  $KeyHash_t$ . The  $KeyHash_t$  is defined as a 16-Byte octet array (see 9.3.2) therefore the key hash inline parameter just copies those 16 Bytes.

## [DDSIRTP25-28 - Apply modifications to Clause 9.6.3.8, "KeyHash (PID KEY ...]

Given an Aggregated type "Foo" and an object "FooObject" of type "Foo", the *KeyHash\_t* computation for FooObject shall use the following algorithm:

Step 1. Define a new type "FooKeyHolder" as follows:

- Start with FooKeyHolder being defined the same way as the original Foo type, except that the FooKeyHolder shall have extensibility kind 'FINAL' (see DDS-XTYPES 1.3 clause 7.2.3).
- If there are any key members, then remove the non-key members from FooKeyHolder. Otherwise, do not remove any members.
- Reorder the members in ascending order of their memberId values.

Step 2. Define a new object "FooKeyHolderObject" of type FooKeyHolder. Initialize the values of FooKeyHolderObject from the FooObject, by setting the members present in FooKeyHolderObject to the same values as the corresponding members in FooObject.

Step 3. Apply steps 1 and 2 recursively to the members of FOOKeyHolder if they are themselves Aggregated types (i.e., structure or union types).

Deleted: 2.3

DDSI-RTPS version 2.5

Step 4. Compute the PLAIN\_CDR2 Big Endian Serialization (see DDS-XTYPES 1.3 clause 7.4.2) of FOoKeyHolderObject. The serialization shall be performed on a buffer that is initially aligned to the maximum alignment in PLAIN\_CDR2 (i.e., 4). Furthermore, any padding bytes added due to alignment rules shall be set to zero.

Step 5.1 If the FOOKEYHOLDEr has a maximum serialized size that is less than or equal to 16 bytes, then then the KeyHash of FOODbject shall be set to the result of Step 4, extended to 16 bytes. Padding bytes, if required to fill 16 bytes, shall be added at the end and set to zero.

Step 5.2 If the FOOKEYHOLDEr has a maximum serialized size that is greater than 16 bytes, then the *KeyHash t* of FOODbject shall be set to the MD5 Hash of the serialized bytes obtained from Step 4.

Note that according to the definition of the PLAIN\_CDR2 serialization (see DDS-XTYPES 1.3 clause 7.4.2), the serialized bytes obtained in step 4 do not include any encapsulation header, type header, or member headers and use a maximum alignment of 4.

Example 1: Assume the type "Foo" defined by the IDL shown below:

@final struct Foo { @key long id; long x; long y; };

## In this case FooKeyHolder is defined as:

@final
struct FooKeyHolder {
 @key long id;
};

And FooKeyHolderObject is an object of type FooKeyHolder with its id member set to 0x12345678.

#### The result of step 4 (PLAIN\_CDR2 big endian serialization) is the 4-byte stream containing the bytes { 0x12, 0x34, 0x56, 0x78 }

The maximum serialized size of FOOKEYHOLDEr is 4 bytes so step 5.1 applies. Therefore, the *KeyHash t* is the 16-octet array:

Note that the added bytes needed to fill the 16 byte KeyHash t array are set to zero.

Example 2: Assume the type "Foo" defined by the IDL shown below:

struct Foo {
 @key string<12> label;
 @key long long id;
 long x;
 long y;
};

Deleted: 2.3

194

In this case FooKeyHolder is defined as:
@final
struct FooKeyHolder {
<pre>@key string&lt;12&gt; label; @key long long id.</pre>
<pre>@key long long id; };</pre>
And FooKeyHolderObject is an object of type FooKeyHolder with its label member set to "BLUE"
and id set to 0x123456789abcdef0.
Image: Construct of step 4 (PLAIN_CDR2 big endian serialization) is the 20-byte stream containing the bytes:                {             0x00, 0x00, 0x00, 0x05, 0x45, 0x42, 0x4c, 0x55, 0x45, 0x00, 0x0
<u>0x12, 0x34, 0x56, 0x78,</u>
0x9a, 0xbc, 0xde, 0xf0 }
Note that the serialization of the id member is aligned to a 4-byte boundary (as specified in PLAIN_CDR2) and the padding bytes introduced ahead of the serialized id have been set to zero.
The maximum serialized size of FOOKEyHolder is 28 bytes: The serialization of the label member can take
up to 17 bytes (4-byte length, 12 bytes the string contains the maximum 12 characters, and one extra byte for the terminating NUL). Serializing the id member after a maximum length string would require 11 more bytes (3 bytes of padding to get to a 4-byte alignment plus 8 bytes for the long long).
Given the maximum serialized size of FOOKeyHolder, step 5.2 applies. Therefore, the KeyHash t is obtained
by computing an MD5 hash on the serialized stream from step 4, resulting in the 16-octet array:
<pre>{ 0xf9, 0x1a, 0x59, 0xe3, 0x2e, 0x45, 0x35, 0xd9,</pre>
0xa6, 0x9c, 0xd5, 0xd9,
<pre>0xf5, 0xb6, 0xe3, 0x6e }</pre>
Example 3: Assume the type "Foo" defined by the IDL shown below:
<u>@mutable</u>
<u>struct Nested {</u> @key long m long;
long u;
long w;
<u>};</u>
@mutable
struct Foo {
<pre>@id(40) @key string&lt;12&gt; label; @id(20) @key National and another and another and another and another another and another another</pre>
<pre>@id(30) @key Nested m_nested; @id(20) long x;</pre>
Qid(10) long y;
<u>);</u>
Assume Easthing at is an abject of two East where the label member has been at to "DI HE" the
Assume FooObject is an object of type Foo where the label member has been set to "BLUE", the m nested member has been set to m nested.m long = 0x12345678, m nested.u = 10 and
m nested member has been set to in nested, in 10hg $= 0x12545678$ , in nested, $u = 10$ and m nested, $w = 20$ . Finally, the x and y members have been set to 100 and 200, respectively.
The seed. w = 20.1 many, the x and y memoris have been set to 100 and 200, respectively.
In this case FOOKeyHolder is defined as:
<u>@final</u>
struct NestedKeyHolder {
<pre>@key long m long; };</pre>
DDSI-RTPS version 2.5

Deleted: 2.3

```
@final
struct FooKeyHolder {
    @key @id(30) NestedKeyHolder m nested;
    @key @id(40) string<12> label;
};
```

Note that the members of FooKeyHolder (and NestedKeyHolder) have been reordered by their memberId.

Step 2 sets the FOOKEyHolderObject object of type FOOKEyHolder to have its member label set to "BLUE" and m nested.m\_long = 0x12345678.

The result of step 4 (PLAIN\_CDR2 big endian serialization) is the 13-byte stream containing the bytes:

{	0x12,	0x34,	0x56,	0x78
	0x00,	0x00,	0x00,	0x05,
	0x42,	0x4c,	0x55,	0x45,
	0x00	}		

The maximum serialized size of FOOKEyHolder is 21 bytes: The serialization of the m\_nested member takes 4 bytes and the label member can take up to 17 bytes (4-byte length, 12 bytes the string contains the maximum 12 characters, and one extra byte for the terminating NUL).

Given the maximum serialized size of FOOKeyHolder, step 5.2 applies. Therefore, the *KeyHash t* is obtained by computing an MD5 hash on the serialized stream from step 4, resulting in the 16-octet array:

{ 0x37, 0x4b, 0x96, 0xe2, 0xe7, 0x27, 0x23, 0x7f, 0x01, 0x6c, 0xc4, 0xce, 0xbb, 0x6e, 0xb7, 0x1e }

9.6.4.9 StatusInfo t (PID STATUS INFO)

The status info parameter contains the CDR encoding of the *StatusInfo\_t*. The *StatusInfo\_t* is defined as a 4-Byte octet array (see 9.3.2) therefore the status info inline parameter just copies those 4 Bytes.

The status info parameter may appear in the Data or in the DataFrag submessages.

The StatusInfo\_t shall be interpreted as a 32-bit worth of flags with the layout shown below:

The flags represented with the literal 'X' are unused by this version of the protocol and should be set to zero by the writer and not interpreted by the reader so that they may be used in future versions of the protocol without breaking interoperability.

The flags in the status info provide information on the status of the data-object to which the submessage refers. Specifically, the status info is used to communicate changes to the LifecycleState of a data-object instance.

The current version of the protocol defines the *DisposedFlag*, the *UnregisteredFlag*, the *FilteredFlag*. [DDSIRTP25-17 – Editorial corrections]

The DisposedFlag is represented with the literal 'D.'

D=1 indicates that the DDS DataWriter has disposed the instance of the data-object whose Key appears in the submessage.

The UnregisteredFlag is represented with the literal 'U.'

follows using one of two algorithms depending on whether the Data type is such that the maximum size of the sequential CDR encapsulation of all the key fields is less than or equal to 128 bits (the size of the KeyHash t). If the maximum size of the sequential CDR representation of all the key fields is less than or equal to 128 bits, then the KeyHash t shall be computed as the CDR Big-Endian representation of all the Key fields in sequence. Any unfilled bits in the KeyHash\_t shall be set to zero. Otherwise the *KeyHash\_t* shall be computed as a 128-bit MD5 Digest (IETF RFC 1321) applied to the CDR Big-Endian representation of all the Key fields in sequence.¶ Note that the choice of the algorithm to use depends on the data-type, not on any particular data value. **Example 1**. Assume the following IDL-described type:¶ struct TypeWithShortKey {¶ long id;  $\rightarrow \rightarrow / \star$  assume defined as a key field  $\star /$   $\P$ string name<6>;  $\rightarrow$  /\* assume defined as a key field \*/ /\* other non-key fields \*/ Then we know that the maximum size for the CDR representation of the key fields is 15 Bytes (4 for the 'id' field, plus 4 for the length of the string 'name' plus at most 7 Bytes for the string (includes extra byte for terminating NUL). In this example the KeyHash t shall be computed as: [CDR(id), CDR(name), <zero fill to 16 bvtes> Where CDR(x) represents the big-endian CDR representation of that field. A concrete data value of this type such as {32, "hello", ...} would be represented as: 0x00 0x00 0x00 0x20 1 0x00 0x00 0x00 0x06 I ¶ 'h' 11 **۱**1 'e' I ¶  $\mathbf{'}_{\mathbf{0}'}$ 0x00 0x00 0x0 Note that for clarity use a notation where each byte can be represented either as a hexadecimal number (e.g., 0x20 or as a character (e.g., 'h'); Example 2: Assume the following IDL-described type: struct TypeWithShortKey {¶
 long id;→→/\* assume defined as a key field \*/ string name<8>;  $\rightarrow$  /\* assume defined as a key field \*/¶ /\* other non-key fields \*/ };¶ Then we know that the maximum size for the CDR representation of the key fields is 17 Bytes (4 for the 'id' field, plus 4 for the length of the string 'name' plus at most  $\boldsymbol{9}$ Bytes for the string (includes extra byte for terminating NUL). In this example the *KeyHash\_t* shall be computed as: MD5 ( [CDR(id), CDR (name)]) Deleted: e

Deleted: The KeyHash\_t is computed from the Data as

Deleted: 2.3

196

U=1 indicates that the DDS DataWriter has unregistered the instance of the data-object whose Key appears in the submessage.

The FilteredFlag is represented with the literal 'F.'

F=1 indicates that the DDS DataWriter has written as sample for the instance of the data-object whose Key appears in the submessage but the sample did not pass the content filter specified by the DDS DataReader.

If both DisposedFlag=0 and UnregisteredFlag=0, then the data-object whose Key appears in the Submessage has InstanceState ALIVE in the DDS DataWriter. In this case the value of the FilteredFlag indicates whether the sample that was written for that data-object instance passed the reader-specified filter: FilteredFlag=0 indicates the sample passed the filter and FilteredFlag=1 indicates it did not pass the filter.

Note that the protocol does not require that the DDS DataWriter propagates the "register" operation. Therefore, the DDS DataWriter can implement 'register' as a local operation. Since the DDS DataWriter register operation does not provide a data value propagating the register operation would be of limited use to the DataReader.

## 9.6.5 ParameterIds reserved for other DDS specifications

## [DDSIRTP25-25 - Revise list of Submessages EntityIDs and PIDs reserved for ...]

Other specifications may reserve ParameterIds. Error! Reference source not found, lists the ParameterIds Deleted: Table 9.21 reserved for use by other specifications and future revisions thereof.

Table 9.24 - ParameterIds Reserved by other Specifications

Specification	Reserved ParameterId
DDS-XTypes 1.1	<u>0x0069, 0x0072, 0x0073, 0x0074, 0x0075,</u>
(clauses 7.6.2.1.3, 7.6.2.2, 7.6.2.3.3, and Annex D)	<u>0x0076</u>
DDS-XTypes 1.2	
(clauses 7.6.2.1.3, 7.6.2.2.2, 7.6.2.4.2, 7.6.2.4.3, and Annex D)	Note that 0x0076 was deprecated in DDS- XTypes 1.2
DDS-XTypes 1.3	
(clauses 7.6.3.1.3, 7.6.3.2.2, 7.6.3.4.3, and Annex D)	
DDS-Security 1.1	Parameter IDs in the range 0x1000 to 0x1FFF
(clause 7.4.1.3)	Parameter IDs in the range 0x5000 to 0x5FFF
DDS-RPC 1.0	<u>0x0080, 0x0081, 0x0082, 0x0083</u>
(clauses 7.6.2.1.1, 7.6.2.1.2, and 7.6.2)	

#### 9.6.6 Parameterids Deprecated by the Protocol

The ParameterIds shown in Table 9.25, have been deprecated by the versions indicated in the table. These parameters should not be used by versions of the protocol equal or newer than the deprecated version unless they are used with the same meaning as in versions prior to the deprecated version. Implementations that wish to interoperate with earlier versions should send and process the parameters in Table 9.23,

#### [DDSIRTP25-3 - Incomplete specification of how a Publisher and ... identified]

Table 9.25 – Deprecated ParameterId Values				
Name	ID	Deprecated By Version		
PID_PERSISTENCE	0x0003	2.2		
PID_TYPE_CHECKSUM	0x0008	2.2		
PID_TYPE2_NAME	0x0009	2.2		
PID_TYPE2_CHECKSUM	0x000a	2.2		

Deleted:	2.	3

Deleted: Table 9.20

Deleted: Table 9.19

Deleted: 2120


DDSI-RTPS version 2.5

197

Deleted: 20

PID EXPECTS ACK	0x0010	2.2
PID MANAGER KEY	0x0010	2.2
PID SEND QUEUE SIZE	0x0013	2.2
PID_RELIABILITY_ENABLED	0x0014	2.2
PID_VARGAPPS_SEQUENCE_NUMBER_LAST	0x0017	2.2
PID_RECV_QUEUE_SIZE	0x0018	2.2
PID_RELIABILITY_OFFERED	0x0019	2.2
PID_MULTICAST_IPADDRESS	0x0011	2.4
PID_DEFAULT_UNICAST_IPADDRESS	0x000c	2.4
PID_DEFAULT_UNICAST_PORT	0x000e	2.4
PID_METATRAFFIC_UNICAST_IPADDRESS	0x0045	2.4
PID_METATRAFFIC_UNICAST_PORT	0x000d	2.4
PID_METATRAFFIC_MULTICAST_IPADDRESS	0x000b	2.4
PID_METATRAFFIC_MULTICAST_PORT	0x0046	2.4
PID_PARTICIPANT_BUILTIN_ENDPOINTS	0x0044	2.4
PID_PARTICIPANT_ENTITYID	0x0051	2.4
PID_GROUP_ENTITYID	0x0053	Deprecated only in version 2.4. Valid in versions 2.0 to 2.3, 2.5 beyond

Deleted: 2.4



I

This page intentionally left blank.

Deleted: 2.3

.....

# **10** Serialized Payload Representation

## 10.1 Introduction

The RTPS protocol transfers serialized application data in the SerializedPayload submessage element, see 9.4.2.12. The representation of the serialized application data is not part of the RTPS protocol. The RTPS protocol does not interpret the content of the SerializedPayload. It delivers them as an opaque set of bytes. It is the responsibility of the connectivity layer above the RTPS protocol to serialize and deserialize the application data objects into and from the SerializedPayload.

However, to detect configuration errors, the RTPS protocol provides a mechanism to ensure that the RTPS Writer and Reader have a common understanding of the format used to represent the data in the SerializedPayload. This is defined in Section 10.2.

In the case of DDS using RTPS the responsibility to serialize and descrialize the application data objects into and from the SerializedPayload rests with the DDS DataWriter and DataReader, respectively. In this situation, the content and format of the SerializedPayload is defined in sections 10.3 to 10.5.

## 10.2 SerializedPayloadHeader and Representation Identifier

All SerializedPayload shall start with the SerializedPayloadHeader defined below. The header provides information about the representation of the data that follows.

```
typedef octet RepresentationIdentifier[2];
typedef octet RepresentationOptions[2];
struct SerializedPayloadHeader {
    RepresentationIdentifier representation_identifier;
    RepresentationOptions representation_options;
};
```

The  ${\tt SerializedPayloadHeader}$  occupies the first four octets of the  ${\tt SerializedPayload}$  as shown below:

The RepresentationIdentifier is used to identify the data representation used. The RepresentationOptions shall be interpreted in the context of the RepresentationIdentifier, such that each RepresentationIdentifier may define the representation\_options that it requires.

For alignment purposes, the CDR stream is logically reset at the position that follows the representation\_options. Therefore, there should be no initial padding before the serialized data is added to the CDR stream<sup>5</sup>.

Deleted: 2.3

200

<sup>&</sup>lt;sup>5</sup> Versions of the RTPS specification previous to version 2.4 did not clearly state where the CDR stream was reset for alignment purposes. Therefore implementations may need to take into account the vendor and protocol version when interpreting the Serialized Data.

## 10.3 SerializedPayload for RTPS discovery built-in endpoints

The SerializedPayload for the data messages associated with built-in discovery endpoints shall use the RepresentationIdentifier values and formats defined in Table 10.1 below.

The current version of the protocol does not use the <code>representation\_options</code>: The sender shall set the <code>representation\_options</code> to zero. The receiver shall ignore the value of the <code>representation\_options</code>.

Table 10.1 - RepresentationIdentifier values for built-in endpoints

Representation Identifier	Value	Representation Format
PL_CDR_BE	{0x00, 0x02}	ParameterList (9.4.2.11). Both the parameter list and its parameters are encapsulated using OMG CDR Big Endian. See also [3] DDS-XTypes clause 7.4.1 (Extended CDR Representation, encoding version 1) and 7.4.1.2 (Parameterized CDR Representation).
PL_CDR_LE	{0x00, 0x03}	ParameterList (9.4.2.11). Both the parameter list and its parameters are encapsulated using OMG CDR Little Endian. See also DDS-XTypes [3] clause 7.4.1 (Extended CDR Representation, encoding version 1) and 7.4.1.2 (Parameterized CDR Representation).

## 10.4 SerializedPayload for other RTPS built-in endpoints

The SerializedPayload for the data messages associated with built-in endpoints other than discovery built-in endpoints shall use one of the RepresentationIdentifier values and formats defined in <u>Table 10.2</u> below.

Table 10.2 - RepresentationIdentifier values for built-in endpoints other than discovery

RepresentationIdentifier	Value	Representation Format
CDR_BE	{0x00, 0x00}	Classic CDR representation with Big Endian encoding. See DDS-XTypes [3] clause 7.4.1.1.
CDR_LE	{0x00, 0x01}	Classic CDR representation with Little Endian encoding. See DDS-XTypes [3] clause 7.4.1.1.
PL_CDR_BE	{0x00, 0x02}	ParameterList (9.4.2.11) with Big Endian encoding. See also DDS-XTypes [3] clause 7.4.1.2.
PL_CDR_LE	{0x00, 0x03}	ParameterList (9.4.2.11) with Little Endian encoding. See also DDS-XTypes [3] clause 7.4.1.2.

The definition of each of those builtin Endpoints should indicate the serialized data format and RepresentationIdentifier used.

## 10.5 SerializedPayload for user-defined DDS Topics

Deleted: 2.3

Formatted: Font: 10 pt

Deleted: Table 10.2Table 10.2

The SerializedPayload for the data messages associated with the user-defined DDS Topics shall use the data representations defined in DDS-XTYPES clause 7.4 (Data Representation). Accordingly, the RepresentationIdentifier values and the corresponding formats shall be as defined in <u>Table 10.3</u>,

Table 10.3 - RepresentionIdentifier values for user-defined topic data

RepresentationIdentifier (see DDS-XTYPES Table 60)	Value	Representation Format
CDR_BE	{0x00, 0x00}	Classic CDR representation with Big Endian encoding. See DDS-XTypes [3] clause 7.4.1.1.
CDR_LE	{0x00, 0x01}	Classic CDR representation with Little Endian encoding. See DDS-XTypes [3] clause 7.4.1.1.
PL_CDR_BE	{0x00, 0x02}	ParameterList (9.4.2.11) with Big Endian encoding. See also DDS-XTypes [3] clause 7.4.1.2.
PL_CDR_LE	{0x00, 0x03}	ParameterList (9.4.2.11) with Little Endian encoding. See also DDS-XTypes [3] clause 7.4.1.2.
CDR2_BE	{0x00, 0x10}	Plain CDR representation (version2) with Big Endian encoding. Similar to Classic CDR except it uses a maximum alignment of 4 bytes. See DDS-XTypes [3] clause 7.4.2 and 7.4.3.
CDR2_LE	{0x00, 0x11}	Plain CDR representation (version2) with Little Endian encoding. Similar to Classic CDR except it uses a maximum alignment of 4 bytes. See DDS-XTypes [3] clause 7.4.2 and 7.4.3.
PL_CDR2_BE	{0x00, 0x12}	Extended CDR representation (version2) for MUTABLE types with Big Endian encoding. A generalization of ParameterList. See DDS-XTypes [3] clause 7.4.2 and 7.4.3.
PL_CDR2_LE	{0x00, 0x13}	Extended CDR representation (version2) for MUTABLE types with Little Endian encoding. A generalization of ParameterList. See DDS-XTypes [3] clause 7.4.2 and 7.4.3.
D_CDR_BE	{0x00, 0x14}	Extended CDR representation (version2) for APPENDABLE types with Big Endian encoding. Similar to plain CDR2_BE except for a delimiter. See DDS-XTypes [3] clause 7.4.2 and 7.4.3.
D_CDR_LE	{0x00, 0x15}	Extended CDR representation (version2) for APPENDABLE types with Little Endian encoding. Similar to plain CDR2_BE except for a delimiter. See DDS-XTypes [3] clause 7.4.2 and 7.4.3.
XML	{0x00, 0x04}	See DDS-XTypes [3] clause 7.4.4.

Legacy DDS implementations that are not compliant with DDS-XTYPES should minimally support the RepresentationIdentifier values CDR\_BE and CDR\_LE and the type system elements specified in clause F1 (Type System) in Annex F (Characterizing Legacy DDS Implementations) of the DDS-XTYPES specification.

## 10.6 Example for Built-in Endpoint Data

Following is the SerializedPayload element used by the SEDPbuiltinSubscriptionsWriter to declare a DataReader.

Deleted: 2.3

202

Deleted: Table 10.3Table 10.3 Formatted: Font: 10 pt

I

L

The DataReader is for Topic "Square" and type "ShapeType". The DataReader has the Endpoint GUID c0:a8:02:05:00:00:3a:20:00:00:02:80:00:00:07, DESTINATION\_ORDER kind

 $BY\_SOURCE\_TIMESTAMP, and DEADLINE period of 3 seconds. The remaining members have their default values, so they are not serialized into the SerializedPayload.$ 

The representation identifier is  $\ensuremath{\text{PL\_LE}}$  , indicating little Endian representation.

The corresponding  ${\tt SerializedPayload}$  element has the following layout:

0	8	1	6 2	24	31
	identifier =	PL_LE	options	= 0x0000	4
+-	paramId = PID_H	ENDPOINT_GUID	parameterLe	ength = 16	8
+	+		+	+	- +   12
+					+   16
+	va	lue of the GUID	(16 Bytes)		+   20
+					+   24
+-	paramId = PID 7	TOPIC NAME	+   parameterI	-+	+   28
+	+		+	+	- +   32
+	\S'	`q'	`u'	`a′	+
+	)r/	۹ ۱ <sub>e</sub> /	``\0'	padding	+ 40
+-	+- paramId = PID 2		+	-+	+
+	+		+	+	- +   48
+	—				+
 +	`s'	`h'	`a'	`p'	52 +
 +	'e'	`T'	`Y'	'p'	56 +
 +-	`e'	`\0'	padding +	padding -+	60 +
 +	PID_DEST:	INATION_ORDER	parameterI +	Length = 4 +	64 - +
 +-	CDR_Seria	alization(kind	= BY_SOURCE_TIME	ESTAMP) = 1	68 +
Ì	PID_DEAD	line	parameterI	Length = 8	72
į	CDR_Set	rialization(dea	dline.second) =	3	76
+	CDR_Sei	rialization(dea	dline.fraction)	= 0	+   80
+-	pId = PID_SENT	INEL	parameterI	Length = $0$	+   84
+-	+-		+	+	+

Deleted: 2.3

0	8	3 10	6 24	1 :	31
+	0x00	0x03	0x00	0x00	4
+	0x5A	0x00	0x10	0x00	8
+ -	0xC0	0xA8	0x02	0x05	+ 12
+	0x00	0x00		0x20	+
+	0x00	0x00	0x00	0x02	+ 20
+	0x80	0x00	0x00	0x07	+ 24
+	0x05	0x00	0x0C	0x00	28
+ -	0x07	0x00	0x00	0x00	+ 32
+	0x53	0x71	0x75	0x61	+ 36
+	0x72	0x65	0x00	padding	+ 40
	0x07	0x00	0x10	0x00	44
+ -	0x0A	0x00	0x00	0x00	+ 48
+ 	0x53	0x68	0x61	0x70	+   52
+ 	0x65	0x54	0x79	0x70	+   56
I	0x65	0x00	0x00	0x00	60
	0x25	0x00	0x04	0x00	64
+ -	0x01	0x00	0x00	0x00	+   68
	0x23	0x00	0x08	0x00	76
+ -	0x03	0x00	0x00	0x00	+ 76
 	0x00	0x00	0x00	0x00	+ 80
	0x01	0x00	0x00	0x00	84
<b>T</b> -					- 1.

The actual bytes of the  ${\tt SerializedPayload}$  element are shown below:

# 10.7 Example for User-defined Topic Data

Following is the SerializedPayload element used by an application DataWriter to send Data on the Topic "Square" with type "ShapeType" defined by the IDL below. The DataWriter uses PLAIN\_CDR representation with encoding version 1 and Little Endian byte order.

```
@final
struct ShapeType {
    @key string<64> color;
    long x;
    long y;
    long size;
};
```

Deleted: 2.3

204

Ì

## The representation identifier is CDR\_LE. The example uses a data value with color set to "BLUE", x = 34, y = 100, size = 24

The corresponding  ${\tt SerializedPayload}$  element has the following layout:

0	8	3 1	L6	24	31
+		+	-+	+	+
1	identifier =	= CDR_LE	option	$s = 0 \times 0000$	4
+		+	+	+	+
1	CDR_Se	erialization("Bl	LUE").length =	5	8
+					+
1	'B'	`L'	`U'	۱ <u>۴</u>	l'   12
+					+
1	`\0'	padding	padding	pado	ling   16
+ -		+	+	- +	+
1	CDR Se	erialization(x)	= 34		20
+ -		+	+	- +	+
1	CDR Se	erialization(y)	= 100		24
+ -		+	+	- +	+
1	CDR Se	erialization(si:	ze) = 24		28
+		+	-+	+	+

The actual bytes of the  ${\tt SerializedPayload}$  element are shown below:

0		8	16	2	4	31	
	0x00	0x01	   	options	= 0x0000		4
	0x05	0x0	0	0x00	0x00	+	8
	0x42	0x4	С	0x55	0x45	+	12
	0x00	paddi	ng	padding	padding	Ì	16
1	0x22	×0	.00	0x00	0x00		20
+ -	0x64	- +	.00	0x00	+	- +	24
+	0x18	ко ко	.00 +	0x00	+	+ -   ++	28

Deleted: 2.3

# **A** References

[1] DDS-SECURITY: DDS Security version 1.1 https://www.omg.org/spec/DDS-SECURITY

Deleted: 2.3

This page intentionally left blank.

	Deleted: 2.3
DDSI-RTPS version 2.5, 207	

Page 78: [1] Deleted       RTP525-2       5/28/20 7:43:00 PM         Page 82: [2] Deleted       RTP525-2       5/28/20 8:12:00 PM         Page 83: [3] Deleted       RTP525-2       5/28/20 8:50:00 PM         *       *       *         Page 83: [4] Deleted       RTP525-2       5/28/20 8:50:00 PM         *       *       *         Page 83: [5] Deleted       RTP525-2       5/26/20 8:41:00 PM         *       *       *         Page 83: [6] Deleted       RTP525-2       5/26/20 8:47:00 PM         Page 83: [6] Deleted       RTP525-2       5/26/20 8:46:00 PM         Indent: Left: 0.32", Space Before: 5.05 pt       *       *         Page 83: [9] Deleted       RTP525-2       5/26/20 8:46:00 PM         *       *       *       *         *       *       *       *         *       *       *       *         *       *       *       *         *       *       *       *         *       *       *       *         *       *       *       *         *       *       *       *         *       *       *       *         *			
Page 83: [3] Deleted       RTPS25-2       5/28/20 8:50:00 PM         Page 83: [4] Deleted       RTPS25-2       5/26/20 8:50:00 PM         Page 83: [5] Deleted       RTPS25-2       5/26/20 8:41:00 PM         Page 83: [6] Deleted       RTPS25-2       5/26/20 8:41:00 PM         Page 83: [6] Deleted       RTPS25-2       5/26/20 8:47:00 PM         Page 83: [6] Deleted       RTPS25-2       5/26/20 8:46:00 PM         Indent: Left:       0.32", Space Before:       5.05 pt         Page 83: [8] Deleted       RTPS25-2       5/26/20 8:46:00 PM         V       *       *         Page 83: [9] Deleted       RTPS25-2       5/26/20 8:46:00 PM         V       *       *       *         Page 83: [9] Deleted       RTPS25-2       5/26/20 8:46:00 PM         V       *       *       *         Page 83: [10] Deleted       RTPS25-2       5/26/20 8:46:00 PM         V       *       *       *         Page 83: [11] Deleted       RTPS25-2       5/26/20 8:46:00 PM         V       *       *       *         Page 84: [12] Deleted       RTPS25-2       5/28/20 9:13:00 PM         Page 185: [14] Deleted       RTPS25-12       4/21/20 9:10:00 PM         Page 185: [15]	Page 78: [1] Deleted	RTPS25-2	5/28/20 7:43:00 PM
Page 83: [4] Deleted       RTPS25-2       5/28/20 8:50:00 PM         Page 83: [5] Deleted       RTPS25-2       5/26/20 8:41:00 PM         Page 83: [6] Deleted       RTPS25-2       5/26/20 8:47:00 PM         Page 83: [7] Formatted       RTPS25-2       5/26/20 8:47:00 PM         Indent: Left:       0.32", Space Before:       5.05 pt         Page 83: [8] Deleted       RTPS25-2       5/26/20 8:46:00 PM         r       r       r         Page 83: [9] Deleted       RTPS25-2       5/26/20 8:46:00 PM         r       r       r       r         Page 83: [9] Deleted       RTPS25-2       5/26/20 8:46:00 PM         r       r       r       r         Page 83: [10] Deleted       RTPS25-2       5/26/20 8:46:00 PM         r       r       r       r         Page 83: [11] Deleted       RTPS25-2       5/26/20 8:46:00 PM         r       r       r       r         Page 83: [11] Deleted       RTPS25-2       5/26/20 8:46:00 PM         r       r       r       r         Page 83: [11] Deleted       RTPS25-2       5/28/20 9:13:00 PM         r       r       r       r         Page 185: [14] Deleted       RTPS25-12       4/21	Page 82: [2] Deleted	RTPS25-2	5/28/20 8:12:00 PM
Page 83: [5] Deleted       RTPS25-2       5/26/20 8:41:00 PM         Page 83: [6] Deleted       RTPS25-2       5/26/20 8:47:00 PM         Page 83: [7] Formatted       RTPS25-2       5/26/20 8:46:00 PM         Indent: Left:       0.32", Space Before:       5.05 pt         Page 83: [8] Deleted       RTPS25-2       5/26/20 8:46:00 PM         V       V       V         Page 83: [9] Deleted       RTPS25-2       5/26/20 8:46:00 PM         V       V       V       V         Page 83: [10] Deleted       RTPS25-2       5/26/20 8:46:00 PM         V       V       V       V         Page 83: [11] Deleted       RTPS25-2       5/26/20 8:46:00 PM         V       V       V       V         Page 83: [11] Deleted       RTPS25-2       5/26/20 8:46:00 PM         V       V       V       V         Page 83: [11] Deleted       RTPS25-2       5/26/20 8:46:00 PM         V       V       V       V         Page 84: [12] Deleted       RTPS25-2       5/28/20 9:13:00 PM         Page 101: [13] Deleted       RTPS25-12       4/21/20 9:10:00 PM         V       V       V       V         Page 185: [14] Deleted       RTP525-12	Page 83: [3] Deleted	RTPS25-2	5/28/20 8:50:00 PM
Page 83: [5] Deleted       RTPS25-2       5/26/20 8:41:00 PM         Page 83: [6] Deleted       RTPS25-2       5/26/20 8:47:00 PM         Page 83: [7] Formatted       RTPS25-2       5/26/20 8:46:00 PM         Indent: Left:       0.32", Space Before:       5.05 pt         Page 83: [8] Deleted       RTPS25-2       5/26/20 8:46:00 PM         V       V       V         Page 83: [9] Deleted       RTPS25-2       5/26/20 8:46:00 PM         V       V       V       V         Page 83: [10] Deleted       RTPS25-2       5/26/20 8:46:00 PM         V       V       V       V         Page 83: [11] Deleted       RTPS25-2       5/26/20 8:46:00 PM         V       V       V       V         Page 83: [11] Deleted       RTPS25-2       5/26/20 8:46:00 PM         V       V       V       V         Page 83: [11] Deleted       RTPS25-2       5/26/20 8:46:00 PM         V       V       V       V         Page 84: [12] Deleted       RTPS25-2       5/28/20 9:13:00 PM         Page 101: [13] Deleted       RTPS25-12       4/21/20 9:10:00 PM         V       V       V       V         Page 185: [14] Deleted       RTP525-12	▼		
Page 83: [6] Deleted       RTPS25-2       5/26/20 8:47:00 PM         Page 83: [7] Formatted       RTPS25-2       5/26/20 8:46:00 PM         Indent: Left:       0.32", Space Before:       5.05 pt         Page 83: [8] Deleted       RTPS25-2       5/26/20 8:46:00 PM         *       *       *         Page 83: [9] Deleted       RTPS25-2       5/28/20 9:00:00 PM         Page 83: [9] Deleted       RTPS25-2       5/26/20 8:45:00 PM         *       *       *         Page 83: [10] Deleted       RTPS25-2       5/26/20 8:45:00 PM         *       *       *         Page 83: [11] Deleted       RTPS25-2       5/26/20 8:46:00 PM         *       *       *       *         Page 83: [11] Deleted       RTPS25-2       5/26/20 8:46:00 PM         *       *       *       *         Page 84: [12] Deleted       RTPS25-2       5/28/20 9:13:00 PM         Page 101: [13] Deleted       RTPS25-2       9/1/20 1:51:00 AM         *       *       *       *         Page 185: [14] Deleted       RTPS25-12       4/21/20 9:10:00 PM         *       *       *       *         *       *       *       *         *	Page 83: [4] Deleted	RTPS25-2	5/28/20 8:50:00 PM
Page 83: [7] Formatted       RTPS25-2       5/26/20 8:46:00 PM         Indent: Left:       0.32", Space Before:       5.05 pt         Page 83: [8] Deleted       RTPS25-2       5/26/20 8:46:00 PM         v       •         Page 83: [9] Deleted       RTPS25-2       5/28/20 9:00:00 PM         Page 83: [10] Deleted       RTPS25-2       5/26/20 8:46:00 PM         Page 83: [10] Deleted       RTPS25-2       5/26/20 8:45:00 PM         Page 83: [11] Deleted       RTPS25-2       5/26/20 8:46:00 PM         V       •       •       •         Page 83: [11] Deleted       RTPS25-2       5/26/20 8:46:00 PM         V       •       •       •         Page 83: [11] Deleted       RTPS25-2       5/26/20 8:46:00 PM         V       •       •       •         Page 84: [12] Deleted       RTPS25-2       5/28/20 9:13:00 PM         Page 101: [13] Deleted       RTPS25-12       4/21/20 9:10:00 PM         Page 185: [14] Deleted       RTPS25-12       4/21/20 9:10:00 PM         Page 185: [15] Deleted       RTPS25-12       4/21/20 9:10:00 PM	Page 83: [5] Deleted	RTPS25-2	5/26/20 8:41:00 PM
Page 83: [7] Formatted       RTPS25-2       5/26/20 8:46:00 PM         Indent: Left:       0.32", Space Before:       5.05 pt         Page 83: [8] Deleted       RTPS25-2       5/26/20 8:46:00 PM         v       •         Page 83: [9] Deleted       RTPS25-2       5/28/20 9:00:00 PM         Page 83: [10] Deleted       RTPS25-2       5/26/20 8:46:00 PM         Page 83: [10] Deleted       RTPS25-2       5/26/20 8:45:00 PM         Page 83: [11] Deleted       RTPS25-2       5/26/20 8:46:00 PM         V       •       •       •         Page 83: [11] Deleted       RTPS25-2       5/26/20 8:46:00 PM         V       •       •       •         Page 83: [11] Deleted       RTPS25-2       5/26/20 8:46:00 PM         V       •       •       •         Page 84: [12] Deleted       RTPS25-2       5/28/20 9:13:00 PM         Page 101: [13] Deleted       RTPS25-12       4/21/20 9:10:00 PM         Page 185: [14] Deleted       RTPS25-12       4/21/20 9:10:00 PM         Page 185: [15] Deleted       RTPS25-12       4/21/20 9:10:00 PM	۲		<
Page 83: [7] Formatted       RTPS25-2       5/26/20 8:46:00 PM         Indent: Left:       0.32", Space Before:       5.05 pt         Page 83: [8] Deleted       RTPS25-2       5/26/20 8:46:00 PM         v       •         Page 83: [9] Deleted       RTPS25-2       5/28/20 9:00:00 PM         Page 83: [10] Deleted       RTPS25-2       5/26/20 8:46:00 PM         Page 83: [10] Deleted       RTPS25-2       5/26/20 8:45:00 PM         Page 83: [11] Deleted       RTPS25-2       5/26/20 8:46:00 PM         V       •       •       •         Page 83: [11] Deleted       RTPS25-2       5/26/20 8:46:00 PM         V       •       •       •         Page 83: [11] Deleted       RTPS25-2       5/26/20 8:46:00 PM         V       •       •       •         Page 84: [12] Deleted       RTPS25-2       5/28/20 9:13:00 PM         Page 101: [13] Deleted       RTPS25-12       4/21/20 9:10:00 PM         Page 185: [14] Deleted       RTPS25-12       4/21/20 9:10:00 PM         Page 185: [15] Deleted       RTPS25-12       4/21/20 9:10:00 PM			
Indent: Left: 0.32", Space Before: 5.05 pt         Page 83: [8] Deleted       RTPS25-2       5/26/20 8:46:00 PM         *       *       *         Page 83: [9] Deleted       RTPS25-2       5/28/20 9:00:00 PM         *       *       *         Page 83: [10] Deleted       RTPS25-2       5/26/20 8:45:00 PM         *       *       * <tr< td=""><td>Page 83: [6] Deleted</td><td>RTPS25-2</td><td>5/26/20 8:47:00 PM</td></tr<>	Page 83: [6] Deleted	RTPS25-2	5/26/20 8:47:00 PM
Page 83: [8] Deleted       RTPS25-2       5/26/20 8:46:00 PM         Page 83: [9] Deleted       RTPS25-2       5/28/20 9:00:00 PM         Page 83: [10] Deleted       RTPS25-2       5/26/20 8:45:00 PM         Page 83: [11] Deleted       RTPS25-2       5/26/20 8:46:00 PM         Page 83: [11] Deleted       RTPS25-2       5/26/20 8:46:00 PM         Page 84: [12] Deleted       RTPS25-2       5/28/20 9:13:00 PM         Page 84: [12] Deleted       RTPS25-2       9/1/20 1:51:00 AM         Page 101: [13] Deleted       RTPS25-12       4/21/20 9:10:00 PM         Page 185: [14] Deleted       RTPS25-12       4/21/20 9:10:00 PM         Page 185: [15] Deleted       RTPS25-12       4/21/20 9:10:00 PM	-		5/26/20 8:46:00 PM
Page 83: [9] Deleted       RTPS25-2       5/28/20 9:00:00 PM         Page 83: [10] Deleted       RTPS25-2       5/26/20 8:45:00 PM         Page 83: [11] Deleted       RTPS25-2       5/26/20 8:46:00 PM         Page 83: [11] Deleted       RTPS25-2       5/26/20 8:46:00 PM         Page 84: [12] Deleted       RTPS25-2       5/28/20 9:13:00 PM         Page 101: [13] Deleted       RTPS25-2       9/1/20 1:51:00 AM         Y	Indent: Left: 0.32", Space Bef	fore: 5.05 pt	
Page 83: [10] Deleted       RTPS25-2       5/26/20 8:45:00 PM         Page 83: [11] Deleted       RTPS25-2       5/26/20 8:46:00 PM         Page 84: [12] Deleted       RTPS25-2       5/28/20 9:13:00 PM         Page 101: [13] Deleted       RTPS25-2       9/1/20 1:51:00 AM         Page 185: [14] Deleted       RTPS25-12       4/21/20 9:10:00 PM         Page 185: [15] Deleted       RTPS25-12       4/21/20 9:10:00 PM	Page 83: [8] Deleted	RTPS25-2	5/26/20 8:46:00 PM
Page 83: [10] Deleted       RTPS25-2       5/26/20 8:45:00 PM         Page 83: [11] Deleted       RTPS25-2       5/26/20 8:46:00 PM         Page 84: [12] Deleted       RTPS25-2       5/28/20 9:13:00 PM         Page 101: [13] Deleted       RTPS25-2       9/1/20 1:51:00 AM         Page 185: [14] Deleted       RTPS25-12       4/21/20 9:10:00 PM         Page 185: [15] Deleted       RTPS25-12       4/21/20 9:10:00 PM	▼		<b>4</b>
Page 83: [11] Deleted       RTPS25-2       5/26/20 8:46:00 PM         Page 84: [12] Deleted       RTPS25-2       5/28/20 9:13:00 PM         Page 101: [13] Deleted       RTPS25-2       9/1/20 1:51:00 AM         Page 185: [14] Deleted       RTPS25-12       4/21/20 9:10:00 PM         Page 185: [15] Deleted       RTPS25-12       4/21/20 9:10:00 PM	Page 83: [9] Deleted	RTPS25-2	5/28/20 9:00:00 PM
Page 84: [12] Deleted       RTPS25-2       5/28/20 9:13:00 PM         Page 101: [13] Deleted       RTPS25-2       9/1/20 1:51:00 AM         Page 185: [14] Deleted       RTPS25-12       4/21/20 9:10:00 PM         Page 185: [15] Deleted       RTPS25-12       4/21/20 9:10:00 PM	Page 83: [10] Deleted	RTPS25-2	5/26/20 8:45:00 PM
Page 84: [12] Deleted       RTPS25-2       5/28/20 9:13:00 PM         Page 101: [13] Deleted       RTPS25-2       9/1/20 1:51:00 AM         Page 185: [14] Deleted       RTPS25-12       4/21/20 9:10:00 PM         Page 185: [15] Deleted       RTPS25-12       4/21/20 9:10:00 PM	۷		<
Page 84: [12] Deleted       RTPS25-2       5/28/20 9:13:00 PM         Page 101: [13] Deleted       RTPS25-2       9/1/20 1:51:00 AM         Page 185: [14] Deleted       RTPS25-12       4/21/20 9:10:00 PM         Page 185: [15] Deleted       RTPS25-12       4/21/20 9:10:00 PM			
Page 101: [13] Deleted       RTPS25-2       9/1/20 1:51:00 AM         Page 185: [14] Deleted       RTPS25-12       4/21/20 9:10:00 PM         Page 185: [15] Deleted       RTPS25-12       4/21/20 9:10:00 PM	Page 83: [11] Deleted	RTPS25-2	5/26/20 8:46:00 PM
Page 101: [13] Deleted       RTPS25-2       9/1/20 1:51:00 AM         Page 185: [14] Deleted       RTPS25-12       4/21/20 9:10:00 PM         Page 185: [15] Deleted       RTPS25-12       4/21/20 9:10:00 PM	<b>V</b>		
Page 185: [14] Deleted       RTPS25-12       4/21/20 9:10:00 PM         Page 185: [15] Deleted       RTPS25-12       4/21/20 9:10:00 PM	Page 84: [12] Deleted	RTPS25-2	5/28/20 9:13:00 PM
Page 185: [15] Deleted         RTPS25-12         4/21/20 9:10:00 PM	Page 101: [13] Deleted	RTPS25-2	9/1/20 1:51:00 AM
Page 185: [15] Deleted         RTPS25-12         4/21/20 9:10:00 PM	Ţ		
	Page 185: [14] Deleted	RTPS25-12	4/21/20 9:10:00 PM
Page 185: [16] Deleted         RTPS25-12         4/21/20 9:10:00 PM	Page 185: [15] Deleted	RTPS25-12	4/21/20 9:10:00 PM
Page 185: [16] Deleted RTPS25-12 4/21/20 9:10:00 PM			
	Page 185: [16] Deleted	RTPS25-12	4/21/20 9:10:00 PM
			, ,