Date: October 2014

# Finite State Machine Component for Robotic Technology Components (FSM4RTC)

Version 1.0 - FTF Beta 1

OMG Document Number: dtc/2014-10-01

Standard Document URL: http://www.omg.org/spec/FSM4RTC/

**Machine Consumable Files:** 

http://www.omg.org/spec/FSM4RTC/20140901/ComponentObserver.idl

http://www.omg.org/spec/FSM4RTC/20140901/DataPort.idl

http://www.omg.org/spec/FSM4RTC/2014-001/ExtendedFsmService.idl

http://www.omg.org/spec/FSM4RTC/20140901/fsm4rtc.xmi

This OMG document replaces the submission document (robotics/2014-08-01, Alpha). It is an OMG Adopted Beta Specification and is currently in the finalization phase. Comments on the content of this document are welcome, and should be directed to *issues@omg.org* by May 18, 2015.

You may view the pending issues for this specification from the OMG revision issues web page <a href="http://www.omg.org/issues/">http://www.omg.org/issues/</a>.

The FTF Recommendation and Report for this specification will be published on October 2, 2015. If you are reading this after that date, please download the available specification from the OMG Specifications Catalog.

Copyright © 2014, Honda R&D Co., Ltd. Copyright © 2014, Object Management Group, Inc.

#### USE OF SPECIFICATION - TERMS, CONDITIONS & NOTICES

The material in this document details an Object Management Group specification in accordance with the terms, conditions and notices set forth below. This document does not represent a commitment to implement any portion of this specification in any company's products. The information contained in this document is subject to change without notice.

#### **LICENSES**

The companies listed above have granted to the Object Management Group, Inc. (OMG) a nonexclusive, royalty-free, paid up, worldwide license to copy and distribute this document and to modify this document and distribute copies of the modified version. Each of the copyright holders listed above has agreed that no person shall be deemed to have infringed the copyright in the included material of any such copyright holder by reason of having used the specification set forth herein or having conformed any computer software to the specification.

Subject to all of the terms and conditions below, the owners of the copyright in this specification hereby grant you a fully-paid up, non-exclusive, nontransferable, perpetual, worldwide license (without the right to sublicense), to use this specification to create and distribute software and special purpose specifications that are based upon this specification, and to use, copy, and distribute this specification as provided under the Copyright Act; provided that: (1) both the copyright notice identified above and this permission notice appear on any copies of this specification; (2) the use of the specifications is for informational purposes and will not be copied or posted on any network computer or broadcast in any media and will not be otherwise resold or transferred for commercial purposes; and (3) no modifications are made to this specification. This limited permission automatically terminates without notice if you breach any of these terms or conditions. Upon termination, you will destroy immediately any copies of the specifications in your possession or control.

#### **PATENTS**

The attention of adopters is directed to the possibility that compliance with or adoption of OMG specifications may require use of an invention covered by patent rights. OMG shall not be responsible for identifying patents for which a license may be required by any OMG specification, or for conducting legal inquiries into the legal validity or scope of those patents that are brought to its attention. OMG specifications are prospective and advisory only. Prospective users are responsible for protecting themselves against liability for infringement of patents.

#### GENERAL USE RESTRICTIONS

Any unauthorized use of this specification may violate copyright laws, trademark laws, and communications regulations and statutes. This document contains information which is protected by copyright. All Rights Reserved. No part of this work covered by copyright herein may be reproduced or used in any form or by any means--graphic, electronic, or mechanical, including photocopying, recording, taping, or information storage and retrieval systems--without permission of the copyright owner.

#### DISCLAIMER OF WARRANTY

WHILE THIS PUBLICATION IS BELIEVED TO BE ACCURATE, IT IS PROVIDED "AS IS" AND MAY CONTAIN ERRORS OR MISPRINTS. THE OBJECT MANAGEMENT GROUP AND THE COMPANIES LISTED ABOVE MAKE NO WARRANTY OF ANY KIND, EXPRESS OR IMPLIED, WITH REGARD TO THIS PUBLICATION, INCLUDING BUT NOT LIMITED TO ANY WARRANTY OF TITLE OR OWNERSHIP, IMPLIED WARRANTY OF MERCHANTABILITY OR WARRANTY OF FITNESS FOR A PARTICULAR PURPOSE OR USE. IN NO EVENT SHALL THE OBJECT MANAGEMENT GROUP OR ANY OF THE COMPANIES LISTED ABOVE BE LIABLE FOR ERRORS CONTAINED HEREIN OR FOR DIRECT, INCIDENTAL, SPECIAL, CONSEQUENTIAL, RELIANCE OR COVER DAMAGES, INCLUDING LOSS OF PROFITS, REVENUE, DATA OR USE, INCURRED BY ANY USER OR ANY THIRD PARTY IN CONNECTION WITH THE FURNISHING, PERFORMANCE, OR USE OF THIS MATERIAL, EVEN IF ADVISED OF THE POSSIBILITY OF SUCH DAMAGES.

The entire risk as to the quality and performance of software developed using this specification is borne by you. This disclaimer of warranty constitutes an essential part of the license granted to you to use this specification.

#### RESTRICTED RIGHTS LEGEND

Use, duplication or disclosure by the U.S. Government is subject to the restrictions set forth in subparagraph (c) (1) (ii) of The Rights in Technical Data and Computer Software Clause at DFARS 252.227-7013 or in subparagraph (c)(1) and (2) of the Commercial Computer Software - Restricted Rights clauses at 48 C.F.R. 52.227-19 or as specified in 48 C.F.R. 227-7202-2 of the DoD F.A.R. Supplement and its successors, or as specified in 48 C.F.R. 12.212 of the Federal Acquisition Regulations and its successors, as applicable. The specification copyright owners are as indicated above and may be contacted through the Object Management Group, 109 Highland Avenue, Needham, MA 02494, U.S.A.

#### **TRADEMARKS**

IMM®, MDA®, Model Driven Architecture®, UML®, UML Cube logo®, OMG Logo®, CORBA® and XMI® are registered trademarks of the Object Management Group, Inc., and Object Management Group<sup>TM</sup>, OMG<sup>TM</sup>, Unified Modeling Language<sup>TM</sup>, Model Driven Architecture Logo<sup>TM</sup>, Model Driven Architecture Diagram<sup>TM</sup>, CORBA logos<sup>TM</sup>, XMI Logo<sup>TM</sup>, CWM<sup>TM</sup>, CWM Logo<sup>TM</sup>, IIOP<sup>TM</sup>, MOF<sup>TM</sup>, OMG Interface Definition Language (IDL)<sup>TM</sup>, and OMG SysML<sup>TM</sup> are trademarks of the Object Management Group. All other products or company names mentioned are used for identification purposes only, and may be trademarks of their respective owners.

#### **COMPLIANCE**

The copyright holders listed above acknowledge that the Object Management Group (acting itself or through its designees) is and shall at all times be the sole entity that may authorize developers, suppliers and sellers of computer software to use certification marks, trademarks or other special designations to indicate compliance with these materials.

Software developed under the terms of this license may claim compliance or conformance with this specification if and only if the software compliance is of a nature fully matching the applicable compliance points as stated in the specification. Software developed only partially matching the applicable compliance points may claim only that the software was based on this specification, but may not claim compliance or conformance with this specification. In the event that testing suites are implemented or approved by Object Management Group, Inc., software developed using this specification may claim compliance or conformance with the specification only if the software satisfactorily completes the testing suites.

# **OMG's Issue Reporting Procedure**

All OMG specifications are subject to continuous review and improvement. As part of this process we encourage readers to report any ambiguities, inconsistencies, or inaccuracies they may find by completing the Issue Reporting Form listed on the main web page http://www.omg.org, under Documents, Report a Bug/Issue (http://www.omg.org/report\_issue.htm)

# **Table of Contents**

1	Scope		1	
2	Conformance		1	
	2.1 Chan	ges to RTC Specification	1	
	2.2 Confe	ormance points	1	
3	Normative Ref	erences	1	
4	Terms and Def	initions	2	
5	Symbols		2	
6	Additional Info	ormation	2	
	6.1 Ackr	nowledgements	2	
7		achine Component for Robotic Technology Components (FSM4RTC)		
		ral		
		orm Independent Model (PIM)		
	7.2.1	Overview		
	7.2.2	Format and Conventions		
	7.2.3	Basic Types		
	,,_,,	7.2.3.1 String [UML]		6
		7.2.3.2 Octet [RTC]		
		7.2.3.3 ReturnCode_t [RTC]		
		7.2.3.4 NameValue [SDO]		
	7.2.4	ComponentObserver		
	7.2.1	7.2.4.1 StatusKind		8
		7.2.4.2 ComponentObserver interface		
	7.2.5	ExtendedFsmService		
	7.2.3	7.2.5.1 FsmEventProfile		12
		7.2.5.2 FsmStructure		
		7.2.5.3 ExtendedFsmService interface		
	7.2.6	Data Port		13
	7.2.0	7.2.6.1 PortStatus		17
		7.2.6.2 PortProfile [RTC]		
		7.2.6.3 ConnectorProfile [RTC]		
		7.2.6.4 DataPushService interface		
		7.2.6.5 DataPullService interface		
	7.2 ON	MG IDL Platform Specific Model (PSM)		23
	7.3.1	Overview		
	7.3.2	Basic Types		27
		7.3.2.1 String [UML]		
		7.3.2.2 Octet [RTC]		
		7.3.2.3 ReturnCode_t [RTC]		
	7.2.2	7.3.2.4 NameValue [SDO]		28
	7.3.3	RTC module		
	7.3.4	Data Types		
	7.3.5	ComponentObserver		•
		7.3.5.1 ComponentObserver interface		29
	7.3.6	ExtendedFsmService		
		7.3.6.1 ExtendedFsmService interface		29
	7.3.7	Data Port		
		7.3.7.1 DataPushService interface		
		7.3.7.2 DataPullService interface		30
Anr		DL		
	A.1 Compo	onentObserver.idl	31	

A.2	ExtendedFsmService.idl	32
	DataPort.idl	
Annex B:	References	34

#### **Preface**

#### **OMG**

Founded in 1989, the Object Management Group, Inc. (OMG) is an open membership, not-for-profit computer industry standards consortium that produces and maintains computer industry specifications for interoperable, portable, and reusable enterprise applications in distributed, heterogeneous environments. Membership includes Information Technology vendors, end users, government agencies, and academia.

OMG member companies write, adopt, and maintain its specifications following a mature, open process. OMG's specifications implement the Model Driven Architecture® (MDA®), maximizing ROI through a full-lifecycle approach to enterprise integration that covers multiple operating systems, programming languages, middleware and networking infrastructures, and software development environments. OMG's specifications include: UML® (Unified Modeling Language<sup>TM</sup>); CORBA® (Common Object Request Broker Architecture); CWM<sup>TM</sup> (Common Warehouse Metamodel); and industry-specific standards for dozens of vertical markets.

More information on the OMG is available at http://www.omg.org/.

# **OMG Specifications**

As noted, OMG specifications address middleware, modeling and vertical domain frameworks. All OMG Specifications are available from the OMG website at:

http://www.omg.org/spec

Specifications are organized by the following categories:

#### **Business Modeling Specifications**

#### **Middleware Specifications**

- CORBA/IIOP
- · Data Distribution Services
- Specialized CORBA

#### **IDL/Language Mapping Specifications**

#### Modeling and Metadata Specifications

- UML, MOF, CWM, XMI
- UML Profile

#### **Modernization Specifications**

#### Platform Independent Model (PIM), Platform Specific Model (PSM), Interface Specifications

- CORBAServices
- CORBAFacilities

#### **OMG Domain Specifications**

#### **CORBA Embedded Intelligence Specifications**

#### **CORBA Security Specifications**

All of OMG's formal specifications may be downloaded without charge from our website. (Products implementing OMG specifications are available from individual suppliers.) Copies of specifications, available in PostScript and PDF format, may be obtained from the Specifications Catalog cited above or by contacting the Object Management Group, Inc. at:

OMG Headquarters 109 Highland Avenue Needham, MA 02494 USA

Tel: +1-781-444-0404 Fax: +1-781-444-0320 Email: <u>pubs@omg.org</u>

Certain OMG specifications are also available as ISO standards. Please consult http://www.iso.org

# **Typographical Conventions**

The type styles shown below are used in this document to distinguish programming statements from ordinary English. However, these conventions are not used in tables or section headings where no distinction is necessary.

Times/Times New Roman - 10 pt.: Standard body text

Helvetica/Arial - 10 pt. Bold: OMG Interface Definition Language (OMG IDL) and syntax elements.

Courier - 10 pt. Bold: Programming language elements.

Helvetica/Arial - 10 pt: Exceptions

NOTE: Terms that appear in italics are defined in the glossary. Italic text also represents the name of a document, specification, or other publication.

#### Issues

The reader is encouraged to report any technical or editing issues/problems with this specification to <a href="http://www.omg.org/report\_issue.htm">http://www.omg.org/report\_issue.htm</a>.

# 1 Scope

This specification defines the following items by extending the RTC specifications:

- 1. service interface which provides FSM component meta data including an FSM structure together with appropriate data models;
- 2. service interface which provides the current state of the FSM component;
- 3. service interface which notifies internal actions of the FSM component including state transitions;
- 4. extended RTC::PortService which receives structured event data from outside; and
- 5. data model to describe structured event data including events with parameters.

# 2 Conformance

# 2.1 Changes to RTC Specification

This specification does not modify the adopted RTC specification. It reuses and/or adds functionality on top of the current RTC specification.

#### 2.2 Conformance points

This specification defines the following conformance points:

- 1. Component Observer (see 7.2.4)
- 2. Extended FSM Service (see 7.2.5)
- 3. Data Port Profiles (see 7.2.6)

Conformance with the "FSM4RTC" specification requires conformance with all the mandatory conformance points.

# 3 Normative References

The following normative documents contain provisions which, through reference in this text, constitute provisions of this specification. For dated references, subsequent amendments to, or revisions of, any of these publications do not apply.

[UML] Object Management Group, OMG Unified Modeling Language (OMG UML), Superstructure, Version 2.5, http://www.omg.org/spec/UML/2.5/Beta1/

[RTC] Robotic Technology Component specification, http://www.omg.org/spec/RTC/1.1/

[SDO] Super distributed Object Specification, http://www.omg.org/spec/SDO/1.1/

# 4 Terms and Definitions

For the purposes of this specification, the following terms and definitions apply.

#### **Robotic Technology Component (RTC)**

A logical representation of a hardware and/or software entity that provides well-known functionality and services

#### **Super Distributed Object (SDO)**

A logical representation of a hardware device or a software component that provides well-known functionality and services.

#### **Extensible Markup Language (XML)**

A markup language that defines a set of rules for encoding documents in a format that is both human-readable and machine-readable.

#### XML Metadata Interchange (XMI)

An OMG standard for exchanging metadata information via XML.

#### State Chart XML (SCXML)

An XML-based markup language which provides a generic state-machine based execution environment based on UML Statecharts.

# 5 Symbols

There are no special symbols or terms.

# 6 Additional Information

# 6.1 Acknowledgements

The following company submitted this specification:

Honda R&D Co., Ltd.
 Fundamental Technology Research Center
 8-1 Honcho, Wako-shi, Saitama, 351-0188 Japan
 Contact: Makoto Sekiya (makoto sekiya@n.f.rd.honda.co.jp)

The following company supported this specification:

National Institute of Advanced Industrial Science and Technology

# 7 Finite State Machine Component for Robotic Technology Components (FSM4RTC)

#### 7.1 General

According to the RTC specification, an FSM component can be defined as Figure 7.1. However, access methods and interfaces to ensure interoperability of the FSM component are not defined in the specification.

Thus, tools and other RTCs are not able to get notifications, the current state and the structure from the FSM component in an interoperable way. In addition to that, the definition of ports in the RTC specification is not sufficient to provide RTCs with the standard data communication method.

Figure 7.2 shows a use case as a solution. **ComponentObserver** gets notifications from the FSM components. **ExtendedFsmService** is an interface for setting/getting the current state and an FSM structure data model which contains states and transition rules of the FSM. Using **DataPort**, other RTCs can send events with data to the FSM components.

This specification uses **SDOService** and key/values properties of **PortProfile** and **ConnectorProfile** to extend the RTC specification so that components conform to the RTC specification can communicate both existing RTCs and extended RTCs.

The PIM for the above interface is specified in 7.2 and the PSM is specified in 7.3.

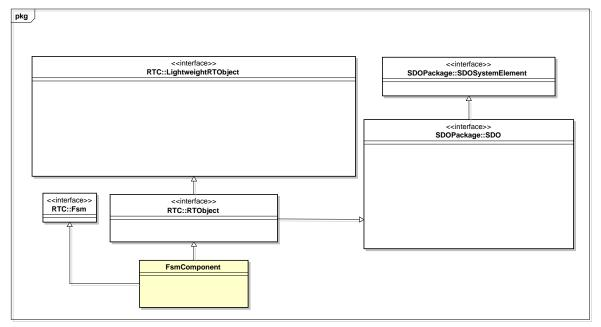


Figure 7.1 – An example declaration of FSM component (non-normative)

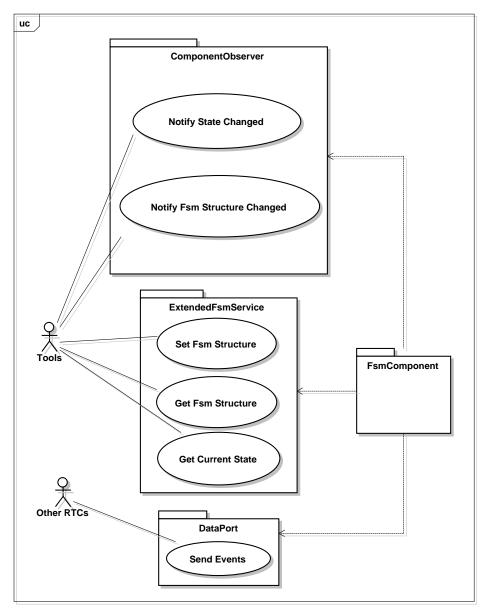


Figure 7.2 – Proposed use case of FSM component (non-normative)

### 7.2 Platform Independent Model (PIM)

#### 7.2.1 Overview

This sub clause specifies the PIM for service interfaces and data models. At first, in 7.2.3, basic types are introduced. Sub clause 7.2.4, "ComponentObserver" describes the PIM for the interface and data model, which are used to receive notifications from RTCs. Sub clause 7.2.5, "ExtendedFsmService" defines the interfaces and data models to access and manipulate the structure of the FSM. Sub clause 7.2.6, "Data Port" introduces DataPushService and DataPullService interfaces realize push/pull types of data communication models and properties specify the detail parameters for data communication. Figure 7.3 shows an overview UML notation of the PIM.

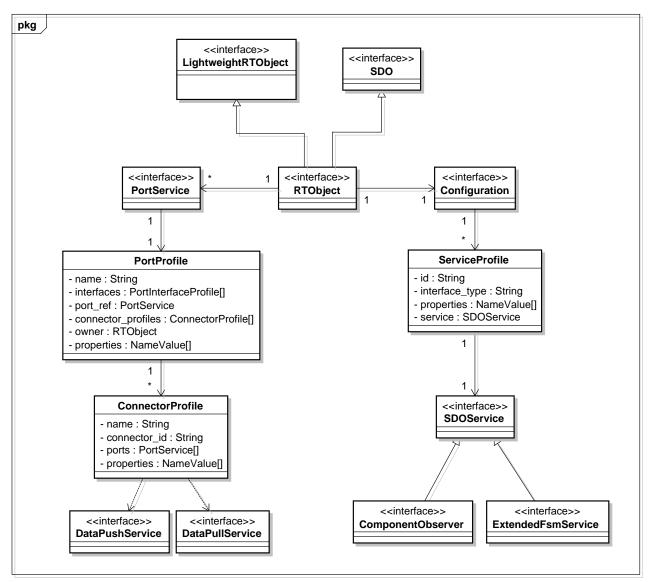


Figure 7.3 - Overview of FSM4RTC PIM

#### 7.2.2 Format and Conventions

This specification uses UML diagrams [UML] to show classes and their relationships. All classes are part of the RTC package extended by FSM4RTC (Finite State Machine Component for RTC) specification. If, in a UML diagram, a

class's attribute and operation compartments are suppressed, then this class is elaborated elsewhere. In this case, the diagram might also not show all of the class' associations. However, if a class is shown to have only an attribute or an operation compartment, then this signifies that the not-shown compartment is empty (i.e., if a class is shown with an attribute but no operation compartment, then the class does not have any operations).

#### 7.2.3 Basic Types

This specification reuses the types from [UML], [SDO], [RTC]. These reused types are described in this sub clause.

#### 7.2.3.1 String [UML]

#### **Description**

The **String** primitive type represents a character string that can be used for any character set.

**String** is an instance of **PrimitiveType** [UML].

#### 7.2.3.2 Octet [RTC]

#### Description

The **Octet** primitive type, a specialization of Integer primitive type, is an unsigned integer within range [0, 255].

Octet is an instance of **PrimitiveType** [UML].

#### 7.2.3.3 ReturnCode\_t [RTC]

<<enumeration>>
ReturnCode\_t

- OK
- ERROR
- BAD\_PARAMETER
- UNSUPPORTED
- OUT\_OF\_RESORCES
- PRECONDITION\_NOT\_MET

Figure 7.4 - ReturnCode\_t

#### Description

A number of operations in this specification will need to report potential error conditions to their clients. This task shall be accomplished by means of operation "return codes" of type **ReturnCode\_t**.

Operations in the PIM that do not return a value of type **ReturnCode\_t** shall report errors in the following ways, depending on their return type:

• If an operation normally returns a positive numerical value (such as **get\_rate**, see 5.2.2.6.4 of [RTC]), it shall indicate failure by returning a negative value.

· If an operation normally returns an object reference (such as **RTObject::get\_component\_profile**, see 5.4.2.2.1 of [RTC]), it shall indicate failure by returning a nil reference.

#### **Attributes**

OK	Enumeration to specify the operation completed successfully
ERROR	Enumeration to specify that the operation failed with a generic,
LIKKOK	unspecified error
BAD_PARAMETER	Enumeration to specify that the operation failed because an illegal
DAD_PARAIVIETER	argument was passed to it
	Enumeration to specify that the operation is unsupported by the
UNSUPPORTED	implementation (e.g., it belongs to a compliance point that is not
	implemented)
OUT_OF_RESORCES	Enumeration to specify that the target of the operation ran out of the
OUT_OT_NESONOES	resources needed to complete the operation
PRECONDITION NOT MET	Enumeration to specify that a pre-condition for the operation was not
FRECONDITION_NOT_WET	met

#### **Associations**

No additional associations.

#### 7.2.3.4 NameValue [SDO]

NameValue	
- name : String - value : any	
,	

Figure 7.5 - NameValue

#### Description

**NameValue** is a pair of a name and its value defined in the 7.3.2 of [SDO].

#### **Attributes**

name: String	A name of a value
value: any	The value of the name

#### **Associations**

No additional associations.

#### 7.2.4 ComponentObserver

This sub clause specifies **ComponentObserver**. As Figure 7.6 shows, **ComponentObserver** is an SDO service which notifies status update of a RTC to other tools or RTCs. Kinds of updated status are defined as **RTC::StatusKind**.

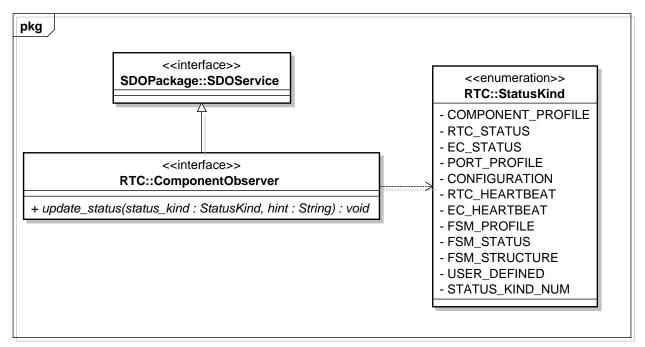


Figure 7.6 - Overview of ComponentObserver PIM

#### 7.2.4.1 StatusKind

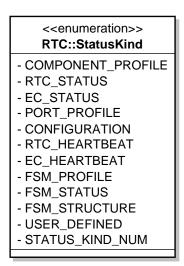


Figure 7.7 - StatusKind

#### **Description**

**StatusKind** is an enumeration type to classify updated status in target RTC.

#### **Attributes**

COMPONENT_PROFILE	Enumeration to specify that the target component's
COMI ONEIVI_I NOI IEE	RTC::ComponentProfile has been changed
RTC_STATUS	Enumeration to specify that the target component's status has been
RTC_STATUS	changed
EC STATUS	Enumeration to specify that the target component's status of execution
EC_STATOS	contexts has been changed
PORT PROFILE	Enumeration to specify that the target component's status of ports has
FORT_PROFILE	been changed
CONFIGURATION	Enumeration to specify that the target component's configuration has
CONFIGURATION	been changed
RTC_HEARTBEAT	Enumeration to notify that the target component is alive
EC_HEARTBEAT	Enumeration to notify that the target execution context is alive
FSM PROFILE	Enumeration to specify that the target component's FSM profile has
F3M_FROFILE	been changed
FSM STATUS	Enumeration to specify that the target component's FSM status has
FSIM_STATUS	been changed
FSM STRUCTURE	Enumeration to specify that the target component's FSM structure has
I SIVI_STRUCTURE	been changed
USER_DEFINED	Enumeration to specify a user defined notification
STATUS_KIND_NUM	Enumeration to specify the number of attributes

#### **Associations**

No additional associations.

#### 7.2.4.2 ComponentObserver interface

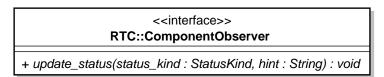


Figure 7.8 - ComponentObserver

#### **Description**

**ComponentObserver** is an interface to notify various status changed in RTC to others. This is attached into a target RTC/SDO as an SDO service, and if an RTC/SDO's status changes, a kind of changed status and its hints are notified to observers. A non-normative assumed usage is shown as Figure 7.9.

#### **Operations**

	This operation notifies a status update. The <b>status_kind</b>
update_status(in StatusKind status_kind, in String hint): void	indicates the kind of updated status, and the hint give some
	hint about updated status.

#### **Hints**

The following hints are defined in this specification to realize interoperability of information from **ComponentObserver**.

COMPONENT_PROFILE	The name of changed profile's key
	INACTIVE:Execution Context ID (ex. INACTIVE:1002)
RTC_STATUS	ACTIVE:Execution Context ID
	ERROR:Execution Context ID
	ATTACHED:Execution Context ID
	DETACHED:Execution Context ID
EC_STATUS	RATE_CHANGED:Execution Context ID
	STARTUP:Execution Context ID
	SHUTDOWN:Execution Context ID
	ADD:port name (ex. ADD:velocity)
PORT_PROFILE	REMOVE:port name
FORT_FROTTEE	CONNECT:port name
	DISCONNECT:port name
	UPDATE_CONFIGSET:configuration set's name
	(ex. UPDATE_CONFIGSET:default)
	UPDATE_PARAMETER: <config name="" set's="">.<config key="" param's=""></config></config>
CONFIGURATION	(ex. UPDATE_ PARAMETER:default.key)
CONFIGURATION	SET_CONFIG_SET:config set's name
	ADD_CONFIG_SET:config set's name
	REMOVE_CONFIG_SET:config set's name
	ACTIVATE_CONFIG_SET:config set's name
FSM_STATUS	Name of the current state
FSM_STRUCTURE	Name of the FSM
USER_DEFINED	User defined text

#### **Attributes**

No additional attributes.

#### **Associations**

No additional associations.

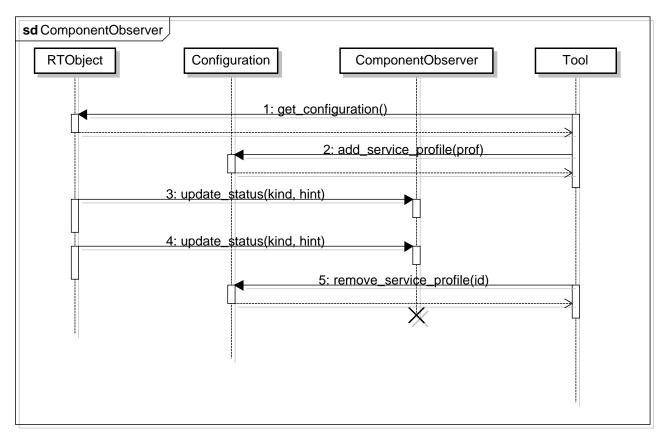


Figure 7.9 – Sequence for adding ComponentObserver (non-normative)

#### 7.2.5 ExtendedFsmService

This sub clause specifies **ExtendedFsmService**. As Figure 7.10 shows, **ExtendedFsmService** is an SDO service. With **ExtendedFsmService**, a RTC can provide extended interfaces to get the current status of the FSM and set/get the structure definition data model of the FSM for other tools and RTCs.

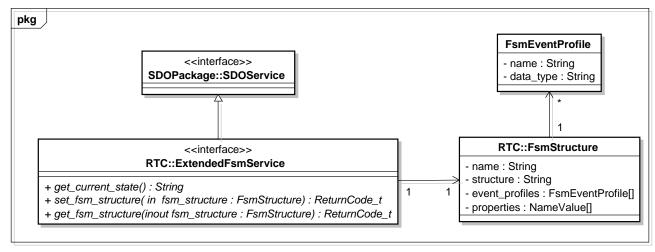


Figure 7.10 - Overview of ExtendedFsmService PIM

#### 7.2.5.1 FsmEventProfile

# FsmEventProfile - name : String - data\_type : String

Figure 7.11 - FsmEventProfile

#### **Description**

FsmEventProfile is a data model to bind the name of event and its data type of the FSM component.

#### **Attributes**

name: String	A name of the FSM.
data_type: String	The type of the event data as
	CORBA::RepositoryID.

#### **Associations**

No additional associations.

#### 7.2.5.2 FsmStructure

RTC::FsmStructure
<ul><li>- name : String</li><li>- structure : String</li><li>- event_profiles : FsmEventProfile[]</li><li>- properties : NameValue[]</li></ul>

Figure 7.12 - FsmStructure

#### Description

**FsmStructure** is a data model to describe a structure of an FSM of the FSM component. **FsmStructure** is used to specify the name and description format of an FSM. Detail usage is explained in 7.2.5.3, "ExtendedFsmService interface."

#### **Attributes**

name: String	A name of the FSM.
structure: String	A string formatted description of the structure of the FSM.
event_profiles: FsmEventProfile[]	An array of FsmEventProfile.
properties: NameValue	Additional properties of the <b>FsmStructure</b> .

#### **Properties**

Names of properties of **FsmStructure** have the dot-separated prefix "fsm\_structure."

Description format property of the structure of the FSM	The format of the <b>structure</b> attribute
name	fsm_structure.format
value	The specified format name of structure (ex. scxml, xmi).

#### **Associations**

No additional associations.

#### 7.2.5.3 ExtendedFsmService interface

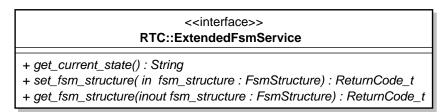


Figure 7.13 - ExtendedFsmService

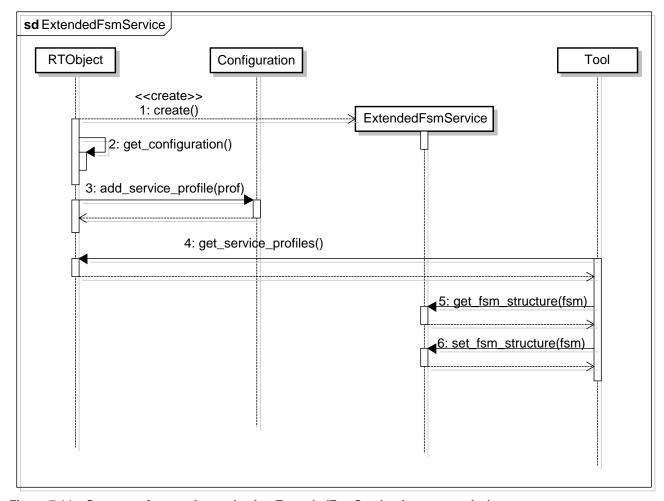


Figure 7.14 – Sequence for creating and using ExtendedFsmService (non-normative)

#### **Description**

**ExtendedFsmService** is an interface to set and get the structure of an FSM in the FSM component from others. This is created by a target RTC as a SDO service and added to its own configuration. A non-normative usage is shown as Figure 7.14. Tools get the reference of an **ExtendedFsmService** via configuration of the target RTC. After getting the **ExtendedFsmService**, tools can get and set the **FsmStructure** of the target RTC.

#### **Operations**

NOT CHILDUT GLATON: ZILING		This operation returns the current state of an FSM in the target FSM component.
get_fsm_structure(inout ReturnCode_t		This operation returns the structure of an FSM in the target FSM component. <b>ExtendedFsmService</b> returns the name, structure with format specified by fsm_structure.format and <b>EventProfiles</b> . RTCs may return UNSUPPORTED if this operation is not implemented.
set_fsm_structure(in ReturnCode_t		This operation sets an <b>FsmStructure</b> to the target component. Then the target component reconfigures its FSM structure such as transition rules according to the values of the given fsm_structure. RTCs may return UNSUPPORTED if this operation is not implemented.

#### **Attributes**

No additional attributes.

#### **Associations**

No additional associations.

#### 7.2.6 Data Port

RTC specification provides the definition of **PortService** for RTCs as an interface to communicate each other. As Figure 7.15 shows, however, **PortService** doesn't provide the method to send and receive a certain data type between RTCs. Thus, this specification adds the following data and service models for that purpose.

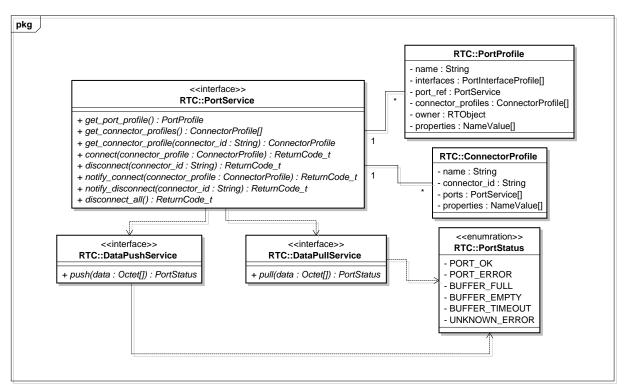


Figure 7.15 - Overview of DataPushService and DataPullService PIM

In the FSM4RTC PIM, two types of communication models are assumed. One is "Sender-push" model and the other is "Receiver-pull" model (Figure 7.16). Figure 7.17 shows how interfaces and data models collaborate to realize these communication models. As Figure 7.17, in the "Sender-push" model, an out port writes data to the buffer of a connector. And then the data is pushed to the buffer of **DataPushService**. Finally an in port reads the data from **DataPushService**. On the other hand, in the "Receiver-pull" model, when an in port calls "read", the data written by an out port to the buffer of **DataPullService** is pulled from a connector and returned to the in port. "Receiver-pull" model is used to minimize the network communications between senders and receivers by pulling the data when it's required.

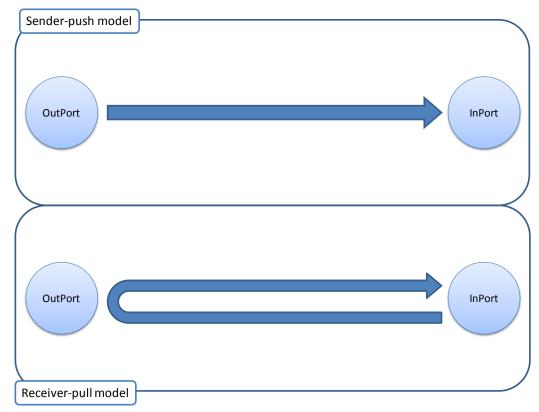


Figure 7.16 – Communication model of data port (non-normative)

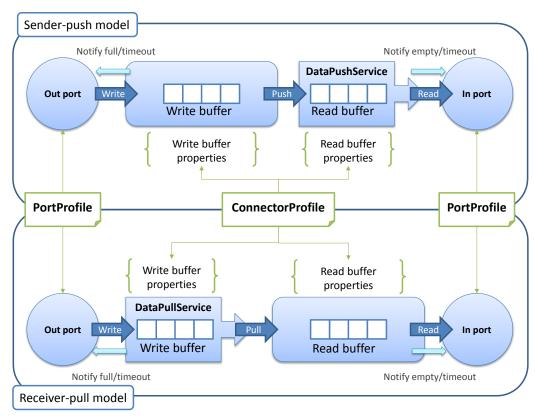


Figure 7.17 – Concept model of data port (non-normative)

#### 7.2.6.1 PortStatus

<enumration>>
RTC::PortStatus

- PORT\_OK
- PORT\_ERROR
- BUFFER\_FULL
- BUFFER\_EMPTY
- BUFFER\_TIMEOUT
- UNKNOWN\_ERROR

Figure 7.18 – PortStatus

#### **Description**

PortStatus is an enumeration type to classify result of operations of DataPushService and DataPullService.

#### **Attributes**

PORT OK	Enumeration to specify that the result of an action of the data port has
PORT_OR	been success.
DODT EDDOD	Enumeration to specify that the result of an action of the data port has
PORT_ERROR	been failed.
BUFFER_FULL	Enumeration to notify that the buffer of the data port is full.
BUFFER_EMPTY	Enumeration to notify that the buffer of the data port is empty.
BUFFER_TIMEOUT	Enumeration to notify that the write or read from buffer of the data port
	is timeout.
UNKNOWN ERROR	Enumeration to specify that the result of an action of the data port has
UNKNOWN_ERROR	been failed with unknown error.

#### **Associations**

No additional associations.

#### 7.2.6.2 PortProfile [RTC]

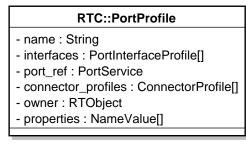


Figure 7.19 - PortProfile

#### **Description**

**PortProfile** is defined in [RTC] describe profiles of a port of an RTC. This specification extends **PortProfile** using the properties attribute as follows. These properties are used to declare supported types of communications of the port.

#### **Properties**

Properties of **PortProfile** are used to declare supported types of data ports provided by **PortService**. Names of properties have the dot-separated prefix "dataport". Each property may have comma-separated multiple values. This sub clause defines the minimum set of values of each property to realize interoperability among RTCs. Implementations may support additional values for each property. For example, dataport.interface\_type property of an implementation which supports DDS interface includes "dds".

#### **Dataflow type property**

Property to define supported data communication models

name	value	description	
dataport.dataflow_type	push	If this value exists, sender-push model is supported.	
	pull	If this value exists, receiver-pull model is supported.	

#### IO mode property

Property to define supported IO modes to write data

Ť		
name	value	description
dataport.io_mode	block	If this value exists, block mode is supported. In block mode, write method of an out
		port is blocked until the data has been pushed to <b>DataPushService</b> .
	nonblock	If this value exists, nonblock mode is supported. In nonblock mode, write method of
		an out port returns immediately.

#### Data type property

Property to define the data type used in data ports. PortService sets the same data type for all provided data ports

name	value	description
dataport.data type	string	A data type as <b>CORBA::RepositoryID</b> .

#### Interface type property

Property to define the interface type(s) of a data port

Troperty to define the interrace type(s) of a data port				
name	value	description		
dataport.interface_type	string	corba. If this value exists, CORBA interface is supported.		

#### Marshaling type property

Property to define the supported marshaling type(s) of data

Troperty to define the supported marshalling type(s) or data				
name	value	description		
dataport.marshaling type	string	If this value exists, CDR is supported.		

#### Timestamp policy property

Property to define the supported timestamp policies

name	value	description
dataport.timestamp_policy	on_write	If this value exists, a timestamp can be set when an out port writes a data.
	on_send	If this value exists, a timestamp can be set before a data is pushed to
		DataPushService or pulled from DataPullService.
	on_received	If this value exists, a timestamp can be set after a data is pushed to
		DataPushService or pulled from DataPullService.
	on_read	If this value exists, a timestamp can be set when an in port reads a data.
	none	If this value exists, RTCs don't set any timestamp.

#### Write buffer length property

Property to define the default length of the write buffer

name	value	description
dataport.write.buffer.length	string	A positive integer to define the length of the write buffer.

#### Write buffer full policy property

Property to define the supported policies when the write buffer is full.

name	value	description
dataport.write.buffer.full_policy	overwrite	If this value exists, <b>overwrite</b> policy is supported. As <b>overwrite</b> policy, a data is over written when the write buffer is full.
do_nothii		If this value exists, do_nothing policy is supported. As do_nothing policy, a data is not written when the write buffer is full.
	block	If this value exists, block policy is supported. As block policy, writing to the write buffer is blocked until the write buffer is available.

#### Write buffer timeout property

Property to define default timeout for block policy of the write buffer

1		1 ,
name	value	description
dataport.write.buffer.timeout	string	Timeout of blocking [s]

#### Read buffer length property

Property to define the default length of the read buffer

name	Vä	alue	description
dataport.read.buff	er.lenath st	trina	A positive integer to define the length of the read buffer.

#### Read buffer empty policy property

Property to define the supported policies when the read buffer is empty

		• •
name	value	description
dataport.read.buffer.empty_policy	read_back	If this value exists, read_back policy is supported. As
		read_back policy, the read method of an in port returns the last
		data when the read buffer is empty.
	do_nothing	If this value exists, do_nothing policy is supported. As
		do_nothing policy, the read method of an in port returns nothing
		when the read buffer is empty.
	block	If this value exists, block policy is supported. As block policy, the
		read method of an in port blocks until the read buffer is available.

#### Read buffer timeout property

Property to define the default timeout for block policy of the read buffer

name	value	description
dataport.read.buffer.timeout	string	Timeout of blocking [s]

#### Read buffer queue policy property

Property to define the supported queue policies of the read buffer

name	value	description
dataport.read.buffer.queue_policy	all	If this value exists, all policy is supported. As all policy, all queued data
		in the read buffer is read at once.
	fifo	If this value exists, fifo policy is supported. As fifo policy, queued data in
		the read buffer is read with FIFO order.
	new	If this value exists, new policy is supported. As new policy, the latest
		data in the read buffer is read.

#### 7.2.6.3 ConnectorProfile [RTC]

RTC::ConnectorProfilename : Stringconnector\_id : Stringports : PortService[]properties : NameValue[]

Figure 7.20 - ConnectorProfile

#### **Description**

**ConnectorProfile** is defined in [RTC] to contain information for connecting the ports of collaborating RTCs. This specification extends **ConnectorProfile** using the **properties** attribute as follows. These properties are used to direct a port to provide the interface with specified configuration. If the configuration is acceptable for the port, then an instance of required interface is created and the **PortService::connect** operation shall return **ReturnCode\_t::OK**. If the port is unable to provide the interface the **PortService::connect** operation shall return

**ReturnCode t::BAD PARAMETER** (Figure 7.21). The acceptable configurations are defined as properties of

#### PortProfile (Sub clause 7.2.6.2).

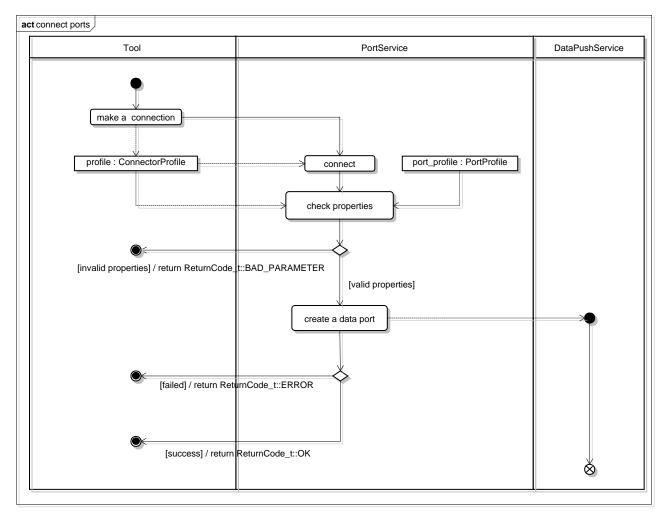


Figure 7.21 – Workflow of connection operations (non-normative)

#### **Properties**

Properties of **ConnectorProfile** are used to request **PortService** to provide a specific type of data port between RTCs. Names of properties have the dot-separated prefix "dataport". Each property must have a single value.

#### Dataflow type property

Property to specify the requested data communication model

name	value	description
dataport.dataflow_type	push	
	pull	

#### IO mode property

Property to specify the requested IO mode to push or pull data

name	value	description
dataport.io_mode	block	If this value exists, block mode is supported. In block mode, write method of an out port is blocked until the data has been pushed to <b>DataPushService</b> .
	nonblock	If this value exists, nonblock mode is supported. In nonblock mode, write method of an out port returns immediately.

#### Interface type property

Property to specify the requested interface type of a data port

name	value	description
dataport.interface_type	string	corba

#### Marshaling type property

Property to specify the requested marshaling type of a data

name	value	description
dataport.marshaling_type	string	cdr

#### Timestamp policy property

Property to specify the requested timestamp policy

reports to specify the requested timestamp pones					
name	value	description			
dataport.timestamp_policy	on_write				
	on_send				
	on_received				
	on_read				
	none				

#### Write buffer length property

Property to specify the requested length of the write buffer

name	value	description
dataport.write.buffer.length	string	A positive integer to define the default length of the write buffer.

#### Write buffer full policy property

Property to specify the requested policy when the write buffer is full.

name	value	description
dataport.write.buffer.full_policy	overwrite	
	do_nothing	
	block	
	on_read	
	none	

#### Write buffer timeout property

Property to specify default timeout for block policy of the write buffer

name	value	description
dataport.write.buffer.timeout	string	Timeout of blocking [s]

#### Read buffer length property

Property to specify the default length of the read buffer

name	value	description
dataport.read.buffer.length	string	A positive integer to define the default length of the read buffer.

#### Read buffer empty policy property

Property to specify the supported policies when the read buffer is empty

name	value	description
dataport.read.buffer.empty_policy	read_back	
	do_nothing	
	block	

#### Read buffer timeout property

Property to specify the default timeout for block policy of the read buffer

name	value	description
dataport.read.buffer.timeout	string	Timeout of blocking [s]

#### Read buffer queue policy property

Property to specify the supported queue policies of the read buffer

name	value	description
dataport.read.buffer.queue_policy	all	
	fifo	
	new	

#### FSM event name property

Property to bind an event name and a data port

name	value	description
dataport.fsm_event_name	string	The name of the event bound with the data port as text format.

#### 7.2.6.4 DataPushService interface



Figure 7.22 - DataPushService

#### **Description**

**DataPushService** is an interface to push an array of **Octet** to the target port with a specified binary format such as Common Data Representation (CDR) format. Figure 7.18 shows a non-normative example of a sequence diagram to create and use **DataPushService**.

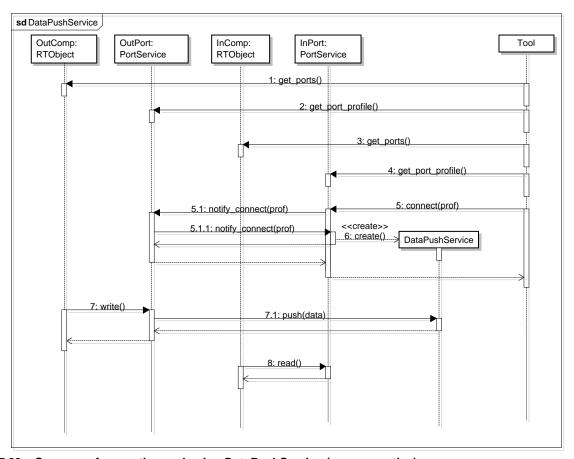


Figure 7.23 – Sequence for creating and using DataPushService (non-normative)

#### **Operations**

push(in Octet[] data): PortStatus	This operation pushes an array of <b>Octet</b> to the he target port with a specified binary format.

#### **Attributes**

No additional attributes.

#### **Associations**

No additional associations.

#### 7.2.6.5 DataPullService interface

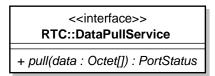


Figure 7.24 - DataPullService

#### **Description**

**DataPullService** is an interface to pull array of **Octet** from the target port with a specified binary format such as Common Data Representation (CDR) format. Figure 7.20 shows a non-normative example of a sequence diagram to create and use **DataPullService**.

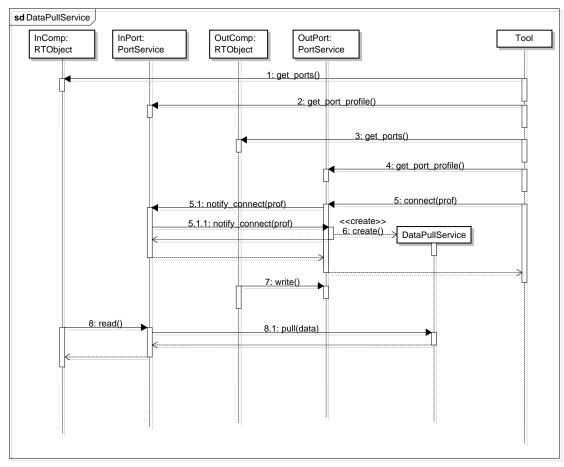


Figure 7.25 – Sequence for creating and using DataPullService (non-normative)

# **Operations**

Dullon Ocielli oalar Pousialis	This operation pulls an array of Octet from the he target port with a specified binary format.

#### **Attributes**

No additional attributes.

#### **Associations**

No additional associations.

### 7.3 OMG IDL Platform Specific Model (PSM)

The OMG IDL PSM is provided by means of the IDL that defines the interface an application can use to interact with the Service.

#### 7.3.1 Overview

This sub clause introduces a CORBA specific model for the Finite State Machine Component for RTC (FSM4RTC) Platform Independent Model (PIM) defined in 7.2.

The FSM4RTC PIM defines the interfaces and necessary data structures. In the Platform Specific Model (PSM) these interfaces and the data structures used in the individual methods are mapped according to a CORBA IDL specification. The complete IDL specification is presented in Annex A.

An interface defined in the FSM4RTC PIM is mapped to a CORBA interface. An operation in a PIM interface is mapped to a CORBA operation. The other data types in the FSM4RTC PIM are mapped to the non-interface types in CORBA IDL. The CORBA IDL PSM is compliant with the IDL style guide [1].

In the CORBA IDL PSM, all interfaces as defined in the FSM4RTC PIM are directly mapped to CORBA interfaces. The IDL specification includes corresponding interface declarations. Additionally, all data structures used in the methods of these interfaces are also defined in the IDL specification.

The FSM4RTC IDL specification includes the following interface declarations:

- · interface ComponentObserver
- · interface ExtendedFsmService
- · interface DataPushService
- · interface DataPullService

Addition to the interfaces, data structures that are used as parameters in interface methods have to be defined in the PSM.

#### 7.3.2 Basic Types

Basic types (see 7.2.3) shall map to the corresponding IDL types as follows.

#### 7.3.2.1 String [UML]

String is mapped to string.

#### 7.3.2.2 Octet [RTC]

Octet is mapped to octet

#### 7.3.2.3 ReturnCode\_t [RTC]

ReturnCode\_t is mapped to RTC::ReturnCode\_t from RTC.idl [RTC]

#### 7.3.2.4 NameValue [SDO]

NameValue is mapped to SDOPackage::NameValue from SDOPackage.idl [SDO].

NameValue[] is mapped to SDOPackage::NVList from SDOPackage.idl [SDO].

#### 7.3.3 RTC module

The interfaces and data structures defined in the CORBA PSM belong to module RTC.

#### 7.3.4 Data Types

This section defines data structures that are used as parameters in FSM4RTC interface methods.

```
typedef SDOPackage::NVList NVList;
typedef sequence<octet> OctetSeq;
enum StatusKind {
   COMPONENT_PROFILE,
   RTC_STATUS,
   EC_STATUS,
   PORT_PROFILE,
   CONFIGURATION,
   RTC_HEARTBEAT,
   EC_HEARTBEAT,
   FSM_PROFILE,
   FSM_STATUS,
   FSM_STRUCTURE,
   USER_DEFINED,
   STATUS_KIND_NUM
};
struct FsmEventProfile {
   string name;
   string data_type;
};
typedef sequence<FsmEventProfile> FsmEventProfileList;
```

```
struct FsmStructure {
    string name;
    string structure;
    FsmEventProfileList event_profiles;
    NVList properties;
}

enum PortStatus {
    PORT_OK,
    PORT_ERROR,
    BUFFER_FULL,
    BUFFER_EMPTY,
    BUFFER_TIMEOUT,
    UNKNOWN_ERROR
}
```

#### 7.3.5 ComponentObserver

#### 7.3.5.1 ComponentObserver interface

The ComponentObserver interface is mapped to a CORBA interface. The ComponentObserver interface supports an operation, update\_status, which allows getting the list of organizations associated with the object implementing this interface.

```
interface ComponentObserver : SDOPackage::SDOService {
    oneway void update_status(in StatusKind status_kind, in string hint);
}
```

#### 7.3.6 ExtendedFsmService

#### 7.3.6.1 ExtendedFsmService interface

```
interface ExtendedFsmService : SDOPackage::SDOService {
    string get_current_state();
    ReturnCode t set fsm structure(in FsmStructure fsm structure);
```

```
ReturnCode_t get_fsm_structure(inout FsmStructure fsm_structure);
}

7.3.7 Data Port

7.3.7.1 DataPushService interface
   interface DataPushService {
      PortStatus push(in OctetSeq data);
   }

7.3.7.2 DataPullService interface
   interface DataPullService {
      PortStatus pull(out OctetSeq data);
   }
```

# Annex A: OMG IDL

(normative)

#### **A.1** ComponentObserver.idl

```
#ifndef _COMPONENT_OBSERVER_IDL_
#define _COMPONENT_OBSERVER_IDL_
#include <SDOPackage.idl>
#pragma prefix "omg.org"
module RTC
{
   enum StatusKind
       COMPONENT PROFILE,
       RTC_STATUS,
       EC_STATUS,
       PORT PROFILE,
       CONFIGURATION,
       RTC HEARTBEAT,
       EC_HEARTBEAT,
       FSM_PROFILE,
       FSM_STATUS,
       FSM_STRUCTURE,
       USER_DEFINED,
       STATUS KIND NUM
   #pragma version StatusKind 1.0
   interface ComponentObserver : SDOPackage::SDOService
   {
       oneway void update_status(in StatusKind status_kind,
                               in string
                                          hint);
   #pragma version ComponentObserver 1.0
};
#endif // _COMPONENT_OBSERVER_IDL_
```

#### A.2 ExtendedFsmService.idl

```
#ifndef _EXTENDED_FSM_SERVICE_IDL_
#define _EXTENDED_FSM_SERVICE_IDL_
#include <RTC.idl>
#pragma prefix "omg.org"
module RTC
{
    struct FsmEventProfile
    {
        string name;
        string data_type;
    #pragma version FsmEventProfile 1.0
    typedef sequence<FsmEventProfile> FsmEventProfileList;
    struct FsmStructure
    {
        string name;
        string structure;
        FsmEventProfileList event_profiles;
        NVList properties;
    #pragma version FsmStructure 1.0
    interface ExtendedFsmService : SDOPackage::SDOService
    {
        string get_current_state();
        ReturnCode_t set_fsm_structure(in FsmStructure fsm_structure);
        FsmStructure get_fsm_structure(intout FsmStructure fsm_structure);
    };
    #pragma version ExtendedFsmService 1.0
};
#endif // _EXTENDED_FSM_SERVICE_IDL_
```

#### A.3 DataPort.idl

```
#ifndef _DATA_PORT_IDL_
#define _DATA_PORT_IDL_
#pragma prefix "omg.org"
module RTC
{
   enum PortStatus
   {
       PORT_OK,
       PORT ERROR,
       BUFFER_FULL,
       BUFFER_EMPTY,
       BUFFER TIMEOUT,
       UNKNOWN_ERROR
   #pragma version PortStatus 1.0
   typedef sequence<octet> OctetSeq;
   interface DataPushService
       PortStatus push(in OctetSeq data);
   #pragma version DataPushService 1.0
   interface DataPullService
       PortStatus pull(out OctetSeq data);
   #pragma version DataPullService 1.0
};
#endif // _DATA_PORT_IDL_
```

# **Annex B: References**

(non-normative)

- [1] OMG IDL Style Guide, ab/98-06-03
- [2] XML Metadata Interchange, http://www.omg.org/spec/XMI
- [3] SCXML State Chart XML, http://www.w3.org/TR/scxml/