

Phenotype and Genotype Object Model (PAGE-OM)

Version 1.0 - July 2010

OMG Document Number: formal/2010-07-01 Standard document URL: http://www.omg.org/spec/PAGE-OM/1.0 Associated File(s): dtc/2009-08-02: http://www.omg.org/spec/PAGE-OM/20090801 PAGE-OM_EAP PAGE-OM_uml_2.1_xmi_2.1.xml dtc/2009-08-07: http://www.omg.org/spec/PAGE-OM/20090802 09-08-07.xml dtc/2009-08-08: http://www.omg.org/spec/PAGE-OM/20090803 basictypes.xsd bref.xsd fuge.xsd page-om.xsd snp.xsd Copyright © 2008, JBIC (Japan Biological Informatics Consortium) Copyright © 2010, Object Management Group

USE OF SPECIFICATION - TERMS, CONDITIONS & NOTICES

The material in this document details an Object Management Group specification in accordance with the terms, conditions and notices set forth below. This document does not represent a commitment to implement any portion of this specification in any company's products. The information contained in this document is subject to change without notice.

LICENSES

The companies listed above have granted to the Object Management Group, Inc. (OMG) a nonexclusive, royalty-free, paid up, worldwide license to copy and distribute this document and to modify this document and distribute copies of the modified version. Each of the copyright holders listed above has agreed that no person shall be deemed to have infringed the copyright in the included material of any such copyright holder by reason of having used the specification set forth herein or having conformed any computer software to the specification.

Subject to all of the terms and conditions below, the owners of the copyright in this specification hereby grant you a fullypaid up, non-exclusive, nontransferable, perpetual, worldwide license (without the right to sublicense), to use this specification to create and distribute software and special purpose specifications that are based upon this specification, and to use, copy, and distribute this specification as provided under the Copyright Act; provided that: (1) both the copyright notice identified above and this permission notice appear on any copies of this specification; (2) the use of the specifications is for informational purposes and will not be copied or posted on any network computer or broadcast in any media and will not be otherwise resold or transferred for commercial purposes; and (3) no modifications are made to this specification. This limited permission automatically terminates without notice if you breach any of these terms or conditions. Upon termination, you will destroy immediately any copies of the specifications in your possession or control.

PATENTS

The attention of adopters is directed to the possibility that compliance with or adoption of OMG specifications may require use of an invention covered by patent rights. OMG shall not be responsible for identifying patents for which a license may be required by any OMG specification, or for conducting legal inquiries into the legal validity or scope of those patents that are brought to its attention. OMG specifications are prospective and advisory only. Prospective users are responsible for protecting themselves against liability for infringement of patents.

GENERAL USE RESTRICTIONS

Any unauthorized use of this specification may violate copyright laws, trademark laws, and communications regulations and statutes. This document contains information which is protected by copyright. All Rights Reserved. No part of this work covered by copyright herein may be reproduced or used in any form or by any means--graphic, electronic, or mechanical, including photocopying, recording, taping, or information storage and retrieval systems--without permission of the copyright owner.

DISCLAIMER OF WARRANTY

WHILE THIS PUBLICATION IS BELIEVED TO BE ACCURATE, IT IS PROVIDED "AS IS" AND MAY CONTAIN ERRORS OR MISPRINTS. THE OBJECT MANAGEMENT GROUP AND THE COMPANIES LISTED ABOVE MAKE NO WARRANTY OF ANY KIND, EXPRESS OR IMPLIED, WITH REGARD TO THIS PUBLICATION, INCLUDING BUT NOT LIMITED TO ANY WARRANTY OF TITLE OR OWNERSHIP, IMPLIED WARRANTY OF MERCHANTABILITY OR WARRANTY OF FITNESS FOR A PARTICULAR PURPOSE OR USE. IN NO EVENT SHALL THE OBJECT MANAGEMENT GROUP OR ANY OF THE COMPANIES LISTED ABOVE BE LIABLE FOR ERRORS CONTAINED HEREIN OR FOR DIRECT, INDIRECT, INCIDENTAL, SPECIAL, CONSEQUENTIAL, RELIANCE OR COVER DAMAGES, INCLUDING LOSS OF PROFITS, REVENUE, DATA OR USE, INCURRED BY ANY USER OR ANY THIRD PARTY IN CONNECTION WITH THE FURNISHING, PERFORMANCE, OR USE OF THIS MATERIAL, EVEN IF ADVISED OF THE POSSIBILITY OF SUCH DAMAGES.

The entire risk as to the quality and performance of software developed using this specification is borne by you. This disclaimer of warranty constitutes an essential part of the license granted to you to use this specification.

RESTRICTED RIGHTS LEGEND

Use, duplication or disclosure by the U.S. Government is subject to the restrictions set forth in subparagraph (c) (1) (ii) of The Rights in Technical Data and Computer Software Clause at DFARS 252.227-7013 or in subparagraph (c)(1) and (2) of the Commercial Computer Software - Restricted Rights clauses at 48 C.F.R. 52.227-19 or as specified in 48 C.F.R. 227-7202-2 of the DoD F.A.R. Supplement and its successors, or as specified in 48 C.F.R. 12.212 of the Federal Acquisition Regulations and its successors, as applicable. The specification copyright owners are as indicated above and may be contacted through the Object Management Group, 140 Kendrick Street, Needham, MA 02494, U.S.A.

TRADEMARKS

MDA®, Model Driven Architecture®, UML®, UML Cube logo®, OMG Logo®, CORBA® and XMI® are registered trademarks of the Object Management Group, Inc., and Object Management GroupTM, OMGTM, Unified Modeling LanguageTM, Model Driven Architecture LogoTM, Model Driven Architecture DiagramTM, CORBA logosTM, XMI LogoTM, CWMTM, CWM LogoTM, IIOPTM, IMMTM, MOFTM, OMG Interface Definition Language (IDL)TM, and OMG Systems Modeling Language (OMG SysML)TM are trademarks of the Object Management Group. All other products or company names mentioned are used for identification purposes only, and may be trademarks of their respective owners.

COMPLIANCE

The copyright holders listed above acknowledge that the Object Management Group (acting itself or through its designees) is and shall at all times be the sole entity that may authorize developers, suppliers and sellers of computer software to use certification marks, trademarks or other special designations to indicate compliance with these materials.

Software developed under the terms of this license may claim compliance or conformance with this specification if and only if the software compliance is of a nature fully matching the applicable compliance points as stated in the specification. Software developed only partially matching the applicable compliance points may claim only that the software was based on this specification, but may not claim compliance or conformance with this specification. In the event that testing suites are implemented or approved by Object Management Group, Inc., software developed using this specification may claim compliance or conformance with the specification only if the software satisfactorily completes the testing suites.

OMG's Issue Reporting Procedure

All OMG specifications are subject to continuous review and improvement. As part of this process we encourage readers to report any ambiguities, inconsistencies, or inaccuracies they may find by completing the Issue Reporting Form listed on the main web page *http://www.omg.org*, under Documents, Report a Bug/Issue (http://www.omg.org/technology/agreement.htm).

Table of Contents

Preface	V
1 Scope 1	1
2 Conformance1	1
3 Normative References 1	1
4 Terms and Definitions2	2
5 Supporting Organizations2	2
5.1 Acknowledgements3	3
6 Introduction5	5
7 Platform Independent Model7	7
7.1 Model Diagrams8	3
7.2 Detailed Model Documentation 18 7.2.1 Model Documentation 18 7.2.1.1 PAGE-OM 18 7.2.1.2 Abstract_observable_feature 19 7.2.1.3 Abstract_observable_feature 19 7.2.1.4 Abstract_population 21 7.2.1.5 Abstract_run 22 7.2.1.6 Abstract_value 22 7.2.1.7 Algorithm 23 7.2.1.8 Assayed_genomic_genotype 24 7.2.1.9 Association_study 26 7.2.1.10 Band_size 26 7.2.1.11 Boolean 27 7.2.1.12 Conclusion 27 7.2.1.13 Consensus_genomic_genotype 28 7.2.1.14 Constraint 29	88991223466778
7.2.1.14 Constraint 29 7.2.1.15 Defining_feature 30 7.2.1.16 Enum 30 7.2.1.17 Environment_feature 31 7.2.1.18 Error 31 7.2.1.19 Evidence 32 7.2.1.20 Evidence_code 33 7.2.1.21 Experiment_result 34 7.2.1.22 Float_value 35 7.2.1.23 Frequency 36	0 1 1 3 4 5

7.2.1.24 Frequency_set	38
7.2.1.25 Functional_change	38
7.2.1.26 Gene_based_haplotype	39
7.2.1.27 Genic_variation	40
7.2.1.28 Genomic_allele	41
7.2.1.29 Genomic_allele_population_frequency	42
7.2.1.30 Genomic_gene_structure	
7.2.1.31 Genomic_genotype_population_frequency	
7.2.1.32 Genomic_haplotype	
7.2.1.33 Genomic_haplotype_population_frequency	
7.2.1.34 Genomic_observation	
7.2.1.35 Genomic_variation	
7.2.1.36 Genotype_phenotype_correlation_experiment	
7.2.1.37 Haplotype_block	
7.2.1.38 Haplotype_derivation_methods	
7.2.1.39 Haplotype_derivation_methods	
7.2.1.40 Heterozygosity	
7.2.1.41 Hypothesis	
7.2.1.43 Integer_value	
7.2.1.44 Latent_genotype	
7.2.1.45 Latent_genotype_specification	
7.2.1.46 Lifestyle_feature	
7.2.1.47 Location_on_plate	
7.2.1.48 Melting_temperature	
7.2.1.49 Molecular_sample	
7.2.1.50 Multi_variation_assay	
7.2.1.51 Neighbour_variation	
7.2.1.52 Numeric_value	
7.2.1.53 Observable_feature	
7.2.1.54 Observable_feature_category	
7.2.1.55 Observation_method	
7.2.1.56 Observed_value	68
7.2.1.57 Page	
7.2.1.58 Panel	75
7.2.1.59 Phenotype_disease_category	76
7.2.1.60 Phenotype_feature	
7.2.1.61 Plate	77
7.2.1.62 Reference_genomic_location	
7.2.1.63 Reference_genomic_location_in_assembly	79
7.2.1.64 Run	
7.2.1.65 Set_of_haplotypes	80
7.2.1.66 String_value	
7.2.1.67 Structural_change	
7.2.1.68 Study	
7.2.1.69 Time_accuracy	
7.2.1.70 Transcription_change	
7.2.1.71 Translation_change	
7.2.1.72 Unit	
7.2.1.73 Value	
7.2.1.74 Value_range	

7.2.1.75 Variation_assay	88
7.2.1.76 FUGE	
7.2.1.77 Ontology_source	90
7.2.1.78 Ontology_term	
7.2.1.79 BasicTypes	
7.2.1.80 anySimpleType	
7.2.1.81 anyType	
7.2.1.82 anyURI	
7.2.1.83 boolean	
7.2.1.84 date	
7.2.1.85 dateTime	
7.2.1.86 decimal	
7.2.1.87 double	
7.2.1.88 float	
7.2.1.89 int	
7.2.1.90 integer	
7.2.1.91 long	
7.2.1.92 short	
7.2.1.92 short	
7.2.1.93 stilling	
7.2.1.95 SNP	
7.2.1.96 Anatomic_location	
7.2.1.97 Annotation	
7.2.1.98 CDS	
7.2.1.99 Contributor	
7.2.1.100 Cytogenetic_location	
7.2.1.101 Cytogenetic_map	
7.2.1.102 Db_xref	
7.2.1.103 Exon	
7.2.1.104 Gene_product_change	
7.2.1.105 Genetic_location	
7.2.1.106 Genetic_map	
7.2.1.107 Genomic_reference_allele	
7.2.1.108 Geographic_location	
7.2.1.109 Identifiable	
7.2.1.110 Locatable	
7.2.1.111 Location	
7.2.1.112 Мар	113
7.2.1.113 Methodology	114
7.2.1.114 Oligo	115
7.2.1.115 Ordered_location	115
7.2.1.116 Ordered_map	
7.2.1.117 Organization	
7.2.1.118 Person	
7.2.1.119 Physical_map	
7.2.1.120 Reference_genomic_assembly	
7.2.1.121 Reference_genomic_landmark	
7.2.1.122 Residue_change	
7.2.1.123 Sequence	
7.2.1.124 Sequence_map	
7.2.1.125 Subject_descriptor	

7.2.1.126 Taxon	125
7.2.1.127 BREF	126
7.2.1.128 Article	126
7.2.1.129 Bibliographic_reference	127
7.2.1.130 Bibref_description	130
7.2.1.131 Bibref_scope	
7.2.1.132 Bibref_subject	132
7.2.1.133 Book	
7.2.1.134 Book_article	
7.2.1.135 Distributor	134
7.2.1.136 Entry_status	
7.2.1.137 Journal	
7.2.1.138 Journal_article	
7.2.1.139 Patent	
7.2.1.140 Proceeding	
7.2.1.141 Provider	
7.2.1.142 Publication	
7.2.1.143 Service	
7.2.1.144 Source	
7.2.1.145 Tech_report	
7.2.1.146 Thesis	
7.2.1.147 Web_resource	142
8 Platform Specific Model	145
Annex A Accompanying Files	147
Annex B References	149
Annex C Glossary	151
Index	159

Preface

About the Object Management Group

OMG

Founded in 1989, the Object Management Group, Inc. (OMG) is an open membership, not-for-profit computer industry standards consortium that produces and maintains computer industry specifications for interoperable, portable and reusable enterprise applications in distributed, heterogeneous environments. Membership includes Information Technology vendors, end users, government agencies and academia.

OMG member companies write, adopt, and maintain its specifications following a mature, open process. OMG's specifications implement the Model Driven Architecture® (MDA®), maximizing ROI through a full-lifecycle approach to enterprise integration that covers multiple operating systems, programming languages, middleware and networking infrastructures, and software development environments. OMG's specifications include: UML® (Unified Modeling Language[™]); CORBA® (Common Object Request Broker Architecture); CWM[™] (Common Warehouse Metamodel); and industry-specific standards for dozens of vertical markets.

More information on the OMG is available at <u>http://www.omg.org/.</u>

OMG Specifications

As noted, OMG specifications address middleware, modeling and vertical domain frameworks. A catalog of all OMG Specifications is available from the OMG website at:

http://www.omg.org/technology/documents/spec_catalog.htm

Specifications within the Catalog are organized by the following categories:

OMG Modeling Specifications

- UML
- MOF
- XMI
- CWM
- Profile specifications.

OMG Middleware Specifications

- CORBA/IIOP
- IDL/Language Mappings
- Specialized CORBA specifications
- CORBA Component Model (CCM).

Platform Specific Model and Interface Specifications

CORBAservices

- CORBAfacilities
- OMG Domain specifications
- OMG Embedded Intelligence specifications
- OMG Security specifications.

All of OMG's formal specifications may be downloaded without charge from our website. (Products implementing OMG specifications are available from individual suppliers.) Copies of specifications, available in PostScript and PDF format, may be obtained from the Specifications Catalog cited above or by contacting the Object Management Group, Inc. (as of January 16, 2006) at:

OMG Headquarters 140 Kendrick Street Building A, Suite 300 Needham, MA 02494 USA Tel: +1-781-444-0404 Fax: +1-781-444-0320 Email: <u>pubs@omg.org</u>

Certain OMG specifications are also available as ISO standards. Please consult http://www.iso.org

Issues

The reader is encouraged to report any technical or editing issues/problems with this specification to <u>http://www.omg.org/</u> <u>technology/agreement.htm</u>.

1 Scope

PAGE-OM provides a timely, robust, and useful data model, sufficiently developed and tested to justify formal registration and deployment to the many and various communities engaged in genotype-phenotype data handling.

2 Conformance

The normative parts of this specification are:

- Platform independent model (Chapter 7), expressed in the attached XML file created according to XMI format rules, v2.1, using program Enterprise Architect (http://www.sparxsystems.com/), version 7.5.847, UML version 2.1.
- Platform specific model (Chapter 8), representing an XML-based data exchange format, defined by an XML Schema definition.

Any implementation using or producing data exchange format defined by the Platform specific model defined by this specification is considered complying with this specification.

Any platform specific model that is derived from the platform independent model defined by this specification is also considered compliant.

If there is any inconsistency, or discrepancy between generality and specificity, between the platform independent and platform specific model, the platform specific model has precedence.

The normative parts are expressed in the accompanying files in a document whose number is given in Annex A (or elsewhere in this document). Parts of these files may also appear in the explanatory text of this document. If they do and if there are some differences or discrepancies, the content of the normative accompanying files has precedence.

Regarding the use of ontology, it is not normative to use the ones listed in Chapter 7's "Ontology" section, but it is highly suggested. The reason why this specification is not stricter about it is the reflection of the fact that ontology is a moving target in the bio-community and insisting on using only specific ones, may harm the usability of this specification.

3 Normative References

There are no normative references associated with this specification.

4 Terms and Definitions

BQS	Bibliographic Query Service
CDS	Coding sequence
DNA	Deoxyribonucleic acid
GO	Gene Ontology
HUGO	Human Genome Organisation
ICIS	International Crop Information System
LD	linkage disequilibrium
LSID	Life Sciences Identifier
PCR	Polymerase chain reaction
RNA	Ribonucleic acid
SNP	Single Nucleotide Polymorphism

5 Supporting Organizations

The following organizations have been involved in the process of developing, prototyping, financing this project, and/or reviewing this specification. The authors thank them for participating and giving their valuable input.

- AXIOHELIX Co., Ltd.
- Centre for Health Informatics and Multiprofessional Education, UK
- Cold Spring Harbor Laboratory (CSHL), USA
- FUJITSU Limited
- Graduate School of Medicine, University of Tokyo, Japan
- Institute for Molecular Medicine Finland, University of Helsinki, Finland
- Institute of Genomics & Integrative Biology (IGIB), India
- Japan Science and Technology Agency (JST), Japan
- Medical Institute of Bioregulation, Kyushu University, Japan
- Mie University Life Science Research Center, Japan
- Ministry of Economy, Trade and Industry
- MITSUI KNOWLEDGE INDUSTRY CO., LTD.
- National Center for Biotechnology Information (NCBI), USA
- National Institute of Genetics (NIG), Japan
- NEC Soft, Ltd.
- New Energy and Industrial Technology Development Organization
- RIKEN, Japan
- School of Medicine, Tsinghua University, China
- Shanghai Center for Bioinformation Technology, China

- Shanghai Information Center for Life Sciences, China
- South African National Bioinformatics Institute, South Africa
- Stanford University, USA
- Tokyo Medical and Dental University (TMDU), Japan
- Tokyo Metropolitan Institute of Gerontology, Japan
- UNISYS, USA
- University College London
- University of Bergen, Norway
- University of Leicester, UK
- Yale University, USA

5.1 Acknowledgements

The authors of this document wish to express their appreciation to those listed below (in non-significant order) for their contributions of ideas and experience. Ultimately, the ideas expressed in this document are those of the authors and do not necessarily reflect the views or ideas of these individuals, nor does the inclusion of their names imply an endorsement of the final product.

Kimitoshi Naito, Akihiko Konagaya, Albert V. Smith, Anthony J. Brookes, David Fredman, Debasis Dash, Haseena Rajeevan, Heikki Lehväslaiho, Hideaki Sugawara, Hiroshi Mizushima, Juha Muilu, Jun Nakaya, Katsushi Tokunaga, KeiHoi Cheung, Kenshi Hayashi, Mark Woon, Masako Kuroda, Masashi Tanaka, Martin Senger, Matthew Darlison, Takeshi Tomiki, Toshio Kojima, Yasumasa Shigemoto, Yoshiji Yamada.

6 Introduction

Modern biology is striving to understand what factors generate inter-individual differences in structure, development, or behavior within a species. Genetic factors ('genotypes') are undoubtedly of key importance in this equation, as are environmental conditions and even stochastic events, and much research is being done to elucidate how these things impact a range of normal and disease 'phenotypes' (i.e., the characteristics that can be observed). Progress in this area will ultimately lead to improved and increasingly personalized medical care, more productive agricultural and farming systems, and better solutions for environmental monitoring and control.

Many organisms are being explored and utilized with regards to deciphering genotype-phenotype relationships. On the genetic level, it is now possible to determine DNA sequences at extremely high-throughput, thereby revealing normal and pathogenic variation in and around genes, across individuals. On the level of the phenotype, an almost unlimited number of things could be influenced by genetic variants, and increasingly precise and standardized assays are being devised to measure and assess such things.

Both genetic and phenotype datasets need to be managed and combined to elucidate genotype-phenotype relationships. The genetic datasets have so far mostly comprised assays of specific sites of variation (creating 'genotypes'), which have recently been growing exponentially due to technical advances. A subsequent new era is emerging wherein large DNA stretches (and perhaps complete genetic complements) are being fully (re)sequenced in relevant individuals. Phenotype datasets, both in human and non-human model organisms, are also being scaled up via the investigation of thousands or tens of thousands of individuals. Indeed, study integration is a major feature of current research; for example, existing Genome-wide Association (GWA) data done on various different studies are being merged in the ENAGE (http:// www.euengage.org/) program leading to a potential GWA resource of 80,000 samples. As a result of this rapid progress in the modes of both genetic and phenotype analysis, the amount of genotype-phenotype data being generated is increasing at an exponential rate. The potential for converting this raw 'data' into useful 'knowledge' is therefore immense, but achieving this effectively will require distinct studies to be inter-related, cross-validated, and compared. In short, there is now an urgent need to ensure that genotype-phenotype investigations are supported by technologies that make them interoperable. Key to achieving this is a robust reference model for these types of data, via which all relevant domain knowledge can be effectively integrated and disseminated. That is precisely the motivation behind building the Phenotype And GEnotype Object Model (PAGE-OM).

Anticipated user communities for PAGE-OM include biomedical researchers, clinicians, people involved in teaching and training such groups, and information technologists working in support of these domains.

Given the modern data production systems now at their disposal, biomedical researchers are constantly facing challenges of genotype-phenotype data management (e.g., storage, retrieval, tracking, reformatting, merging) and this directly impacts their ability to effectively analyze, share, and report their various datasets. Clinicians - for whom genotype-phenotype relationships are only one of many things to be considered - require streamlined and standardized access to explanations about DNA sequence alternatives and how and in which situations they may impact their clinical work. All of these needs will be helped by the development of PAGE-OM, which specifies the rational and functional segmentation of genotype-phenotype information into sub-components that are operationally distinct (the high-level objects in the model) and lays out the natural inter-relationships between these components. Once biomedical researchers and clinicians come to be familiar with these logical components and their relationships, it will be far easier for both groups to process and make sense of genotype-phenotype information, both within their own fields and in the important task of communicating between their domains of work. For this reason, it is also highly desirable that teachers of their two professions become familiar with the object modeling concepts, in order that they may suitably educate the researchers and doctors of the future.

Information technologists working in the biomedical fields will, more than any other group, benefit from understanding PAGE-OM in depth. These individuals have the job of providing the universe of databases, data pipelines, analysis tools, search functionalities, and exchange protocols in which genotype-phenotype information will exist and be processed for exploitation. In the absence of any data model for genotype-phenotype information, these workers would each have to devise their own data model. Not only would this constant re-invention of the wheel be highly wasteful of manpower, it is also likely that many of the solutions they come up with would be suboptimal - given the limited experience that any one IT individual or IT team would usually have. Instead, PAGE-OM has been designed and piloted by a consortium of expert participants from nearly 50 Institutions engaged in many diverse genotype-phenotype projects.

The PAGE-OM therefore provides a first-version common language, well-documented entity list, and carefully considered array of entity- relationships that IT workers can take directly off the shelf, with confidence that it should need nothing more than small adjustments or additions to serve their own specific needs. Additionally, as more and more IT groups adopt PAGE-OM and base their systems upon it, those systems naturally will become more and more similar and able to intercommunicate. This is an absolute necessity if the totality of genotype-phenotype information is ever to be merged into a single virtual corpus, for holistic and optimal utilization.

To enable PAGE-OM to achieve its goals, it is structured as several high level concepts that can be used independently on the conceptual level (but not necessarily when using a modeling tool). Examples of these concepts are: Marker, Assay, Sample, Genotype, Frequency, Phenotype, and Experiment. For example: A company providing DNA analysis kits might only need to use the Marker and Assay parts of this model. A genome variation database might use solely the Marker component, or perhaps the Assay, Sample, Genotype, and Frequency entities as well listing variant findings in population groups. A project involved in collecting and examining clinical samples might use only Sample and Phenotype parts, and if that team subsequently undertook DNA analysis it could extend their data systems by incorporating some or all of the remaining concepts in order to fully describe whatever genotype-phenotype relationships they might discover. Such flexibility is a necessary and innate characteristic of PAGE-OM, and that extends into the way we have matched the design principles and various classes of the model to those of other data standards initiates that cover other domains of biomedical research.

In conclusion, we believe PAGE-OM provides a timely, robust, and useful data model, sufficiently developed and tested to justify formal registration and deployment to the many and various communities engaged in genotype-phenotype data handling.

7 Platform Independent Model

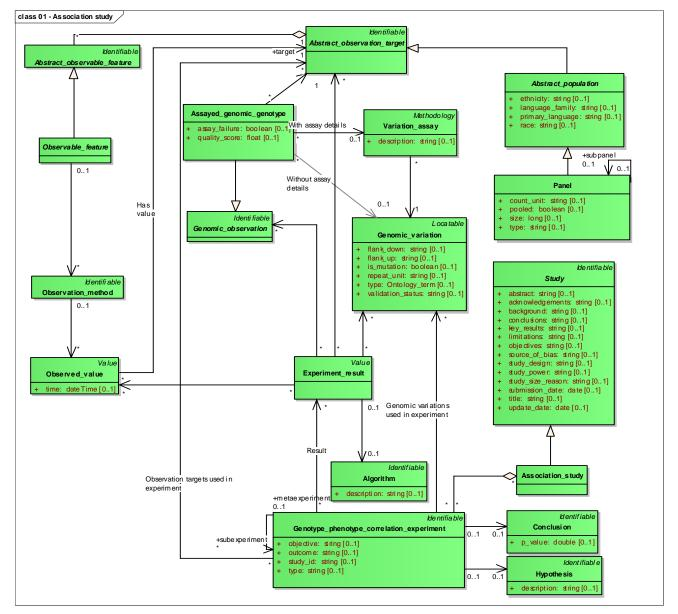
The platform independent model is expressed as a UML model, UML version 2.1. The normative is its XMI representation, attached in the "Accompanying files" as the file PIM/ PAGE-OM_uml_2. 1_xmi_2. 1 .xml. The XMI was generated by the tool Enterprise Architect (http://www.sparxsystems.com/), version 7.5.847, including the EA specific extensions.

The XMI representing the platform independent model includes, because of the technical reasons and because of lacking package names, also the classes of the SNP specification (that are used by this specification).

The basic data types (e.g., string or dateTime) are those inspired by the data types from the XML Schema (XML Schema Part 2: Datatypes - http://www.w3.org/TR/xmlschema-2/), where their exact descriptions can be found.

The full details with class and attributes description are attached in a generated file PIM/PAGE-OM.rtf. This file can be used interchangeably with the XMI file because both were generated from a model created by the Enterprise Architect tool - whose main file is also attached as file PIM/PAGE-OM.EAP. Note, however, that the latter file may have some EA specific expressions and extensions that are not normative for this specification.

For convenience, the whole PAGE-OM specification can be seen at http://www.pageom.org/models/omg/v_1.0/.



7.1 Model Diagrams

Figure 7.1 - Association study

Association study is the only kind of study specified in this model. Its parent, Study, can be used as an extension point to add new study types. Association studies are composed from a set of experiments

(Genotype_phenotype_correlation_experiment) done over observation targets (Panel, Molecular_sample, Individual). These experiments lead to a set of results (Experiment_result) documented by genomic observations and observed phenotype values.

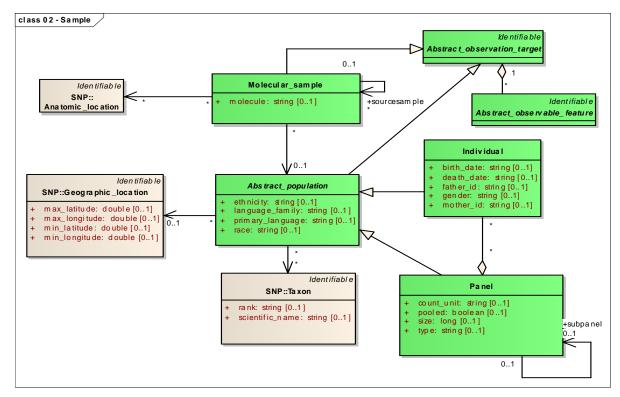


Figure 7.2 - Sample

An individual (Individual) interacts with the rest of the model by giving one or more samples (Molecular_samples) from different tissues. Mixed samples and more complicated sample organizations are modeled by allowing Molecular_samples and Panels to be composed of multiples of themselves. In these cases it is common that individuals cannot be identified.

An individual (Individual) has parent IDs as attributes. This information makes it possible to reconstruct pedigrees when needed. A taxon identifies the taxonomic group, typically species, the individual, or the population sample belongs to. Further, they can be placed on a geographic map (Geographic_location).

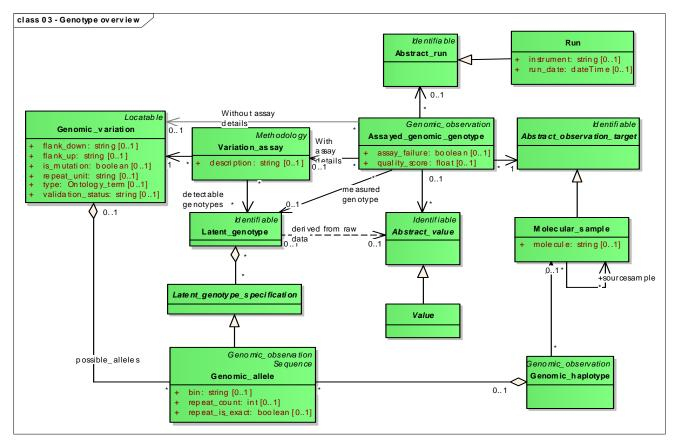


Figure 7.3 - Genotype overview

Genotypes (Assayed_genomic_genotype) produced over markers (Genomic_variation) and samples (Abstract_ovservation_target) under specific experimental conditions (Run). Latent_genotype has a set of alleles (Genomic_allele) depending on ploidy level.

Genotyping assay can detect different genotypes from different individuals. One genotype is measured from one individual at given marker site. Genotypes may be stored with or without assay information (Variation assay is PCR (Polymerase Chain Reaction) assay designed for the variation site).

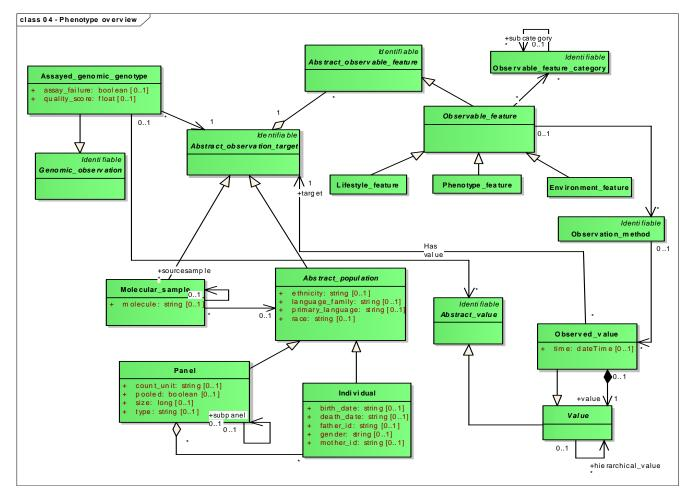


Figure 7.4 - Phenotype overview

Phenotype, environment, and life style features are special cases of observable features from which observations can be made using specific observation methods. These observations lead to observed values obtained at a specific time from observation target. Values can be also derived or categorized values (for example, high cholesterol level) in which case supporting values can be obtained from associated values, implemented using a recursion in the value model.

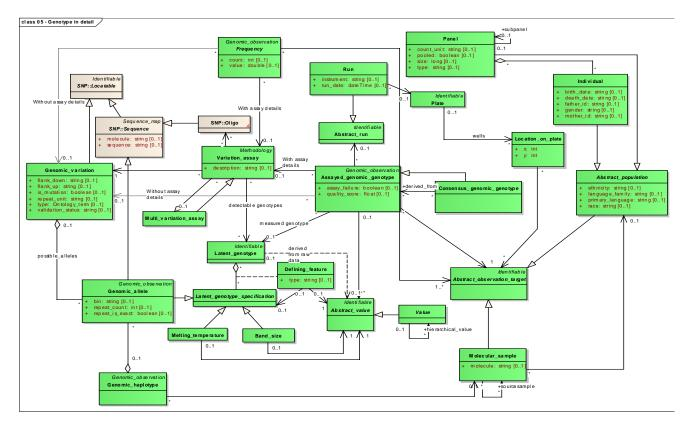


Figure 7.5 - Genotype in detail

An assay (Variation_assay) is applied to a sample (Molecular_sample) to get a genotype (Assayed_genomic_genotype). One or more Assayed_genomic_genotype are used to reach a consensus (Consensus_genomic_genotype). The assays commonly use oligo primers to detect allelic variations (Genomic_alleles in Genomic_variation).

Assay can have reference to possible detectable latent genotype (combination of alleles depending on ploidy). One of these combinations can be detected in single genotype measurement (Assayed_genomic_genotype) done using the specific assay.

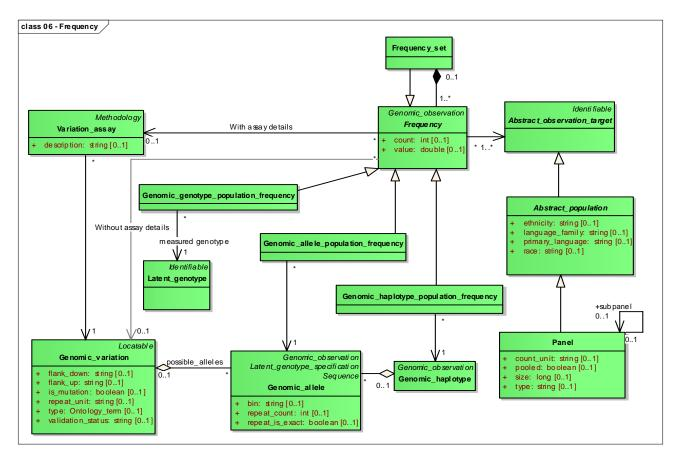


Figure 7.6 - Frequency

Alleles (Genomic_alleles), genotypes (Latent_genotype), and haplotypes (Genomic_haplotype) can have measured frequencies in population samples (Panels). In addition, heterozygosity (Heterozygosity) is a measure of observed variability of a polymorphic site (Genomic_variation) in a sub-population (Panel).

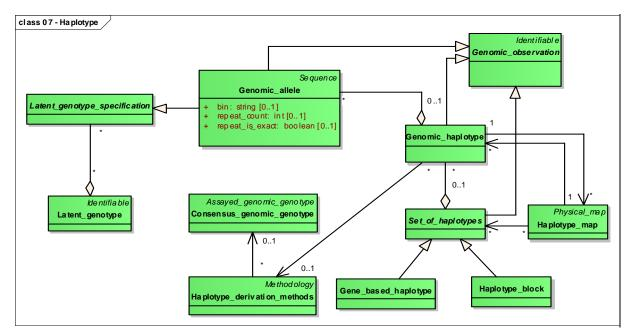


Figure 7.7 - Haplotype

Haplotype (Genomic_haplotype) is a set of polymorphisms (Genomic alleles) on a single chromosome (chromatid). Haplotypes may be grouped into sets like haplotype blocks (Haplotype_block) separated by recombination regions and gene based haplotype (Gene_based_haplotype), which combines sets of haplotypes on same gene structure.

Depending on an assay used, a genotype (Consensus_genomic_genotype) may contain information about the phase of the detected Genomic_alleles. Alternatively, various additional methods (Haplotype_derivation_methods) can be used to measure or calculate haplotypes (Genomic_haplotypes) from the genotype data. The aim of many haplotype studies is to find haplotypes within a given sequence region that define most of the variation in populations (Set_of_haplotypes). Haplotype blocks (Haplotype_blocks) are clusters determined by linkage disequilibrium-based methods. The other common way to define clusters is to use the sequence region of the gene (Gene_based_haplotype).

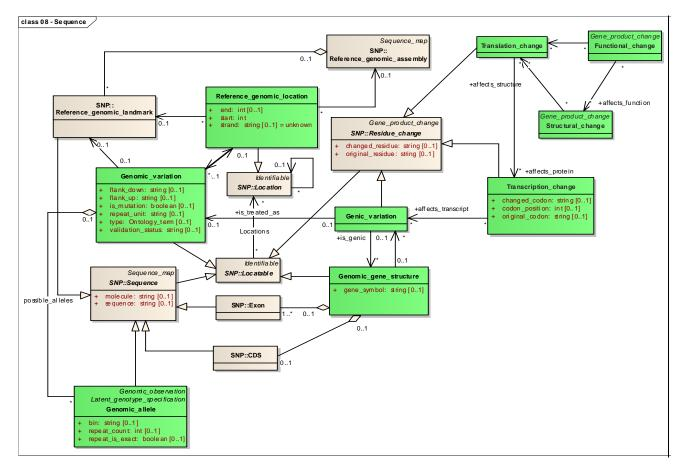


Figure 7.8 - Sequence

All sequences inherit from a generic Sequence class. All sequences (Sequence) and sequence features (e.g., Genomic_variation) can be located within a genomic sequence (Reference_genomic_sequence). This is modeled by common inheritance from an abstract superclass Locatable that can have several locations (Genomic_reference_location).

A Reference_genomic_landmark is any accessioned sequence within Reference_genomic_assembly. The model allows for multiple assemblies. Any location within a landmark and therefore in an assembly is called Reference_genomic_location. Any variable site in an assembly is a Genomic_polymorphism. The variable sequences within Genomic_variations are called Genomic_alleles.

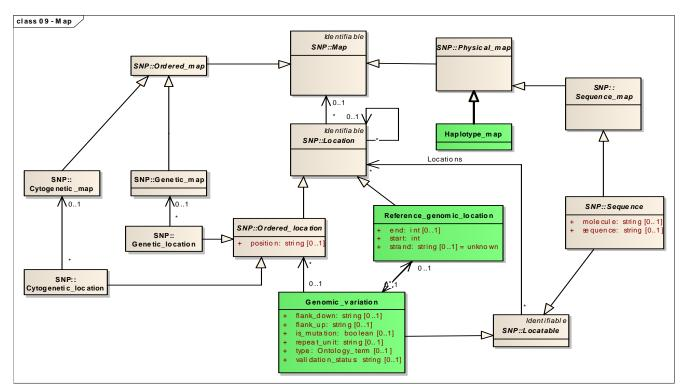


Figure 7.9 - Map

A map organizes genomic features and assigns them locations. The primary maps (Physical_map, Sequence_map) that have additive sequence residue count distances between markers, are separated here from secondary maps (Ordered_map) which at best can only deal with non-metric distances. For each map (Map) type there is a corresponding location (Location). Hence a marker (Genetic_variation) can have several locations (Reference_genomic_location) in sequences (Reference_genomic_landmark) and additionally can be located within a band (Cytogenetic_location) in a species-specific karyotype (Cytogenetic_map) as well as in (Genetic_location) several genetic maps (Genetic_map), e.g., in maps based on male and female recombination frequencies. Genomic assembly (Reference_genomic_assembly) is a physical sequence map that is a combination of genomic sequence (Reference_genomic_location_in_assembly).

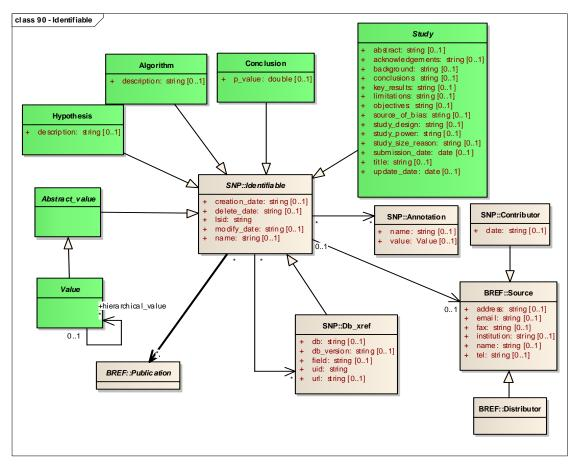


Figure 7.10 - Identifiable

All classes in the model inherit from Identifiable. In this way, their instances are uniquely identifiable. Any Identifiable instance must use its "Isid attribute." For this attribute, it is recommended to use the OMG Life Sciences Identifier specification. All classes in the model can be linked with annotation (Annotation) and database cross-reference (Db_xref). Special kinds of cross references are Source for source of data, Distributor for the original database of the data, and Contributor for tracking editorial changes to data.

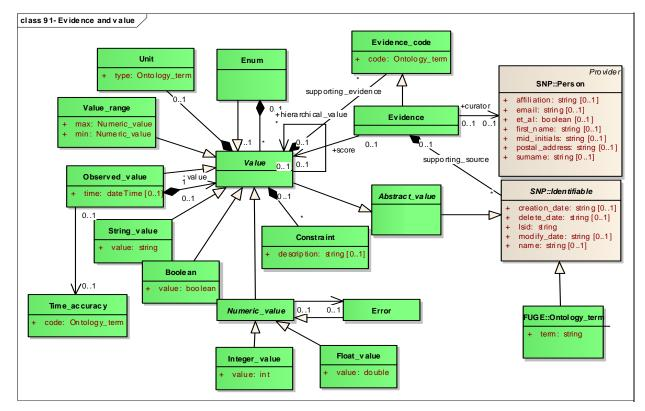


Figure 7.11 - Evidence and Value

Core ("simple") string, arithmetic data types, and object references are modeled here in the Value model. The model is based on concept developed in Generation Challenge Program: http://pantheon.generationcp.org/demeter/Values.html Model Documentation.

7.2 Detailed Model Documentation

Note - Those cardinalities that are not explicitly given in PIM should be interpreted as "0..1."

7.2.1 Model Documentation

7.2.1.1 PAGE-OM

Package: Model

Document:

PAGE-OM model (Brookes) captures information related to genotype and phenotype observations and their relationships. The core conceptual domain is experiment part (See Figure 7.1), which brings in data from phenotype (Figure 7.4) and genotype domains (Figure 7.3, Figure 7.5, and Figure 7.6) along with experimental result information that elucidates how genetic variations influence phenotypic variation.

7.2.1.2 Abstract_observable_feature

Type: <u>Class Identifiable</u>

Package: PAGE-OM

Document:

An extension point for other kinds of observable features.

Connections:

Connector		Source	Target
<u>Generalization</u>	Card. Role Name	Observable_feature	Abstract_observable_feature
Aggregation Target, for example sample or individual.	Card. Role Name	* Abstract_observable_feature	1 Abstract_observation_target
<u>Generalization</u>	Card. Role Name	Abstract_observable_feature	Identifiable

7.2.1.3 Abstract_observation_target

Type: <u>Class Identifiable</u>

Package: PAGE-OM

Document:

It is an abstract class for all entities from which one can make genotype or phenotype measurements or observations. It deals with entities capable of being observed.

Connections:

Connector		Source	Target
Generalization	Card. Role Name	Molecular_sample	Abstract_observation_target
Association Observation target (e.g., sample) from which genotype is measured.	Card. Role Name	* Assayed_genomic_genotype	1 Abstract_observation_target
Aggregation Target, for example sample or individual.	Card. Role Name	* Abstract_observable_feature	1 Abstract_observation_target
Generalization	Card. Role Name	Abstract_population	Abstract_observation_target
Association Observation target, sample, on well location.	Card. Role Name	* Location_on_plate	* Abstract_observation_target
Association Target from which frequency is measured.	Card. Role Name	* Frequency	1* Abstract_observation_target
Association Has value Observed values (of observable features) measured on the target	Card. Role Name	* Observed_value	1 target Abstract_observation_target
Association Panel (set of samples or study subjects) over which experiment was done.	Card. Role Name	* Experiment_result	* Abstract_observation_target
Association Observation targets used in experiment	Card. Role Name	* Genotype_phenotype_correlation_experiment	* Abstract_observation_target
Generalization	Card. Role Name	Abstract_observation_target	Identifiable

7.2.1.4 Abstract_population

Type: <u>Class Abstract observation target</u>

Package: PAGE-OM

Document:

An interbreeding set of individuals, from whom a Panel is drawn. (Population in SNP). Extends Abstract_observation_target, which is abstract class for all entities from which one can make genotype or phenotype measurements or observations.

Connections:

Connector		Source	Target
Generalization	Card. Role Name	Abstract_population	Abstract_observation_target
Association Source of sample. For example individual or panel (pool of individuals).	Card. Role Name	* Molecular_sample	01 Abstract_population
Association Geographic location of individual or group of individuals (panel).	Card. Role Name	* Abstract_population	01 Geographic_location
Association Taxonomic name (e.g., species) of individual or population.	Card. Role Name	* Abstract_population	* Taxon
Generalization	Card. Role Name	Individual	Abstract_population
Generalization	Card. Role Name	Panel	Abstract_population

Attributes:

Attribute	Lower bound	Notes
ethnicity	0	Additional ethnic category of the population sample or "mixed."
language_family	0	Language family name or code, e.g., as in Ethnologue.
primary_language	0	Language spoken (name or code), e.g., as in Ethnologue.
race	0	Broad ethnic category of the population sample or "mixed."

7.2.1.5 Abstract_run

Type: <u>Class Identifiable</u>

Package: PAGE-OM

Document:

An extension point for other kinds of runs.

Connections:

Connector		Source	Target
Generalization	Card. Role Name	Abstract_run	Identifiable
Association Provides information on experimental conditions (run of experiment).	Card. Role Name	* Assayed_genomic_genotype	01 Abstract_run
Generalization	Card. Role Name	Run	Abstract_run

7.2.1.6 Abstract_value

Type: <u>Class Identifiable</u>

Package: PAGE-OM

Document:

An extension point for kinds of values.

Connections:

Connector		Source	Target
Association Raw data values used	Card. Role	01 1	
in allele calling.	Name	Defining_feature	Abstract_value
<u>Generalization</u>	Card. Role Name	Value Abstract_value	
<u>Generalization</u>	Card. Role Name	Abstract_value	Identifiable
Dependency derived from raw data	Card. Role	01	01
Latent genotypes do depend on actual measured values (raw data).	Name	Latent_genotype	Abstract_value
Association Raw data. Actual	Card. Role	01	*
measured values like intensities.	Name	Assayed_genomic_genotype	Abstract_value
Association Value of melting	Card. Role		
temperature.	Name	Melting_temperature	Abstract_value
Association Value of band-size.	Card. Role	01	1
	Name	Band_size	Abstract_value

7.2.1.7 Algorithm

Type: <u>Class</u> Identifiable

Package: PAGE-OM

Document:

Step-by-step procedure for solving a problem.

Connections:

Connector		Source	Target
Association	Card.	01	*
	Role		
	Name	Page	Algorithm
Association	Card.	01	01
Algorithm used to	Role		
obtain the result.	Name	Experiment_result	Algorithm
Generalization	Card.		
	Role		
	Name	Algorithm	Identifiable

Attributes:

Attribute	Lower bound	Notes
description	0	Description of algorithm

7.2.1.8 Assayed_genomic_genotype

Type: <u>Class</u> <u>Genomic observation</u>

Package: PAGE-OM

Document:

The result of applying a variation assay to an individual, to reveal one or more of the genomic alleles carried by that individual. This term applies to the observed data rather than to the inferred state of the individual. Thus the same individual might have several different genotypes at the same site, where the variation might be due to differing assays, experimental error, dominant systems, missing data, and so forth. *Synonym: Measurement*.

Connector		Source	Target
Association	Card.	*	1
Observation target (e.g., sample) from	Role		
which genotype is measured.	Name	Assayed_genomic_genotype	Abstract_observation_target
Association	Card.	*	01
Provides information on experimental	Role		
conditions (run of experiment).	Name	Assayed_genomic_genotype	Abstract_run
Association measured genotype	Card.	*	01
	Role		
	Name	Assayed_genomic_genotype	Latent_genotype
Association Without assay details	Card.	*	01
Used when assay level information is	Role		
not known or is not important. There	Name	Assayed_genomic_genotype	Genomic_variation
can be more than one genotype per			
genomic variation, done over different			
samples.			
Association With assay details	Card.	*	01
Used when assay level information is	Role		
needed. Specific variation assay	Name	Assayed_genomic_genotype	Variation_assay
designed for genomic site (locus).			
Association	Card.	*	*
Source genotypes from which	Role		derived_from
consensus is derived from.	Name	Consensus_genomic_genotype	Assayed_genomic_genotype
Association	Card.	01	*
	Role		
	Name	Page	Assayed_genomic_genotype
Generalization	Card.		
	Role		
	Name	Consensus_genomic_genotype	Assayed_genomic_genotype
Association	Card.	01	*
Raw data. Actual measured values like	Role		
intensities.	Name	Assayed_genomic_genotype	Abstract_value
Generalization	Card.		
	Role		
	Name	Assayed_genomic_genotype	Genomic_observation

Attributes:

Attribute	Lower bound	Notes
assay_failure	0	Failure of assay. Value is true if assay has failed.
quality_score	0	Quality score of measurement. Depends on the instrument.

7.2.1.9 Association_study

Type: <u>Class Study</u>

Package: PAGE-OM

Document:

Association study is core concept of the specification. It captures relationships between phenotypes and genotypes. It is an examination of genetic variation across the genome, designed to identify genetic associations with observable phenotypes. Association studies are results of correlation experiments.

Connections:

Connector		Source	Target
Association	Card.	01	*
	Role		
	Name	Page	Association_study
Aggregation	Card.	*	*
Correlation	Role		
experiments that are	Name	Genotype_phenotype_correlation_experiment	Association_study
part (or used in) study.			
Generalization	Card.		
	Role		
	Name	Association_study	Study

7.2.1.10 Band_size

Type: <u>Class</u> <u>Latent genotype specification</u>

Package: PAGE-OM

Document:

DNA fragment length estimated from gel electrophoresis.

Connector		Source	Target
Generalization	Card. Role Name	Band_size	Latent_genotype_specification
Association	Card. Role Name	01 Page	* Band_size
Association Value of band-size.	Card. Role Name	01 Band_size	1 Abstract_value

7.2.1.11 Boolean

Type: <u>Class Value</u>

Package: PAGE-OM

Document:

Value of type boolean

Connections:

Connector		Source	Target
Generalization	Card.		
	Role		
	Name	Boolean	Value

Attributes:

Attribute	Lower bound	Notes
value	1	Boolean value

7.2.1.12 Conclusion

Type: <u>Class Identifiable</u>

Package: PAGE-OM

Document:

A reasoned judgment of an experiment.

Connector		Source	Target
Association	Card.	01	01
Conclusion of	Role		
experiment	Name	Genotype_phenotype_correlation_experiment	Conclusion
Association	Card. Role Name	01 Page	* Conclusion
	T tullio		
Generalization	Card.		
	Role		
	Name	Conclusion	Identifiable

Attributes:

Attribute	Lower bound	Notes
p_value	0	Probability value

7.2.1.13 Consensus_genomic_genotype

Type: <u>Class Assayed genomic genotype</u>

Package: PAGE-OM

Document:

This class represents consensus from several experiments providing genotypes of the same sample on the same site.

Connector		Source	Target
Association	Card.	*	01
Consensus genotypes	Role		
used to derive the	Name	Haplotype_derivation_methods	Consensus_genomic_genotype
haplotype.			
Association	Card.	*	01
The consensus	Role		
genotype whose	Name	Genomic_genotype_population_frequency	Consensus_genomic_genotype
frequency is given.			
Association	Card.	*	*
Source genotypes	Role		derived_from
from which consensus	Name	Consensus_genomic_genotype	Assayed_genomic_genotype
is derived from.			
Generalization	Card.		
	Role		
	Name	Consensus_genomic_genotype	Assayed_genomic_genotype

7.2.1.14 Constraint

Type: <u>Class</u>

Package: PAGE-OM

Document:

The contents of a Value can be limited by Constraints. Different types of Constraints allow various ways to limit or validate one or more Value instances. The Constraint superclass only stores a string description of the Constraint. The actual full semantics of a constraint are specified in various subclasses described below.

But there are no subclasses in the PAGE-OM - because they are out of scope of PAGE-OM.

Connections:

Connector		Source	Target
Aggregation	Card.	*	01
Constraints	Role		
	Name	Constraint	Value

Attributes:

Attribute	Lower bound	Notes
description	0	Description

7.2.1.15 Defining_feature

Type: <u>AssociationClass</u>

Package: PAGE-OM

Document:

Is an association class that has list of values, which are used in defining the instance of Latent_genotype_specifications (for example, intensity values used in allele calling). The class captures information how alleles are called (observed) from raw measurement values like intensity values.

Connections:

Connector		Source	Target
Association	Card.	01	1
Raw data values used	Role		
in allele calling.	Name	Defining_feature	Abstract_value
Association	Card.	01	01
Gives information on	Role		
allele calling.	Name	Defining_feature	Latent_genotype_specification

Attributes:

Attribute	Lower bound	Notes
type	0	Type of feature

7.2.1.16 Enum

Type: <u>Class Value</u>

Package: PAGE-OM

Document:

Enumeration contains list of Values.

Connector		Source	Target
Aggregation	Card.	*	01
	Role		
	Name	Value	Enum
Generalization	Card.		
	Role		
	Name	Enum	Value

7.2.1.17 Environment_feature

Type: <u>Class</u> Observable feature

Package: PAGE-OM

Document:

Circumstances, objects, or conditions by which one is surrounded.

Connections:

Connector		Source	Target
Generalization	Card. Role Name	Environment_feature	Observable_feature
<u>Association</u>	Card. Role Name	01 Page	* Environment_feature

7.2.1.18 Error

Type: <u>Class Numeric value</u>

Package: PAGE-OM

Document:

Error value is numeric value of accuracy. Quality score

Connector		Source	Target
<u>Generalization</u>	Card. Role Name	Error	Numeric_value
Association Error of numeric value.	Card. Role Name	01 Numeric_value	01 Error

7.2.1.19 Evidence

Type: <u>Class Evidence code</u>

Package: PAGE-OM

Document:

Evidence indicates reliability of a feature or simply documents its authoritative origin.

Connector		Source	Target
Aggregation supporting_source	Card. Role	*	01
Supporting evidences: Citations, studies, ontology terms, etc.	Name	Identifiable	Evidence
Association	Card.	01	01
Score of evidence (e.g.,	Role		score score of value
p-value).	Name	Evidence	Value
Association	Card.	01	*
	Role		
	Name	Page	Evidence

Connector		Source	Target
Generalization	Card.		
	Role		
	Name	Evidence	Evidence_code
Association	Card.	01	01
Curator of evidence	Role		curator Curator of evidence
	Name	Evidence	Person

7.2.1.20 Evidence_code

Type: <u>Class</u>

Package: PAGE-OM

Document:

Evidence can be an EvidenceCode (which is a controlled vocabulary term such as a GO evidence code or ICIS Method code) but can be a more fully documented Evidence object (inheriting from EvidenceCode) generally curated by a specified person, a curator modeled as a Contact.

Its strength is expressed by the score (which is usually a numeric value between 0 and 1, but also other types of Value are allowed (e.g., an ontology term value).

The core of an evidence is its supporting source that can be anything (because it is identified by a SimpleIdentifier). Usual evidence sources are BiblioReferences, Studies, and OntologyTerms. Reference (generationcp - http://pantheon.generationcp.org/demeter/Features.html).

Connections:

Connector		Source	Target
Aggregation supporting_evidence Values supporting the	Card. Role Name	* Evidence_code	01 Value
evidence.			
<u>Generalization</u>	Card. Role Name	Evidence	Evidence_code

Attributes:

Attribute	Lower bound	Notes
code	1	Evidence code as specified using ontology term.

7.2.1.21 Experiment_result

Type: <u>Class Value</u>

Package: PAGE-OM

Document:

The experiment result (for example, a single p-value) gathers correlation between genomic observation and phenotypic observed values. A correlation experiment can consist of more than one experiment result.

Connector		Source	Target
Association	Card.	01	*
	Role		
	Name	Page	Experiment_result
A manifestion Description	Card	*	*
Association Result	Card.	Ť	<u>ጥ</u>
Experiments results that are	Role		
part of the correlation	Name	Genotype_phenotype_correlation_experiment	Experiment_result
experiment.			
Association	Card.	01	01
Algorithm used to obtain the	Role		
result.	Name	Experiment_result	Algorithm
Generalization	Card.		
	Role		
	Name	Experiment_result	Value
Association	Card.	*	*
Panel (set of samples or study	Role		
subjects) over which	Name	Experiment_result	Abstract_observation_target
experiment was done.			

Connector		Source	Target
Association	Card.	*	*
Combination of	Role		
Genomic_observations	Name	Experiment_result	Genomic_observation
determined for each			
Observation_target. For			
example, actual genotypes over			
Molecular_samples.			
Association	Card.	*	*
Combination of	Role		
Observable_values determined	Name	Experiment_result	Observed_value
for each Observation_target.			
For example, phenotype in			
GWA studies.			
Association	Card.	*	*
Combination of	Role		
Genomic_variations studied for	Name	Experiment_result	Genomic_variation
each Observation_target. For			
example, marker dimension in			
GWA studies.			

7.2.1.22 Float_value

Type: <u>Class Numeric value</u>

Package: PAGE-OM

Document:

Value of type float

Connector		Source	Target
Generalization	Card.		
	Role		
	Name	Float_value	Numeric_value

Attributes:

Attribute	Lower bound	Notes
value	1	Value

7.2.1.23 Frequency

Type: <u>Class</u> <u>Genomic observation</u>

Package: PAGE-OM

Document:

Abstract class for frequencies, expressed in percentages. Alleles (Genomic_alleles), genotypes (Consensus_genomic_genotype), and haplotypes (Genomic_haplotype) can have measured frequencies in population samples (Panels). In addition, heterozygosity (Heterozygosity) is a measure of observed variability of a polymorphic site (Genomic_variation) in a sub-population (Panel).

Connector		Source	Target
Generalization	Card.		
Frequency of	Role		
heterozygote alleles.	Name	Heterozygosity	Frequency
Association	Card.	*	1*
Target from which	Role		
frequency is	Name	Frequency	Abstract_observation_target
measured.			
Generalization	Card.		
	Role		
	Name	Frequency	Genomic_observation
Association	Card.	*	01
Without assay details	Role		
Genomic variation site	Name	Frequency	Genomic_variation
(for example, marker).			

Connector		Source	Target
Association	Card.	*	01
With assay details	Role		
Assay designed for	Name	Frequency	Variation_assay
the variation site.			
Association is used			
when assay level			
information is needed.			
(Optional with the			
"direct" association			
from Frequency to			
Genomic_variation).			
Generalization	Card.		
	Role		
	Name	Frequency_set	Frequency
Aggregation	Card.	1*	01
Set of frequencies.	Role		
	Name	Frequency	Frequency_set
Generalization	Card.		
	Role		
	Name	Genomic_allele_population_frequency	Frequency
Generalization	Card.		
	Role		
	Name	Genomic_haplotype_population_frequency	Frequency
Generalization	Card.		
	Role		
	Name	Genomic_genotype_population_frequency	Frequency
			1 7

Attributes:

Attribute	Lower bound	Notes
count	0	Total number
value	0	Value of frequency (%)

7.2.1.24 Frequency_set

Type: <u>Class Frequency</u>

Package: PAGE-OM

Document:

Set of frequencies

Connections:

Connector		Source	Target
Association	Card.	01	*
	Role		
	Name	Page	Frequency_set
Generalization	Card.		
	Role		
	Name	Frequency_set	Frequency
Aggregation	Card.	1*	01
Set of frequencies.	Role		
	Name	Frequency	Frequency_set

7.2.1.25 Functional_change

Type: <u>Class Gene product change</u>

Package: PAGE-OM

Document:

Change in the function of the final gene product.

Connector		Source	Target
Association	Card.	*	*
Translation that	Role		
affects function of	Name	Functional_change	Translation_change
protein.			
Association	Card.	*	*
Structural change that	Role		affects_function
has impact on	Name	Functional_change	Structural_change
function of protein.			
Association	Card.	01	*
	Role		
	Name	Page	Functional_change
Generalization	Card.		
	Role		
	Name	Functional_change	Gene_product_change

7.2.1.26 Gene_based_haplotype

Type: <u>Class Set of haplotypes</u>

Package: PAGE-OM

Document:

Collection of variable nucleotides (Genomic_alleles in Genomic_variations) that define a gene. In older usage synonym locus.

Connector		Source	Target
Association	Card. Role Name	01 Page	* Gene_based_haplotype
<u>Generalization</u>	Card. Role Name	Gene_based_haplotype	Set_of_haplotypes

7.2.1.27 Genic_variation

Type: <u>Class Residue change</u>

Package: PAGE-OM

Document:

Genomic variation with location in genic coordinates. Synonym: mutation (when change from a common allele affects phenotype).

Connector		Source	Target
Generalization	Card.		
	Role		
	Name	Genic_variation	Residue_change
A	Cont	01	*
Association	Card.	01	Ŷ
Genioc variation that	Role	C	Caria anizia
has impact on gene structure.	Name	Genomic_gene_structure	Genic_variation
Association	Card.	01	01
Genomic variation site	Role		is_treated_as
of the genic variation.	Name	Genic_variation	Genomic_variation
Association	Card.	*	*
Genic variation that	Role		affects_transcript
influences on the	Name	Transcription_change	Genic_variation
transcript change.			
Association	Card.	01	*
Genomic structure(s)	Role	is_genic	
that are associated to	Name	Genic_variation	Genomic_gene_structure
the genic variation.			
Association	Card.	01	*
	Role		
	Name	Page	Genic_variation

7.2.1.28 Genomic_allele

Type: <u>Class</u> <u>Genomic observation</u>, <u>Latent genotype specification</u>, <u>Sequence</u>

Package: PAGE-OM

Document:

One of several alternative DNA sequences of a Reference_genomic_location as it appears in the population of organisms. Synonym: variant, allele.

Connector		Source	Target
Association	Card.	*	01
Alleles that are part of the	Role		
haplotype (i.e., are on same	Name	Genomic_allele	Genomic_haplotype
phase).			
Generalization	Card.		
	Role		
	Name	Genomic_reference_allele	Genomic_allele
Aggregation	Card.	*	01
possible_alleles	Role		
The relationship gives	Name	Genomic_allele	Genomic_variation
information on possible			
sequence variations			
attached to the locus (as			
defined by flanking			
sequences).			
Generalization	Card.		
	Role		
	Name	Genomic_allele	Latent_genotype_specification
Generalization	Card.		
	Role		
	Name	Genomic_allele	Sequence

Connector		Source	Target
Generalization	Card.		
	Role		
	Name	Genomic_allele	Genomic_observation
Association	Card.	01	01
The DNA sequence of	Role	one_of	
a genomic variation as	Name	Genomic_reference_allele	Genomic_allele
it appears in the			
public database.			
Association	Card.	01	*
	Role		
	Name	Page	Genomic_allele
Association	Card.	*	1
Allele whose	Role		1
		Companie allele nonvestion frequency	Canomia allala
frequency is reported.	Name	Genomic_allele_population_frequency	Genomic_allele

Attributes:

Attribute	Lower bound	Notes
bin	0	Size class for microsatellite alleles when exact size cannot be determined. Semantic name.
repeat_count	0	If the Genomic_variation type is 'microsatellite,' get number of repeat units as value, e.g., 7.
repeat_is_exact	0	The Genomic_variation type is 'microsatellite' and gets value true if the allele region consists of repeat units only.

7.2.1.29 Genomic_allele_population_frequency

Type: <u>Class Frequency</u>

Package: PAGE-OM

Document:

The frequency with which a particular Genomic_allele is seen in a particular Panel. This frequency can be measured from pooled samples. Synonyms: Genomic_allele_panel_frequency, allele_frequency.

Connector		Source	Target
Association	Card.	01	*
	Role		
	Name	Page	Genomic_allele_population_frequency
Association	Card.	*	1
Allele whose	Role		
frequency is	Name	Genomic_allele_population_frequency	Genomic_allele
reported.			
Generalization	Card.		
	Role		
	Name	Genomic_allele_population_frequency	Frequency

7.2.1.30 Genomic_gene_structure

Type: <u>Class Locatable</u>

Package: PAGE-OM

Document:

A structure of a gene expressed as location of the CDS and exons. Defines genic coordinate system from start of the CDS downstream.

Connector		Source	Target
Association	Card.	01	01
Coding region that is	Role		
part of the gene	Name	CDS	Genomic_gene_structure
structure.			
Association	Card.	1*	01
Exons that are part of	Role		
gene structure.	Name	Exon	Genomic_gene_structure
Generalization	Card.		
	Role		
	Name	Genomic_gene_structure	Locatable

Connector		Source	Target
Association	Card.	01	*
Genioc variation that	Role		
has impact on gene	Name	Genomic_gene_structure	Genic_variation
structure.			
Association	Card.	01	*
Genomic structure(s)	Role	is_genic	
that are associated to	Name	Genic_variation	Genomic_gene_structure
the genic variation.			
Association	Card.	01	*
	Role		
	Name	Page	Genomic_gene_structure

Attributes:

Attribute	Lower bound	Notes
gene_symbol	0	Gene symbol for the gene (e.g., approved by the HUGO nomenclature committee).

7.2.1.31 Genomic_genotype_population_frequency

Type: <u>Class Frequency</u>

Package: PAGE-OM

Document:

Frequency of a Consensus_genomic_genotype in a Panel.

Has many to one relationship to Latent_genotype (Consensus_genomic_genotype in SNP).

Connector		Source	Target
Association	Card.	*	1
measured	Role		
genotype	Name	Genomic_genotype_population_frequency	Latent_genotype
Association	Card.	*	01
The consensus	Role		
genotype whose	Name	Genomic_genotype_population_frequency	Consensus_genomic_genotype
frequency is			
given.			
Association	Card.	01	*
	Role		
	Name	Page	Genomic_genotype_population_frequency
Generalization	Card.		
	Role		
	Name	Genomic_genotype_population_frequency	Frequency

7.2.1.32 Genomic_haplotype

Type: <u>Class Genomic observation</u>

Package: PAGE-OM

Document:

A set of Genomic_alleles across an equal number of Genomic_variations in a single chromosome and in a single individual. The Genomic_haplotype is derived from a set of Consensus_genomic_genotype. For each Genomic_variation, the haplotype contains one and only one Genomic_allele. Furthermore, the Genomic_alleles are required to be in phase on the individual, meaning that they are located on the same contiguous strand of DNA. *Synonym: Haplotype*.

Connector		Source	Target
Association	Card.	*	01
Alleles that are part of the	Role		
haplotype i.e., are on same phase.	Name	Genomic_allele	Genomic_haplotype
Association	Card.	*	01
Provides information on	Role		
haplotype derivation method.	Name	Genomic_haplotype	Haplotype_derivation_methods

Connector		Source	Target
Association	Card.	*	01
Haplotype set	Role		
	Name	Genomic_haplotype	Set_of_haplotypes
Generalization	Card.		
	Role		
	Name	Genomic_haplotype	Genomic_observation
Association	Card.	*	*
Sample from which	Role		
genomic haplotypes	Name	Genomic_haplotype	Molecular_sample
are measured.			
Association	Card.	1	*
Haplotypes that are	Role		
part of the map.	Name	Haplotype_map	Genomic_haplotype
Association	Card.	01	*
	Role		
	Name	Page	Genomic_haplotype
Association	Card.	*	1
Haplotype whose	Role		
frequency is reported.	Name	Genomic_haplotype_population_frequency	Genomic_haplotype
Association	Card.	1	*
Map of haplotype.	Role		
Provides information on coordinate system.	Name	Genomic_haplotype	Haplotype_map

7.2.1.33 Genomic_haplotype_population_frequency

Type: <u>Class Frequency</u>

Package: PAGE-OM

Document:

Frequency of a Genomic_haplotype in a Panel.

Connector		Source	Target
Association	Card.	01	*
	Role		
	Name	Page	Genomic_haplotype_population_frequency
Association	Card.	*	1
Haplotype	Role		
whose frequency	Name	Genomic_haplotype_population_frequency	Genomic_haplotype
is reported.			
Generalization	Card.		
	Role		
	Name	Genomic_haplotype_population_frequency	Frequency

7.2.1.34 Genomic_observation

Type: <u>Class</u> Identifiable

Package: PAGE-OM

Document:

Genomic observation

Connector		Source	Target
Generalization	Card.		
	Role		
	Name	Genomic_haplotype	Genomic_observation
Generalization	Card.		
	Role		
	Name	Genomic_allele	Genomic_observation
Generalization	Card.		
	Role		
	Name	Frequency	Genomic_observation

Connector		Source	Target
Association	Card.	01	*
All genomic observations that	Role		
were used in the experiment.	Name	Genotype_phenotype_correlation_experiment	Genomic_observation
Association	Card.	*	*
Combination of	Role		
Genomic_observations	Name	Experiment_result	Genomic_observation
determined for each			
Observation_target. For			
example, actual genotypes over			
Molecular_samples.			
Generalization	Card.		
	Role		
	Name	Genomic_observation	Identifiable
Generalization	Card.		
	Role		
	Name	Set_of_haplotypes	Genomic_observation
Generalization	Card.		
	Role		
	Name	Assayed_genomic_genotype	Genomic_observation

7.2.1.35 Genomic_variation

Type: <u>Class Locatable</u>

Package: PAGE-OM

Document:

A variable site in a Reference_genomic_landmark sequence. Synonyms: polymorphic site, marker, (Genomic_polymorphism in SNP).

Connector		Source	Target
Generalization Another genomic variation close enough to affect the primer design.	Card. Role Name	Neighbour_variation	Genomic_variation
Aggregation possible_alleles The relationship gives information on possible sequence variations attached to the locus (as defined by flanking sequences).	Card. Role Name	* Genomic_allele	01 Genomic_variation
Association Genomic variations that are associated to the location.	Card. Role Name	01 Reference_genomic_location	* Genomic_variation
Association Genomic landmark (part of sequence assembly).	Card. Role Name	01 Genomic_variation	01 Reference_genomic_landmark
Association Genomic variation site for which assay was designed.	Card. Role Name	* Variation_assay	1 Genomic_variation
Association Location on reference genome.	Card. Role Name	01 Genomic_variation	* Reference_genomic_location
Association Genomic variation site of the genic variation.	Card. Role Name	01 Genic_variation	01 is_treated_as Genomic_variation
Association Ordered location of variation (e.g., cytogenetic location).	Card. Role Name	* Ordered_location	01 Genomic_variation

Association Without assay	Card.	*	01
<i>details</i> Used when assay level	Role Name	Assayed_genomic_genotype	Genomic_variation
information is not known	Tranic	Assayed_genome_genotype	Genomic_variation
or is not important. There			
can be more than one			
genotype per genomic			
variation, done over			
different samples.			
Association	Card.	01	*
Variability of variation	Role	C and in the internet	TT dama and t
site.	Name	Genomic_variation	Heterozygosity
Association	Card.	01	*
	Role		
	Name	Genomic_variation	Neighbour_variation
Generalization	Card.		
	Role		
	Name	Genomic_variation	Locatable
Association	Card.	01	*
	Role		
	Name	Page	Genomic_variation
Association	Card.	*	01
Without assay details	Role		
Genomic variation site (for example, marker).	Name	Frequency	Genomic_variation
Association	Card.	*	*
Combination of	Role		
Genomic_variations	Name	Experiment_result	Genomic_variation
studied for each			
Observation_target (for			
example, marker dimension in GWA			
studies).			
	Card.	*	*
Association Genomic			
<u>Association</u> Genomic variations used in experiment	Role Name	Genotype_phenotype_correlation_experiment	Genomic_variation

Attributes:

Attribute	Lower bound	Notes
flank_down	0	Downstream flanking sequence (at least 25 residues, if possible).
flank_up	0	Upstream flanking sequence (at least 25 residues, if possible).
is_mutation	0	Proven phenotype change causing mutation.
repeat_unit	0	If type is 'microsatellite,' gives the repeat unit, e.g., "CA."
type	0	The type of the polymorphism (e.g., SNP, microsatellite, indel, translocation,).
validation_status	0	Validation status, e.g., "Proven," "Suspected."

7.2.1.36 Genotype_phenotype_correlation_experiment

Type: <u>Class</u> Identifiable

Package: PAGE-OM

Document:

Family or case control based association study experiment. Represents set of experiment sub-sections that would normally be listed in the results section in manuscripts.

Connector		Source	Target
Association	Card.	01	*
Experiments that are	Role	metaexperiment	subexperiment
associated to meta	Name	Genotype_phenotype_correlation_experiment	Genotype_phenotype_correlation_
experiment.			experiment
Association	Card.	01	01
Conclusion of	Role		
experiment	Name	Genotype_phenotype_correlation_experiment	Conclusion
Association	Card.	01	*
	Role		
	Name	Page	Genotype_phenotype_correlation_
			experiment

Connector		Source	Target
Association Result	Card.	*	*
Experiments results	Role		
that are part of the	Name	Genotype_phenotype_correlation_experiment	Experiment_result
correlation			
experiment.			
<u>Aggregation</u>	Card.	*	*
Correlation	Role		
experiments, which	Name	Genotype_phenotype_correlation_experiment	Association_study
are part (or used in)			
study.			
Association	Card.	01	*
All genomic	Role		
observations that were	Name	Genotype_phenotype_correlation_experiment	Genomic_observation
used in the			
experiment.			
Association	Card.	*	*
Observation targets	Role		
used in experiment	Name	Genotype_phenotype_correlation_experiment	Abstract_observation_target
Association	Card.	01	01
Optional hypothesis of	Role		
experiment	Name	Genotype_phenotype_correlation_experiment	Hypothesis
Association Genomic	Card.	*	*
variations used in	Role		
experiment	Name	Genotype_phenotype_correlation_experiment	Genomic_variation
_			
Generalization	Card.		
	Role		
	Name	Genotype_phenotype_correlation_experiment	Identifiable

Attributes:

Attribute	Lower bound	Notes
objective	0	Objective of experiment
outcome	0	A free text description summarizing outcome of all experiment results in this correlation experiment.
study_id	0	Identifier of original study. Can be used in cases where experiment was originally done for different study.
type	0	Type of experiment

7.2.1.37 Haplotype_block

Type: <u>Class Set of haplotypes</u>

Package: PAGE-OM

Document:

Large (spanning a few kb to >100 kb) blocks of Genomic_alleles in linkage disequilibrium (LD) and a few haplotypes per block, separated by regions of recombination.

Connections:

Connector		Source	Target
Generalization	Card. Role Name	Haplotype_block	Set_of_haplotypes
Association	Card. Role Name	01 Page	* Haplotype_block

7.2.1.38 Haplotype_derivation_methods

Type: <u>Class Methodology</u>

Package: PAGE-OM

Document:

Association class describing methods used to derive Genomic_haplotypes from Consensus_genomic_genotypes.

Connector		Source	Target
Association	Card.	*	01
Provides information on haplotype	Role		
derivation method.	Name	Genomic_haplotype	Haplotype_derivation_methods
Association	Card.	*	01
Consensus genotypes used to derive	Role		
the haplotype.	Name	Haplotype_derivation_methods	Consensus_genomic_genotype
Association	Card.	01	*
	Role		
	Name	Page	Haplotype_derivation_methods
Generalization	Card.		
<u> </u>	Role		
	Name	Haplotype_derivation_methods	Methodology

7.2.1.39 Haplotype_map

Type: <u>Class Physical map</u>

Package: PAGE-OM

Document:

Map of haplotypes. Features include: Block length distribution, measures of block variability, relative proportions of common haplotypes, block coverage of chromosomes and/or genome. LD and other values between haplotypes, markers, alleles.

Connector		Source	Target
Generalization	Card. Role Name	Haplotype_map	Physical_map
Association Set of haplotypes that are associated with the map.	Card. Role Name	* Haplotype_map	* Set_of_haplotypes

Connector		Source	Target
Association	Card.	1	*
Haplotypes that are part of the map.	Role		
	Name	Haplotype_map	Genomic_haplotype
Association	Card.	01	*
	Role		
	Name	Page	Haplotype_map
Association	Card.	1	*
Map of haplotype. Provides	Role		
information on coordinate system.	Name	Genomic_haplotype	Haplotype_map

7.2.1.40 Heterozygosity

Type: <u>Class Frequency</u>

Package: PAGE-OM

Document:

Heterozygosity (Heterozygosity) is a measure of observed variability of a polymorphic site (Genomic_variation) in a sub-population (Panel).

Connector		Source	Target
Generalization	Card.		
Frequency of	Role		
heterozygote alleles.	Name	Heterozygosity	Frequency
Association	Card.	01	*
Variability of	Role		
variation site.	Name	Genomic_variation	Heterozygosity
Association	Card.	01	*
	Role		
	Name	Page	Heterozygosity

7.2.1.41 Hypothesis

Type: <u>Class Identifiable</u>

Package: PAGE-OM

Document:

Free text description of hypothesis of study.

Connections:

Connector		Source	Target
Generalization	Card.		
	Role		
	Name	Hypothesis	Identifiable
Association	Card.	01	*
	Role		
	Name	Page	Hypothesis
Association	Card.	01	01
Optional hypothesis of	Role		
experiment	Name	Genotype_phenotype_correlation_experiment	Hypothesis

Attributes:

Attribute	Lower bound	Notes
description	0	Description of hypothesis

7.2.1.42 Individual

Type: <u>Class Abstract population</u>

Package: PAGE-OM

Document:

A single member of a species, where a species is an accessioned taxon defined by a public database, and the individual is accessioned in a public or private database. Synonym: "inbred strain" in homozygous lineages.

Connector		Source	Target
<u>Association</u>	Card.	*	*
Individuals that are part of	Role		
the Panel.	Name	Individual	Panel
Generalization	Card.		
	Role		
	Name	Individual	Abstract_population
Association	Card.	01	*
	Role		
	Name	Page	Individual

Attributes:

Attribute	Lower bound	Notes
birth_date	0	Date of birth of the individual. May be better abbreviated to birth year to protect the privacy of the individual.
death_date	0	Date of death of the individual. May be better abbreviated to plain year to protect the privacy of the individual.
father_id	0	Id of the father to allow building of pedigrees.
gender	0	Recommended values are 'unknown,' 'male,' and 'female.' Additional values can be used to denote unusual karyotypes.
mother_id	0	Id of the mother to allow building of pedigrees.

7.2.1.43 Integer_value

Type: <u>Class Numeric value</u>

Package: PAGE-OM

Document:

Value of type integer

Connector		Source	Target
Generalization	Card.		
	Role		
	Name	Integer_value	Numeric_value

Attributes

Attribute	Lower bound	Notes
value	1	Integer value

7.2.1.44 Latent_genotype

Type: <u>Class</u> Identifiable

Package: PAGE-OM

Document:

Potentially existing genotypes on specific site that could be observed by Variation_assays. Application of a Variation _assay on one Molecular_sample generates a single Latent_genotype, which has one or more Latent_genotype _specifications (this depends on ploidy level in case of Genomic_allele).

Latent_genotypes associated with one instance of a Variation_assay can have only one type of Latent_genotype_specifications, as defined by Defining_feature.

This class is a holder for one or many observable variation objects (Latent_genotype_specification). Latent_genotype is used to attach possible variations to measurements (Assayed_genomic_genotype), variation assays (Variation_assay), and marker loci (Genomic_variation).

Connector		Source	Target
Generalization	Card.		
	Role		
	Name	Latent_genotype	Identifiable
AssociationClass	Card.	*	*
(Generic) alleles that	Role		
specify the genotype.	Name	Latent_genotype	Latent_genotype_specification
Association measured	Card.	*	01
genotype	Role		
	Name	Assayed_genomic_genotype	Latent_genotype

Association	Card.	*	*
detectable genotypes	Role		
All genotypes that can	Name	Variation_assay	Latent_genotype
be detected. Gives			
information on all			
measurable variations			
measurable (by this			
assay) on the variation			
site.			
Association measured	Card.	*	1
genotype	Role		
	Name	Genomic_genotype_population_frequency	Latent_genotype
Association	Card.	01	*
	Role		
	Name	Page	Latent_genotype
Dependency derived	Card.	01	01
from raw data	Role		
Latent genotypes do	Name	Latent_genotype	Abstract_value
depend on actual			
measured values (raw			
data).			

7.2.1.45 Latent_genotype_specification

Type: <u>Class</u>

Package: PAGE-OM

Document:

Abstract super class of observable variation objects, like alleles, melting temperatures (Melting_temperature), band sizes (Band_size). The class is an extension point to other kinds of variations.

Connector		Source	Target
AssociationClass	Card.	*	*
(Generic) alleles that	Role		
specify the genotype.	Name	Latent_genotype	Latent_genotype_specification
Generalization	Card.		
	Role		
	Name	Melting_temperature	Latent_genotype_specification
Generalization	Card.		
	Role		
	Name	Band_size	Latent_genotype_specification
Generalization	Card.		
	Role		
	Name	Genomic_allele	Latent_genotype_specification
Association	Card.	01	01
Gives information on	Role		
allele calling.	Name	Defining_feature	Latent_genotype_specification

7.2.1.46 Lifestyle_feature

Type: <u>Class Observable feature</u>

Package: PAGE-OM

Document:

Way of life of an individual or panel.

Connector		Source	Target
<u>Generalization</u>	Card. Role Name	Lifestyle_feature	Observable_feature
Association	Card. Role Name	01 Page	* Lifestyle_feature

7.2.1.47 Location_on_plate

Type: <u>Class</u>

Package: PAGE-OM

Document:

X,Y plate_positions (wells). Numbering starts from one. Each well can contain one or more observation targets (molecular samples) prepared for measurement using one or more variation assays (e.g., assay multiplexing Assay_set). Note: These are optional laboratory specific details. (Sample and Assay information is in Assayed_genomic_genotype.)

Connections:

Connector		Source	Target
Association wells	Card.	01	*
Well positions.	Role		
	Name	Plate	Location_on_plate
Association	Card.	*	*
Observation target,	Role		
sample, on well	Name	Location_on_plate	Abstract_observation_target
location.			
Association	Card.	01	*
	Role		
	Name	Page	Location_on_plate

Attributes:

Attribute	Lower bound	Notes
x	1	x coordinate of plate.
У	1	y coordinate of plate

7.2.1.48 Melting_temperature

Type: <u>Class</u> <u>Latent genotype specification</u>

Package: PAGE-OM

Document:

The temperature at which DNA goes from a double-stranded to a single-stranded state. Unit of temperature is Celsius.

Connector		Source	Target
<u>Generalization</u>	Card. Role Name	Melting_temperature	Latent_genotype_specification
Association	Card. Role Name	01 Page	* Melting_temperature
Association Value of melting temperature.	Card. Role Name	01 Melting_temperature	1 Abstract_value

7.2.1.49 Molecular_sample

Type: <u>Class</u> <u>Abstract observation target</u>

Package: PAGE-OM

Document:

A sample from an Individual or from a Panel defining the molecule and tissue/cell used (Anatomic_locations) in the Variation_assay. Synonym: Sample of individual.

Connector		Source	Target
Association	Card.	01	*
Source of sample(s)	Role		sourcesample
from which sample is	Name	Molecular_sample	Molecular_sample
derived.			
Generalization	Card.		
	Role		
	Name	Molecular_sample	Abstract_observation_target
Association	Card.	*	01
Source of sample. For	Role		
example individual or	Name	Molecular_sample	Abstract_population
panel (pool of			
individuals).			
Association	Card.	*	*
Sample from which	Role		
genomic haplotypes	Name	Genomic_haplotype	Molecular_sample
are measured.			

Association	Card.	*	*
Anatomic location	Role		
from which sample	Name	Molecular_sample	Anatomic_location
was taken.			
Association	Card.	01	*
	Role		
	Name	Page	Molecular_sample

Attributes:

Attribute	Lower bound	Notes
molecule	0	The molecule (RNA, DNA, protein) used in the assay.

7.2.1.50 Multi_variation_assay

Type: <u>Class Variation assay</u>

Package: PAGE-OM

Document:

Multi_variation_assay is a collection of assays that may be used simultaneously. Examples would be multiplex assays, micro-array based assays, or a panel of single-plex assays that share some common feature or purpose.

Connector		Source	Target
Generalization	Card.		
	Role		
	Name	Multi_variation_assay	Variation_assay
Aggregation	Card.	*	01
Assays that are part of	Role		
multivariation assay	Name	Variation_assay	Multi_variation_assay
(for example, assay			
that can be applied on			
different variation			
sites).			
Association	Card.	01	*
	Role		
	Name	Page	Multi_variation_assay

7.2.1.51 Neighbour_variation

Type: <u>Class Genomic variation</u>

Package: PAGE-OM

Document:

Another Genomic_variation close enough to affect the primer design.

Connections:

Connector		Source	Target
Generalization	Card.		
Another genomic variation close	Role		
enough to affect the primer	Name	Neighbour_variation	Genomic_variation
design.			
Association	Card.	01	*
	Role		
	Name	Genomic_variation	Neighbour_variation
Association	Card.	01	*
	Role		
	Name	Page	Neighbour_variation

7.2.1.52 Numeric_value

Type: <u>Class Value</u>

Package: PAGE-OM

Document:

Numeric value

Connector		Source	Target
Generalization	Card.		
	Role		
	Name	Float_value	Numeric_value
Generalization	Card.		
	Role		
	Name	Integer_value	Numeric_value
Generalization	Card.		
	Role		
	Name	Error	Numeric_value
Association	Card.	01	01
Error of numeric	Role		
value.	Name	Numeric_value	Error
Generalization	Card.		
	Role		
	Name	Numeric_value	Value
L			

7.2.1.53 Observable_feature

Type: <u>Class</u> Abstract observable feature

Package: PAGE-OM

Document:

Measurable feature of observable (e.g., size of nose).

Connector		Source	Target
<u>Generalization</u>	Card. Role Name	Observable_feature	Abstract_observable_feature
<u>Generalization</u>	Card. Role Name	Environment_feature	Observable_feature
Association Optional generic categories that observable feature belongs to.	Card. Role Name	* Observable_feature	* Observable_feature_category
Association Observation method(s) used to measure the feature.	Card. Role Name	01 Observable_feature	* Observation_method
<u>Generalization</u>	Card. Role Name	Phenotype_feature	Observable_feature
<u>Generalization</u>	Card. Role Name	Lifestyle_feature	Observable_feature

7.2.1.54 Observable_feature_category

Type: <u>Class</u> Identifiable

Package: PAGE-OM

Document:

All features considered by this model can be categorized by using this class. The category should be expressed by an ontology term.

Connector		Source	Target
Association	Card.	01	*
	Role		subcategory
	Name	Observable_feature_category	Observable_feature_category
Generalization	Card. Role Name	Dhanatuna disaasa aatagamu	Observable feature estagory
	Name	Phenotype_disease_category	Observable_feature_category
Association	Card.	*	*
Optional generic	Role		
categories that	Name	Observable_feature	Observable_feature_category
observable feature			
belongs to.			
Association	Card.	01	*
	Role		
	Name	Page	Observable_feature_category
Generalization	Card.		
	Role		
	Name	Observable_feature_category	Identifiable

7.2.1.55 Observation_method

Type: <u>Class Identifiable</u>

Package: PAGE-OM

Document:

Observable features can be measured by different methods. This class specifies which method has been used. For example, a method can be usage of a ruler or filling a questionnaire.

Connector		Source	Target
Association	Card.	01	*
Observation	Role		
method(s) used to	Name	Observable_feature	Observation_method
measure the feature.			
Association	Card.	01	*
	Role		
	Name	Page	Observation_method
Association	Card.	01	*
Values of	Role		
measurements done	Name	Observation_method	Observed_value
by the method			
Generalization	Card.		
	Role		
	Name	Observation_method	Identifiable

7.2.1.56 Observed_value

Type: <u>Class Value</u>

Package: PAGE-OM

Document:

Observation done at specific point in time.

Connector		Source	Target
Association	Card.	01	01
Accuracy code for	Role		
value.	Name	Observed_value	Time_accuracy
Association	Card.	01	*
	Role		
	Name	Page	Observed_value
Association	Card.	01	1
Actual value of	Role		value
observation.	Name	Observed_value	Value
Association	Card.	*	1
Has value	Role		target
Observed values (of	Name	Observed_value	Abstract_observation_target
observable features)			
measured on the			
target.			
Generalization	Card.		
	Role		
	Name	Observed_value	Value
Association	Card.	*	*
Combination of	Role		
Observable_values	Name	Experiment_result	Observed_value
determined for each			
Observation_target			
(for example,			
phenotype in GWA			
studies).			
Association	Card.	01	*
Values of	Role		
measurements done	Name	Observation_method	Observed_value
by the method.			

Attributes:

Attribute	Lower bound	Notes
time	0	Time of observation

7.2.1.57 Page

Type: <u>Class</u>

Package: PAGE-OM

Document:

This class does not contain any scientific meaning. Its main purpose is to be the root element for the situations where this specification is used for data exchange formats (e.g., xml-schema). Therefore, it has optional direct associations to all important classes so that implementations can exchange only relevant data.

Connector		Source	Target
Association	Card. Role	01	*
	Name	Page	Algorithm
Association	Card.	01	*
	Role Name	Page	Plate
Association	Card. Role	01	*
	Name	Page	Genomic_genotype_population_frequency
Association	Card. Role	01	*
	Name	Page	Melting_temperature
Association	Card. Role	01	*
	Name	Page	Multi_variation_assay
Association	Card. Role	01	*
	Name	Page	Observable_feature_category
Association	Card. Role	01	*
	Name	Page	Observation_method
Association	Card. Role	01	*
	Name	Page	Observed_value
Association	Card. Role	01	*
	Name	Page	Phenotype_feature

Connector		Source	Target
Association	Card. Role	01	*
	Name	Page	Lifestyle_feature
Association	Card. Role	01	*
	Name	Page	Heterozygosity
Association	Card.	01	*
Association	Role	01	
	Name	Page	Frequency_set
Association	Card.	01	*
	Role		
	Name	Page	Run
Association	Card.	01	*
	Role		
	Name	Page	Assayed_genomic_genotype
<u>Association</u>	Card.	01	*
	Role Name	Daga	Functional_change
A		Page	*
Association	Card. Role	01	
	Name	Page	Gene_based_haplotype
Association	Card.	01	*
	Role		
	Name	Page	Genic_variation
Association	Card.	01	*
	Role		
	Name	Page	Genomic_allele
Association	Card.	01	*
	Role	Deve	
• •	Name	Page	Genomic_allele_population_frequency
<u>Association</u>	Card. Role	01	*
	Name	Page	Genotype_phenotype_correlation_experiment
Association	Card.	01	*
	Role		
	Name	Page	Band_size
Association	Card.	01	*
	Role		
	Name	Page	Location_on_plate

Association	Card.	01	*
Association	Role	01	
	Name	Page	Association_study
Association	Card.	01	*
Association	Role	01	
	Name	Page	Genomic_haplotype
Association	Card.	01	*
Association	Role	01	
	Name	Page	Conclusion
Association	Card.	01	*
Association	Role	01	
	Name	Page	Environment_feature
Association	Card.	01	*
Association	Role	01	
	Name	Page	Evidence
Association	Card.	01	*
Association	Role	01	
	Name	Page	Hypothesis
Association	Card.	01	*
	Role	01	
	Name	Page	Experiment_result
Association	Card.	01	*
120000000000000	Role	0.112	
	Name	Page	Person
Association	Card.	01	*
	Role		
	Name	Page	Genomic_gene_structure
Association	Card.	01	*
	Role		
	Name	Page	Db_xref
Association	Card.	01	*
	Role		
	Name	Page	Exon
Association	Card.	01	*
	Role		
	Name	Page	Genetic_location
Association	Card.	01	*
	Role		
	Name	Page	Genetic_map
Association	Card.	01	*
	Role		
	Name	Page	Genomic_reference_allele

Association	Card.	01	*
	Role		
	Name	Page	Geographic_location
Association	Card.	01	*
	Role		
	Name	Page	Cytogenetic_location
Association	Card.	01	*
	Role		
	Name	Page	Organization
Association	Card.	01	*
	Role		
	Name	Page	Contributor
Association	Card.	01	*
	Role		
	Name	Page	Reference_genomic_assembly
Association	Card.	01	*
	Role		
	Name	Page	Reference_genomic_landmark
Association	Card.	01	*
	Role		
	Name	Page	Subject_descriptor
Association	Card.	01	*
	Role		
	Name	Page	Taxon
Association	Card.	01	*
	Role		
	Name	Page	Bibliographic_reference
Association	Card.	01	*
	Role		
	Name	Page	Bibref_description
Association	Card.	01	*
	Role	Dest	Tree and the
	Name	Page	Journal
Association	Card.	01	*
	Role	Dese	Carries
	Name	Page	Service
Association	Card.	01	*
	Role	Daga	Olize
	Name	Page	Oligo
Association	Card.	01	*
	Role	Daga	Panel
	Name	Page	r aliel

Association	Card.	01	*
	Role		
	Name	Page	Genomic_haplotype_population_frequency
Association	Card.	01	*
	Role		
	Name	Page	Genomic_variation
Association	Card.	01	*
	Role		
	Name	Page	Haplotype_block
Association	Card.	01	*
	Role		
	Name	Page	Haplotype_derivation_methods
Association	Card.	01	*
	Role		
	Name	Page	Haplotype_map
Association	Card.	01	*
	Role		
	Name	Page	Individual
Association	Card.	01	*
	Role		
	Name	Page	Latent_genotype
Association	Card.	01	*
	Role		
	Name	Page	Cytogenetic_map
Association	Card.	01	*
	Role		
	Name	Page	Neighbour_variation
Association	Card.	01	*
	Role	D	
	Name	Page	Reference_genomic_location
Association	Card.	01	*
	Role	Dest	
	Name	Page	Structural_change
Association	Card.	01	*
	Role	Dana	Transaciation shows
	Name	Page	Transcription_change
Association	Card.	01	*
	Role	Daga	Translation shangs
	Name	Page	Translation_change
Association	Card.	01	*
	Role	Daga	Variation account
	Name	Page	Variation_assay

Association	Card.	01	*
	Role		
	Name	Page	Anatomic_location
Association	Card.	01	*
	Role		
	Name	Page	Annotation
Association	Card.	01	*
	Role		
	Name	Page	CDS
Association	Card.	01	*
	Role		
	Name	Page	Molecular_sample
Association	Card.	01	*
	Role		
	Name	Page	Source

7.2.1.58 Panel

Type: <u>Class Abstract population</u>

Package: PAGE-OM

Document:

A set of samples from individuals drawn from the same species and used for genetic studies. A panel must be identifiable with a list of accessioned individuals, if possible. Panel can have subpanels. Synonym: SampleSet, Sample from population(s), "Plate" in Coriel sense.

Connector		Source	Target
Association	Card.	*	*
Individuals that are part of the Panel.	Role		
	Name	Individual	Panel
Association	Card.	01	01
Panel can be made from subpanels.	Role		subpanel
	Name	Panel	Panel
Association	Card.	01	*
	Role		
	Name	Page	Panel
Generalization	Card.		
	Role		
	Name	Panel	Abstract_population

Attributes:

Attribute	Lower bound	Notes
count_unit	0	Values are 'chromosome' and 'individual.' Default is 'individual.'
pooled	0	True if accessioned individuals are not available.
size	0	The size of the sample. Note that the count_unit field affects how this value is interpreted.
type	0	Optional identifier of the panel category (e.g., plate, family, population sample).

7.2.1.59 Phenotype_disease_category

Type: <u>Class</u> Observable feature category

Package: PAGE-OM

Document:

Specialized category of features representing diseases.

Connections:

Connector		Source	Target
Generalization	Card.		
	Role		
	Name	Phenotype_disease_category	Observable_feature_category

7.2.1.60 Phenotype_feature

Type: <u>Class</u> Observable feature

Package: PAGE-OM

Document:

Observable part of the structure, function, or behavior of a living organism.

Connector		Source	Target
Generalization	Card.		
	Role		
	Name	Phenotype_feature	Observable_feature
Association	Card.	01	*
	Role		
	Name	Page	Phenotype_feature

7.2.1.61 Plate

Type: <u>Class</u> Identifiable

Package: PAGE-OM

Document:

A sample holder, for example a microtiter plate used in one or many runs, represented by instances of Run. Samples, represented by instances of Molecular_sample, are positioned on the plate using instances of Location_on_plate.

Connector		Source	Target
Association wells	Card.	01	*
Well positions.	Role		
	Name	Plate	Location_on_plate
Generalization	Card.		
	Role		
	Name	Plate	Identifiable
<u>Association</u>	Card.	*	01
Plate used in experiment run.	Role		
	Name	Run	Plate
Association	Card.	01	*
	Role		
	Name	Page	Plate

7.2.1.62 Reference_genomic_location

Type: <u>Class Location</u>

Package: PAGE-OM

Document:

A location within a Reference_genomic_landmark. Attributes of the location are the Reference_genomic_assembly and/or the Reference_genomic_landmark, the start and end range and strand of the feature relative to the Reference_genomic_landmark.

Connector		Source	Target
Association	Card.	01	*
Landmark of the	Role		
location. Identified	Name	Reference_genomic_landmark	Reference_genomic_location
region on assembly.			
Generalization	Card.		
	Role		
	Name	Reference_genomic_location_in_assembly	Reference_genomic_location
Generalization	Card.		
	Role		
	Name	Reference_genomic_location	Location
Association	Card.	01	*
Reference assembly	Role		
on which locations are	Name	Reference_genomic_assembly	Reference_genomic_location
defined (coordinate			
system).			
Association	Card.	01	*
Genomic variations	Role		
that are associated to	Name	Reference_genomic_location	Genomic_variation
the location.			
Association	Card.	01	*
Location on reference	Role		
genome.	Name	Genomic_variation	Reference_genomic_location
Association	Card.	01	*
	Role		
	Name	Page	Reference_genomic_location

Attributes:

Attribute	Lower bound	Notes
end	0	End of the location in the reference sequence.
start	1	Start of the location in the reference sequence.
strand unknown	0	Orientation of the feature in the reference sequence. One of 'forward,' 'reverse,' 'unknown.' Defaults to 'unknown.'

7.2.1.63 Reference_genomic_location_in_assembly

Type: <u>Class Reference genomic location</u>

Package: PAGE-OM

Document:

A location in one chromosome of a reference genomic assembly. Instead of the reference sequence being an accessioned sequence, it is a versioned assembly.

Connections:

Connector		Source	Target
<u>Generalization</u>	Card. Role Name	Reference_genomic_location_in_assembly	Reference_genomic_location

Attributes:

Attribute	Lower bound	Notes
chromosome_name	0	Name of the chromosome in the assembly.

7.2.1.64 Run

Type: <u>Class Abstract run</u>

Package: PAGE-OM

Document:

The class contains information on measurement of samples, done on a physical device connected to plate. This information includes time of execution, name of instrument, etc.

Connector		Source	Target
Association	Card.	*	01
Plate used in experiment run.	Role		
	Name	Run	Plate
Association	Card.	01	*
	Role		
	Name	Page	Run
Generalization	Card.		
	Role		
	Name	Run	Abstract_run

Attributes:

Attribute	Lower bound	Notes
instrument	0	Name of the instrument
run_date	0	Date of run.

7.2.1.65 Set_of_haplotypes

Type: <u>Class Genomic observation</u>

Package: PAGE-OM

Document:

An extension point for collections of haplotypes.

Connector		Source	Target
Generalization	Card.		
	Role		
	Name	Haplotype_block	Set_of_haplotypes
Association	Card.	*	01
Haplotype set	Role		
	Name	Genomic_haplotype	Set_of_haplotypes
Association	Card.	*	*
Set of haplotypes that	Role		
are associated with the	Name	Haplotype_map	Set_of_haplotypes
map.			
Generalization	Card.		
	Role		
	Name	Gene_based_haplotype	Set_of_haplotypes
Generalization	Card.		
	Role		
	Name	Set_of_haplotypes	Genomic_observation

7.2.1.66 String_value

Type: <u>Class Value</u>

Package: PAGE-OM

Document:

Value of type string

Connections:

Connector		Source	Target
Generalization	Card.		
	Role		
	Name	String_value	Value

Attributes:

Attribute	Lower bound	Notes
value	1	Actual value

7.2.1.67 Structural_change

Type: <u>Class Gene product change</u>

Package: PAGE-OM

Document:

Change in the 3D structure of the polypeptide chain.

Connections:

Connector		Source	Target
Generalization	Card.		
	Role		
	Name	Structural_change	Gene_product_change
Association	Card.	*	*
Structural change that has impact	Role		affects_function
on function of protein.	Name	Functional_change	Structural_change
Association	Card.	*	*
Translational change that leads to a	Role		affects_structure
structural change.	Name	Structural_change	Translation_change
Association	Card.	01	*
	Role		
	Name	Page	Structural_change

7.2.1.68 Study

Type: <u>Class Identifiable</u>

Package: PAGE-OM

Document:

An extension point for adding other kinds of studies in the future.

Connector		Source	Target
<u>Generalization</u>	Card. Role Name	Association_study	Study
<u>Generalization</u>	Card. Role Name	Study	Identifiable

Attributes:

Attribute	Lower bound	Notes	
abstract	0	Abstract	
acknowledgements	0	Acknowledgements	
background	0	Background information	
conclusions	0	Summarizing conclusion for all experiments in this study	
key_results	0	Key findings	
limitations	0	Limitations	
objectives	0	Summarizing objective for all experiments in this study	
source_of_bias	0	Possible source of bias	
study_design	0	Study design	
study_power	0	Power of study	
study_size_reason	0	Reason for study size	
submission_date	0	Submission date of study	
title	0	Title of study	
update_date	0	Date when study is updated	

7.2.1.69 Time_accuracy

Type: <u>Class</u>

Package: PAGE-OM

Document:

Accuracy code contains information on incompleteness of time of measurement or information on reason why the time of measurement is unknown or incomplete.

Connector		Source	Target
Association	Card.	01	01
Accuracy code for	Role		
value.	Name	Observed_value	Time_accuracy

Attributes:

Attribute	Lower bound	Notes	
code	1	Accuracy code as defined in specific ontology.	

7.2.1.70 Transcription_change

Type: <u>Class Residue change</u>

Package: PAGE-OM

Document:

Change in the quality or quantity of the mature RNA product.

Connections:

Connector		Source	Target
Association	Card.	*	*
Transcription change that	Role		affects_protein
affects translation.	Name	Translation_change	Transcription_change
Association	Card.	*	*
Genic variation that	Role		affects_transcript
influences on the	Name	Transcription_change	Genic_variation
transcript change.			
Association	Card.	01	*
	Role		
	Name	Page	Transcription_change
Generalization	Card.		
	Role		
	Name	Transcription_change	Residue_change

Attributes:

Attribute	Lower bound	Notes
changed_codon	0 The new codon in the transcript, if applicable.	
codon_position	0	The first affected nucleotide in the codon. Values are: 1, 2 or 3.
original_codon	0	The affected codon in the transcript.

7.2.1.71 Translation_change

Type: <u>Class Residue change</u>

Package: PAGE-OM

Document:

Change in the quality or quantity of (predicted) polypeptide chain (2D).

Connections:

Connector		Source	Target
Generalization	Card.		
	Role		
	Name	Translation_change	Residue_change
Association	Card.	*	*
Translation that affects	Role		
function of protein.	Name	Functional_change	Translation_change
Association	Card.	*	*
Translational change that	Role		affects_structure
leads to a structural	Name	Structural_change	Translation_change
change.			
Association	Card.	*	*
Transcription change that	Role		affects_protein
affects translation.	Name	Translation_change	Transcription_change
Association	Card.	01	*
	Role		
	Name	Page	Translation_change

7.2.1.72 Unit

Type: <u>Class</u>

Package: PAGE-OM

Document:

Unit of value. Unit is defined using ontology term.

Connector		Source	Target
Aggregation	Card.	01	01
Unit of value	Role		
	Name	Unit	Value

Attributes:

Attribute	Lower bound	Notes
type	1	Type of unit

7.2.1.73 Value

Type: <u>Class</u> Abstract value

Package: PAGE-OM

Document:

Abstract class. Extension point for Value implementations. Value model is based on concept developed in Generation Challenge Program: http://pantheon.generationcp.org/demeter/Values.html

Connector		Source	Target
Aggregation	Card.	*	01
supporting_evidence	Role		
Values supporting the	Name	Evidence_code	Value
evidence.			
Generalization	Card.		
	Role		
	Name	Value	Abstract_value
Aggregation	Card.	*	01
	Role		
	Name	Value	Enum

Connector		Source	Target
Generalization	Card.		
	Role		
	Name	Value_range	Value
Generalization	Card.		
	Role		** 1
	Name	String_value	Value
Generalization	Card.		
	Role		
	Name	Boolean	Value
Aggregation	Card.	*	01
Constraints	Role		
	Name	Constraint	Value
Association	Card.	01	01
Score of evidence	Role		score score of value
(e.g., p-value)	Name	Evidence	Value
Association	Card.	01	1
Actual value of	Role		value
observation	Name	Observed_value	Value
Generalization	Card.		
	Role		
	Name	Experiment_result	Value
Aggregation	Card.	01	01
Unit of value	Role		
	Name	Unit	Value
Generalization	Card.		
	Role		
	Name	Numeric_value	Value
Generalization	Card.		
	Role		
	Name	Observed_value	Value

Generalization	Card. Role Name	Enum	Value
Association	Card.	01	*
Value can be	Role		hierarchical_value
composed of inferred	Name	Value	Value
from other values.			

7.2.1.74 Value_range

Type: <u>Class Value</u>

Package: PAGE-OM

Document:

Inclusive value range

Connections:

Connector		Source	Target
Generalization	Card.		
	Role		
	Name	Value_range	Value

Attributes:

Attribute	Lower bound	Notes
max	1	maximum value
min	1	minimum value

7.2.1.75 Variation_assay

Type: <u>Class Methodology</u>

Package: PAGE-OM

Document:

An experimental lab protocol and set of reagents for detecting the Genomic_alleles of Genomic_variations carried by an individual or a panel of individuals. Synonym: Assay. Non instrument part of the experiment - same assay can be used in different instrument runs.

Connector		Source	Target
Generalization	Card. Role Name	Multi_vartiation_assay	Variation_assay
<u>Generalization</u>	Card. Role Name	Variation_assay	Methodology
Association detectable genotypes All genotypes that can be detected. Gives information on all measurable variations measurable (by this assay) on the variation site.	Card. Role Name	* Variation_assay	* Latent_genotype
Association Genomic variation site for which assay was designed.	Card. Role Name	* Variation_assay	1 Genomic_variation
Aggregation Assays that are part of multivariation assay (for example assay that can be applied on different variation sites).	Card. Role Name	* Variation_assay	01 Multi_vartiation_assay
Association PCR primers	Card. Role Name	* Variation_assay	* Oligo
Association With assay details Used when assay level information is needed. Specific variation assay designed for genomic site (locus).	Card. Role Name	* Assayed_genomic_genotype	01 Variation_assay

Association	Card. Role	01	*
	Name	Page	Variation_assay
Association	Card.	*	01
With assay details	Role		
Assay designed for	Name	Frequency	Variation_assay
the variation site.			
Association is used			
when assay level			
information is needed.			
(Optional with the			
"direct" association			
from Frequency to			
Genomic_variation).			

Attributes:

Attribute	Lower bound	Notes
description	0	Free text description of the assay protocol.

7.2.1.76 FUGE

Package: PAGE-OM

Document:

FuGE (<u>http://fuge.sourceforge.net/</u>) is a model of the shared components in different functional genomics domains.

7.2.1.77 Ontology_source

Type: <u>Class Identifiable</u>

Package: FUGE

Document:

The source ontology or controlled vocabulary list that ontology terms have been obtained from.

Connector		Source	Target
Generalization	Card.		
	Role		
	Name	Ontology_source	Identifiable
Association	Card.	*	01
Source or name space	Role		
of the term.	Name	Ontology_term	Ontology_source

Attributes:

Attribute	Lower bound	Notes
ontology_URI	0	A URI is short for Uniform Resource Identifier.
		A URI is a compact sequence of characters that identifies an abstract or
		physical resource.

7.2.1.78 Ontology_term

Type: <u>Class Identifiable</u>

Package: FUGE

Document:

Ontology term, defined in more detail in FuGE (http://fuge.sourceforge.net/). This is just a place holder.

Connections:

Connector		Source	Target
Generalization	Card.		
	Role		
	Name	Ontology_term	Identifiable
Association	Card.	*	01
Source or name space of	Role		
the term.	Name	Ontology_term	Ontology_source

Attributes:

Attribute	Lower bound	Notes
term	1	Ontology term

7.2.1.79 BasicTypes

Package: PAGE-OM

Document:

XML basic types (http://www.w3.org/TR/xmlschema-2).

7.2.1.80 anySimpleType

Type: <u>Class anyType</u>

Package: BasicTypes

Document:

Connector		Source	Target
Generalization	Card.		
	Role		
	Name	decimal	anySimpleType
Generalization	Card.		
	Role		
	Name	float	anySimpleType
Generalization	Card.		
	Role		
	Name	anyURI	anySimpleType
Generalization	Card.		
	Role		
	Name	dateTime	anySimpleType
Generalization	Card.		
	Role		
	Name	time	anySimpleType

Connector		Source	Target
Generalization	Card.		
	Role		
	Name	double	anySimpleType
Generalization	Card.		
	Role		
	Name	anySimpleType	anyType
Generalization	Card.		
	Role		
	Name	string	anySimpleType
Generalization	Card.		
	Role		
	Name	date	anySimpleType
Generalization	Card.		
	Role		
	Name	boolean	anySimpleType

7.2.1.81 anyType

Type: <u>Class</u>

Package: BasicTypes

Document:

Connector		Source	Target
Generalization	Card.		
	Role		
	Name	anySimpleType	anyType

7.2.1.82 anyURI

Type: <u>Class anySimpleType</u>

Package: BasicTypes

Document:

Connections:

Connector		Source	Target
<u>Generalization</u>	Card. Role Name	anyURI	anySimpleType

7.2.1.83 boolean

Type: <u>Class anySimpleType</u>

Package: BasicTypes

Document:

Connections:

Connector		Source	Target
Generalization	Card. Role Name	boolean	anySimpleType

7.2.1.84 date

Type: <u>Class anySimpleType</u>

Package: BasicTypes

Document:

Connector		Source	Target
Generalization	Card.		
	Role		
	Name	date	anySimpleType

7.2.1.85 dateTime

Type: <u>Class anySimpleType</u>

Package: BasicTypes

Document:

Connections:

Connector		Source	Target
Generalization	Card.		
	Role		
	Name	dateTime	anySimpleType

7.2.1.86 decimal

Type: <u>Class anySimpleType</u>

Package: BasicTypes

Document:

Connections:

Connector		Source	Target
<u>Generalization</u>	Card. Role Name	decimal	anySimpleType
Generalization	Card. Role Name	integer	decimal

7.2.1.87 double

Type: <u>Class anySimpleType</u>

Package: BasicTypes

Document:

Connector		Source	Target
Generalization	Card.		
	Role		
	Name	double	anySimpleType

7.2.1.88 float

Type: <u>Class anySimpleType</u>

Package: BasicTypes

Document:

Connections:

Connector		Source	Target
Generalization	Card.		
	Role		
	Name	float	anySimpleType

7.2.1.89 int

Type: <u>Class long</u>

Package: BasicTypes

Document:

Connections:

Connector		Source	Target
Generalization	Card.		
	Role		
	Name	int	long
Generalization	Card.		
	Role		
	Name	short	int

7.2.1.90 integer

Type: <u>Class decimal</u>

Package: BasicTypes

Document:

Connector		Source	Target
Generalization	Card. Role Name	long	integer
<u>Generalization</u>	Card. Role Name	integer	decimal

7.2.1.91 long

Type: <u>Class integer</u>

Package: BasicTypes

Document:

Connections:

Connector		Source	Target
Generalization	Card.		
	Role		
	Name	int	long
Generalization	Card.		
	Role		
	Name	long	integer

7.2.1.92 short

Type: <u>Class int</u>

Package: BasicTypes

Document:

Connector		Source	Target
<u>Generalization</u>	Card. Role Name	short	int

7.2.1.93 string

Type: <u>Class anySimpleType</u>

Package: BasicTypes

Document:

Connections:

Connector		Source	Target
Generalization	Card. Role Name	string	anySimpleType

7.2.1.94 time

Type: <u>Class anySimpleType</u>

Package: BasicTypes

Document:

Connections:

Connector		Source	Target
Generalization	Card. Role Name	time	anySimpleType

7.2.1.95 SNP

Package: PAGE-OM

Document:

Module replicating part of OMG specification SNP (Single Nucleotide Polymorphism).

7.2.1.96 Anatomic_location

Type: <u>Class Identifiable</u>

Package: SNP

Document:

Description of the anatomical location the molecular sample is derived from. Best expressed as a controlled vocabulary of anatomical terms.

Connector		Source	Target
Association	Card.	*	*
Anatomic location	Role		
from which sample	Name	Molecular_sample	Anatomic_location
was taken.			
Association	Card.	01	*
	Role		
	Name	Page	Anatomic_location
Generalization	Card.		
	Role		
	Name	Anatomic_location	Identifiable

7.2.1.97 Annotation

Type: <u>Class</u>

Package: SNP

Document:

A free text of name and value pair. Note: name should be Ontology_term.

Connections:

Connector		Source	Target
Association	Card. Role Name	* Identifiable	* Annotation
Association	Card. Role Name	01 Page	* Annotation

Attributes:

Attribute	Lower bound	Notes
name	0	Name of the annotation feature
value	0	Value of annotation feature

7.2.1.98 CDS

Type: <u>Class Sequence</u>

Package: SNP

Document:

Region in a reference sequence that determines the start, end, and strand of the gene coding region.

Connections:

Connector		Source	Target
Association	Card.	01	01
Coding region that	Role		
is part of the gene	Name	CDS	Genomic_gene_structure
structure.			
Generalization	Card.		
	Role		
	Name	CDS	Sequence
Association	Card.	01	*
	Role		
	Name	Page	CDS

7.2.1.99 Contributor

Type: <u>Class Source</u>

Package: SNP

Document:

Person who has edited data in the data set. Synonym: curator.

Connector		Source	Target
Association	Card. Role Name	01 Page	* Contributor
Generalization	Card. Role Name	Contributor	Source

Attributes:

Attribute	Lower bound	Notes
date	0	Date of the editing.

7.2.1.100 Cytogenetic_location

Type: <u>Class Ordered location</u>

Package: SNP

Document:

A location in a cytogenetic map expressed as a band or a range of bands.

Connections:

Connector		Source	Target
Association	Card.	01	*
	Role		
	Name	Cytogenetic_map	Cytogenetic_location
Generalization	Card.		
	Role		
	Name	Cytogenetic_location	Ordered_location
Association	Card.	01	*
	Role		
	Name	Page	Cytogenetic_location

7.2.1.101 Cytogenetic_map

Type: <u>Class Ordered map</u>

Package: SNP

Document:

Map of cytogenetic bands describing their relative order.

Connector		Source	Target
Association	Card.	01	*
	Role		
	Name	Cytogenetic_map	Cytogenetic_location
Generalization	Card.		
	Role		
	Name	Cytogenetic_map	Ordered_map
Association	Card.	01	*
	Role		
	Name	Page	Cytogenetic_map

7.2.1.102 Db_xref

Type: <u>Class Identifiable</u>

Package: SNP

Document:

Cross reference between two Identifiables in different databases.

Connector		Source	Target
Association	Card.	*	*
	Role		
	Name	Identifiable	Db_xref
Association	Card.	01	01
	Role	identifier	
	Name	Db_xref	Bibliographic_reference
Association	Card.	01	*
	Role		
	Name	Page	Db_xref
Generalization	Card.		
	Role		
	Name	Db_xref	Identifiable

Attributes:

Attribute	Lower bound	Notes
db	0	The remote database name or abbreviation.
db_version	0	Version of the database
field	0	Field in the remote database where the UID value is found (e.g., ID or AC in EMBL). Optional
uid	1	Unique identifier in the remote database.
url	0	Full URL to the cross-referenced entry.

7.2.1.103 Exon

Type: <u>Class Sequence</u>

Package: SNP

Document:

Region in a reference sequence that determines the start, end, and strand of the transcript that is not spliced away.

Connections:

Connector		Source	Target
Association	Card.	1*	01
Exons that are part of	Role		
gene structure.	Name	Exon	Genomic_gene_structure
Association	Card.	01	*
	Role		
	Name	Page	Exon
Generalization	Card.		
	Role		
	Name	Exon	Sequence
			-

7.2.1.104 Gene_product_change

Type: <u>Class Identifiable</u>

Package: SNP

Document:

Free form description of change in gene product.

Connector		Source	Target
Generalization	Card.		
	Role		
	Name	Structural_change	Gene_product_change
Generalization	Card.		
	Role		
	Name	Gene_product_change	Identifiable
Generalization	Card.		
Generalization	Role		
	Name	Residue_change	Gene_product_change
Generalization	Card.		
	Role		
	Name	Functional_change	Gene_product_change

Attributes:

Attribute	Lower bound	Notes
label	0	Human understandable term for the change (e.g., missense, truncation).

7.2.1.105 Genetic_location

Type: <u>Class Ordered location</u>

Package: SNP

Document:

A relative location of a marker in a genetic map based on recombination.

Connector		Source	Target
Association	Card.	01	*
	Role		
	Name	Genetic_map	Genetic_location
Generalization	Card.		
	Role		
	Name	Genetic_location	Ordered_location
Association	Card.	01	*
	Role		
	Name	Page	Genetic_location

7.2.1.106 Genetic_map

Type: <u>Class Ordered map</u>

Package: SNP

Document:

A map containing the order and non-metric distance between genetic markers for identifiable sequence features. Unit: centiMorgan.

Connector		Source	Target
Association	Card.	01	*
	Role		
	Name	Genetic_map	Genetic_location
Generalization	Card.		
	Role		
	Name	Genetic_map	Ordered_map
Association	Card.	01	*
	Role		
	Name	Page	Genetic_map

7.2.1.107 Genomic_reference_allele

Type: <u>Class Genomic allele</u>

Package: SNP

Document:

The DNA sequence of a Genomic_variation as it appears in the public database.

Connections:

Connector		Source	Target
Generalization	Card. Role		
	Name	Genomic_reference_allele	Genomic_allele
Association	Card. Role Name	* Reference_genomic_assembly	* present_in Genomic_reference_allele
Association	Card.	01	01
The DNA sequence of a	Role	one_of	
genomic variation as it appears in the public database.	Name	Genomic_reference_allele	Genomic_allele
Association	Card.	01	*
	Role		
	Name	Page	Genomic_reference_allele

7.2.1.108 Geographic_location

Type: <u>Class Identifiable</u>

Package: SNP

Document:

Location of an individual or population in a geographic map. Locations are expressed in decimal degrees. Northern latitudes (if north of the equator) and eastern longitudes (if east of GM) have positive values by convention.

Connector		Source	Target
Association	Card.	*	01
Geographic location of individual	Role		
or group of individuals (panel)	Name	Abstract_population	Geographic_location
Association	Card.	01	*
	Role		
	Name	Page	Geographic_location
Generalization	Card.		
	Role		
	Name	Geographic_location	Identifiable

Attributes:

Attribute	Lower bound	Notes
max_latitude	0	Upper bound of a geographical location expressed in degrees from the equator.
max_longitude	0	Upper bound of a geographical location expressed in degrees from the Greenwich meridian.
min_latitude	0	Lower bound of a geographical location expressed in degrees from the equator.
min_longitude	0	Lower bound of a geographical location expressed in degrees from the Greenwich meridian.

7.2.1.109 Identifiable

Type: <u>Class</u>

Package: SNP

Document:

Anything with a unique identifier.

Connector		Source	Target
Generalization	Card. Role		
	Name	Latent_genotype	Identifiable
Generalization	Card.		
	Role Name	Plate	Identifiable
	Inallie	r late	Identifiable
Aggregation	Card.	*	01
supporting_source	Role	Y 1	P · 1
Supporting evidences: Citations, studies,	Name	Identifiable	Evidence
ontology terms, etc.			
Generalization	Card.		
	Role		
	Name	Subject_descriptor	Identifiable
Generalization	Card.		
	Role		
	Name	Hypothesis	Identifiable
Generalization	Card.		
	Role		
	Name	Abstract_run	Identifiable
Association	Card.	*	*
	Role		
	Name	Identifiable	Annotation
Association	Card.	*	*
	Role		
	Name	Identifiable	Publication
Association	Card.	*	*
	Role		
	Name	Identifiable	Db_xref
Generalization	Card.		
	Role		
	Name	Bibref_scope	Identifiable
L			

Generalization	Card.		
	Role		
	Name	Journal	Identifiable
Association	Card.	01	01
Source of identifiable.	Role		
	Name	Identifiable	Source
Generalization	Card.		
	Role		
	Name	Gene_product_change	Identifiable
Generalization	Card.		
	Role		
	Name	Ontology_source	Identifiable
Generalization	Card.		
	Role		
	Name	Algorithm	Identifiable
Generalization	Card.		
	Role		
	Name	Abstract_value	Identifiable
Generalization	Card.		
	Role		
	Name	Ontology_term	Identifiable
Generalization	Card.		
	Role		
	Name	Genomic_observation	Identifiable
Generalization	Card.		
	Role		
	Name	Provider	Identifiable
Generalization	Card.		
	Role		
	Name	Map	Identifiable
Generalization	Card.		
	Role		
	Name	Taxon	Identifiable

Generalization	Card.		
Generunzation	Role		
	Name	Anatomic location	Identifiable
	Ivallie	Anatomic_location	Identifiable
Generalization	Card.		
	Role		
	Name	Study	Identifiable
Generalization	Card.		
	Role		
	Name	Conclusion	Identifiable
Generalization	Card.		
	Role		
	Name	Observation_method	Identifiable
<u>Generalization</u>	Card.		
	Role		
	Name	Methodology	Identifiable
<u>Generalization</u>	Card.		
<u>o min milwion</u>	Role		
	Name	Abstract_observation_target	Identifiable
Generalization	Card.		
	Role		
	Name	Genotype_phenotype_correlation_experiment	Identifiable
Generalization	Card.		
	Role		
	Name	Observable_feature_category	Identifiable
<u>Generalization</u>	Card.		
	Role		
	Name	Abstract_observable_feature	Identifiable
<u>Generalization</u>	Card.		
	Role		
	Name	Geographic_location	Identifiable
0			
<u>Generalization</u>	Card.		
			1
	Role Name	Locatable	Identifiable

Generalization	Card. Role Name	Location	Identifiable
Generalization	Card. Role Name	Db_xref	Identifiable

Attributes:

Attribute	Lower bound	Notes
creation_date	0	Date of creation of the object.
delete_date	0	Date of deletion of the object.
lsid	1	Life Science Identifier.
modify_date	0	Date of last modification of the object.
name	0	Name can be non unique. Display name

7.2.1.110 Locatable

Type: <u>Class Identifiable</u>

Package: SNP

Document:

Abstract class for anything that can be placed on a sequence (i.e., can act as a sequence feature).

Connector		Source	Target
Generalization	Card.		
	Role		
	Name	Genomic_gene_structure	Locatable
Generalization	Card.		
	Role		
	Name	Genomic_variation	Locatable
Association	Card.	*	*
Locations	Role		
Locations	Name	e Locatable Location	
Generalization	Card.		
	Role		
	Name	Residue_change Locatable	
Generalization	Card.		
	Role		
	Name	Sequence	Locatable
Generalization	Card.		
	Role		
	Name	Locatable	Identifiable

7.2.1.111 Location

Type: <u>Class Identifiable</u>

Package: SNP

Document:

A position in an abstract map.

	Source	Target
Card.	* 01	
Role		
Name	Location	Location
Card.		
Role		
Name	Reference_genomic_location	Location
Card.	01	*
Name	Мар	Location
Card.		
Role		
Name	Ordered_location	Location
Card.	* *	
Role		
Name	Locatable Location	
Card.		
Role		
Name	Location	Identifiable
	Role Name Card. Role Name Card. Role Name Card. Role Name Card. Role Name	Card. Role Name*Card. Role NameLocationCard. Role NameReference_genomic_locationCard. Role Name01Card. Role NameMapCard. Role NameOrdered_locationCard. Role Name*Card. Role NameLocatableCard. Role NameLocatable

7.2.1.112 Map

Type: <u>Class Identifiable</u>

Package: SNP

Document:

An abstract map.

Connector		Source	Target
Generalization	Card.		
	Role		
	Name	Physical_map	Map
Association	Card.	01	*
	Role		
	Name	Мар	Location
Generalization	Card. Role		
	Name	Ordered_map	Мар
Generalization	Card.		
	Role		
	Name	Мар	Identifiable

7.2.1.113 Methodology

Type: <u>Class Identifiable</u>

Package: SNP

Document:

Abstract class for a laboratory method or a computational protocol.

Connector		Source	Target
Generalization	Card.		
	Role	X7	Matha 1.1.
	Name	Variation_assay	Methodology
Generalization	Card.		
	Role		
	Name	Haplotype_derivation_methods	Methodology
Generalization	Card.		
	Role		
	Name	Methodology	Identifiable

7.2.1.114 Oligo

Type: <u>Class Sequence</u>

Package: SNP

Document:

A DNA oligonucleotide used for detection and assay of Genomic_variations in Variation_assays. Synonym: primer **Connections:**

Connector		Source	Target
Generalization	Card.		
	Role		
	Name	Oligo	Sequence
Association	Card.	*	*
PCR primers.	Role		
	Name	Variation_assay	Oligo
· · ··	G 1		*
<u>Association</u>	Card.	01	*
	Role		
	Name	Page	Oligo

7.2.1.115 Ordered_location

Type: <u>Class Location</u>

Package: SNP

Document:

A location on a secondary map that gives ordering information. That map can be a genetic or a cytogenetic map.

Connector		Source	Target
Generalization	Card.		
	Role		
	Name	Genetic_location	Ordered_location
Generalization	Card.		
	Role		
	Name	Ordered_location	Location
Association	Card.	*	01
Ordered location of	Role		
variation (e.g.,	Name	Ordered_location	Genomic_variation
cytogenetic location)			
Generalization	Card.		
	Role		
	Name	Cytogenetic_location	Ordered_location

Attributes:

Attribute	Lower bound	Notes
position	0	Location description

7.2.1.116 Ordered_map

Type: <u>Class Map</u>

Package: SNP

Document:

A non-metric map category.

Connector		Source	Target
<u>Generalization</u>	Card. Role		
	Name	Cytogenetic_map	Ordered_map
<u>Generalization</u>	Card. Role Name	Genetic_map	Ordered_map
Generalization	Card. Role Name	Ordered_map	Мар

7.2.1.117 Organization

Type: <u>Class Provider</u>

Package: SNP

Document:

Affiliation of a group of unidentified persons.

Connections:

Connector		Source	Target
Generalization	Card. Role Name	Organization	Provider
Association	Card. Role Name	01 Page	* Organization

7.2.1.118 Person

Type: <u>Class Provider</u>

Package: SNP

Document:

An individual identified by name who is involved with creating or disseminating publications. Possible roles are author, editor, contributor, publisher, or applicant.

Connector		Source	Target
Generalization	Card.		
	Role		
	Name	Person	Provider
Association	Card.	*	01
	Role	editor	
	Name	Person	Book
Association	Card.	01	*
	Role		
	Name	Page	Person
Association	Card.	01	01
Curator of evidence.	Role		curator Curator of evidence
	Name	Evidence	Person

Attributes:

Attribute	Lower bound	Notes
affiliation	0	Name of the organization the person is affiliated with.
email	0	Email address
et_al	0	Indicator that there are more persons in the list of persons; used typically for the bibliographic reference that contains only an abbreviated author list. Last listed author should have et_al set to true.
first_name	0	First name
mid_initials	0	Initials of any subsequent personal names.
postal_address	0	Full postal address
surname	0	Last name.

7.2.1.119 Physical_map

Type: <u>Class Map</u>

Package: SNP

Document:

Map of physical entities (e.g., clones, contigs).

Connector		Source	Target
Generalization	Card.		
	Role		
	Name	Physical_map	Map
Generalization	Card.		
	Role		
	Name	Haplotype_map	Physical_map
Generalization	Card.		
	Role		
	Name	Sequence_map	Physical_map

7.2.1.120 Reference_genomic_assembly

Type: <u>Class Sequence map</u>

Package: SNP

Document:

Set of reference sequences (Reference_genomic_landmarks) with an algorithm to define the genome and its constituents.

Connector		Source	Target
Association Set of genomic landmarks that are part of the reference genomic assembly.	Card. Role Name	* Reference_genomic_landmark	01 Reference_genomic_assembly
Association Reference assembly on which locations are defined (coordinate system).	Card. Role Name	01 Reference_genomic_assembly	* Reference_genomic_location
Association	Card. Role Name	* Reference_genomic_assembly	01 Taxon
Generalization	Card. Role Name	Reference_genomic_assembly	Sequence_map
Association	Card. Role Name	* Reference_genomic_assembly	* present_in Genomic_reference_allele
Association	Card. Role Name	01 Page	* Reference_genomic_assembly

7.2.1.121 Reference_genomic_landmark

Type: <u>Class Sequence</u>

Package: SNP

Document:

An accessioned genomic sequence that can be unambiguously assigned to a location in an assembly based on information in public databases.

Connector		Source	Target
Association	Card.	*	01
Set of genomic	Role		
landmarks that are	Name	Reference_genomic_landmark	Reference_genomic_assembly
part of the reference			
genomic assembly.			
Association	Card.	01	*
Landmark of the	Role		
location. Identified	Name	Reference_genomic_landmark	Reference_genomic_location
region on assembly.			
Association	Card.	01	01
Genomic landmark	Role		
(part of sequence	Name	Genomic_variation	Reference_genomic_landmark
assembly)			
Generalization	Card.		
	Role		
	Name	Reference_genomic_landmark	Sequence
Association	Card.	01	*
	Role		
	Name	Page	Reference_genomic_landmark
			-

7.2.1.122 Residue_change

Type: <u>Class Gene product change, Locatable</u>

Package: SNP

Document:

Abstract superclass for classes describing residue changes in gene-related sequences.

Connector		Source	Target
Generalization	Card. Role Name	Translation_change	Residue_change
Generalization	Card. Role Name	Genic_variation	Residue_change

Generalization	Card. Role Name	Residue_change	Gene_product_change
Generalization	Card. Role Name	Residue_change	Locatable
Generalization	Card. Role Name	Transcription_change	Residue_change

Attributes:

Attribute	Lower bound	Notes
changed_residue	0	The new residue in the reference sequence.
original_residue	0	The affected residue in the reference sequence.

7.2.1.123 Sequence

Type: <u>Class Locatable, Sequence map</u>

Package: SNP

Document:

Biological sequence. A sequence accessioned by a public database and associated with an accessioned taxon, a version number, and a release date.

Connector		Source	Target
Generalization	Card.		
	Role		
	Name	Oligo	Sequence
Generalization	Card.		
	Role		
	Name	CDS	Sequence
Generalization	Card.		
Generalization	Role		
	Name	Genomic_allele	Sequence
Generalization	Card.		
	Role		
	Name	Reference_genomic_landmark	Sequence
Generalization	Card.		
	Role		
	Name	Sequence	Locatable
Generalization	Card.		
	Role		
	Name	Exon	Sequence
Generalization	Card.		
	Role		
	Name	Sequence	Sequence_map

Attributes:

Attribute	Lower bound	Notes
molecule	0	Indicates the alphabet of the sequence molecule (e.g., 'DNA,' 'RNA,' 'protein').
sequence	0	The residue sequence string.

7.2.1.124 Sequence_map

Type: <u>Class Physical map</u>

Package: SNP

Document:

A map composed of one or more biological sequences.

Connections:

Connector		Source	Target
Generalization	Card.		
	Role		
	Name	Reference_genomic_assembly	Sequence_map
Generalization	Card.		
	Role		
	Name	Sequence	Sequence_map
Generalization	Card.		
	Role		
	Name	Sequence_map	Physical_map

7.2.1.125 Subject_descriptor

Type: <u>Class Identifiable</u>

Package: SNP

Document:

Subject term and vocabulary name container.

Connector		Source	Target
Generalization	Card.		
	Role		
	Name	Subject_descriptor	Identifiable
Association	Card.	*	01
	Role	subject_heading	
	Name	Subject_descriptor	Bibref_subject
Association	Card.	*	01
	Role	code	
	Name	Subject_descriptor	Bibref_subject
Association	Card.	*	01
	Role	keyword	
	Name	Subject_descriptor	Bibref_subject
Association	Card.	01	*
ASSOCIATION	Role	01	
	Name	Page	Subject_descriptor

Attributes:

Attribute	Lower bound	Notes
term	0	The keyword, code, or subject heading value string.
vocabulary_name	0	Name of the controlled vocabulary. For example, Sears List of Subject Headings (SEARS), Library of Congress Subject Headings (LCSH), or Medical Subject Headings (MeSH).

7.2.1.126 Taxon

Type: <u>Class Identifiable</u>

Package: SNP

Document:

Taxonomic unit. The UID is typically a species TaxID from the Taxonomy Database (http://www.ncbi.nih.gov/Taxonomy/).

Connector		Source	Target
Association	Card.	*	*
Taxonomic name (e.g.,	Role		
species) of individual or	Name	Abstract_population	Taxon
population.			
Association	Card.	*	01
	Role		
	Name	Reference_genomic_assembly	Taxon
Association	Card.	01	*
	Role		
	Name	Page	Taxon
Generalization	Card.		
	Role		
	Name	Taxon	Identifiable

Attributes:

Attribute	Lower bound	Notes	
rank	0	Rank (taxonomic category) of the taxon in the hierarchy. Typically 'species' or 'family.'	
scientific_name	0	Scientific name, e.g., Homo sapiens.	

7.2.1.127 BREF

Package: PAGE-OM

Document:

Module covering bibliographic references as defined in OMG specification SNP (Single Nucleotide Polymorphism), located at: http://www.omg.org/spec/SNP/.

7.2.1.128 Article

Type: <u>Class Bibliographic reference</u>

Package: BREF

Document:

Non fictional prose forming an independent part of a publication.

Connector		Source	Target
Generalization	Card.		
	Role		
	Name	Journal_article	Article
Generalization	Card. Role		
	Name	Article	Bibliographic_reference
Generalization	Card.		
	Role		
	Name	Book_article	Article

Attributes:

Attribute	Lower bound	Notes
first_page	0	First page in an article
last_page	0	Last page in an article

7.2.1.129 Bibliographic_reference

Type: <u>Class Publication</u>

Package: BREF

Document:

The BibliographicReference class is the core of the data model. It is a super-class for all specialized citation types, but it can also be instantiated and represent an additional type not specifically defined in this specification.

Connector		Source	Target
Generalization	Card. Role Name	Article	Bibliographic_reference
Generalization	Card. Role Name	Book	Bibliographic_reference
Generalization	Card. Role Name	Patent	Bibliographic_reference
<u>Generalization</u>	Card. Role Name	Thesis	Bibliographic_reference
<u>Generalization</u>	Card. Role Name	Web_resource	Bibliographic_reference
Association	Card. Role Name	01 desciption Bibref_description	01 Bibliographic_reference
<u>Generalization</u>	Card. Role Name	Tech_report	Bibliographic_reference
Association	Card. Role Name	01 status Entry_status	01 Bibliographic_reference
Generalization	Card. Role Name		
<u>Generalization</u>	Card. Role Name	Bibliographic_reference	Publication

Association	Card.	01	01
	Role	identifier	
	Name	Db_xref	Bibliographic_reference
Association	Card.	01	01
	Role	publisher	
	Name	Provider	Bibliographic_reference
Association	Card.	*	01
	Role		
	Name	Provider	Bibliographic_reference
Association	Card.	*	01
	Role	author	
	Name	Provider	Bibliographic_reference
Association	Card.	01	01
	Role	subject	
	Name	Bibref_subject	Bibliographic_reference
Association	Card.	01	01
	Role	coverage	
	Name	Bibref_scope	Bibliographic_reference
Association	Card.	*	01
	Role	contributor	
	Name	Provider	Bibliographic_reference
Association	Card.	01	*
	Role		
	Name	Page	Bibliographic_reference

Attributes:

Attribute	Lower bound	Notes	
date	0	Defines a date associated with an event in the life cycle of the cited resource, when this resource became available. Usually, it is a date of publishing, however, for not yet published resources, it can be a date of creation.	
format	0	Describes the physical or digital manifestation of the cited resource. It can have very different content depending on the citation type.	
language	0	 Defines a language of the intellectual contents of the citation type. Defines a language of the intellectual contents of the cited resource. The recommendation is to use values as defined by RFC1766 that includes a two-letter Language Code (taken from the ISO639 standard, followed optionally by a two-letter Country Code (taken from the ISO3166 standard). For example, "en" for English, "fr" for French, or "en-uk" for English used in the United Kingdom. Another possibility is to use MARC List of Languages. 	
rights	0	Specifies information about rights over the cited resource. Typically, it contains a rights management statement for the resource, or it refers to a service providing such information. Rights information often encompasses Intellectual Property Rights [IPR], Copyrights, and various Property Rights.	
title	0	A title given to the cited resource (a name by which the resource is formally known).	
type	0	It defines the nature or genre of the cited resource. Although a working draft of Dublin Core Types recommends a type classification, the proposed types are mostly out of scope of this specification. The majority of cited resources would fall in the same category "text." For the future, however, Dublin Core is considering the addition of subtypes to the high level types, or other ways of making sub-categories	

7.2.1.130 Bibref_description

Type: <u>Class</u>

Package: BREF

Document:

A brief account of the content of the cited resource. It can be either the abstract, or the table of contents, or both. It can be written in a language different from the language of the cited resource.

Connector		Source	Target
Association	Card.	01	01
	Role	description	
	Name	Bibref_description	Bibliographic_reference
Association	Card.	01	*
	Role		
	Name	Page	Bibref_description

Attributes:

Attribute	Lower bound	Notes
abstract_type	0	Format of the abstract expressed in MIME (Multipurpose Internet Mail Extensions)
language	0	Language of the description
table_of_contents	0	A list of divisions (chapters or articles) and the pages on which they start
the_abstract	0	Summary of the main points of the publication.
toc_type	0	Format of the table of contents expressed in MIME (Multipurpose Internet Mail Extensions).

7.2.1.131 Bibref_scope

Type: <u>Class Identifiable</u>

Package: BREF

Document:

It defines the extent or scope of the content of the cited resource. It can include spatial location (a place name or geographic co-ordinates), temporal period (a period label, date, or date range), or both. Finally, it can have additional dynamic properties such as jurisdiction.

Connector		Source	Target
Generalization	Card. Role Name	Bibref_scope	Identifiable
Association	Card. Role Name	01 coverage Bibref_scope	01 Bibliographic_reference

Attributes:

Attribute	Lower bound	Notes
spatial_location	0	A place or area name or geographic coordinates in string format.
temporal_period	0	A period label, date, or date range.

7.2.1.132 Bibref_subject

Type: <u>Class</u>

Package: BREF

Document:

It defines the topic of the content of the cited resource.

Connector		Source	Target
Association	Card.	*	01
	Role	subject_heading	
	Name	Subject_descriptor	Bibref_subject
Association	Card.	*	01
	Role	code	
	Name	Subject_descriptor	Bibref_subject
Association	Card.	*	01
	Role	keyword	
	Name	Subject_descriptor	Bibref_subject
Association	Card.	01	01
	Role	subject	
	Name	Bibref_subject	Bibliographic_reference

7.2.1.133 Book

Type: <u>Class Bibliographic reference</u>

Package: BREF

Document:

A written work or composition that has been published; usually printed on pages bound together.

Connector		Source	Target
<u>Generalization</u>	Card. Role Name	Book	Bibliographic_reference
Association	Card. Role Name	1 from_book Book	01 Book_article
Association	Card. Role Name	* editor Person	01 Book

Attributes:

Attribute	Lower bound	Notes
edition	0	Name of the edition.
isbn	0	International Standard Book Number
series	0	Name of a collection of books.
volume	0	Volume number of the book in a series.

7.2.1.134 Book_article

Type: <u>Class Article</u>

Package: BREF

Document:

Article that forms part of a book.

Connections:

Connector		Source	Target
Generalization	Card. Role Name	Book_article	Article
Association	Card. Role Name	1 from_book Book	01 Book_article

7.2.1.135 Distributor

Type: <u>Class Source</u>

Package: BREF

Document:

The original source of the data.

Connector		Source	Target
Generalization	Card.		
	Role		
	Name	Distributor	Source

7.2.1.136 Entry_status

Type: <u>Class Publication</u>

Package: BREF

Document:

Defines information related to the citation itself rather than to the cited resource.

Connections:

Connector		Source	Target
Association	Card. Role Name	01 status Entry_status	01 Bibliographic_reference
Generalization	Card. Role Name	Entry_status	Publication

Attributes:

Attribute	Lower bound	Notes
last_modified_date	0	last date the citation entry was changed
subset	0	Some bibliographic repositories consist of several, or even many, databases. The subset helps to locate the citation.

7.2.1.137 Journal

Type: <u>Class Identifiable</u>

Package: BREF

Document:

A class describing a journal; a periodical dedicated to a particular subject. The citations referring to the journal articles have a reference to this class. There are only few explicit attributes defined, the rest are accessible using dynamic properties.

Connector		Source	Target
Generalization	Card.		
	Role		
	Name	Journal	Identifiable
Association	Card.	1	01
	Role	from_journal	
	Name	Journal	Journal_article
Association	Card.	01	*
	Role		
	Name	Page	Journal

Attributes:

Attribute	Lower bound	Notes
abbreviation	0	Accepted abbreviated form of the journal name.
issn	0	The ISSN (International Standard Serial Number) is an eight-digit number that identifies periodical publications as such.

7.2.1.138 Journal_article

Type: <u>Class Article</u>

Package: BREF

Document:

Article, especially a scientific one that forms part of a journal.

Connector		Source	Target
<u>Generalization</u>	Card.		
	Role	x 1 1	A 1
	Name	Journal_article	Article
Association	Card.	1	01
	Role	from_journal	
	Name	Journal	Journal_article

Attributes:

Attribute	Lower bound	Notes	
issue	0	Integer indicating the ordering of the issue within a volume.	
issue_supplement	0	Additional identifier for a separate supplement of the issue.	
volume	0	Volume number of the journal. Typically all issues of a journal published within a year belong to the same volume.	

7.2.1.139 Patent

Type: <u>Class Bibliographic reference</u>

Package: BREF

Document:

A document granting an inventor sole rights to an invention.

Connections:

Connector		Source	Target
<u>Generalization</u>	Card. Role Name	Patent	Bibliographic_reference
Association	Card. Role Name	01 applicant Provider	01 Patent

Attributes:

Attribute	Lower bound	Notes
doc_number	0	Patent identifier
doc_office	0	Name of the patent office (e.g., European Patent Office).
doc_type	0	Type of a patent (e.g., 'utility,' 'design,' and 'plant.'

7.2.1.140 Proceeding

Type: <u>Class Bibliographic reference</u>

Package: BREF

Document:

Printed communication from a scientific organization.

Connector		Source	Target
Generalization	Card.		
	Role		
	Name	Proceeding	Bibliographic_reference

7.2.1.141 Provider

Type: <u>Class Identifiable</u>

Package: BREF

Document:

Bibliographic resources. The most obvious examples are authors, but it includes also publishers and other contributors.

These attributes define the active participants. They may be persons, organizations, or even services. A publisher is responsible for making the resource available. The authors and contributors are in ordered lists. The authors and contributors are responsible for creating the contents of the cited resource. There is no formal definition of how this Single Nucleotide Polymorphisms Specification responsibility is divided between them. However, the authors are usually primary creators while contributors may be illustrators, translators, or other creative providers. Their role may be specified in a separate attribute in dynamic properties.

Connector		Source	Target
Generalization	Card.		
	Role		
	Name	Organization	Provider
Generalization	Card.		
	Role		
	Name	Person	Provider
Association	Card.	01	01
	Role	publisher	
	Name	Provider	Bibliographic_reference
Association	Card.	*	01
	Role		
	Name	Provider	Bibliographic_reference
Association	Card.	*	01
Association	Role	author	01
	Name	Provider	Bibliographic_reference
	Name	Tiovider	Dibilographic_reference
Association	Card.	01	01
	Role	applicant	
	Name	Provider	Patent
· · /·	0.1	*	
Association	Card. Role		01
		contributor	Dibliggerschig auforen er
	Name	Provider	Bibliographic_reference
Generalization	Card.		
	Role		
	Name	Service	Provider
Concustion	Cord		
Generalization	Card.		
	Role	Durani da u	I de est Cich le
	Name	Provider	Identifiable

7.2.1.142 Publication

Type: <u>Class</u>

Package: BREF

Document:

A Citation. REF BibRef OMG standard. Not identifiable (Defined in model).

Connections:

Connector		Source	Target
Association	Card.	*	*
	Role		
	Name	Identifiable	Publication
Generalization	Card.		
	Role		
	Name	Bibliographic_reference	Publication
Generalization	Card.		
	Role		
	Name	Entry_status	Publication

7.2.1.143 Service

Type: <u>Class Provider</u>

Package: BREF

Document:

Provider of software service

Connector		Source	Target
<u>Generalization</u>	Card. Role Name	Service	Provider
Association	Card. Role Name	01 Page	* Service

7.2.1.144 Source

Type: <u>Class</u>

Package: BREF

Document:

Source of the data. Individual or institute.

Connections:

Connector		Source	Target
Generalization	Card.		
	Role		
	Name	Distributor	Source
Association	Card.	01	01
Source of identifiable.	Role		
	Name	Identifiable	Source
Generalization	Card.		
	Role		
	Name	Contributor	Source
Association	Card.	01	*
	Role		
	Name	Page	Source

Attributes:

Attribute	Lower bound	Notes
address	0	Street address.
email	0	Contact e-mail.
fax	0	Fax number.
institution	0	Name of the institution
name	0	Name of the Source.
tel	0	Telephone number.

7.2.1.145 Tech_report

Type: <u>Class Bibliographic reference</u>

Package: BREF

Document:

Technical report

Connections:

Connector		Source	Target
Generalization	Card. Role Name	Tech_report	Bibliographic_reference

7.2.1.146 Thesis

Type: <u>Class Bibliographic reference</u>

Package: BREF

Document:

A treatise advancing a new point of view resulting from original research; usually a requirement for an advanced academic degree.

Connections:

Connector		Source	Target
Generalization	Card.		
	Role		
	Name	Thesis	Bibliographic_reference

7.2.1.147 Web_resource

Type: <u>Class Bibliographic reference</u>

Package: BREF

Document:

A referred web address

Connector		Source	Target
Generalization	Card.		
	Role		
	Name	Web_resource	Bibliographic_reference

Attributes:

Attribute	Lower bound	Notes
cost	0	Cost of accessing the information
estimated_size	0	Rough size of the retrieved reference entry.
url	0	Uniform Resource Locator

8 Platform Specific Model

The previous chapter defines a platform independent model. The real implementations, however, are expected to depend on a more specific platform. This chapter shows an XML-based platform specific model expressing exchange format for data that conforms to platform independent model described above.

The platform specific model for XML derives its architecture according to the XML as suggested by W3C document "Extensible Markup Language (XML) 1.0 (http://www.w3.org/TR/REC-xml/)."

The model is defined by XML Schema as suggested by following W3C documents.

- XML Schema Part 0: Primer (http://www.w3.org/TR/xmlschema-0/)
- XML Schema Part 1: Structure (http://www.w3.org/TR/xmlschema-1/)
- XML Schema Part 2: Datatypes (http://www.w3.org/TR/xmlschema-2/)

The normative XML schema was generated from the modeling tool Enterprise Architect (EA), version 7.0.817.1. The target namespaces were propagated by the EA tool into the resulting XML Schema. However, because these target namespaces are not part of the XMI, when using a different tool, the namespaces must be changed in the resulting XML Schema manually as follows:

UML Package name	Target namespace
SNP	http://www.openpml.org/page-om/snp
SNP2	http://www.openpml.org/page-om/snp2
PAGE	http://www.openpml.org/page-om/page
BREF	http://www.openpml.org/page-om/bref
FUGE	http://www.openpml.org/page-om/fuge

Also following manual modifications were done into the XML schema files:

SchemaLocations attributes were added into the import elements for all packages (snp.xsd, snp2.xsd, page.xsd, bref.xsd and fuge.xsd) respectively.

Duplicate attributes coming from diamond inheritance are removed manually from snp.xsd file by editing out first occurrences of attributes from lsid to Source in Sequence and Residue elements.

The normative XML schema also consistently uses constructs xs:choice minOccurs="0" maxOccurs="unbounded" instead of constructs xs:sequence.

The normative XML Schema is attached in the "Associated files" as file page-om.xsd.

Annex A Accompanying Files

(Informative)

This annex is a set of the accompanying files. Some of these files are normative and some of them contain examples and convenient images. If there is a discrepancy between the contents of the normative files and this document, then the normative files take precedence.

The accompanied files are divided into two sections, PIM and PSM. The PIM section includes files related directly to the "Platform Independent Model," the PSM section contains the files used in the "Platform Specific Model."

Platform Independent Model

PAGE-OM_uml_2.1_xmi_2.1.xml

A normative representation of the PAGE-OM specification.

PAGE-OM.EAP

This is the main file created by the Enterprise Architect (http://www.sparxsystems.com/) modeling tool. It served as a base for generating the XMI and description files, mentioned above.

01_Association_study.tiff

02_Sample.tiff

- 03_Genotype_overview.tiff
- 04_Phenotype_overview.tiff
- 05_Genotype_in_details.tiff
- 06_Frequency.tiff
- 07_Haplotype.tiff
- 08_Sequence.tiff
- 09_Map.tiff
- 90_Identifiable.tiff
- 91_Evidence_and_Value.tiff

Diagrams of the PAGE-OM specification. These are the same diagrams as in this document but perhaps with a better resolution.

Platform Specific Model

basictypes.xsd bref.xsd fuge.xsd page-om.xsd snp.xsd

Annex B References

(Informative)

- Brookes et.al., The Phenotype and Genotype Experiment Object Model (PaGE-OM): a robust data structure for information related to DNA variation, Human Mutation (2009), 6, p. 968-977
- Sherry ST, Ward MH, Kholodov M, Baker J, Phan L, Smigielski EM, Sirotkin K. (2001) dbSNP: the NCBI database of genetic variation. Nucleic Acids Res. 29(1):308-311; see also <u>http://www.ncbi.nlm.nih.gov/SNP/index.html</u>
- Thorisson GA, Stein LD. (2003) The SNP Consortium website: past, present, and future. Nucleic Acids Res. 31(1):124-127; see also <u>http://snp.cshl.org/</u>
- Fredman D, Siegfried M, Yuan YP, Bork P, Lehvaslaiho H, Brookes AJ. (2002) HGVbase: a human sequence variation database emphasizing data quality and a broad spectrum of data sources. Nucleic Acids Res. 30(1):387-391; see also <u>http://www.hgvbase.org/</u>
- Mika Hirakawa, Toshihiro Tanaka, Yoichi Hashimoto, Masako Kuroda, Toshihisa Takagi, and Yusuke Nakamura (2002) JSNP: a database of common gene variations in the Japanese population. Nucleic Acids Res. 30(1):158-162; see also http://snp.ims.u-tokyo.ac.jp/
- Baker P G, Goble C A, Bechhofer S, Paton N W, Stevens R and Brass A (1999) An Ontology for Bioinformatics Applications. Bioinformatics 15, 510-520
- The Gene Ontology Consortium. Gene Ontology: tool for the unification of biology. Nature Genet. (2000) 25: 25-29.; see also http://www.geneontology.org/
- T.E. Klein, J.T. Chang, M.K. Cho, K.L. Easton, R. Fergerson, M. Hewett, Z. Lin, Y. Liu, S. Liu, D.E. Oliver, D.L. Rubin, F. Shafa, J.M. Stuart and R.B. Altman, "Integrating Genotype and Phenotype Information: An Overview of the PharmGKB Project," The Pharmacogenomics Journal (2001) 1, 167-170.; see also http://www.pharmgkb.org/
- Rajeevan H, Osier MV, Cheung KH, Deng H, Druskin L, Heinzen R, Kidd JR, Stein S, Pakstis AJ, Tosches NP, Yeh CC, Miller PL, Kidd KK. "ALFRED the ALlele FREquency Database update." Nucleic Acids Research..31(1):270-271.(2003); see also http://alfred.med.yale.edu/
- Mailman MD, Feolo M, Jin Y, Kimura M, Tryka K, Bagoutdinov R, Hao L, Kiang A, Paschall J, Phan L, Popova N, Pretel S, Ziyabari L, Lee M, Shao Y, Wang ZY, Sirotkin K, Ward M, Kholodov M, Zbicz K, Beck J, Kimelman M, Shevelev S, Preuss D, Yaschenko E, Graeff A, Ostell J, Sherry ST. The NCBI dbGaP database of genotypes and phenotypes. Nat Genet. 2007 Oct;39(10):1181-1186.
- Yamada Y, Kato K, Hibino T, Yokoi K, Matsuo H, Segawa T, Watanabe S, Ichihara S, Yoshida H, Satoh K, Nozawa Y. Prediction of genetic risk for metabolic syndrome. Atherosclerosis 2007;191:298-304.

Annex C Glossary

(Informative)

Term	Definition
Abstract_observable_feature [in PAGE-OM]	An extension point for other kinds of observable features.
Abstract_observation_target [in PAGE-OM]	It is an abstract class for all entities from which one can make genotype or phenotype measurements or observations. It deals with entities capable of being observed.
Abstract_population [in PAGE-OM]	An interbreeding set of individuals, from whom a Panel is drawn. (Population in SNP-PML). Extends Abstract_observation_target, which is abstract class for all entities from which one can make genotype or phenotype measurements or observations.
Abstract_run [in PAGE-OM]	An extension point for other kinds of runs.
Abstract_value [in PAGE-OM]	An extension point for kinds of values.
Algorithm [in PAGE-OM]	Step-by-step procedure for solving a problem.
Anatomic_location [in SNP]	Description of the anatomical location the molecular sample is derived from. Best expressed as a controlled vocabulary of anatomical terms.
Annotation [in SNP]	A free text of name and value pair. Note: name should be Ontology_term.
Article [in BREF]	Non fictional prose forming an independent part of a publication.
Assayed_genomic_genotype [in PAGE-OM]	The result of applying a variation assay to an individual, to reveal one or more of the genomic alleles carried by that individual. This term applies to the observed data rather than to the inferred state of the individual. Thus the same individual might have several different genotypes at the same site, where the variation might be due to differing assays, experimental error, dominant systems, missing data, and so forth. Synonym: Measurement.
Association_study [in PAGE-OM]	Association study is core concept of the specification. It captures relationships between phenotypes and genotypes. It is an examination of genetic variation across the genome, designed to identify genetic associations with observable phenotypes. Association studies are results of correlation experiments.
Band_size [in PAGE-OM]	DNA fragment length estimated from gel electrophoresis.

Bibliographic_reference [in BREF]	The BibliographicReference class is the core of the data model. It is a super-class for all specialized citation types, but it can also be instantiated and represent an additional type not specifically defined in this specification.
Bibref_description [in BREF]	A brief account of the content of the cited resource. It can be either the abstract, or the table of contents, or both. It can be written in a language different from the language of the cited resource.
Bibref_scope [in BREF]	It defines the extent or scope of the content of the cited resource. It can include spatial location (a place name or geographic co- ordinates), temporal period (a period label, date, or date range), or both. Finally, it can have additional dynamic properties such as jurisdiction.
Bibref_subject [in BREF]	It defines the topic of the content of the cited resource.
Book [in BREF]	A written work or composition that has been published; usually printed on pages bound together.
Book_article [in BREF]	Article that forms part of a book.
Boolean [in PAGE-OM]	Value of type boolean.
CDS [in SNP]	Region in a reference sequence that determines the start, end, and strand of the gene coding region.
Conclusion [in PAGE-OM]	A reasoned judgment of an experiment.
Consensus_genomic_genotype [in PAGE-OM]	This class represents consensus from several experiments providing genotypes of the same sample on the same site.
Constraint [in PAGE-OM]	The contents of a Value can be limited by Constraints. Different types of Constraints allow various ways how to limit or validate one or more Value instances. The Constraint superclass only stores a string description of the Constraint. The actual full semantics of a constraint are specified in various subclasses described below. But there are no subclasses in the PAGE-OM - because they are out of scope of PAGE-OM.
Contributor [in SNP]	Person who has edited data in the data set. Synonym: curator
Cytogenetic_location [in SNP]	A location in a cytogenetic map expressed as a band or a range of bands.
Cytogenetic_map [in SNP]	Map of cytogenetic bands describing their relative order.
Db_xref [in SNP]	Cross reference between two Identifiables in different databases.
Defining_feature [in PAGE-OM]	Is an association class that has list of values, which are used in defining the instance of Latent_genotype_specifications (for example intensity values used in allele calling). The class captures information how alleles are called (observed) from raw measurement values like intensity values.
Distributor [in BREF]	The original source of the data.
Entry_status [in BREF]	Defines information related to the citation itself rather than to the cited resource.

Enum [in PAGE-OM]	Enumeration contains list of Values.
Environment_feature [in PAGE-OM]	Circumstances, objects, or conditions by which one is surrounded.
Error [in PAGE-OM]	Error value is numeric value of accuracy. Quality score
Evidence [in PAGE-OM]	Evidence indicates reliability of a feature or simply documents its authoritative origin.
Evidence_code [in PAGE-OM]	 Evidence can be an EvidenceCode (which is a controlled vocabulary term such as a GO evidence code or ICIS Method code) but can be a more fully documented Evidence object (inheriting from EvidenceCode) generally curated by a specified person, a curator modeled as a Contact. Its strength is expressed by the score (which is usually a numeric value between 0 and 1, but also other types of Value are allowed - e.g., an ontology term value). The core of an evidence is its supporting source, which can be anything (because it is identified by a SimpleIdentifier). Usual evidence sources are BiblioReferences, Studies, and OntologyTerms. Reference (generationcp - http://pantheon.generationcp.org/demeter/Features.html)
Exon [in SNP]	Region in a reference sequence that determines the start, end, and strand of the transcript that is not spliced away.
Experiment_result [in PAGE-OM]	The experiment result (for example a single p-value) gathers correlation between genomic observation and phenotypic observed values. A correlation experiment can consist of more than one experiment result.
Float_value [in PAGE-OM]	Value of type float
Frequency [in PAGE-OM]	Abstract class for frequencies, expressed in percentages. Alleles (Genomic_alleles), genotypes (Consensus_genomic_genotype), and haplotypes (Genomic_haplotype) can have measured frequencies in population samples (Panels). In addition, heterozygosity (Heterozygosity) is a measure of observed variability of a polymorphic site (Genomic_variation) in a sub-population (Panel).
Frequency_set [in PAGE-OM]	Set of frequencies
Functional_change [in PAGE-OM]	Change in the function of the final gene product.
Gene_based_haplotype [in PAGE-OM]	Collection of variable nucleotides (Genomic_alleles in Genomic_variations) that define a gene. In older usage synonym locus.
Gene_product_change [in SNP]	Free form description of change in gene product.
Genetic_location [in SNP]	A relative location of a marker in a genetic map based on recombination.
Genetic_map [in SNP]	A map containing the order and non-metric distance between genetic markers for identifiable sequence features. Unit: centiMorgan.
Genic_variation [in PAGE-OM]	Genomic variation with location in genic coordinates. Synonym: mutation (when change from a common allele affects phenotype)

Genomic_allele [in PAGE-OM]	One of several alternative DNA sequences of a Reference_genomic_location as it appears in the population of organisms. Synonym: variant, allele
Genomic_allele_population_frequency [in PAGE-OM]	The frequency with which a particular Genomic_allele is seen in a particular Panel. This frequency can be measured from pooled samples. Synonyms: Genomic_allele_panel_frequency, allele_frequency.
Genomic_gene_structure [in PAGE-OM]	A structure of a gene expressed as location of the CDS and exons. Defines genic coordinate system from start of the CDS downstream.
Genomic_genotype_population_frequency [in PAGE-OM]	Frequency of a Consensus_genomic_genotype in a Panel. OSAGE- OM Has many to one relationship to Latent_genotype (Consensus_genomic_genotype in SNP-PML)
Genomic_haplotype [in PAGE-OM]	A set of Genomic_alleles across an equal number of Genomic_variations in a single chromosome and in a single individual. The Genomic_haplotype is derived from a set of Consensus_genomic_genotype. For each Genomic_variation, the haplotype contains one and only one Genomic_allele. Furthermore, the Genomic_alleles are required to be in phase on the individual, meaning that they are located on the same contiguous strand of DNA. Synonym: Haplotype.
Genomic_haplotype_population_frequency [in PAGE-OM]	Frequency of a Genomic_haplotype in a Panel.
Genomic_observation [in PAGE-OM]	Genomic observation
Genomic_reference_allele [in SNP]	The DNA sequence of a Genomic_variation as it appears in the public database.
Genomic_variation [in PAGE-OM]	A variable site in a Reference_genomic_landmark sequence. Synonyms: polymorphic site, marker, (Genomic_polymorphism in SNP-PML).
Genotype_phenotype_correlation_experiment [in PAGE-OM]	Family or case control based association study experiment. Represents set of experiment sub-sections that would normally be listed in the results section in manuscripts.
Geographic_location [in SNP]	Location of an individual or population in a geographic map. Locations are expressed in decimal degrees. Northern latitudes (if north of the equator) and eastern longitudes (if east of GM) have positive values by convention.
Haplotype_block [in PAGE-OM]	Large (spanning a few kb to >100 kb) blocks of Genomic_alleles in linkage disequilibrium (LD) and a few haplotypes per block, separated by regions of recombination.
Haplotype_derivation_methods [in PAGE-OM]	Association class describing methods used to derive Genomic_haplotypes from Consensus_genomic_genotypes.

Haplotype_map [in PAGE-OM]	Map of haplotypes. Features include: Block length distribution, measures of block variability, relative proportions of common haplotypes, block coverage of chromosomes and/or genome. LD and other values between haplotypes, markers, alleles.
Heterozygosity [in PAGE-OM]	Heterozygosity (Heterozygosity) is a measure of observed variability of a polymorphic site (Genomic_variation) in a sub- population (Panel).
Hypothesis [in PAGE-OM]	Free text description of hypothesis of study.
Identifiable [in SNP]	Anything with a unique identifier.
Individual [in PAGE-OM]	A single member of a species, where a species is an accessioned taxon defined by a public database, and the individual is accessioned in a public or private database. Synonym: "inbred strain" in homozygous lineages.
Integer_value [in PAGE-OM]	Value of type integer
Journal [in BREF]	A class describing a journal; a periodical dedicated to a particular subject. The citations referring to the journal articles have a reference to this class. There are only a few explicit attributes defined, the rest are accessible using dynamic properties.
Journal_article [in BREF]	Article, especially a scientific one that forms part of a journal.
Latent_genotype [in PAGE-OM]	Potentially existing genotypes on specific site that could be observed by Variation_assays. Application of a Variation _assay on one Molecular_sample generates a single Latent_genotype that has one or more Latent_genotype _specifications (this depends on ploidy level in case of Genomic_allele). Latent_genotypes associated to one instance of a Variation_assay can have only one type of Latent_genotype_specifications, as defined by Defining_feature. This class is a holder for one or many observable variation objects (Latent_genotype_specification). Latent_genotype is used to attach possible variations to measurements (Assayed_genomic_genotype), variation assays (Variation_assay), and marker loci (Genomic_variation).
Latent_genotype_specification [in PAGE-OM]	Abstract super class of observable variation objects, like alleles, melting temperatures (Melting_temperature), band sizes (Band_size). The class is an extension point to other kinds of variations.
Lifestyle_feature [in PAGE-OM]	Way of life of an individual or panel
Locatable [in SNP]	Abstract class for anything that can be placed on a sequence, i.e., can act as a sequence feature.
Location [in SNP]	A position in an abstract map.

Location_on_plate [in PAGE-OM]	X,Y plate_positions (wells). Numbering starts from one. Each well can contain one or more observation targets (molecular samples) prepared for measurement using one or more variation assays (e.g. assay multiplexing Assay_set). Note: These are optional laboratory specific details (Sample and Assay information is in Assayed_genomic_genotype).
Map [in SNP]	An abstract map.
Melting_temperature [in PAGE-OM]	The temperature at which DNA goes from a double-stranded to a single-stranded state. Unit of temperature is Celsius.
Methodology [in SNP]	Abstract class for a laboratory method or a computational protocol.
Molecular_sample [in PAGE-OM]	A sample from an Individual or from a Panel defining the molecule and tissue/cell used (Anatomic_locations) in the Variation_assay. Synonym: Sample of individual
Multi_vartiation_assay [in PAGE-OM]	Multi_variation_assay is a collection of assays that may be used simultaneously. Examples would be multiplex assays, micro-array based assays, or a panel of single-plex assays that share some common feature or purpose.
Neighbour_variation [in PAGE-OM]	Another Genomic_variation close enough to affect the primer design.
Numeric_value [in PAGE-OM]	Numeric value
Observable_feature [in PAGE-OM]	Measurable feature of observable (e.g., size of nose)
Observable_feature_category [in PAGE-OM]	All features considered by this model can be categorized by using this class. The category should be expressed by an ontology term.
Observation_method [in PAGE-OM]	Observable features can be measured by different methods. This class specifies which method has been used. For example, a method can be usage of a ruler or filling a questionnaire.
Observed_value [in PAGE-OM]	Observation done at specific point in time.
Oligo [in SNP]	A DNA oligonucleotide used for detection and assay of Genomic_variations in Variation_assays. Synonym: primer
Ontology_source [in FUGE]	The source ontology or controlled vocabulary list that ontology terms have been obtained from.
Ontology_term [in FUGE]	Ontology term, defined in more detail in FuGE (http:// fuge.sourceforge.net/). This is just a place holder.
Ordered_location [in SNP]	A location on a secondary map that gives ordering information. That map can be a genetic or a cytogenetic map.
Ordered_map [in SNP]	A non-metric map category.
Organization [in SNP]	Affiliation of a group of unidentified persons.
Page [in PAGE-OM]	This class does not contain any scientific meaning. Its main purpose is to be the root element for the situations where this specification is used for data exchange formats (e.g., xml-schema). Therefore, it has optional direct associations to all important classes so that implementations can exchange only relevant data.

Panel [in PAGE-OM]	A set of samples from individuals drawn from the same species and used for genetic studies. A panel must be identifiable with a list of accessioned individuals, if possible. Panel can have subpanels. Synonym: SampleSet, Sample from population(s), "Plate" in Coriel sense.
Patent [in BREF]	A document granting an inventor sole rights to an invention.
Person [in SNP]	An individual identified by name who is involved with creating or disseminating publications. Possible roles are author, editor, contributor, publisher, or applicant.
Phenotype_disease_category [in PAGE-OM]	Specialized category of features representing diseases.
Phenotype_feature [in PAGE-OM]	Observable part of the structure, function, or behavior of a living organism.
Physical_map [in SNP]	Map of physical entities, e.g., clones, contigs.
Plate [in PAGE-OM]	A sample holder, for example a microtiter plate used in one or many runs, represented by instances of Run. Samples, represented by instances of Molecular_sample, are positioned on the plate using instances of Location_on_plate.
Proceeding [in BREF]	Printed communication from a scientific organization.
Provider [in BREF]	Bibliographic resources. The most obvious examples are authors, but it includes also publishers and other contributors. These attributes define the active participants. They may be persons, organizations, or even services. A publisher is responsible for making the resource available. The authors and contributors are in ordered lists. The authors and contributors are responsible for creating the contents of the cited resource. There is no formal definition of how this 60 Single Nucleotide Polymorphisms Specification responsibility is divided between them. However, the authors are usually primary creators while contributors may be illustrators, translators, or other creative providers. Their role may be specified in a separate attribute in dynamic properties.
Publication [in BREF]	A Citation. REF BibRef OMG standard. Not identifiable (Defined in model)
Reference_genomic_assembly [in SNP]	Set of reference sequences (Reference_genomic_landmarks) with an algorithm to define the genome and its constituents.
Reference_genomic_landmark [in SNP]	An accessioned genomic sequence that can be unambiguously assigned to a location in an assembly based on information in public databases.
Reference_genomic_location [in PAGE-OM]	A location within a Reference_genomic_landmark. Attributes of the location are the Reference_genomic_assembly and/or the Reference_genomic_landmark, the start and end range and strand of the feature relative to the Reference_genomic_landmark.

Reference_genomic_location_in_assembly [in PAGE-OM]	A location in one chromosome of a reference genomic assembly. Instead of the reference sequence being an accessioned sequence, it
	is a versioned assembly.
Residue_change [in SNP]	Abstract superclass for classes describing residue changes in gene- related sequences.
Run [in PAGE-OM]	The class contains information on measurement of samples, done on a physical device connected to plate. This information includes time of execution, name of instrument, etc.
Sequence [in SNP]	Biological sequence. A sequence accessioned by a public database and associated with an accessioned taxon, a version number, and a release date.
Sequence_map [in SNP]	A map composed of one or more biological sequences.
Service [in BREF]	Provider of software service
Set_of_haplotypes [in PAGE-OM]	An extension point for collections of haplotypes.
Source [in BREF]	Source of the data - Individual or institute
String_value [in PAGE-OM]	Value of type string
Structural_change [in PAGE-OM]	Change in the 3D structure of the polypeptide chain.
Study [in PAGE-OM]	An extension point for adding other kind of studies in the future.
Subject_descriptor [in SNP]	Subject term and vocabulary name container.
Taxon [in SNP]	Taxonomic unit. The UID is typically a species TaxID from the Taxonomy Database (http://www.ncbi.nih.gov/Taxonomy/)
Tech_report [in BREF]	Technical report
Thesis [in BREF]	A treatise advancing a new point of view resulting from original research; usually a requirement for an advanced academic degree.
Time_accuracy [in PAGE-OM]	Accuracy code contains information on incompleteness of time of measurement or information on reason why the time of measurement is unknown or incomplete.
Transcription_change [in PAGE-OM]	Change in the quality or quantity of the mature RNA product.
Translation_change [in PAGE-OM]	Change in the quality or quantity of (predicted) polypeptide chain (2D).
Unit [in PAGE-OM]	Unit of value. Unit is defined using ontology term.
Value [in PAGE-OM]	Abstract class. Extension point for Value implementations. Value model is based on concept developed in Generation Challenge Program: http://pantheon.generationcp.org/demeter/Values.html
Value_range [in PAGE-OM]	Inclusive value range
Variation_assay [in PAGE-OM]	An experimental lab protocol and set of reagents for detecting the Genomic_alleles of Genomic_variations carried by an individual or a panel of individuals. Synonym: Assay. Non instrument part of the experiment - same assay can be used in different instrument runs.
Web_resource [in BREF]	A referred web address

INDEX

A

Abstract observable feature 19 Abstract observation target 19 Abstract_population 21 Abstract_run 22 Abstract_value 22 Accompanying files 7 Algorithm 23 Anatomic location 98 Annotation 99 anySimpleType 92 anyType 93 anyURI 94 Assay 12 Assayed_genomic_genotype 24 Association study 8 Association_study 26

В

Band_size 26 Basic data types 7 BasicTypes 92 Bibliographic_reference 127 Bibref_description 130 Bibref_scope 131 Bibref_subject 132 Book 133 Book_article 134 Boolean 27, 94 BREF 126

С

CDS 100 Compliance 1 Conclusion 27 Conformance 1 Consensus_genomic_genotype 28 Constraint 29 Contributor 100 Core 18 Cytogenetic_location 101 Cytogenetic_map 101

D

date 94 dateTime 95 Db_xref 102 decimal 95 Defining_feature 30 Distributor 134 double 95

Е

Entry_status 135 Enum 30 Environment_feature 31 Error 31 Evidence 32 Evidence_code 33 Exon 103 Experiment_result 34

F

float 96 Float_value 35 Frequency 36 Frequency_set 38 FUGE 90 Functional_change 38

G

Gene based haplotype 39 Gene_product_change 103 Genetic location 104 Genetic map 105 Genic variation 40 Genome-wide Association (GWA) data 5 Genomic allele 41 Genomic_allele_population_frequency 42 Genomic gene structure 43 Genomic genotype population frequency 44 Genomic haplotype 45 Genomic_haplotype_population_frequency 46 Genomic observation 47 Genomic_reference_allele 106 Genomic variation 48 Genotype-phenotype relationships 5 Genotype_phenotype_correlation_experiment 51 Genotypes 5, 10 Geographic_location 106

H

Haplotype 14 Haplotype_block 53 Haplotype_derivation_methods 53 Haplotype_map 54 Heterozygosity 55 Hypothesis 56

I

Identifiable 17, 107 Individual 9, 56 int 96 integer 96 Integer_value 57 ISSN (International Standard Serial Number) 136

Ĵ

Journal 135 Journal_article 136

Ļ

Latent_genotype 58 Latent_genotype_specification 59 Lifestyle_feature 60 Location_on_plate 61 long 97

Μ

Map 16 Melting_temperature 61 Methodology 114 MIME (Multipurpose Internet Mail Extensions) 131 Molecular_sample 62 Multi_variation_assay 63

Ν

Neighbour_variation 64 Normative 1 Numeric_value 64

0

Observable_feature 65 Observable_feature_category 66 Observation_method 67 Observed_value 68 Oligo 115 Ontology 1 Ontology_source 90 Ontology_term 91 Ordered_map 116 Organization 117

Ρ

Page 70 PAGE-OM model 18 Panel 75 Patent 137 Person 117 Phenotype 11 Phenotype_disease_category 76 Phenotype_feature 76 Physical_map 118 Plate 77 Platform independent model 7 Platform specific model 1, 145 Proceeding 137 Provider 138 Publication 140

R

Reference_genomic_assembly 119 Reference_genomic_landmark 120 Reference_genomic_location 78 Reference_genomic_location_in_assembly 79 Residue_change 121 Run 79

S

Scope 1 Sequence 15, 122 Sequence_map 124 Service 140 Set_of_haplotypes 80 short 97 SNP 98 Source 141 string 98 String_value 81 Structural_change 82 Study 82 Subject_descriptor 124

Т

Taxon 125 Tech_report 142 Thesis 142 time 98 Time_accuracy 83 Transcription_change 84 Translation_change 85

U

UML model 7 Unit 85

V

Value 86 Value_range 88 Variation_assay 88

W

Web_resource 142

X

XMI 7