Date: December 2023



Robotic Service Ontology (RoSO)

v1.0 - beta 1

OMG Document Number: dtc/23-11-47

Normative reference: https://www.omg.org/spec/RoSO/1.0/

This OMG document replaces the submission document (robotics/23-09-05). It is an OMG Adopted Beta Specification and is currently in the finalization phase. Comments on the content of this document are welcome and should be directed to issues@omg.org by May 20, 2024.

You may view the pending issues for this specification from the OMG revision issues web page https://issues.omg.org/issues/lists.

The FTF Recommendation and Report for this specification will be published in December 2024. If you are reading this after that date, please download the available specification from the OMG Specifications Catalog.

Copyright © 2023, Japan Robot Association

Copyright © 2023, Korea Association of Robot Industry

Copyright © 2023, Object Management Group, Inc.

Copyright © 2023, Shibaura Institute of Technology

Copyright © 2023, Advanced Institute of Science Technology, Japan

Copyright © 2023, Université Sorbonne Paris Nord

USE OF SPECIFICATION - TERMS, CONDITIONS & NOTICES

The material in this document details an Object Management Group specification in accordance with the terms, conditions and notices set forth below. This document does not represent a commitment to implement any portion of this specification in any company's products. The information contained in this document is subject to change without notice.

LICENSES

The companies listed above have granted to the Object Management Group, Inc. (OMG) a nonexclusive, royalty-free, paid up, worldwide license to copy and distribute this document and to modify this document and distribute copies of the modified version. Each of the copyright holders listed above has agreed that no person shall be deemed to have infringed the copyright in the included material of any such copyright holder by reason of having used the specification set forth herein or having conformed any computer software to the specification.

Subject to all of the terms and conditions below, the owners of the copyright in this specification hereby grant you a fully-paid up, non-exclusive, nontransferable, perpetual, worldwide license (without the right to sublicense), to use this specification to create and distribute software and special purpose specifications that are based upon this specification, and to use, copy, and distribute this specification as provided under the Copyright Act; provided that: (1) both the copyright notice identified above and this permission notice appear on any copies of this specification; (2) the use of the specifications is for informational purposes and will not be copied or posted on any network computer or broadcast in any media and will not be otherwise resold or transferred for commercial purposes; and (3) no modifications are made to this specification. This limited permission automatically terminates without notice if you breach any of these terms or conditions. Upon termination, you will destroy immediately any copies of the specifications in your possession or control.

PATENTS

The attention of adopters is directed to the possibility that compliance with or adoption of OMG specifications may require use of an invention covered by patent rights. OMG shall not be responsible for identifying patents for which a license may be required by any OMG specification, or for conducting legal inquiries into the legal validity or scope of those patents that are brought to its attention. OMG specifications are prospective and advisory only. Prospective users are responsible for protecting themselves against liability for infringement of patents.

GENERAL USE RESTRICTIONS

Any unauthorized use of this specification may violate copyright laws, trademark laws, and communications regulations and statutes. This document contains information which is protected by copyright. All Rights Reserved. No part of this work covered by copyright herein may be reproduced or used in any form or by any means--graphic, electronic, or mechanical, including photocopying, recording, taping, or information storage and retrieval systems--without permission of the copyright owner.

DISCLAIMER OF WARRANTY

WHILE THIS PUBLICATION IS BELIEVED TO BE ACCURATE, IT IS PROVIDED "AS IS" AND MAY CONTAIN ERRORS OR MISPRINTS. THE OBJECT MANAGEMENT GROUP AND THE COMPANIES LISTED ABOVE MAKE NO WARRANTY OF ANY KIND, EXPRESS OR IMPLIED, WITH REGARD TO THIS PUBLICATION, INCLUDING BUT NOT LIMITED TO ANY WARRANTY OF TITLE OR OWNERSHIP, IMPLIED WARRANTY OF MERCHANTABILITY OR WARRANTY OF FITNESS FOR A PARTICULAR PURPOSE OR USE. IN NO EVENT SHALL THE OBJECT MANAGEMENT GROUP OR ANY OF THE COMPANIES LISTED ABOVE BE LIABLE FOR ERRORS CONTAINED HEREIN OR FOR DIRECT, INCIDENTAL, SPECIAL, CONSEQUENTIAL, RELIANCE OR COVER DAMAGES, INCLUDING LOSS OF PROFITS, REVENUE, DATA OR USE, INCURRED BY ANY USER OR ANY THIRD PARTY IN CONNECTION WITH THE FURNISHING, PERFORMANCE, OR USE OF THIS MATERIAL, EVEN IF ADVISED OF THE POSSIBILITY OF SUCH DAMAGES.

The entire risk as to the quality and performance of software developed using this specification is borne by you. This disclaimer of warranty constitutes an essential part of the license granted to you to use this specification.

RESTRICTED RIGHTS LEGEND

Use, duplication or disclosure by the U.S. Government is subject to the restrictions set forth in subparagraph (c) (1) (ii) of The Rights in Technical Data and Computer Software Clause at DFARS 252.227-7013 or in subparagraph (c)(1) and (2) of the Commercial Computer Software - Restricted Rights clauses at 48 C.F.R. 52.227-19 or as specified in 48 C.F.R. 227-7202-2 of the DoD F.A.R. Supplement and its successors, or as specified in 48 C.F.R. 12.212 of the Federal Acquisition Regulations and its successors, as applicable. The specification copyright owners are as indicated above and may be contacted through the Object Management Group, 9C Medway Road, PMB 274, Milford, MA 01757, U.S.A.

TRADEMARKS

CORBA®, CORBA logos®, FIBO®, Financial Industry Business Ontology®, FINANCIAL INSTRUMENT GLOBAL IDENTIFIER®, IIOP®, IMM®, Model Driven Architecture®, MDA®, Object Management Group®, OMG®, OMG Logo®, SoaML®, SOAML®, SysML®, UAF®, Unified Modeling Language®, UML®, UML Cube Logo®, VSIPL®, and XMI® are registered trademarks of the Object Management Group, Inc.

For a complete list of trademarks, see: https://www.omg.org/legal/tm_list.htm. All other products or company names mentioned are used for identification purposes only, and may be trademarks of their respective owners.

COMPLIANCE

The copyright holders listed above acknowledge that the Object Management Group (acting itself or through its designees) is and shall at all times be the sole entity that may authorize developers, suppliers and sellers of computer software to use certification marks, trademarks or other special designations to indicate compliance with these materials.

Software developed under the terms of this license may claim compliance or conformance with this specification if and only if the software compliance is of a nature fully matching the applicable compliance points as stated in the specification. Software developed only partially matching the applicable compliance points may claim only that the software was based on this specification, but may not claim compliance or conformance with this specification. In the event that testing suites are implemented or approved by Object Management Group, Inc., software developed using this specification may claim compliance or conformance with the specification only if the software satisfactorily completes the testing suites.

OMG's Issue Reporting Procedure

All OMG specifications are subject to continuous review and improvement. As part of this process we encourage readers to report any ambiguities, inconsistencies, or inaccuracies they may find by completing the Issue Reporting Form listed on the main web page http://www.omg.org, under Documents, Report a Bug/Issue.

Table of Contents

0	Sect	tion 0	Error! Bookmark not defined.
	0.1	Copyright Weaver and IPR Modes	Error! Bookmark not defined.
	0.2	Submission Team	Error! Bookmark not defined.
	0.3 0.3.1 0.3.2		Error! Bookmark not defined.
	0.4	Issues to be Discussed	Error! Bookmark not defined.
	0.5	Statement of Proof of Concepts	Error! Bookmark not defined.
1	Sco	pe	3
2	Con	formance	5
3	Nor	mative References	5
4	Terr	ms and Definitions	6
5	Sym	nbols	6
6	Add	litional Information	7
	6.1	Acknowledgements	7
	6.2	Intellectual Property Right	7
	6.3	Reuse of the Ontologies	8
	6.4	Notations	8
7	Rob	ootic Service Ontology	10
	7.1	Robotic Service Ontology	10
	7.2	Robotic Service Interaction Ontology	12
	7.3	Robotic Functional Components	15
A	nnex A	١	
A	nnex B	3	20
A	nnex C		

Preface

OMG

Founded in 1989, the Object Management Group, Inc. (OMG) is an open membership, not-for-profit computer industry standards consortium that produces and maintains computer industry specifications for interoperable, portable, and reusable enterprise applications in distributed, heterogeneous environments. Membership includes Information Technology vendors, end users, government agencies, and academia.

OMG member companies write, adopt, and maintain its specifications following a mature, open process. OMG's specifications implement the Model Driven Architecture® (MDA®), maximizing ROI through a full-lifecycle approach to enterprise integration that covers multiple operating systems, programming languages, middleware and networking infrastructures, and software development environments. OMG's specifications include: UML® (Unified Modeling LanguageTM); CORBA® (Common Object Request Broker Architecture); CWMTM (Common Warehouse MetamodelTM); and industry-specific standards for dozens of vertical markets.

More information on the OMG is available at http://www.omg.org/.

OMG Specifications

As noted, OMG specifications address middleware, modeling and vertical domain frameworks. All OMG Specifications are available from the OMG website at:

https://www.omg.org/spec

All of OMG's formal specifications may be downloaded without charge from our website. (Products implementing OMG specifications are available from individual suppliers.) Copies of specifications, available in PostScript and PDF format, may be obtained from the Specifications Catalog cited above or by contacting the Object Management Group, Inc. at:

OMG Headquarters 9C Medway Road, PMB 274 Milford, MA 01757 USA

Tel: +1-781-444-0404 Fax: +1-781-444-0320 Email: <u>pubs@omg.org</u>

Certain OMG specifications are also available as ISO standards. Please consult https://www.iso.org

1 Scope

The Robotic Service Ontology (RoSO) defines vocabularies to describe functions and constraints of robotic functional components for deployment in robotic services. RoSO is intended to work with IEEE1872-2015 [IEEE1872] for robotic functions. RoSO also intended to work with other ontologies for Human-Robot or Human-Agent Interaction (HRI/HAI) and ontologies for the service domain.

Robotic systems have been used to provide interactive service in societies such as reception, navigation, and retails. The development of such robotic systems becomes modularized with component technologies. ROS and OMG RTC have provided component models for robotic technologies and have been used for more than a decade. Those component models are supported by distributed communication infrastructures such as CORBA, SDO, and DDS. Functions to be provided by those components are issues on another side. OMG RoIS defines a framework focusing on robotic interaction services. RoIS bridges between component functions and the development of components and also service development and component development. The example use case described in RoIS contains an interaction between a messenger robot and a person that consists of a sequence of use of robotic functional components.

Though such robotic functional components have been developed upon component technologies and reuse of such components has been established with common programming interfaces, the functions of and the requirements for such components are not well described with formal definitions. About components, common API can only describe 'how to use them,' but 'what they are.' This is because of a lack of common ontology to describe features of robotic systems.

IEEE1872 [IEEE1872] is an ontology for the robotics domain focusing on the core (generic) concepts for use in robotic systems and automation. The standard, called Core Ontology for Robotics and Automation (CORA), however, does not include domain-specific vocabularies, such as vocabularies for human-robot interactions, or those for robotic interaction services, or those for environmental knowledge required to deliver such services. The IEEE Robotics and Automation Society (RAS) has several activities to define domain-specific ontologies for autonomous systems and industrial robots but has not addressed requirements specific to service robots. With common vocabularies to describe the kinds of services provided by service robots, their components, and interfaces, interoperability and composition of lower-level services to achieve greater functionality are possible. The description of protocols and syntax of function calls are in machine-readable formats; the lack of formal definitions and semantics may allow for the specification of some robotic services, such as OMG RoIS (Robotic Interaction Service) framework [RoIS], which describe prerequisites and effects of components' functions in natural languages that developers and users of components can understand, but that the systems themselves cannot.

Figure 1 depicts a map of current specifications relating to robotic services.

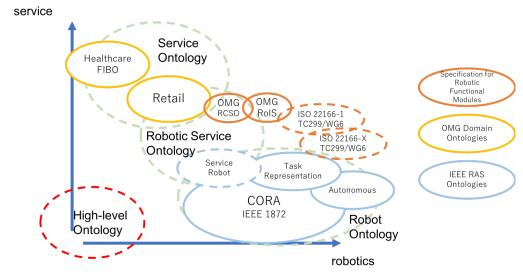


Figure 1 A map of current specifications that are related to robotic services (Fig.1 in RoSO RFP)

This specification describes a new ontology for robotic services providing a foundation which existing robot services, such as those defined in OMG RoIS, can be clearly and consistently understood. Though RoIS provides a means to employ robotic functional components in a dynamic environment, the example use case described in the RoIS specification only describes statically configured robotic service without dynamic configuration. Recent developments in Cloud Networked Robotics (CNR) describe a robotic service environment in which numerous robotic components with various configurations can be combined and allocated to perform a variety of services dynamically and depending on the situation. As suggested in the RoIS, when robotic services and robotic components are developed independently in a loosely coupled fashion, a given service can be performed by various robots that are uniquely configured but are equally capable of executing the requested functions. Though the RoIS scenario does not explicitly describe how and when the robots are selected, the possibilities include dynamic or static configuration scenarios.

In the static configuration, given a request for a specific robotic service application, robotic service developers can deploy appropriate robots by composing existing or new components in advance of deployment. In this case, the matching between service requirements and component functions is designed by the developers who deeply understand both requirements and capabilities currently written in natural languages.

In the dynamic configuration, the allocation of robotic components is controlled by the running service itself or by robotic service platforms that configure and orchestrate the robotic services and robotic functional components on demand. Requirements from these services are not limited to the functional definition of components. As the services (through robotic components) interact with customers providing a range of capabilities in various environments, constraints of the execution environments and/or communication capabilities of individual customers can be taken into account and can inform the assignment of robotic components for a service customized for a specific customer in a particular environment. Well-defined vocabularies for robotic services enable such dynamic allocation scenarios of robotic service composition.

In this specification, RoSO (Figure 2) provides ontologies for robotic services including basic vocabularies to describe Human-Robot or Human-Agent Interaction (HRI/HAI) to be defined upon abstract ontologies (not concretely specified but depicted as "High-level Ontology" in Figure 1 and 2). The vocabularies constitute robotic services, vocabularies to describe functions and constraints of robotic functional components for deployment in robotic services; and vocabularies to describe functions and requirements of higher-level robotic services.

Those vocabularies are, partly from a physical viewpoint, classified under Agents, Services, Functions, and Environments. The ontology also incorporates common ontologies from OMG Commons Library.

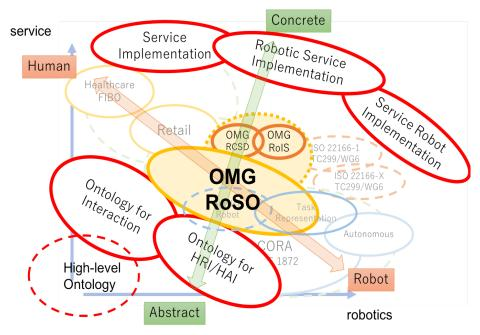


Figure 2 How RoSO supports and is supported by other standards. (Fig.2 in RoSO RFP)

2 Conformance

There are two conformance points with respect to the ontologies provided herein. These are as follows:

- (1) Specification-level conformance with all of the OWL ontologies which means that the subject application formally imports all of the ontologies (*i.e.*, through owl:imports statements in another ontology or via loading the full set of ontologies for reference in a knowledge base that supports OWL) with no resulting logical inconsistencies;
- (2) Linked Data-level conformance which means that the subject application references one or more of the ontologies but does not formally import them.

For either conformance point, any references to the elements defined in a given ontology must use, or provide a mapping to, the standard OMG URI for that element. Implementations that claim specification-level conformance with the ontologies must support all of them.

Users may choose to use or extend any of the RoSO ontologies needed to address their individual requirements.

3 Normative References

The following normative documents contain provisions which, through reference in this text, constitute provisions of this specification. For dated references, subsequent amendments to, or revisions of, any of these publications do not apply.

[API4KP] APIs for Knowledge Platforms. Available at https://www.omg.org/spec/API4KP/.

[BCP 47] BCP47: Tags for Identifying Languages, available at https://tools.ietf.org/search/bcp47.

[Commons] OMG Commons Ontology. Available at https://www.omg.org/spec/Commons/.

[CORA] IEEE Standard Ontologies for Robotics and Automation, IEEE1972-2015. Available at https://standards.ieee.org/ieee/1872/5354/.

[Dublin Core] DCMI Metadata Terms, Issued 2020-01-20 by the Dublin Core TM Metadata Initiative. Available at https://www.dublincore.org/specifications/dublin-core/dcmi-terms/.

[IPR] OMG, OMG Policy Statement Intellectual Property Rights. Available at https://www.omg.org/cgi-bin/doc.cgi?ipr.

[ISO 704] ISO 704:2009 Terminology work – Principles and methods, Third edition, 2009-11-01.

[ISO 1087] ISO 1087:2019 Terminology work – Vocabulary – Theory and Application, Second edition, 2019-09.

[ISO 22166-1] ISO 22166-1:2021 Robotics – Modularity for service robots – Part 1: General requirements. Available at https://www.iso.org/standard/72715.html.

[LCC] OMG, Languages, Countries and Codes. Available at https://www.omg.org/spec/LCC.

[MOF] Meta Object Facility Core. Available at https://www.omg.org/spec/MOF/.

[MOF XMI] MOF 2/XMI (XML Metadata Interchange) Mapping Specification. Available at https://www.omg.org/spec/XMI/.

[MVF] Multiple Vocabulary Facility. Available at https://www.omg.org/spec/MVF/.

[ODM] Ontology Definition Metamodel. Available at https://www.omg.org/spec/ODM/.

[OWL2] OWL 2 Web Ontology Language Quick Reference Guide (Second Edition), W3C Rocommendation 11 December 2012. Available at https://www.w3.org/TR/2012/REC-owl2-quick-reference-20121211/.

[RDF Concepts] RDF 1.1 Concepts and Abstract Syntax. W3C Recommendation, 25 February 2014. Available at https://www.w3.org/TR/rdf11-concepts/.

[RDF Schema] RDF Schema 1.1 W3C Recommendation, 25 February 2014. Available at https://www.w3.org/TR/rdf-schema/.

[RLS] OMG Robotic Localization Service. Available at https://www.omg.org/spec/RLS/.

[RoIS] OMG Robotic Interaction Service Framework. Available at https://www.omg.org/spec/RoIS/.

[RTC] OMG Robotic Technology Component. Available at https://www.omg.org/spec/RTC/.

[SMOF] OMG MOF Support for Semantic Structures. Available at https://www.omg.org/spec/SMOF/.

[SysML] OMG System Modeling Language. Available at https://www.omg.org/spec/SysML/.

[UML] OMG Unified Modeling Language. Available at https://www.omg.org/spec/UML/.

[XSD] XML Schema Part 2: Datatypes Second Edition. W3C Recommendation, 28 October 2004. Available at https://www.w3.org/TR/xmlschema-2/.

4 Terms and Definitions

For the purposes of this specification, the following terms and definitions apply.

Agent

An entity that provides or receives services such as a robot or a person.

Robot

An artificial agent that is used to provide robotic services.

Avatar Robot

A robot that represents a person who is operating the avatar robot remotely.

Robotic Service

A service provided by service robots.

Robotic Interaction Service

A robotic service that includes interaction between robot and human.

Robotic Functional Component

A component that is used to compose robots.

5 Symbols

API4KP - APIs (Application Programming Interfaces) for Knowledge Platforms.

CORA – Core Ontology for Robotics and Automation.

ISRO - Intelligent Service Robot Ontology.

LCC - Languages, Countries and Codes.

MVF - Multiple Vocabulary Facility.

ODM - Ontology Definition Metamodel.

OWL - Web Ontology Language.

RDF - Resource Definition Framework.

RLS - Robotic Localization Service.

RolS - Robotic Interaction Service.

ROS - Robot Operating System.

RTC - Robotic Technology Component.

UML - Unified Modeling Language.

W3C - World Wide Web Consortium.

XMI - XML Metadata Interchange.

XML – eXtensible Markup Language.

6 Additional Information

6.1 Acknowledgements

The following organizations submitted this specification:

- Japan Robot Association (JARA)
- Korea Association of Robot Industry (KAR)

The following additional organizations contributed to this specification:

- Shibaura Institute of Technology
- Advanced Institute of Science Technology, Japan (AIST)
- Université Sorbonne Paris Nord (UPSN)

The following additional companies and organizations are supporters of this specification:

- Advanced Telecommunication Research International (ATR)
- Electronics and Telecommunication Research Institute (ETRI)
- University of Seoul
- Université Paris-Est Créteil (UPEC)
- Nippon Telegraph and Telephone (NTT)

6.2 Intellectual Property Right

The submission team, including all submitters and contributors listed above (i) grants to the Object Management Group, Inc. (OMG) a perpetual, nonexclusive, royalty-free, paid up, worldwide license to copy and distribute this document and to modify this document and distribute copies of the modified version, and to allow other persons to do so; and (ii) agrees that no person shall be deemed to have infringed our copyright interest in the Submission by using OMG specifications or conforming any software to OMG specifications.

As specified in the RFP, the IPR mode for this submission is the Non-Assertion Covenant per Appendix A of the OMG IPR Policy [IPR].

6.3 Reuse of the Ontologies

The Robotic Service Ontology (RoSO) uses and extends a number of the ontologies specified in the companion Commons Ontology Library specification. The Commons Ontology Library contains small but fundamental building block ontologies that are essential to RoSO. RoSO also uses ontologies included in the Languages, Countries, and Codes (LCC) specification for the identification of languages and geographic regions associated with vocabulary elements.

6.4 Notations

The notation used to represent description logic expressions (*i.e.*, the expressions in the Parent columns in class tables containing ontology details) is consistent with the notation defined in the Description Logic Handbook [DL Handbook]. The notation used in this specification, representing a subset of OWL 2, is described in Table 6.1, below.

Table 6.1: Description Logic Expressions Notation

Construct	Description	Notation
Boolean Connectives an		
intersection	The intersection of two classes consists of exactly those individuals which are instances of both classes.	$C \cap D$
union	The union of two classes contains every individual which is contained in at least one of these classes.	$C \cup D$
enumeration	An enumeration defines a class by enumerating all its instances.	oneOf $(i_1, i_2, i_3, \dots i_n)$
Property Restrictions		
universal quantification	Universal quantification is used to specify a class of individuals for which all related individuals must be instances of a given class (<i>i.e.</i> , allValuesFrom in OWL).	∀R.C, where R is the relation (property) and C is the class that constrains all values for related individuals
existential quantification	Existential quantification is used to specify a class as the set of all individuals that are connected via a particular property to at least one individual which is an instance of a certain class (<i>i.e.</i> , someValuesFrom in OWL).	∃R.C, where R is the relation (property) and C is the class that constrains some values of related individuals
individual value	Individual value restrictions are used to specify classes of individuals that are related to one particular individual (<i>i.e.</i> , hasValue in OWL).	∀R.I, where R is the relation (property) and I is the individual
exact cardinality	Cardinality (number) restrictions specify classes by restricting the cardinality on the sets of fillers for roles (relationships, or properties in OWL). Exact cardinality restrictions restrict the cardinality of possible fillers to exactly the number specified.	= n R (for unqualified restrictions) = n R.C (for qualified restrictions, i.e., including onClass or on DataRange)
maximum cardinality	Maximum cardinality restrictions restrict the cardinality of possible fillers to at most the number specified (inclusive).	≤ n R (for unqualified restrictions) ≤ n R.C (for qualified restrictions)

minimum cardinality	Minimum cardinality restrictions restrict the cardinality of possible fillers to at least the number specified (inclusive).	≥ n R (for unqualified restrictions) ≥ n R.C (for qualified restrictions)
Class Axioms		
equivalent classes	Two classes are considered equivalent if they contain exactly the same individuals.	= C
disjoint classes	Disjointness means that membership in one class specifically excludes membership in another.	¬ C
Property Axioms		
complex role inclusions	Role inclusions allow [object] properties to be chained together in a sequence that is a subproperty of a higher-level property.	$R \circ R$

Note that in the case of complex restrictions, where there are nested elements in parentheses, the "dot notation" used as a separator between a property and the role filler is replaced with the embedded parenthetical filler definition. A "role" from a description logic perspective is essentially a property in OWL, and the role "filler" is the class or individual that provides the value for that role in a given axiom (*i.e.*, in a restriction or other logic expression).

7 Robotic Service Ontology

7.1 Robotic Service Ontology

An overview of the primitive entities for robotic service ontology is described in Figure 3. In the following diagrams classes defined in OMG RoSO are represented in white box, classes imported from OMG Commons are represented in amber, and those imported from other ontology is represented in pink.

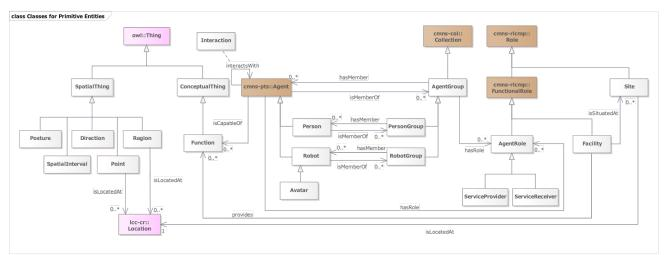


Figure 3 Classes for Primitive entities.

Table 7.1: Robotic Service Ontology Metadata

Metadata Term	Value	
OntologyIRI	https://www.omg.org/spec/RoSO/RoboticServiceOntology/	
rdfs:label	Robotic Service Ontology	
dct:abstract	The Robotic Service Ontology (RoSO) ontology provides the core concepts required to integrate robotics services with other robotics ontologies, such as the IEEE Standard Ontologies for Robotics and Automation, IEEE1972-2015, also known as CORA.	
cmns-av:copyright	Copyright © 2022-2023 Japan Robot Association	
cmns-av:copyright	Copyright © 2022-2023 Korea Association of Robot Industry	
cmns-av:copyright	Copyright © 2023 Shibaura Institute of Technology	
cmns-av:copyright © 2023 Advanced Institute of Science and Technology, Japan		
cmns-av:copyright	Copyright © 2023 Université Sorbonne Paris Nord	
cmns-av:copyright	Copyright © 2023 Object Management Group	
<pre>dct:references http://purl.org/dc/terms/</pre>		
dct:references http://www.w3.org/2004/02/skos/core#		
dct:title Robotic Service Ontology		
owl:versionIRI https://www.omg.org/spec/RoS0/20230801/RoboticService0		

Table 7.2: Robotic Service Ontology Details

Properties

2.10 561.4165			
Name	Annotations	Property Axioms	

hasAttribute (has attribute)	<u>Definition</u> : has feature or is delimited by	Parent Property: cmns-cls:isCharacterizedBy
hasRegion (has region)	<u>Definition</u> : indicates a demarcated area on the surface of the Earth	Parent Property: roso:isLocatedAt Range: lcc-cr:GeographicalRegion
hasRole (has role)	<u>Definition</u> : represents agent's (or agent group's) role in service	Parent Property: cmns-cls:isCharacterizedBy Domain: cmns-pts:Agent ∩ roso:AgentGroup
isCapableOf (is capable of)	<u>Definition</u> : represents agent's capability to execute a role or function in service	Parent Property: roso:hasAttribute Domain: cmns-pts:Agent Range: roso:Function
isLocatedAt (is located at)	<u>Definition</u> : relates something to a location, which might be physical or virtual	Range: lcc-cr:Location
isProvidedBy (is provided by)	Definition: is made available by	InverseOf: roso:provides
isSituatedAt (is situated at)	<u>Definition</u> : is placed at <u>Note</u> : something may be situated at some site, or in some setting, situation, or context.	InverseOf: roso:situates
provides (provides)	<u>Definition</u> : makes something available	InverseOf: roso:isProvidedBy
situates (situates)	<u>Definition</u> : indicates the place, setting, or context in which something is placed	InverseOf: roso:isSituatedAt

Classes

Name	Annotations	Class Expressions
AgentGroup (agent group)	<u>Definition</u> : collection of agents (people, organizations, software agents, robots, etc.) considered as a unit	Parent Class: cmns-col:Collection PropertyRestricton: ∀hasMember.Agent
AgentRole (agent role)	<u>Definition</u> : a role an agent can perform <u>Note:</u> The relationship between an agent or an agent group and an agent role is represented by a <i>hasRole</i> attribute	Parent Class: cmns-rlcmp:FunctionalRole
Avatar (avatar)	<u>Definition</u> : a robot that represents a person and provides the person functions of remote control and communication stream to interact with other agents in the robotic service environment	Parent Class: roso:Robot
ConceptualThing (conceptual thing)	<u>Definition</u> : a foundation to all classes that represents abstract concepts	Parent Class: owl:Thing
Direction (direction)	<u>Definition</u> : a spatial amount typically represented as a spatial vector that an object is moving	Parent Class: roso:SpatialThing
Facility (facility)	<u>Definition</u> : something established to serve a particular purpose, make some course of action or operation easier, or provide some capability or service	Parent Class: cmns-rlcmp:FunctionalRole
Function (function)	<u>Definition</u> : activity a component actuates something or senses status of or changes in the environment	Parent Class: roso:ConceptualThing
Person (person)	<u>Definition</u> : an agent that perform roles in interaction with other agents, but not a robot <u>Note</u> : a person in a service environment can be both a service provider and a service receiver as an agent	Parent Class:cmns-pts:Agent

PersonGroup	<u>Definition</u> : collection of persons considered as a	Parent Class: roso:AgentGroup
(person group)	unit	PropertyRestricton: ∀hasMember.Person
Point (point)	<u>Definition</u> : a spatial point as a target of actuation or a spatial point where an event is observed	Parent Class: roso:SpatialThing
Posture (posture)	<u>Definition</u> : a spatial amount typically represented as a set of spatial vector to describe the posture of an object	Parent Class: roso:SpatialThing
Region (region)	<u>Definition</u> : a spatial area typically where a sensor can observe	Parent Class: roso:SpatialThing
Robot (robot)	<u>Definition</u> : a spatial amount typically represented as a set of spatial vector to describe the posture of an object	Parent Class: cmns-pts:Agent
RobotGroup (robot group)	<u>Definition</u> : collection of robots considered as a unit	Parent Class: roso:AgentGroup PropertyRestricton: ∀hasMember.Robot
ServiceProvider (service provider)	<u>Definition</u> : a role of an agent or agent group that provides services	Parent Class: roso:AgentRole
ServiceReceiver (service receiver)	<u>Definition</u> : a role of an agent or agent group that receives services	Parent Class: roso:AgentRole
Site (site)	Definition: place, setting, or context in which something, such as a facility, is situated Note: A physical site has certain characteristics that contribute to the context it provides, including area, shape, accessibility, and in the case of a geographic site, landforms, soil and ground conditions, climate, and so forth	Parent Class: cmns-rlcmp:Role
SpatialInterval (spatial interval)	<u>Definition</u> : a spatial distance typically as a limit that actuators can work safely or that a sensor can distinguish targets	Parent Class: roso:SpatialThing
SpatialThing (spatial thing)	<u>Definition</u> : a foundation to all classes that represents spatial entities such as points and spatial amounts such as distances	Parent Class:owl:Thing

7.2 Robotic Service Interaction Ontology

Vocabularies to describe events and actions in interaction is defined in Figure 4. Those vocabularies are used in service implementation in conjunction with entities in the primitive ontology.

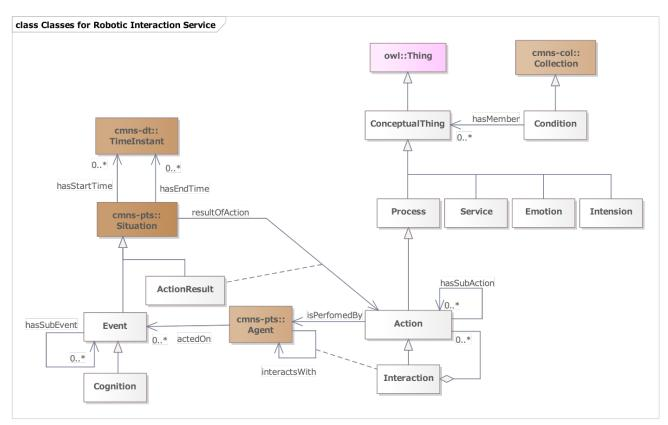


Figure 4 Classes for Robotic Service Interaction Ontology

Table 7.3: Robotic Service Interaction Ontology Metadata

Metadata Term	Value
OntologyIRI	https://www.omg.org/spec/RoSO/RoboticServiceInteractionOnto
	logy/
rdfs:label	Robotic Service Interaction Ontology
dct:abstract	The Robotic Service Ontology (RoSO) interaction ontology
	extends the main RoSO ontology to define various
	interactions that a robotic service might have.
cmns-av:copyright	Copyright © 2023 Japan Robot Association
cmns-av:copyright	Copyright © 2023 Korea Association of Robot Industry
cmns-av:copyright © 2023 Shibaura Institute of Technology	
cmns-av:copyright	Copyright © 2023 Advanced Institute of Science and
	Technology, Japan
cmns-av:copyright	Copyright © 2023 Université Sorbonne Paris Nord
cmns-av:copyright	Copyright © 2023 Object Management Group
dct:references	http://purl.org/dc/terms/
dct:references	http://www.w3.org/2004/02/skos/core#
dct:title	Robotic Interaction Ontology
owl:versionIRI	https://www.omg.org/spec/RoSO/20230801/RoboticServiceOntolo
	gy/

Table 7.4: Robotic Service Interaction Ontology Details

Properties

Name	Annotations	Property Axioms	

actedOn	<u>Definition</u> : indicates an agent or agent group	Parent Property: roso:hasAttribute
(acted on)	involved in an event	Domain: roso:Event
		Range:
		cmns-pts:Agent ∩ roso:AgentGroup
hasSubAction	<u>Definition</u> : indicates a subsequent action	Parent Property: roso:hasAttribute
(has sub action)		Domain: roso-inct:Action
		Range: roso-inct:Action
hasSubEvent	<u>Definition</u> : indicates a subsequent event	Parent Property: roso:hasAttribute
(has sub event)		Domain:roso-inct:Event
		Range: roso-inct:Event
interactsWith	<u>Definition</u> : indicates an agent or agent group as	Parent Property: roso:hasAttribute
(interacts with)	target of interaction	Domain:
		cmns-pts:Agent ∩ roso:AgentGroup
		Range:
		cmns-pts:Agent ∩ roso:AgentGroup
isPerformedBy	<u>Definition</u> : indicates an agent or agent group that	Parent Property: roso:hasAttribute
(is performed by)	causes an action	Domain:
		cmns-pts:Agent ∩ roso:AgentGroup
		Range: roso-inct:Action
resultOfAction	<u>Definition</u> : indicates a causal relationship between	Parent Property: roso:hasAttribute
(results of action)	an action and a situation	Domain: roso-inct:Action
		Range: cmns-pts:Situation

Classes

Name	Annotations	Class Expressions
Action (action)	<u>Definition</u> : an event that an agent causes to change the status of the environment or other agents <u>Note</u> : a sequence of actions is represented by using <i>hasSubAction</i> property	Parent Class: roso-inct:Process
ActionResult (action result)	<u>Definition</u> : a situation caused by an action performed by an agent or agent group	Parent Class: cmns-pts:Situation
Condition (condition)	<u>Definition</u> : collection of conceptual things such as actions, situations, and agents' internal status	Parent Class: cmns-col:Collection PropertyRestricton: VhasMember.ConceptualThing
Cognition (cognition)	<u>Definition</u> : agent's internal status that is caused by receiving events and changes its internal states such as Emotion or Intention or sometimes causes actions directly	Parent Class: roso:Event
Emotion (emotion)	<u>Definition</u> : agent's internal status that causes action and is changed by receiving events or cognitions	Parent Class: roso:ConceptualThing
Event (event)	<u>Definition</u> : a situation caused by something in the environment <u>Note</u> : a sequence of events is represented by using hasSubEvent property	Parent Class: roso:Situation
Intention (intention)	<u>Definition</u> : agent's internal status that causes action and is changed by receiving events, cognitions, or emotions	Parent Class: roso:ConceptualThing
Interaction (interaction)	<u>Definition</u> : an action that occurs between two or more agents that has a <i>performer</i> and one or more <i>targets</i> of the action	Parent Class: roso-inct:Action
Process (process)	<u>Definition</u> : structured set of activities involving various enterprise entities designed and organized for a given purpose	Parent Class: roso:ConceptualThing

Service	<u>Definition</u> : intangible activity performed by some	Parent Class:
(service)	party for the benefit of another party	roso:ConceptualThing

7.3 Robotic Functional Components

Abstract part of the vocabularies to describe robotic functional component is described in Figure 5. Details of robotic functional components are to be defined in each implementation using this ontology as well as RoIS component examples in Annex A.

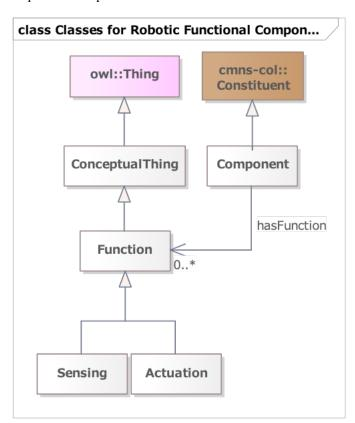


Figure 5 Classes for Robotic Functional Components

Vocabularies to describe the relationship between Component and Function are defined as follows.

Table 7.5: Robotic Service Function Ontology Metadata

Metadata Term	Value		
OntologyIRI	https://www.omg.org/spec/RoSO/RoboticServiceFunctionOntolog		
	<u>y/</u>		
rdfs:label	Robotic Service Function Ontology		
dct:abstract	The Robotic Service Ontology (RoSO) function ontology		
	extends the main RoSO ontology to define various functions		
	that a robotic service might perform.		
cmns-av:copyright	Copyright © 2023 Japan Robot Association		
cmns-av:copyright	Copyright © 2023 Korea Association of Robot Industry		
cmns-av:copyright	Copyright © 2023 Shibaura Institute of Technology		
cmns-av:copyright	Copyright © 2023 Advanced Institute of Science and		
	Technology, Japan		
cmns-av:copyright	Copyright © 2023 Université Sorbonne Paris Nord		

cmns-av:copyright	Copyright © 2023 Object Management Group	
dct:references	http://purl.org/dc/terms/	
dct:references	http://www.w3.org/2004/02/skos/core#	
dct:title	Robotic Interaction Ontology	
owl:versionIRI	https://www.omg.org/spec/RoSO/20230801/RoboticServiceOntolo	
	gy/	

Table 7.6: Robotic Service Function Ontology Details

Properties

Name	Annotations	Property Axioms
hasFunction (has function)	<u>Definition</u> : represents functions that a component can provide	Parent Property: cmns-cls:isClassifiedBy Domain: roso-fnct:Component Range: roso:Function

Classes

Name	Annotations	Class Expressions
Actuation (actuation)	<u>Definition</u> : a function to actuate something	Parent Class: roso:Function Disjoint With: roso-fnct:Sensing
Component (component)	<u>Definition</u> : a functional module that provides robotic functions such as actuation or sensing	Parent Class: cmns-col:Constituent
Sensing (sensing)	<u>Definition</u> : a function to sense something	Parent Class: roso:Function Disjoint With: roso-fnct:Actuation

Annex A: RolS Functional Components

(non-normative)

This section describes example cases of definition with RoSO. The first example is definition of RoIS Basic Functional Components (except for System Information) as example of RoSO ontology usage. RoIS specific vocabularies are defined in Section A.1 and then RoIS functional components are defined using RoSO and extended ontology in Section A.2. Figure 4 describes classes defined to describe RoIS Components. Examples of robotic services as use case of RoSO description are described in Annex B and Annex C.

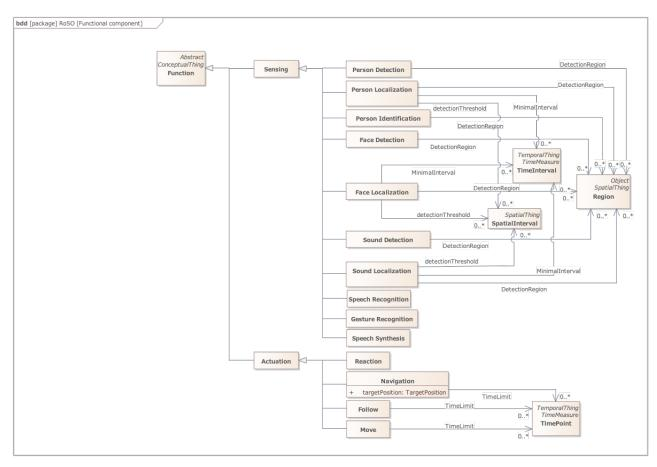


Figure 6 Classes for RolS Functional Components

A.1 RolS Functional Component Ontology

Data types of parameters are statically defined as sub classes of RoSO data types. Parameters used in RoIS functional components are defined as properties and range of them are defined upon RoSO vocabularies. RoIS basic functional components are defined as subclasses of roso:Sensor or roso:Actuator.

Table A.1: Robotic Functional Service (RoIS) Component Ontology Metadata

Metadata Term	Value	
OntologyIRI	https://www.omg.org/spec/RoSO/Example/RoboticInteractionSer	
	viceComponentOntology/	
rdfs:label	Robotic Interaction Service (RoIS) Component Ontology	
dct:abstract	The Robotic Interaction Service Components Ontology	
	provides vocabularies to describe RoIS basic functional	
	components	
cmns-av:copyright	Copyright © 2022-2023 Japan Robot Association	
cmns-av:copyright	Copyright © 2022-2023 Korea Association of Robot Industry	
cmns-av:copyright	Copyright © 2023 Shibaura Institute of Technology	
cmns-av:copyright	Copyright © 2023 Advanced Institute of Science and	
	Technology, Japan	
cmns-av:copyright	Copyright © 2023 Université Sorbonne Paris Nord	
cmns-av:copyright	Copyright © 2023 Object Management Group	
dct:references	http://purl.org/dc/terms/	
dct:references	http://www.w3.org/2004/02/skos/core#	
dct:title	Robotic Interaction Service Component Ontology	
owl:versionIRI	https://www.omg.org/spec/RoSO/20230801/Example/RoboticInter	
	actionServiceComponentOntology/	

Table A.2: Robotic Functional Service (RoIS) Component Ontology Details

Properties

Name	Annotations	Property Axioms
hasDetectionRegion	Definition: indicates a region in which a	Parent Property: roso:hasAttribute
(has detection region)	component can detect targets	<u>Domain</u> : roso:Component
		Range: roso:Region
has Detection Threshold	Definition: indicates a spatial interval by which a	Parent Property: roso:hasAttribute
(has detection	component can distinguish detected targets	<u>Domain</u> : roso:Component
threshold)		Range: roso:SpatialInterval
hasMinimalInterval	<u>Definition</u> : indicates a periodic interval by which a	Parent Property: roso:hasAttribute
(has minimal interval)	component can detect targets	<u>Domain</u> : roso:Component
		Range: cmns-dt:TimeInterval
hasTimeLimit	<u>Definition</u> : indicates a time limit by which a	Parent Property: roso:hasAttribute
(has time limit)	component completes the function	<u>Domain</u> : roso:Component
		Range: cmns-dt:TimeInstant

Classes

Classes		
Name	Annotations	Class Expressions
FaceDetection	<u>Definition</u> : component function to count the	Parent Class: roso:Sensing
(face detection)	number of faces detected in the detection region	_
FaceLocalization	<u>Definition</u> : component function to localize	Parent Class: roso:Sensing
(face localization)	positions of faces detected in the detection region	_
Follow	<u>Definition</u> : component function to move following	Parent Class: roso:Actuation
(follow)	a target agent	
GestureRecognition	<u>Definition</u> : component function to recognize	Parent Class: roso:Sensing
(gesture recognition)	gestures represented by other agents	
Move	<u>Definition</u> : component function to move along the	Parent Class: roso:Actuation
(move)	indicated path	
Navigation	<u>Definition</u> : component function to navigate another	Parent Class: roso:Actuation
(navigation)	agent to the indicated goal point	

SoundDetection	<u>Definition</u> : component function to count the	Parent Class: roso:Sensing
(sound detection)	number of sound sources detected in the detection	
	region	
SoundLocalization	<u>Definition</u> : component function to localize	Parent Class: roso:Sensing
(sound localization)	positions of sound sources detected in the detection	
	region	
SpeechRecognition	<u>Definition</u> : component function to recognize	Parent Class: roso:Sensing
(speech recognition)	speech sound to text	
SpeecSynthesis	<u>Definition</u> : component function to synthesize	Parent Class: roso:Actuation
(speech synthesis)	speech sound from text	
PersonDetection	<u>Definition</u> : component function to count the	Parent Class: roso:Sensing
(person detection)	number of persons detected in the detection region	
PersoIdentification	<u>Definition</u> : component function to identify persons	Parent Class: roso:Sensing
(person identification)	detected in the detection region	
PersonLocalization	<u>Definition</u> : component function to localize	Parent Class: roso:Sensing
(person localization)	positions of persons detected in the detection	_
·	region	
Reaction	<u>Definition</u> : component function to perform motions	Parent Class: roso:Actuation
(reaction)	to interact with other agents	

Annex B: RolS Use Case Example

(non-normative)

B.1 Overview

Figure 7 shows an example of a robot scenario for a robotic reception service. In the RoIS development model, though the robot service developers choose appropriate robotic functional components to compose their robotic systems and services, there is no description of how they can choose such components suitable for their purpose.

In a closed environment, such as a flat 20m-by-20m square entrance lobby space, when a messenger robot finds a person in the environment, it then approaches the person. After identifying the person, the robot looks up if there are messages to the person, and then, if some messages are found, it tells the messages to the person.

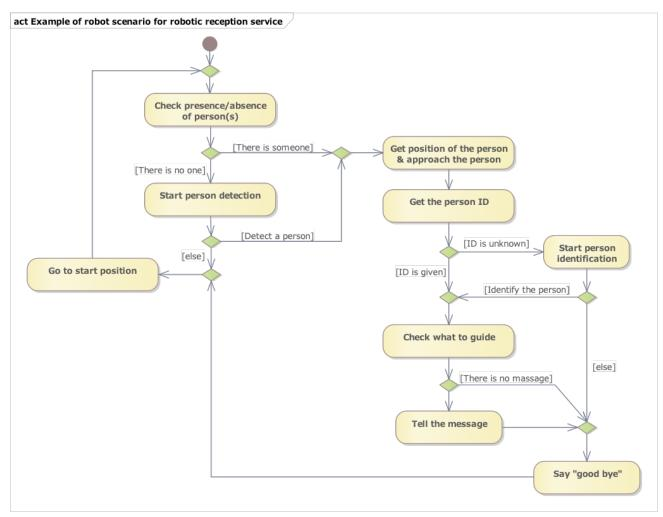


Figure 7 RolS Use Case Example

B.2 Description of Service Entities

```
<?xml version="1.0" encoding="UTF-8"?>
<!DOCTYPE rdf:RDF [</pre>
  <!ENTITY cmns-dt "https://www.omg.org/spec/Commons/DateAndTime/">
  <!ENTITY cmns-dsg "https://www.omg.org/spec/Commons/Designators/">
  <!ENTITY rdf "http://www.w3.org/1999/02/22-rdf-syntax-ns#">
  <!ENTITY rdfs "http://www.w3.org/2000/01/rdf-schema#">
  <!ENTITY roso "https://www.omg.org/spec/RoSO/RoboticServiceOntology/">
  <!ENTITY roso-fnct "https://www.omg.org/spec/RoSO/RoboticServiceFunctionOntology/">
  <!ENTITY roso-inct "https://www.omg.org/spec/RoSO/RoboticServiceInteractionOntology/">
  <!ENTITY rois "https://www.omg.org/spec/RoSO/Example/RoboticInteractionServiceOntology/">
]>
<rdf:RDF xml:base="https://www.omg.org/spec/RoSO/Example/RoboticReceptionService/"</pre>
  xmlns:cmns-dt="https://www.omg.org/spec/Commons/DateAndTime/"
  xmlns:cmns-dsg="https://www.omg.org/spec/Commons/Designators/"
  xmlns:rdf="http://www.w3.org/1999/02/22-rdf-syntax-ns#"
  xmlns:rdfs="http://www.w3.org/2000/01/rdf-schema#"
  xmlns:roso="https://www.omg.org/spec/RoSO/RoboticServiceOntology/"
  xmlns:roso-inct="https://www.omg.org/spec/RoSO/RoboticServiceInteractionOntology/"
  xmlns:roso-fnct="https://www.omg.org/spec/RoSO/RoboticServiceFunctionOntology/"
  xmlns:rois="https://www.omg.org/spec/RoSO/Example/RoboticInteractionServiceComponentOntology/">
  <roso:People>
    <roso:hasRole><roso:ServiceReceiver/></roso:hasRole>
  </roso:People>
  <roso:People>
  </roso:People>
  <roso:Service>
    <cmns-dsg:hasName>
       <cmns-dsg:Name>Robotic Reception Service</cmns-dsg:Name>
    </cmns-dsg:hasName>
    <skos:note>An example of robotic service schenario described in OMG RoIS specification
    <roso:isSituatedAt>
       <roso:Region rois:regionLabel="Lobby Space (20m x 20m sq)"/>
    </roso:isSituatedAt>
    <roso:providedBy>
       <roso:Robot>
         <cmns-dsg:hasName>
           <cmns-dsg:Name>Messenger Robot</cmns-dsg:Name>
         </cmns-dsg:hasName>
         <roso:hasRole><roso:ServiceProvider/></roso:hasRole>
         <roso:interactWith>
           <roso:Person>
              <roso:hasRole><roso:ServiceReceiver/></roso:hasRole>
              <cmns-dsg:hasName>
                <cmns-dsg:Name>Message Receiver</cmns-dsg:Name>
```

```
</cmns-dsg:hasName>
              <skos:note>A person has an RF-ID tag</skos:note>
            </roso:Person>
         </roso:interactWith>
         <roso:hasStartPoint>
            <roso:Point rois:regionLabel="Start Point"/>
         </re></re>c/roso:hasStartPoint>
         <roso:isCapableOf>
            <rois:Move/>
            <rois:SpeechSynthesis/>
            <rois:PersonIdentification/>
            </rois:PersonDetection>
            <rois:PersonLocalization>
              <rois:hasDetectionRegion>
                 <rois:Region rois:regionLabel="Lobbby Space (20m x 20m sq)"/>
              </ri></rois:hasDetectionRegion>
              <rois:hasMinimalInterval>
                 <cmns-dt:TimeInterval>100ms</cmns-dt:TimeInterval>
              </rois:hasMinimalInterval>
            </rois:PersonLocalization>
         </roso:isCapableOf>
       </roso:Robot>
    </roso:providedBy>
  </roso:Service>
</rdf:RDF>
```

Annex C: Cybernetic Avatar Service Use Case Example

(non-normative)

C.1 Product explanation at large stores

C.1.1 Overview

A store clerk remotely operates a semi-autonomous tele-operated robot (CA) to explain/recommend products to customers who come to the store. Regarding the location-fixed type CA, the CA is installed next to the product to be explained/recommended, and when the customer comes near the CA, the CA automatically plays the prepared explanation/recommendation contents. When a customer verbally asks a question to the CA, the question is transmitted to the clerk who is the tele-operator, and the clerk answers verbally or by selecting prepared answer contents with U/I. Regarding the movable type CA, in addition to the location-fixed type service, it will approach the customer to start the service, guide the customer to the location of the product.

C.1.2 Benefit

For the store clerk, since it is possible to respond without going to the site, it is not only possible to save the physical strength to stand all day for explanation and save travel time, and it is not necessary to be in the same store. It is possible to respond from other store or home. It will also be possible to provide services such as complying with the customer's national language from other country.

For customers, it is difficult to ask about products in stores with few store clerks or in stores where store clerks are busy. CA makes easier to ask about products. In addition, it is difficult to find what you want to ask from predetermined question items such as reading product advertisements or interactive digital signage, but with CA you can ask directly verbally, so stress is reduced.

Another advantage is that it can prevent infection such as COVID-19 for both clerks and customers.

C.1.3 Deployment Example

[Service from a location-fixed type CA]

A location-fixed type semi-autonomous tele-operated robot (CA) is installed on a shelf next to a product which is to be recommended to customers.

The CA is capable to find customers around the shelf by using a <u>person detection component</u> that can detect <u>up to 10</u> <u>persons in 150 cm</u> from the CA.

The CA tries to connect to one of the CA's tele-operators when it detects customers within the range.

The CA is also capable to detect the position (direction and distance) of customers within the same detection range so that the CA can turn to the near-by customer (or a group of customers) before starting recommendation.

The CA is not capable of autonomous conversation that means it does not have any facility for speech recognition.

The CA is capable to transmit the customers speech (audio and video signal) to the tele-operator of the CA.

When a customer stops by the CA for more than 0.3 seconds (that requires the location of persons are to be updated 0.1 second frequency), the CA initiates interaction with the customer automatically just playing a pre-defined motion and speech. A reaction component and a speech synthesis component are required on the CA.

After the tele-operator clerk is ready connected, the CA receives commands for reaction and speech from the clerk.

If there aren't any operators assigned, the CA plays pre-recorded recommendation without interacting with the customers.

C.1.4 RoSO description

```
<rdf:RDF ...>
  <roso:Service>
    <cmns-dsq:hasName>
       <cmns-dsg:Name>Product Explanation at large stores</cmns-dsg:Name>
    </cmns-dsg:hasName>
    <roso:providedBy>
       <roso:Avatar>
         <roso:isCapableOf>
           <rois:PersonDetection>
              <rois:hasDetectionRegion>
                <rois:CircleRegion rois:radiusValue="150" rois:unitName="cm"/>
              </ri></rois:hasDetectionRegion>
           </rois:PersonDetection>
            <rois:TeleCommunication/>
           <rois:PersonLocalization>
              <rois:hasDetectionRegion>
                <rois:CircleRegion rois:radiusValue="150" rois:unitName="cm"/>
              </ris:hasDetectionRegion>
              <rois:hasMinimalInterval>
                <cmns-dt:TimeInterval>100ms</cmns-dt:TimeInterval>
              </rois:hasMinimalInterval>
            </rois:PersonLocalization>
           <rois:Reaction/>
           <rois:SpeechSynthesis/>
         </roso:isCapableOf>
       </roso:Avatar>
    </roso:providedBy>
  </roso:Service>
</rdf:RDF>
```

C.2 Reception at a company entrance

C.2.1 Overview

Receptionist remotely controls a semi-autonomous tele-operated robot (CA) to give reception guidance to customers who come to the company entrance. Regarding the location-fixed type CA, the CA is installed at the company entrance, and when a customer comes near the CA, the CA automatically reproduces a pre-prepared standard greeting. When a customer verbally asks a question to the CA, the question is transmitted to the receptionist of the tele-operator, and the receptionist answers verbally or by selecting the answer content prepared in advance with the U/I. Regarding the movable type CA, in addition to the installation type service, it will approach the customer to start the service, guide the customer to the meeting place or the place customer are looking for.

C.2.2 Benefit

For the receptionist, since it is possible to respond without going to the site, the stress of being exposed to crowds can be alleviated, travel time can be saved. It can be handled from home or even from overseas. It will also be possible to provide services complying with the customer's national language.

For customers, it is easier to ask questions in companies where CAs are located at reception entrances or where many mobile type CAs are in operation. Also, unlike interactive digital signage, it is difficult to search for what you want to ask from predetermined question items, but with CA you can ask directly verbally, so stress is alleviated.

Another advantage is that it can prevent infection such as COVID-19 for both receptionist and customers.

C.2.3 Deployment Example

The service from a movable-type CA is described here as an example though the service from a location-fixed CA is also available but similar to the previous example.

[Service from a movable-type CA]

A movable-type semi-autonomous tele-operated robot (CA) is put near a receptionist desk at the entrance of the company which is to be greeted and guided to visitors.

The CA is capable to find visitors around the receptionist desk by using a <u>person detection component</u> that can detect <u>up to 10 persons in 150 cm</u> from the CA.

The CA tries to connect to one of the CA's tele-operators when it detects visitors within the range.

The CA is also capable to detect the position (direction and distance) of visitors within the same detection range so that the CA can move to the near-by visitor (or a group of visitors) before start greeting or guiding.

The CA is not capable of autonomous conversation that means it does not have any facility for speech recognition.

The CA is capable to transmit the visitors speech (audio and video signal) to the tele-operator of the CA.

When a visitor stops by the CA for more than 0.3 seconds (that requires the location of persons are to be updated 0.1 second frequency), the CA initiates interaction with the visitor automatically just playing a pre-defined motion and speech. A reaction component and a speech synthesis component are required on the CA.

After the tele-operator receptionist is ready connected, the CA receives commands for reaction and speech from the operator.

If there aren't any operators assigned, the CA plays pre-recorded greeting or guiding without interacting with the visitors.

C.2.4 RoSO description

```
</rois:PersonDetection>
            <rois:TeleCommunication/>
            <rois:PersonLocalization>
              <rois:hasDetectionRegion>
                 <rois:Region rois:regionLabel="Entrance"/>
              </rois:hasDetectionRegion>
              <rois:hasMinimalInterval>
                 <cmns-dt:TimeInterval>100ms</cmns-dt:TimeInterval>
              </rois:hasMinimalInterval>
            </rois:PersonLocalization>
            <rois:Reaction/>
            <rois:SpeechSynthesis/>
         </roso:isCapableOf>
       </roso:Avatar>
    </roso:providedBy>
  </roso:Service>
</rdf:RDF>
```

C.3 Take a lesson in a class room

C.3.1 Overview

It is a service that allows students who cannot attend school for some reason to remotely operate a semi-autonomous tele-operated robot (CA) to participate in classes at school from home. A student who is a remote operator can check the surroundings with video and audio through the CA. Student can also verbally speak through CA. Regarding the location-fixed type CA, install the CA on the student's desk in the classroom. Recognize the behavior of teachers and other students through CA, and participate in lessons with other students in the classroom. Regarding the movable-type CA, they can move around the school, participate in classes in other classrooms, and chat with other students during breaks.

C.3.2 Benefit

If a student cannot attend school due to a physical disability, CA allows them to continue their studies at school. Many cases have been reported in which, for those who cannot attend school due to a mental disorder such as autism spectrum disorder (ASD), the use of CA reduces the stress of communicating with others or enables them to communicate with others.

For students who attend school as usual, communication with students who cannot come to school can be continued using CA.

Teachers will no longer need to provide special classes for students who cannot come to school.

C.3.3 Deployment Example

The service from a location-fixed CA is described here as an example though the service from a movable-type CA is also available but similar to each other.

[Service from a location-fixed CA]

A location-fixed type semi-autonomous tele-operated robot (CA) is put in a classroom at school which represents a student who is learning from home.

The CA is capable to pay and represent attention to the teachers and students who are talking to the CA by using a <u>sound localization component</u> that can detect <u>sounds direction</u> from the CA and a <u>reaction component</u> so that the CA can turn to the near-by students or teachers (or a group of students, or a group of teachers) while learning in the classroom.

The CA is capable to transmit the student speech (audio and video signal) to the tele-operating student.

The CA is not capable of autonomous conversation that means it does not have any facility for speech recognition.

The CA is capable to synthesize speech voice for students who may not want to represent their own voice.

C.3.4 RoSO description

```
<rdf:RDF ...>
  <roso:Service>
    <cmns-dsg:hasName>
      <cmns-dsg:Name>Take a lesson in a class room</cmns-dsg:Name>
    </cmns-dsg:hasName>
    <roso:providedBy>
      <roso:Avatar>
         <roso:isCapableOf>
           <rois:SoundLocalizattion/>
           <rois:Reaction/>
           <rois:TeleCommunication/>
           <rois:SpeechSynthesis/>
         </roso:isCapableOf>
      </roso:Avatar>
    </roso:providedBy>
  </roso:Service>
</rdf:RDF>
```

This page intentionally left blank.