Date: October 2009

Shared Operational Picture Exchange Services (SOPES) Information Exchange Data Model (IEDM)

Version 1.0 - Beta 2

OMG Document Number: dtc/2010-05-0701

Standard document URL: http://www.omg.org/spec/SOPES/1.0/Beta2

Associated Schema Files*:

http://www.omg.org/spec/SOPES/1.0/Beta2/20100501

http://www.omg.org/spec/SOPES/1.0/Beta2/20100502

http://www.omg.org/spec/SOPES/1.0/Beta2/20100503

http://www.omg.org/spec/SOPES/1.0/Beta2/20100504

^{*} Original file(s): dtc/2010-05-09 (Schemas), dtc/2010-05-10 (PSM), dtc/2010-05-11 (XMI), dtc/2010-05-12 (EAP)

Beta Specification and is currently in the finalization phase. Comments on the content of this document are welcome, and should be directed to <u>issues@omg.org</u> by February 22, 2010.

You may view the pending issues for this specification from the OMG revision issues web page http://www.omg.org/issues/.

The FTF Recommendation and Report for this specification will be published on September 24, 2010. If you are reading this after that date, please download the available specification from the OMG Specifications Catalog.

Copyright © 2009, Advanced Systems Management Group Ltd. (ASMG), Canada Copyright © 2009, Object Management Group, Inc.

USE OF SPECIFICATION - TERMS, CONDITIONS & NOTICES

The material in this document details an Object Management Group specification in accordance with the terms, conditions and notices set forth below. This document does not represent a commitment to implement any portion of this specification in any company's products. The information contained in this document is subject to change without notice.

LICENSES

The companies listed above have granted to the Object Management Group, Inc. (OMG) a nonexclusive, royalty-free, paid up, worldwide license to copy and distribute this document and to modify this document and distribute copies of the modified version. Each of the copyright holders listed above has agreed that no person shall be deemed to have infringed the copyright in the included material of any such copyright holder by reason of having used the specification set forth herein or having conformed to any computer software to the specification.

Subject to all of the terms and conditions below, the owners of the copyright in this specification hereby grant you a fully-paid up, non-exclusive, nontransferable, perpetual, worldwide license (without the right to sublicense), to use this specification to create and distribute software and special purpose specifications that are based upon this specification, and to use, copy, and distribute this specification as provided under the Copyright Act; provided that: (1) both the copyright notice identified above and this permission notice appear on any copies of this specification; (2) the use of the specifications is for informational purposes and will not be copied or posted on any network computer or broadcast in any media and will not be otherwise resold or transferred for commercial purposes; and (3) no modifications are made to this specification. This limited permission automatically terminates without notice if you breach any of these terms or conditions. Upon termination, you will destroy immediately any copies of the specifications in your possession or control.

PATENTS

The attention of adopters is directed to the possibility that compliance with or adoption of OMG specifications may require use of an invention covered by patent rights. OMG shall not be responsible for identifying patents for which a license may be required by any OMG specification, or for conducting legal inquiries into the legal validity or scope of those patents that are brought to its attention. OMG specifications are prospective and advisory only. Prospective users are responsible for protecting themselves against liability for infringement of patents.

GENERAL USE RESTRICTIONS

Any unauthorized use of this specification may violate copyright laws, trademark laws, and communications regulations and statutes. This document contains information which is protected by copyright. All Rights Reserved. No part of this work covered by copyright herein may be reproduced or used in any form or by any means--graphic, electronic, or mechanical, including photocopying, recording, taping, or information storage and retrieval systems--without permission of the copyright owner.

DISCLAIMER OF WARRANTY

WHILE THIS PUBLICATION IS BELIEVED TO BE ACCURATE, IT IS PROVIDED "AS IS" AND MAY CONTAIN ERRORS OR MISPRINTS. THE OBJECT MANAGEMENT GROUP AND THE COMPANIES LISTED ABOVE MAKE NO WARRANTY OF ANY KIND, EXPRESS OR IMPLIED, WITH REGARD TO THIS PUBLICATION, INCLUDING BUT NOT LIMITED TO ANY WARRANTY OF TITLE OR OWNERSHIP, IMPLIED WARRANTY OF MERCHANTABILITY OR WARRANTY OF FITNESS FOR A PARTICULAR PURPOSE OR USE.

IN NO EVENT SHALL THE OBJECT MANAGEMENT GROUP OR ANY OF THE COMPANIES LISTED ABOVE BE LIABLE FOR ERRORS CONTAINED HEREIN OR FOR DIRECT, INDIRECT, INCIDENTAL, SPECIAL, CONSEQUENTIAL, RELIANCE OR COVER DAMAGES, INCLUDING LOSS OF PROFITS, REVENUE, DATA OR USE, INCURRED BY ANY USER OR ANY THIRD PARTY IN CONNECTION WITH THE FURNISHING, PERFORMANCE, OR USE OF THIS MATERIAL, EVEN IF ADVISED OF THE POSSIBILITY OF SUCH DAMAGES.

The entire risk as to the quality and performance of software developed using this specification is borne by you. This disclaimer of warranty constitutes an essential part of the license granted to you to use this specification.

RESTRICTED RIGHTS LEGEND

Use, duplication or disclosure by the U.S. Government is subject to the restrictions set forth in subparagraph (c) (1) (ii) of The Rights in Technical Data and Computer Software Clause at DFARS 252.227-7013 or in subparagraph (c)(1) and (2) of the Commercial Computer Software - Restricted Rights clauses at 48 C.F.R. 52.227-19 or as specified in 48 C.F.R. 227-7202-2 of the DoD F.A.R. Supplement and its successors, or as specified in 48 C.F.R. 12.212 of the Federal Acquisition Regulations and its successors, as applicable. The specification copyright owners are as indicated above and may be contacted through the Object Management Group, 140 Kendrick Street, Needham, MA 02494, U.S.A.

TRADEMARKS

MDA®, Model Driven Architecture®, UML®, UML Cube logo®, OMG Logo®, CORBA® and XMI® are registered trademarks of the Object Management Group, Inc., and Object Management GroupTM, OMGTM, Unified Modeling LanguageTM, Model Driven Architecture LogoTM, Model Driven Architecture DiagramTM, CORBA logosTM, XMI LogoTM, CWMTM, CWM LogoTM, IIOPTM, IMMTM, MOFTM, OMG Interface Definition Language (IDL)TM, and OMG SysMLTM are trademarks of the Object Management Group. All other products or company names mentioned are used for identification purposes only, and may be trademarks of their respective owners.

COMPLIANCE

The copyright holders listed above acknowledge that the Object Management Group (acting itself or through its designees) is and shall at all times be the sole entity that may authorize developers, suppliers and sellers of computer software to use certification marks, trademarks or other special designations to indicate compliance with these materials.

Software developed under the terms of this license may claim compliance or conformance with this specification if and only if the software compliance is of a nature fully matching the applicable compliance points as stated in the specification. Software

developed only partially matching the applicable compliance points may claim only that the software was based on this specification, but may not claim compliance or conformance with this specification. In the event that testing suites are implemented or approved by Object Management Group, Inc., software developed using this specification may claim compliance or conformance with the specification only if the software satisfactorily completes the testing suites.

OMG's Issue Reporting Procedure

All OMG specifications are subject to continuous review and improvement. As part of this process we encourage readers to report any ambiguities, inconsistencies, or inaccuracies they may find by completing the Issue Reporting Form listed on the main web page http://www.omg.org, under Documents, Report a Bug/Issue (http://www.omg.org/technology/agreement.htm).

Table of Contents

| Table of Contents | VIII |
|---|--------|
| Preface | XXII |
| About the Object Management Group | XXII |
| OMG. | XXII |
| OMG Specifications. | XXII |
| OMG Modeling Specifications. | XXII |
| OMG Middleware Specifications. | XXII |
| Platform Specific Model and Interface Specifications. | XXIII |
| Intended Audience | XXIII |
| Typographical Conventions. | XXIV |
| <u>Issues.</u> | XXIV |
| About this Specification Overview. | XXIV |
| Relationship to MIP. | XXIV |
| Specification Focus. | XXV |
| Why the JC3IEDM. | XXV |
| ECM Community Semantics | XXVI |
| SOPES IEDM. | XXVI |
| Reusable Information Patterns. | XXVII |
| Benefit to MIP. | XXVIII |
| Benefit to other Communities. | XXVIII |
| Way forward | XXX |
| 1 Scope | 1 |
| 2 Conformance Criteria. | 2 |
| 2.1 Required Compliance | 2 |

| 2.2 Optional Compliance Points | 2 |
|---|----|
| 3 Normative References. | 3 |
| 3. 1 MIP JC3IEDM References. | 3 |
| 3.2 Reference Materials. | 4 |
| 3.3 Additional Material | 4 |
| 4 Additional Information. | 5 |
| 4.1 Submitters. | 5 |
| 4.2 Supporters. | 5 |
| 4.3 Acknowledgements. | 5 |
| 4.4 Relation to other Specifications, Standards, and Initiatives. | 6 |
| 5 SOPES. | 7 |
| 5.1 Benefits of the SOPES IEDM | 7 |
| 5.2 SOPES IEDM Scope. | 8 |
| 5.3 JC3IEDM Introduction. | 9 |
| 5.3.1 The Challenge. | 9 |
| 5.3.2 JC3IEDM | 10 |
| 5.3.3 Army Tactical Command and Control Information System. | 10 |
| 5.3.4 Multilateral Interoperability Programme | 11 |
| 5.3.5 The Remaining Challenges. | 11 |
| 5.4 Ontology | 12 |
| 5.5 Coverage of the JC3IEDM. | 12 |
| 5.6 Platform Specific Models. | 13 |
| 5.6.1 MIP Transactional Middleware and Community Semantics | 13 |
| 5.6.2 Web Services | 13 |
| 5.6.3 Semantic Web. | 13 |
| 5.6.4 Database Applications. | 14 |
| 5.7 OMG's Information Exchange Framework | 14 |
| 5.8 Design Rational and Principles. | 15 |

| 5.8.1 Rationale for the JC3IEDM as a Normative Data Model | 15 |
|---|----|
| 5.8.2 Guiding Principles. | 16 |
| 5.8.3 General Design Principles. | 16 |
| 5.8.4 PIM Development. | 17 |
| 5.10 Transactionals. | 19 |
| 5.11 Alignment to other Standards Efforts | 20 |
| 5.11.1 Alignment to MIP | 20 |
| 5.11.2 Alignment to DODAF, MODAF, NAF and DNDAF | 21 |
| 5.12 UPDM | 22 |
| 5.13 Statement of Proof of Concept. | 23 |
| 5.13.1 Operational Prototype | 23 |
| | 26 |
| 5.13.2 SOPES Testing. | 27 |
| 6 Shared Operational Picture Exchange Services. | 28 |
| 6.1 Objectives | 28 |
| 6.2 Rationale | 28 |
| 6.3 Problem Space for Shared Operational Picture. | 28 |
| 6.4 SOPES Information Domain. | 29 |
| 6.4.1 Common Core. | 29 |
| 6.4.2 Enabling Community of Interest Exchanges. | 30 |
| 6.5 Information Exchange Framework | 31 |
| 6.5.1 Background. | 31 |
| 6.5.2 Objectives. | 31 |
| 6.5.3 Approach. | 33 |
| 6.6 The Future: SOPES IEDM. | 34 |
| 7 Design Rationale. | |
| 7.1 Design Overview | |
| 7.2 SOPES Design | |

| 7.2.1 Modeling Concept. | 36 |
|--|----|
| 7.3 SOPES IEDM and MOF Model. | 36 |
| 7.3.1 An Overview of the MOF. | 36 |
| 7.3.2 Meta Object Facility Model. | 36 |
| 7.3.3 The Relationship between SOPES IEDM and MOF | 37 |
| 7.4 SOPES IEDM and UML | 37 |
| 7.4.1 An Overview of UML | 37 |
| 7.4.2 The Relationship between SOPES IEDM and UML | 38 |
| 7.5 The SOPES IEDM and XMI | 38 |
| 7.5.1 An Overview of XMI | |
| 7.5.2 The Relationship between SOPES IEDM and XMI. | 39 |
| 7.6 Additional Design Considerations | 39 |
| 7.6.1 Reuse of UML Concepts. | 39 |
| 7.6.2 Modularity. | 39 |
| 7.6.3 Generic Model. | 39 |
| 7.7 Extensibility | 39 |
| 7.7.1 Community Semantics. | 40 |
| 8 Usage Scenarios | 41 |
| 8.1 Overview. | 41 |
| 8.2 Users of JC3IEDM. | 41 |
| 8.3.1 Run Time Operation. | 45 |
| 8.3.2 Application Generation. | 46 |
| 8.3.3 Ontology Lifecycle | 46 |
| 8.4 Architecture. | 47 |
| 8.5 Exchange of Complex Data Sets. | 47 |
| 8.6 Engineering Applications. | 48 |
| 8.6.1 Information Systems Development | 48 |
| 8.6.2 Ontology Engineering | 48 |

| 9 SOPES IEDM, | 50 |
|---|----|
| 9.1 Overview_ | 50 |
| 9.2 SOPES PIM. | 51 |
| 9.3 Organization of the SOPES IEDM PIM. | 51 |
| 9.4 Modeling Conventions. | 52 |
| 9.4.1 Attributes | 53 |
| 9.4.2 Identifiers and WatchPoints | 54 |
| 9.4.3 Stereotypes | 54 |
| 9.4.4 OCL | 55 |
| 9.4.5 Class. | 55 |
| 9.4.6 JC3IEDM Domain Model. | 56 |
| 9.5 Foundation. | 56 |
| 9.5.1 Organization of Foundation. | 56 |
| 9.5.2 Creating the "Wrapper Classes" | 57 |
| 10 Transactionals. | 58 |
| 10.1 Action | 58 |
| 10.1.2 Action_Context_Status | 60 |
| 10.1.3 Action_Effect | 61 |
| 10.1.4 Action_Effect_Item | 62 |
| 10.1.5 Action_Effect_Type | 63 |
| 10.1.6 ActionEvent_CBRN . | 64 |
| Action10.1.7 Event_ChemicalBiological | 65 |
| 10.1.8 ActionEvent_Composite | 66 |
| 10.1.9 ActionEvent_Detail | 67 |
| 10.1.10 ActionEvent_Nuclear | 68 |
| 10.1.11 ActionEvent_NuclearWeapon | 69 |
| 10.1.12 ActionEvent_Radioactive | 70 |
| 10.1.13 ActionEvent Radiological | 71 |

| 10.1.14 ActionEvent_Status | |
|---|----|
| 10.1.15 Action_Functional_Assoc | |
| 10.1.15 Action_Location | 74 |
| 10.1.17 Action_Objective | |
| 10.1.18 Action_Objective_Item | 76 |
| 10.1.19 Action_Objective_Item_Marking | 77 |
| 10.1.20 Action_Objective_Item_Target_Personnel_Protection | |
| 10.1.21 Action_Objective_Task | |
| 10.1.22 Action_Objective_Type | |
| 10.1.23 Action_Reference_Assoc | |
| 10.1.24 Action_Required_Capability | |
| 10.1.25 Action_Resource | |
| 10.1.16 Action_Resource_Employment | 84 |
| 10.1.27 Action_Resource_Employment_Aircraft | 85 |
| 10.1.28 Action_Resource_Employment_Electronic_Warfare | 86 |
| 10.1.29 Action_Resource_Employment_Maritime | 87 |
| 10.1.30 Action_Resource_Employment_Reconnaissance | |
| 10.1.31 Action_Resource_Item | 89 |
| 10.1.32 Action_Resource_Type | 90 |
| 10.1.33 ActionTask_Composite | 91 |
| 10.1.34 ActionTask_Status | 92 |
| 10.1.35 ActionTask_ROE | 93 |
| 10.1.36 Action_Temporal_Assoc | 94 |
| 10.1.37 Associated_Target_Detail | 95 |
| 10.1.38 Candidate_Target_Detail | 96 |
| 10.1.39 Candidate_Target_Detail_Assoc | 97 |
| 10.1.40 Candidate_Target_Detail_Authorisation | 98 |
| 10.1.41 Candidata Target Detail Item | 00 |

| 10.1.42 Candidate_Target_Detail_Type | 100 |
|---|-----|
| 10.1.43 Candidate_Target_List | 101 |
| 10.1.44 Candidate_Target_List_Assoc | 102 |
| 10.1.45 Candidate_Target_List_Authorisation | 103 |
| 10.1.46 Request_Answer | 104 |
| 10.2 Capability | 105 |
| 10.2.1 Capability_Composite. | 105 |
| 10.2.2 Capability_Reference_Assoc | 106 |
| 10.2.3 EngineeringCapability_Type | 107 |
| 10.2.4 FireCapability_Type | 108 |
| 10.2.5 StorageCapability_Type | 109 |
| 10.2.6 TransmissionCapability_Type | 110 |
| 10.3 Context | 111 |
| 10.3.1 Context_Assessment | 111 |
| 10.3.2 Context_Context_Assoc_Status | 112 |
| 10.3.3 Context_Element | 113 |
| 10.3.4 Context_Element_Reporting_Data_Item | 114 |
| 10.3.5 Context_Element_Status | 115 |
| 10.3.6 Context_Item | 116 |
| 10.3.7 Context_Object_Item_Assoc_Status | 117 |
| 10.3.8 Context_Reporting_Data_Assoc | 118 |
| 10.3.9 Context_Specification | 119 |
| 10.3.10 Operational_Information_Group_Organisation_Assoc | 120 |
| 10.3.11 Operational_Information_Group_Organisation_Assoc_Status | 121 |
| 10.3.12 Operational_Information_Group_Plan_Order_Content | 122 |
| 10.2.13 Reference Assoc | 123 |
| 10.4 ControlFeature | 124 |
| 10.4.1 Approach Direction Item | 124 |

| 10.4.2 ControlFeature_Item | 125 |
|--|-----|
| 10.4.3 ControlFeature_Item_Type | 126 |
| 10.4.4 ControlFeature_Position | 127 |
| 10.4.5 ControlFeature_Status . | 128 |
| 10.4.6 ControlFeature_Type | 129 |
| 10.5 Facility | 130 |
| 10.5.1 Facility_Item | 130 |
| | |
| | |
| 10.5.2 Facility_Item_Type | 131 |
| 10.5.3 Facility_Position | 132 |
| 10.5.4 Facility_Status | 133 |
| 10.5.5 Facility_Type | 134 |
| 10.5.6 MFSI_Casualty_Group | 135 |
| 10.5.7 MFSI_Casualty_Type | 136 |
| 10.5.8 MFSI_Evacuation | 137 |
| 10.5.9 MFS_Casualty_Bed_Occupancy | 138 |
| 10.5.10 MFS_Pending_Casualty_Evacuation . | 139 |
| 10.5.11 MFS_Pending_Surgery | 140 |
| 10.5.12 Medical_Facility_Status_Composite | 141 |
| 10.5.13 Military_Obstacle | 142 |
| 10.5.14 Minefield_Maritime_Casualty_Estimate | 143 |
| 10.5.15 Minefield_Maritime_Sustained_Threat_Measure_Of_Effectiveness | 144 |
| 10.5 16 Network_Facility_Capacity | 145 |
| 10.5.17 Network_Facility_Frequency | 146 |
| 10.5.18 Network_Facility_Item | 147 |
| 10.5.19 Network_Facility_Service | 148 |
| 10.5.20 The Network Facility Service Status | 149 |

| 10.5.21 Runway_Approach_Direction_Assoc | 150 |
|---|-----|
| 10.5.22 Runway_Item | 151 |
| 10.6 GeographicFeature | 152 |
| 10.6.1 GeographicFeature_Item. | |
| 10.6 2 GeographicFeature_Item_Type | 153 |
| 10.6.3 GeographicFeature_Position | 154 |
| 10.6.4 GeographicFeature_Status | 155 |
| 10.6 5 GeographicFeature_Type | 156 |
| 10.7 Holding | 157 |
| 10.7.1 Holdings | |
| 10.7.2 Holding_Transfer | |
| 10.8 Location | 159 |
| 10.8.1 Absolute_Point | 159 |
| 10.8.2 Cartesian_Point | 160 |
| 10.8.3 Cone_Volume | 161 |
| 10.8.4 CorridorArea_Surface | 162 |
| 10.8.5 Ellipse_Surface | 163 |
| 10.8.6 FanArea_Surface | 164 |
| 10.8.7 Geographic_Point | 165 |
| 10.8.8 Geometric_Volume_Item | 166 |
| 10.8.9 LinePoint_Item | 167 |
| 10.8.10 Line_Item | 168 |
| 10.8.11 Location_Composite | 169 |
| 10.8.12 OrbitArea_Surface | 170 |
| 10.8.13 Point_Item | 171 |
| 10.8.14 Point_Reference | 172 |
| 10.8.15 PolyarcArea_Surface | |
| 10.9.16 Dalygan Arga, Curfaga | 174 |

| 10.8.17 Relative_Coordinate_System | 175 |
|--|-----------|
| 10.8.18 Relative_Point | 176 |
| 10.8.19 Sphere_Volume | 177 |
| 10.8.20 Surface_Item | 178 |
| 10.8.21 Surface_Volume | 179 |
| | |
| 10.8.22 TrackArea_Surface | 180 |
| 10.9 Materiel | 181 |
| 10.9.1 Consumable Materiel Type | 181 |
| 10.9.2 Equipment_Type | 183 |
| 10.9.3 Materiel_Item | 184 |
| 10.9.4 Materiel_Item_Type | 185 |
| 10.9.5 Materiel_Position | 186 |
| 10.9.6 Materiel_Status | 187 |
| 10.9.7 Materiel_Type | 188 |
| 10.9.8 Principal_Equipment_Type | 189 |
| 10.9.9 Vessel_Type | 190 |
| 10.10 MeteorologicalFeature | 191 |
| 10.10.1 MeteorologicalFeature_Item. | 191 |
| 10.10.2 MeteorologicalFeature_Position | 192 |
| 10.11 ObjectItem | 193 |
| 10.11.1 Object_Item_Address. | 193 |
| 10.11.2 Object Item Affiliation | 194 |
| 10.11.3 Object Item Assoc | 195 |
| 10.11.4 Object Item Assoc Status | |
| 10.11.5 Object Item Capability | |
| 10.11.6 Object Item Group Account | |
| 10.11.7 Object Item Group Account Detail | |
| 10.11.1 Object Item Oroup Heeden Deum | <u>1)</u> |

| 10.11.8 Object_Item_Hostility_Status | 200 |
|--|-----|
| 10.11.9 Object_Item_Reference_Assoc | 201 |
| 10.11.10 Object_Item_Type | 202 |
| 10.11.11 Object_Reference | 203 |
| 10.12 ObjectType | 204 |
| 10.12.1 Object_Item_Object_Type_Establishment. | 204 |
| 10.12.2 Object_Type | 205 |
| 10.12.3 Object_Type_Affiliation | 206 |
| 10.12.4 Object_Type_Capability_Norm | 207 |
| 10.12.5 Object_Type_Establishment | 208 |
| 10.12.6 Object_Type_Establishment_Detail | 209 |
| 10.12.7 Object_Type_Reference_Assoc | 210 |
| 10.13 Organisation | 211 |
| 10.13.1 Executive Military Organisation Type | 211 |
| 10.13.2 Government_Organisation_Type . | 212 |
| 10.13.3 Military_Organisation_Type | 213 |
| 10.13.4 Military_Post_Type | 214 |
| 10.13.5 Organisation_ActionTask_ROE. | 215 |
| 10.13.6 Organisation_Action_Assoc | 216 |
| 10.13.7 Organisation_Item | 217 |
| 10.13.8 Organisation_Item_Type | 218 |
| 10.13.9 Organisation_Materiel_Type_Assoc | 219 |
| 10.13.10 Organisation_Plan_Order_Assoc | 220 |
| 10.13.11 Organisation_Plan_Order_Assoc_Status | 221 |
| 10.13.12 Organisation_Position | 222 |
| 10.13.13 Organisation_Reference_Assoc | 223 |
| 10.13.14 Organisation_Status | 224 |
| 10.12.15 Organization Structure | 225 |

| | 10.13.16 Organisation_Structure_Detail | 226 |
|-----|---|-----|
| | 10.13.17 Organisation_Type | 227 |
| | 10.13.18 Task_Formation_Type | 228 |
| | 10.13.19 Unit_Type | 229 |
| 1(|).14 Person | 230 |
| | 10.14.1 Person_Identification_Document. | 230 |
| | 10.14.2 Person_Item | 231 |
| | 10.14.3 Person_Item_Type | 232 |
| | 10.14.4 Person_Language_Skill | 233 |
| | 10.14.5 Person_Position | 234 |
| | 10.14.6 Person_Status | 235 |
| | 10.14.7 Person_Type | 236 |
| 1(| 0.15 Plans & Orders | 237 |
| | 10.15.1 Order_Status | 237 |
| | 10.15.2 Plan_Order_Assoc | 238 |
| | 10.15.3 Plan_Order_Component | 239 |
| | 10.15.4 Plan_Order_Component_Content | 240 |
| | 10.15.5 Plan_Order_Component_Content_Reference | 241 |
| | 10.15.6 Plan_Order_Component_Header_Content | 242 |
| | 10.15.7 Plan_Order_Component_Structure | 243 |
| | 10.15.8 Plan_Order_Distribution | 244 |
| | 10.15.9 Plan_Order_Distribution_Acknowledgement | 245 |
| | 10.15.10 Plan_Order_Header_Content | 246 |
| | 10.15.11 Plan_Order_Item | 247 |
| | 10.15.12 Plan_Status | 248 |
| 1 (| 0.16 Report | 249 |
| | 10.16 1 Absolute_Reporting_Data | 249 |
| | 10.15.2 Polotice Poporting Data | 250 |

| 11 Exemplar Semantics | 251 |
|---|-----|
| 11.1 ControlFeature_SA | |
| 11.2 Facility_SA | 252 |
| 11.3 GeographicFeature_SA | |
| 11.4 Materiel_SA | 254 |
| 11.5 Organisation_SA | 255 |
| 11.6 Person_SA | 256 |
| Annex A: Modeling Profile Description. | 258 |
| Annex B: Wrapper Class Descriptions | 290 |
| Annex C: Transactionals and OCL | 478 |
| AnnexD: XML Schema Definitions | 769 |
| Annex E: Java Code, Platform Specific Model (PSM) | 770 |
| Annex F: XMI for the SOPES PIM in Section 10 | 771 |
| GLOSSARY | 773 |

Preface

About the Object Management Group

OMG

Founded in 1989, the Object Management Group, Inc. (OMG) is an open membership, not-for-profit computer industry standards consortium that produces and maintains computer industry specifications for interoperable, portable, and reusable enterprise applications in distributed, heterogeneous environments. Membership includes Information Technology vendors, end users, government agencies, and academia.

OMG member companies write, adopt, and maintain its specifications following a mature, open process. OMG's specifications implement the Model Driven Architecture® (MDA®), maximizing ROI through a full-lifecycle approach to enterprise integration that covers multiple operating systems, programming languages, middleware and networking infrastructures, and software development environments. OMG's specifications include: UML® (Unified Modeling LanguageTM); CORBA® (Common Object Request Broker Architecture); CWMTM (Common Warehouse Metamodel); and industry-specific standards for dozens of vertical markets.

More information on the OMG is available at http://www.omg.org/.

OMG Specifications

As noted, OMG specifications address middleware, modeling and vertical domain frameworks. A Specifications Catalog is available from the OMG website at:

http://www.omg.org/technology/documents/spec_catalog.htm

Specifications within the Catalog are organized by the following categories:

OMG Modeling Specifications

- UML
- MOF
- XMI
- CWM
- Profile specifications.

OMG Middleware Specifications

- CORBA/IIOP
- IDL/Language Mappings
- · Specialized CORBA specifications
- CORBA Component Model (CCM).

Platform Specific Model and Interface Specifications

- CORBAservices
- CORBAfacilities
- OMG Domain specifications
- OMG Embedded Intelligence specifications
- OMG Security specifications.

All of OMG's formal specifications may be downloaded without charge from our website. (Products implementing OMG specifications are available from individual suppliers.) Copies of specifications, available in PostScript and PDF format, may be obtained from the Specifications Catalog cited above or by contacting the Object Management Group, Inc. at:

OMG Headquarters 140 Kendrick Street Building A, Suite 300 Needham, MA 02494 USA

Tel: +1-781-444-0404 Fax: +1-781-444-0320

Email:

pubs@omg.org

Certain OMG specifications are also available as ISO standards. Please consult http://www.iso.org

Intended Audience

This specification will be of interest to stakeholders, developers and members of communities with shared requirements to coordinate, collaborate, execute combined, coalition or multi-agency operations, and in doing so, share information related to situational awareness and collaborative planning, and operational command and control. Their interest will be in the extensive vocabulary provided by the SOPES IEDM and the JC3IEDM's ability to integrate and store that information.

The primary audience for the specification is product developers for emergency and crisis management (ECM) systems, which include situational awareness, collaborative planning, and operational command and control. This is an acknowledgement that development capacity for many ECM organizations is extremely limited and they require commercial-off-the-shelf (COTS), including open-source solutions, in order to expand or enhance communications and interoperability. This is different from the traditional approach prevalent in many military communities that tend to focus on custom integration for their solutions; but this too is changing rapidly, and can benefit from open standards.

After the product developers, the next audience is the integrators. Within this community, the specification targets the analysts, engineers and developers responsible for delivering interoperable joint, coalition and multi-agency consultation, command and control (C3) systems and services; or for gateways between the military and other participating organizations and agencies. In these domains, integration around a single product or technology is not practical, as many of the periphery organizations have established investments that they are not willing to alter.

Typographical Conventions

The type styles shown below are used in this document to distinguish programming statements from ordinary English. However, these conventions are not used in tables or section headings where no distinction is necessary.

Times/Times New Roman - 10 pt.: Standard body text

Helvetica/Arial - 10 pt. Bold: OMG Interface Definition Language (OMG IDL) and syntax elements.

Calibri - 9 pt. Bold: Programming language elements.

Helvetica/Arial - 10 pt: Exceptions

Note – Terms that appear in *italics* are defined in the glossary. Italic text also represents the name of a document, specification, or other publication.

Issues

The reader is encouraged to report any technical or editing issues/problems with this specification to http://www.omg.org/technology/agreement.htm.

About this Specification Overview

This Shared Operational Picture Exchange Services (SOPES) Information Exchange Data Model specification is in response to OMG's request for a standard Data Model, Business Rules and Semantics for consultation, command, and control (C3) for crisis response operations. The SOPES IEDM is intended to enhance information sharing and operational effectiveness of collaboration, command and control systems operating in military and crisis response coalition and multiagency operations.

Relationship to MIP

At the issuance of this specification, there is no formal relationship between the C4I DTF and the MIP. The JC3IEDM was submitted to the DTF, after coordination with the MIP community, under a task funded by the United States (US) Department of Defence (DOD). It was accepted by the team as a normative element of this specification. The objective of the specification effort was a publicly accepted specification that yields multiple commercial off the shelf (COTS) ECM systems and applications integrating JC3IEDM semantics as part of their Application Program Interfaces (APIs).

Specification Focus

The SOPES IEDM specification formalizes a platform independent set of data patterns for the construction, parsing and processing of JC3IEDM semantics for situational awareness and collaborative planning. The data patterns apply directly to a set of transactions for the MIP Joint Consultation, Command and Control Information Exchange Data Model (JC3IEDM: version 3.1 c ratified December 2007). The specification provides this set of data patterns as building blocks for the exchange of information that is applicable to a wide range of operational communities, including:

- First Responders (e.g., Police, Fire Department and Emergency Medical Personnel);
- Government Agencies (Federal, Provincial/State, and Municipal);
- Non-Governmental Organizations (NGOs);
- Other Government Department (OGD);
- Private Volunteer Organizations (PVOs);
- · Para-military and security agencies; and
- Military (Joint, land, maritime, air, space and coalition).

These communities have comparable requirements for shared situational awareness, and collaborative planning. Their operations are increasingly crossing organizational, agency and national boundaries. The participating organizations are required to collaborate on asymmetric real-time operations such as: Crisis Response, Disaster Recovery, Humanitarian Aid, Sustainment and Support Operations, Public Health and Safety, Stability Operations and Homeland Security. The scope, complexity and frequency of these operations are presenting significant communication challenges. The SOPES specification provides a core set of information patterns that have the potential to bridge evolving community semantics and ontologies.

Why the JC3IEDM

Over a near twenty year history, the Multilateral Interoperability Programme (now 27 nations) has evolved the JC3IEDM from army centric data replication capability, under the Army Tactical Command and Control System Study (ATCCIS), to a generalized set of information semantics that has the potential to support a wide range of operational domains in the areas of emergency and crisis management (ECM). The JC3IEDM provides a rich set vocabulary for consultation, command and control that establishes a foundation upon which cross-domain information sharing can be evolved. It is this rich set of semantics that the OMG seeks to leverage as part of its SOPES initiative. The OMG is taking the JC3IEDM back to its origin, that of a Generic Hub (GH) for operational and tactical situational awareness and collaborative planning across heterogeneous organizations and agencies. The history of JC3IEDM is provided on the MIP web-site (http://www.mip-site.com).

JC3IEDM does not present a 100% solution to the information sharing needs of the ECM community, but it does provide a substantial underpinning to the integration of data comprising a core set of semantics for the ECM community. The JC3IEDM continues to evolve as it moves into MIP Block 4 Design, and the SOPES IEDM will continue to be uplifted to reflect increased capabilities for the underlying model.

Informal discussions with the MIP member nations exposed a natural desire to share MIP technology and lessons-learned from its rich history of accomplishment. It is felt that the JC3IEDM could enable and support the requirements of a broader community such as the emergency and crisis management. Even if not internalized by ECM systems, the JC3IEDM provides a standard multinational command and control (C2) interface specification that the ECM Community may see during ECM operations with military partners In return, MIP enabled organizations could interoperate with a

broader community without major changes to its internal processes and structures. The OMG C4I DTF represents an opportunity for the MIP and ECM communities to leverage each others' activities in a neutral forum.

For broad-based interoperability to evolve in the near and medium term, it is crucial that communities leverage practices, products and technologies that have proven to be effective and have community acceptance. The JC3IEDM represents one of these specifications.

ECM Community Semantics

Based on the large number of community efforts to develop semantic exchange models, the scope and urgency of the need is clear. The OMG realizes that message semantics are the purview of the individual communities. However, the OMG does see a role in the specification of the more technical aspects of information sharing and those areas not being actively addressed by the community. This model of collaboration is working well with the healthcare community, in specific with HL7.

These ECM community efforts have demonstrated some interoperability; but these efforts are not realizing the expectations of the communities and stakeholders. Issues such as information assurance, information protection, security and privacy are hindering progress in many areas. It is these areas of information interoperability that the OMG is seeking to address.

The foundation of information interoperability is the capacity of each partner to: interpret, process, store and report received information; and to assure that the correct meaning is inferred and maintained by its information systems. The producer of the information must understand how to assemble, structure and format the information (e.g., the message) in a manner that effectively conveys meaning and enables automated processing; while protecting sensitive, private and classified information. There needs to be the capability to specify the policies and rules for constructing and marshaling the datasets comprising an exchange message (in this document referred to as a "semantic"). This specification describes a generic UML representation for expressing these policies (Annex A).

SOPES IEDM

The SOPES IEDM specifies a set of data patterns describing the policies for constructing and processing the data comprising a community semantic - in terms of a common set of JC3IEDM transactions. The SOPES IEDM builds on the ATCCIS and MIP efforts to address the limitations of traditional formatted messaging approaches that did not support data integrations and the growing needs of decision makers for quality information in a form that could be process by information and decision support systems. These formatted messages included:

- ADatP-3 Allied Data Publication No 3 Message Text Formatting System;
- OTHGold Over-The-Horizon-Gold message format to the common operational picture (COP);
- USMTF Uniform Services Message Text Format;
- VMF Variable Message Format;
- · CMF Common Message Format; and
- Others.

The principle challenges associated with properly using these formatted messages lay in: 1) inconsistent implementation of rules for preparing the data to be exchanged; 2) inconsistent implementation of rules for processing the data when it is received, and 3) widely varying community message styles. Consistent implementation of message exchange and processing rules may have as much to do with conveyance of meaning as the semantics and structure and syntax of the

messages.

To address these challenges in the early 1990s the ATCCIS and then MIP efforts undertook the development of a data exchange mechanism (DEM); initially called the ATTCIS Replication Mechanism (ARM). The mechanism controlled the data replication process between JC3IEDM enabled systems or nodes (similar to other data replication architectures, e.g., "COP Sync" used in the US Global Command and Control System). It is through the Data Exchange Mechanism (DEM) specification that the MIP community governs the semantics of information exchange. Multiple information exchange options now exist that did not exist when the ARM and DEM were first conceived. Today, there are many who are interested in exploiting the semantics of the JC3IEDM in service oriented architecture (SOA), web services, web portals and/or Data-Distribution Service for Real-time Systems (DDS) implementations. For communities to use JC3IEDM, with modern platform specific dissemination technologies, requires representation of the DEM information exchange business rules in a platform independent manner. This specification provides a platform independent representation of the JC3IEDM and its information exchange business rules.

Reusable Information Patterns

The SOPES IEDM differs from the JC3IEDM because it focuses on the use and exchange of information rather than the storage schema. It provides a generic set of reusable information patterns that support both situational awareness and collaborative planning for a broad cross section of the ECM community. The set of 180+ patterns are divided into sixteen packages, including:

- Actions:
- · Capabilities;
- Context;
- · Control Features;
- · Facilities;
- Geographical Features;
- Holdings;
- · Locations;
- Materiel;
- · Meteorological Features;
- Object Item;
- Object Type;
- · Organization;
- Personnel;
- · Plans and Orders; and
- Reporting.

The patterns are derived from the JC3IEDM and allow individual communities to select and use a subset of patterns to address their specific operational needs. The pattern based approach also simplifies their applications by focusing on only those parts of a rich semantic model that provides value to them. The patterns allow communities to implement object based solutions independent of the relational nature of the JC3IEDM, while maintaining the inherent semantics of that model.

Benefit to MIP

The MIP community is expected to benefit from the generalization, abstraction and formalization of JC3IEDM semantics as part of an open commercial specification through:

- The use of the JC3IEDM semantics within the information systems organizations engaged in targeted operational areas (e.g., OGDs, NGOs, and PV);
- The use of the JC3IEDM in the national domains during homeland security, public safety and aid-to-civil-power operations;
- The expression of a reusable set of information patterns (building blocks) aligned to most architectural frameworks (e.g., Public Safety Architectural Framework and Zachman);
- The alignment to model drive architecture (MDA) practices;
- The development of multiple cost-effective commercial off the shelf (COTS) implementations available to military and non-military agencies; and
- The alignment with evolving information distribution technologies such web services, SOA and DDS.

The current MIP implementation relies on continual community interpretation of the shared physical schema to design and develop the information exchange patterns for the construction of messages and to the consistent marshalling of messages to a JC3IEDM instance. This MIP approach has demonstrated a sophisticated information sharing capability, but also shows several procedural limitations, including:

- The need for high levels of collaboration and testing between community participants.
- The impracticality of growing the MIP community to included a large number of OGDs, NGOs, PVOs, First Responder, etc. organizations;
- The tight alignment of the JC3IEDM with MIP's Data Exchange Mechanism (DEM) as the only supported mechanism
 that integrates the business rules challenges the JC3IEDM's integration into national information sharing infrastructures;
 and
- The high life-cycle costs and complexity make it prohibitive for smaller organizations and agencies.

The SOPES, Information Exchange Framework (IEF) and Emergency, Crisis and Major Event Management (ECMEM) initiatives can provide assistance to a broader community. Open commercial specifications, such as SOPES, will provide insight into domain independent approaches and provide the potential for implementation of open-source, shareware and COTS implementations, thereby facilitating the adoption of JC3IEDM semantics and reducing dependencies of the approach on the DEM. This will facilitate the use of JC3IEDM semantics in the broader community, and further mitigate the procedural limitations inherent in current MIP approaches.

Benefit to other Communities

The MIP community has similar legislative and regulatory requirements to share information as do the ECM organizations targeted by the SOPES initiative. Over two decades of design, implementation, testing and demonstration the JC3IEDM has evolved a rich vocabulary covering a broad spectrum of situation awareness and collaborative planning domains. This testing and demonstration program has proven the capacity of open standards and information modeling to address a wide range of operations requirements - many reaching far beyond the military requirement. This proven track record and acceptance of such a large community are achievements that most interoperability initiatives cannot claim. The JC3IEDM semantics represent a foundation upon which information sharing solutions can be evolved.

The twenty-seven (27) nations, forming the MIP community, have expended significant operational, management and development resources to the development of the JC3IEDM. This level of expenditure is far beyond the capacity of most organizations being targeted by this specification. The knowledge and lessons learned by the MIP community are available to be exploited by the broader ECM community. Through this specification the OMG is offering a vehicle to exploit this significant knowledge base.

The reality of the new millennium is that, increasingly, military and non-military organizations are jointly involved in operations such as peacekeeping, humanitarian aid, reconstruction operations, security, public safety and aid-to-civil power operations. Stakeholders in these operations are seeking interoperable information systems as a resource multiplier in an environment of scarce resources. Domain specific specifications will not address this broad requirement; nor address the current requirement to integrate all partner communities into one proprietary solution.

Way forward

The OMG C4I DTF seeks to expand its work with other taskforce and standards bodies to align a set of open standards and publicly accepted specifications that yield multiple commercial and open-source implementations. The platform independent model (PIM), presented in UML, expresses the transactional semantics of the underlying JC3IEDM schema in a manner that promotes the development of multiple platform specific model (PSM) transformations useful for implementers including Java, C++, and the consistent expression of policy/rules in a variety of formal languages (e.g., SWRL), XSD/XML, and Web Ontology Language (OWL). Using the construction and processing patterns expressed in the UML model, the communities can develop semantics and implementations tailored to their operational needs; assured that exchanged information meets the core semantics of a common data model (JC3IEDM).

Through subsequent revisions the SOPES IEDM will continue to leverage the MIP effort and advance interoperability both within and among heterogeneous operational domains.

The C4I DTF is currently working on Middleware and Related Service (MARS) Platform Taskforce (PTF) under the Information Exchange Framework (IEF) working group (WG) to develop specifications for other interoperability requirements. The IEF WG is seeking to align or develop a set of specifications for cross-domain secure policy based information exchange (/sharing) environments. Additional information can be found at the MARS WIKI: http://www.omgwiki.org/mars/doku.php?id=ief.

1 Scope

Following 9/11, the Object Management Group's (OMG) Consultation, Command, Control, Communications, and Intelligence (C4I) Domain Taskforce (DTF) initiated the Shared Operational Picture Exchange Services (SOPES), to publish a series of publicly accepted specifications that would enable emergency and crisis management (ECM) organizations to develop or acquire interoperability solutions. During the early stages of this undertaking, it became apparent that there was a much broader community that could realize benefit from the SOPES specifications; these communities included the Non-Governmental Organizations (NGOs), Private Volunteer Organizations (PVOs), and Other Government Departments (OGDs) and the military.

Through the SOPES effort, the DTF seeks to advance and promote specifications that will provide affordable information interoperability solutions. These solutions would be integrated into commercially available products and not require the current amounts of custom development and integration prevalent in the military systems, and in interoperability solutions generally. The taskforce also realized that SOPES mirrors the efforts of several other community consortia, as well as several other OMG domain and platform taskforces. The SOPES initiative intends to, where applicable, adopt and integrate community accepted specifications and standards.

One such standards effort is the Multinational Interoperability Programme (MIP), which for more than 20 years has been developing, testing and demonstrating interoperability solutions within in a community that now numbers 27 nations. Its efforts have pioneered significant advancements in the exchange and integration of situation and planning information. The DTF sought to exploit the MIP capability to integrate information from multiple national systems into a shared operating picture through the development and adoption of the Joint Consultation, Command and Control Information Exchange Data Model (JC3IEDM).

Having reviewed the MIP community accepted specifications; the authors came to appreciate that the open, multinational, standardized command and control semantics of the JC3IEDM could form a normative specification for operational situational awareness reporting as well as response and collaborative planning suitable for a broad range of crisis, emergency and major event management communities. It could integrate and store information from a wide range of sources and enable the implementation of a shared operating picture. Using the JC3IEDM as a foundation, the team undertook the development of a transactional model to standardize the business rules (interface) for the use of the JC3IEDM and provide a set of information building blocks (architectural components) upon which ECM communities could align their messaging semantics. The MIP community was engaged and has been supportive of the SOPES process, objectives, standards definition, and leveraging of the JC3IEDM.

The Shared Operational Picture Exchange Services (SOPES) initiative reflects an increasing community focus on delivery of flexible and adaptive information sharing capabilities to address a wide range of asymmetric real-world situations and events. Communities are seeking advanced, effects-based operations, network enabled capability, and network-centric operations. This is forcing organizations to investigate advancements in information systems that assure timely, quality, accurate information to decision makers, while effectively protecting sensitive or classified information from malicious or inadvertent release. Delivered communities of Interest (COI) systems need to provide seamless integration with multiagency operational networks; provide integrated strategic, operational and tactical pictures that capture knowledge and enhance situational awareness (SA); and support collaborative planning and decision-making. Although much of this capability will be transparent to the end-user, it will contribute significantly to the effective allocation and use of scarce resources before, during and after ECM operations.

The objective combined SOPES + IEF capability will be the specification an architecture-driven, policy-enforced Information environment that enables shared situational awareness and empowering decision support through an

interoperable operating environment. The resulting specifications will enable ECM alerting, response, consultation, collaboration, command, control and communications capability which are expected to evolve over time and adapt to community information and knowledge sharing needs. The specifications will enable individual communities and/or organizations to tailor solutions to their own legislated mandate, policies and practices.

2 Conformance Criteria

2.1 Required Compliance

A SOPES IEDM-compliant service is required to implement information transactional semantics as expressed in the XML Schema Definitions (XSD) provided for in Annex E - for the following packages:

- Type 1- OO XSD: is an Object Oriented XSD which allows for the selective use of the watchpoint transactionals; and
- Type 2- Minimal XSD which requires the integration of the business logic specified in the transactional models into the end-node logic and the processing of leaf-node XMI documents.

Compliant environments will demonstrate the capacity: to aggregate data into SOPES IEDM compliant transactions (as specified in either TYPE 1 or Type 2 XSDs); and on receipt of a transactional data set marshal the data into the data store in accordance the SOPES specified Rules.

2.2 Optional Compliance Points

A SOPES IEDM-compliant implementation that supports processing of MIP specifies Protocol data units (PDU) and the test cases provided for the MIP Test Reference System (MTRS) at https://trac.fkie.fgan.de/MTRS. Compliant environment must demonstrate an equivalent capability as that illustrated in section 1.19.2.

MIP PDU Grammar can be found in MTIDP-AnnexA-MIP_DEM_Specification-DNK-SEAWG-3.8.pdf.

3 Normative References

The following MIP documents are foundational to the SOPES IEDM; the following are the normative MIP documents:

- Multilateral Interoperability Programme's Joint Consultation, Command and Control Information Exchange Data Model (JC3IEDM) V3. 1 c. (Note: at the time of submission MIP JC3IEDM version 3.1 e is being published and renumbered as version 3.0.2 (reflecting a new MIP numbering scheme). The differences between version 3.1 c and 3.1 e are considered minor in the context of the SOPES IEDM specification. Looking forward, the MIP is currently assessing a transition to a UML PIM as its normative reference. Future revisions of the SOPES specification will adopt the latest version of JC3IEDM and will transition to a MIP provided PIM when officially published.
- Multilateral Interoperability Programme's Joint Consultation, MIP Information Resource Dictionary (MIRD).

3. 1 MIP JC3IEDM References

The following references, which can be found at http://www.mip-site.org/, form the document set for the JC3IEDM version - "UK-DMWG-Edition_3 .1 c":

- JC3IEDM-Overview
- JC3IEDM-Main J
- C3IEDM-Annex A-Glossary
- JC3IEDM-Annex B-Entities
- JC3IEDM-Annex C-Attributes
- JC3IEDM-Annex D-Relationships
- JC3IEDM-Annex E-Domain values
- JC3IEDM-Annex F-Other domains
- JC3IEDM-Annex G1-BRs-Text-UK
- JC3IEDM-Annex G2-BRs-Coded
- JC3IEDM-Annex H-Class words
- JC3IEDM-Annex I-IDef1X-UK
- JC3IEDM-Annex J-References
- JC3IEDM-Annex K-Logical view
- JC3IEDM-Annex L-Physical view
- JC3IEDM-Annex O-XML
- JC3IEDM-Annex P-SQL Script
- JC3IEDM-Metamodel-Specification
- JC3IEDM-MIRD.mdb

The following references are developmental JC3IEDM artifacts derived from the "UK-DMWG-Edition 3.1 c" version:

• PIM - Developed by Institute for Defense Analyses, Enterprise Architect

• Army PSM SDK - Developed by Institute for Defense Analyses, Enterprise Architect

The normative reference for the JC3IEDM is the MIRD (JC3IEDM-MIRD.mdb) which captures the complete specification and business rules for the JC3IEDM in metadata form. International Standards and Specifications

Elements of the following international standards are integral to this specification:

- ISO/IEC 19501:2005, Information Technology Version 1.4.2- Open Distributed Processing Unified Modeling Language (UML).
- ISO/IEC 19502:2005, Information technology standard Meta Object Facility (MOF), meta-modeling and metadata repository.
- ISO/IEC 19503:2005, Information Technology -- XML Metadata Interchange (XMI), a metadata interchange standard.

3.2 Reference Materials

The following materials are referenced by this specification:

· Not applicable

3.3 Additional Material

The Enterprise Architecture Project (EAP) file used to generate the model presented in this specification is also provided on the OMG Web site: 2009021 3 SOPES IEDM Revision 0-96.EAP.

Information on the MIP Test Reference System can be found at: https://trac.fkie.fgan.de/MTRS.

Additional information on MIP and JC3IEDM development can be found at https://trac.fkie.fgan.de/JC3XML and h

4 Additional Information

4.1 Submitters

The following OMG member submitted this specification:

• Advanced Systems Management Group Ltd. (ASMG), Canada

This specification was developed under an open Information Assurance (I Assure) Defense Information Systems Agency (DISA) contract vehicle. Sponsorship was provided by the United States Department of Defense's (DOD) Advanced Systems and Concept (AS&C) and Networks and Information Integration (NII) offices. Technical oversight was provided by the Naval Undersea Warfare Center, Newport.

4.2 Supporters

The following companies support this specification:

- Office of the Secretary of Defense (OSD) DDR&E AS&C;
- Office of the Secretary of Defense (OSD) Network and Information Integration (NII) [ICCTS]
- US Joint Forces Command USJFCOM;
- NATO Consultation Command and Control Agency (NC3A);
- US Army, CIO G3/5/7 and 6;
- Institutes for Defense Analyses (IDA);
- Naval Undersea Warfare Center, Division Newport (NUWC); and
- Canadian Department of National Defence Information Management Group (IM Group), Enterprise Information Security Environment.

The Multilateral Interoperability Programme (MIP) recognizes the United States efforts, through this specification, to broaden awareness and adoption of the JC3IEDM by industry and interfacing agencies and organizations.

4.3 Acknowledgements

The following individuals or organizations provided their expertise to parts of this specification and/or have assisted the SOPES IEDM team in the development of the specification:

- Advanced Systems Management Group Ltd.
- Naval Undersea Warfare Center (NUWC);
- Institute for Defense Analyses (IDA);
- Department of National Defence (DND), Enterprise Information Security Environment Project;

- Multilateral Interoperability Programme (MIP); and
- Computer Science Department of Carleton University (Ottawa).

4.4 Relation to other Specifications, Standards, and Initiatives

SOPES authors were directed to, wherever possible, adopt and integrate existing publicly accepted specifications and standards. Specific to this specification, the author of the SOPES Information Exchange Data Model (IEDM) has adopted the MIP JC3IEDM Version 3.1 c as its normative information environment. (Note: at this time MIP JC3IEDM version 3.1 e is in the process of being published as version 3.0.2 (reflecting a new MIP numbering scheme and minor changes with respect to version 3.1 c). Future revisions of the SOPES specification will adopt the latest version of JC3IEDM.

In addition the specification incorporates elements of the following specifications and standards:

- UML Class diagrams are used to model the Semantic patterns for the JC3IEDM logical and physical schemas. A description of the usage of UML is provided in Annex 2.
 - OCL is used to express model navigation constraints and construction plans for the specified data patterns.
 - XML Schema Definition (XSD) is used as a platform specific implementation of the data patterns.
 - JAVA is used as a platform specific implementation of the programming patterns derived from the UML.
 - UML Profile for DODAF and MODAF (UPDM) is used to provide an architectural basis for the SOPES IEDM modeling paradigm.
 - **JC3IEDM** is the normative specification for the information and data patterns described by this specification.

5 SOPES

The Shared Operational Picture Exchange Services (SOPES) is an initiative of government, academia, and industry, through the Object Management Group (OMG) Consultation, Command, Control, Communications and Intelligence (C4I) Domain Taskforce (DTF) to define a framework for a set of open standards that specify a secure and trusted policy-based information exchange services to enable information interoperability in the emergency and crisis management (ECM) domain. The SOPES objectives include:

- Improve shared situational awareness and collaborative planning capability in coalition and multi-agency operations;
- Increase interoperability within and between organizations, systems and applications;
- Facilitate the implementation and deployment of capability to meet the emerging requirements of stakeholders and users;
- Enable the exploitation of community information assets;
- Improve the quality of information sharing, focusing on the following characteristics:
 - Accuracy: semantics to accurately convey the perceived situation.
 - Relevance: information tailored to specific requirements of the mission, role, task or situation at hand.
 - Timeliness: information flow required to support key processes, including decision making.
 - Usability: information presented in a common, easily understood format.
 - Completeness: information that provides all necessary (or available) information needed to make decisions.
 - Brevity: information tailored to the level-of-detail required to make decisions and reduces data overload.
 - Trustworthiness: information quality and content can be trusted by stakeholders, decision makers and users.
- Control the spiraling life-cycle costs of information systems and technology;
- Improve the management of private, confidential and sensitive information; and
- Increase flexibility, agility and adaptability in deployed information systems.

5.1 Benefits of the SOPES IEDM

As an open specification the SOPES IEDM provides several benefits, including:

The ability to leverage the knowledge, skills and experience of both the OMG C4I DTF and the MIP community in the areas of command and control and information interoperability.

- An increased ability to control overall life-cycle cost through industry demonstrated benefits of open standards, including:
 - Increased Interoperability;
 - Vendor neutrality;
 - Efficient use of existing resources;

- Greater use of automation;
- Greater use of model driven architectures;
- Greater flexibility and agility;
- Greater number of COTS options, provide more opportunities to optimize;
- Lower and more manageable risk;
- Increased robustness and durability;
- Improved system and application quality; and
- Increase available resources and skills.
- Implementation of multiple commercial off the shelf solutions that provide community participants with options and a
 means to control life-cycle costs.
- Implementation of open-source solutions.
- Improved ECM community interoperability.

5.2 SOPES IEDM Scope

The SOPES initiative will deliver a set of open specifications that deliver policy based **Semantic Interoperability** between heterogeneous information systems. The capability will enable two of more community systems to exchange information between systems and have the meaning of that information preserved. The information will be automatically parsed, interpreted, stored and reported by the receiving system in a manner that produces a desired result, as specified by the community of interest.

Over the last decade the community has started to appreciate the value of formal languages for expressing concepts that enable coordination, collaboration, command and control. This SOPES IEDM proposal has as an objective to formalize a set of reusable information patterns, based on the JC3IEDM, which can be used as building blocks for community information exchanges / messages (referred to as "semantics"). These patterns capture a formal set of policies (business rules) governing the production and interpretation of semantically complete JC3IEDM messages. The patterns are agnostic to the exchange protocol and can be equally applied to XML, Protocol Data Units, or other exchange syntax or protocol. They simply specify which information (/data) elements are included in a semantically complete information exchange; as specified by the community.

Figure 5.1 shows how SOPES IEDM provides reusable information templates (referred to as transactionals and wrappers) that can be aggregated into community specified semantics, which represent "information objects," "business objects," "message payloads," or "documents." Each community application/system may employ a transformation to map the COI message payloads to and from the local application data representation. Exemplars for semantics can be found in Chapter 11

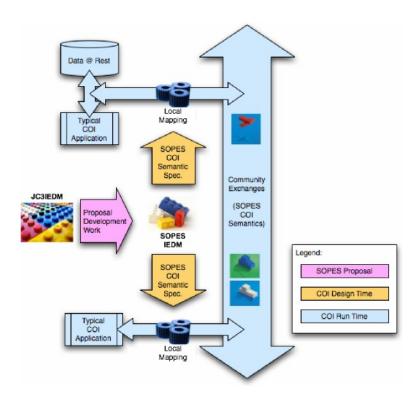


Figure 5.1 - Community Exchange Using SOPES IEDM Semantics

The transactional patterns expressed in the 16 subject areas outlined in Chapter 10 permit communities to adopt meaningful subsets of the data model, rather than the model as a whole. This has been a started desire of many communities seeking to adopt the JC3IEDM, which provides a rich C3 vocabulary and exchange capability.

5.3 JC3IEDM Introduction

The Joint Consultation, Command and Control Information Exchange data Model is a normative part of this specification. It provides the persistent data structure and vocabulary underpinning the transactional patterns expressed in Chapter 10.

5.3.1 The Challenge

The diverse information needed to maintain situational awareness and mount an effective response to a natural or manmade disaster has typically resulted in the creation of numerous peer-to-peer system or service interfaces. Such an adhoc
set of capabilities is typically expensive to build and maintain and places a significant burden on new partners and
established partners alike. Importantly, effective and efficient integration of automated processing of heterogeneous data
sources has not been achieved at any sustainable level; causing the communities to rely instead on manual collection,
analysis and coordination. Operation centers suffer from an abundance of data which is difficult to manage, access, use and
share; resulting in **DATA OVERLOAD**. Data is often redundant, inconsistent, inaccurate and latent – making it virtually
inaccessible to the decision makers. Data-warehousing, data-fusion and decision support applications provide excellent
approaches for transforming data into useful and reliable information for decision makers and to achieve situational
intelligence. Unfortunately, the proliferation of situational awareness, command and control (C2), planning and decision
support applications has resulted in almost as many information representations and treatments of situational and planning
information as there are applications.

This challenge has been at the heart of a wide range of technical efforts over the past few years; including the increasing focus on communities of interest (CoI). Typically, the first step in the journey involves the development of a common or shared data schema (e.g., a community XML schema). These efforts seek to provide a structure for transforming information to a single interface definition for a community, and thereby control the proliferation of peer-to-peer message schema definitions and their associated resource costs. Individual systems (/applications) need only supply a single (bi-directional) interface to the community; resulting in a dramatic decrease in the number of interfaces to be developed and maintained.

In spite of their initial success, these solutions have often proven to be rigid and brittle; moving, but not eliminating the stovepipes. The communities of interest require constant interaction at the business and technical levels to address even the smallest change in information requirements or business rules. Without this interaction, applications tend towards a differing application of business rules against a data model, deprecating the interoperability the underlying model was indented to deliver. Additionally, the approaches often require steep learning curves on the part of new entrants to the community in environments that typically have a scarcity of subject matter experts.

5.3.2 JC3IEDM

The Army Tactical Command and Control System (ATCCIS, 1991-2001) and the Multilateral Interoperability Programme (MIP, 1998 - present) have steadily worked to develop operational and technical consensus on protocols and semantics for coalition collaboration, coordination, command and control. The semantics are captured today in the Joint Consultation, Command and Control Information Exchange Data Model (JC3IEDM), a single normalized logical data model supported by many heterogeneous information systems fielded by coalition and industry partners. As the adoption of the JC3IEDM specification expands to a broader community comprising more than 27 NATO, Partners for Peace and aligned nations, approaches are being sought to facilitate the integration of the JC3IEDM into a greater cross-section of these command systems. JC3IEDM provides an information exchange standard enabling coalition military and other partners are to work effectively with each other during emergency/crisis response and humanitarian operations.

5.3.3 Army Tactical Command and Control Information System

NATO operations require deployed forces to form part of combined and joint coalition formations. Earlier operations focused on general military (war) requirements. Increasingly NATO is being employed in large scales crisis response and humanitarian operations. These operations require all participating national units to operate in cooperation with each other, other government departments (OGDs), non-government organizations (NGOs), private venture organizations (PVOs), emergency medical personnel (EMP) and first responders. To operate effectively commanders and coordinators require a common view of the operational area that is both timely and accurate. Supporting C3 systems need to pass information within and across national, organizational and language boundaries. Moreover, C3 information must be provided to the strategic levels of command including national organizations. Additionally, NATO forces must interact with non-NATO nations, non-governmental bodies, and international and national aid organizations. The focus of this interoperability effort was inter-unit, inter-agency and international sharing of:

- Situational awareness;
- · Orders, plans, and intentions; and
- Capabilities and status of friendly and hostile forces.

The NATO Military Committee issued a statement of the military requirement (MC245) in 1976 for 'interoperability between automated data systems.' This visionary statement remains valid today. MC245 led to the Supreme Headquarters Allied Powers Europe (SHAPE) initiated the Army Tactical Command and Control Information System

ATCCIS (ATCCIS) programme (circa 1980). The ATCCIS objective was (and still remains) a demonstrated level of C2 system interoperability based technical standards agreed by Nations and prescribed by NATO. The programme set out to identify the minimum set of specifications, when integrated into a C2 system that would deliver interoperability between heterogeneous national C2 systems during coalition operations. In October 2001, the ATCCIS and MIP nations decided to merge in order to prevent divergence, to save resources, and to foster interoperability in a broader arena.

5.3.4 Multilateral Interoperability Programme

A parallel programme, the Multilateral Interoperability Programme (MIP), was established by the Project Managers of the Army Command and Control Information Systems (C2IS) of Canada, France, Germany, Italy, the United Kingdom and the United States of America in April 1998 in Calgary, Canada, to replace and enhance two previous programmes: BIP (Battlefield Interoperability Programme) and QIP (Quadrilateral Interoperability Programme).

Follow-on the merger of the MIP and ATCCIS in 2002, MIP continued the evolution of the LC2IEDM. The focus of this evolution was an expansion of its core capability to maritime, air and joint operations. This is being followed by the integration of collaborative planning elements of joint and coalition operations. It is the latest rendition of this effort, the JC3IEDM V3 .1 c (STANAG 5525) which forms the foundation of this specification.

Additional information on the ATCCIS and MIP programmes can be found at the MIP web site: www.mip-site.org.

5.3.5 The Remaining Challenges

After repeated demonstrations of data interoperability MIP systems are only just beginning deployment. Many of the national implementations are proving to be rigid and brittle, as is the business process for the development and extension of the underlying business rules. The business rules are frequently encoded in proprietary command and control (C2) applications. These rules have been developed and agreed to by the core MIP implementers and require constant interaction at the business and technical levels to address even the smallest change. Additionally, the approach has demonstrated a steep learning curve for new entrants to the community (community of interest) and a scarcity of subject matter experts. The MIP has recognized that it must re-factor its processes, products and deployed capability concepts without losing the stable and foundational data standardization work it has done. This refactoring is intended to generalize the MIP solution such that the exchange mechanism and the semantics are decoupled. The MIP desires to make it easier for partners to implement alternative architecture to meet national (organizational) needs. The MIP has also recognized the need to adopt open architectural framework standards and approaches to system of system engineering, development and testing. These changes are expected to help address the challenges that are hindering the exploitation of the JC3IEDM and the desire of the community to expand its use. Accordingly, there is a strategic collaboration implicit in the OMG leveraging the MIP COI work and the MIP leveraging the OMG emerging open standards for information sharing and management. The SOPES specification supports:

- **New Adopters**: Establishing process and technical elements, to assure that new adopters are successful in the integration of the JC3IEDM into new and legacy C2 environments.
- Communities of Interest (CoI): Providing the elements needed to position the JC3IEDM at the foundation of community of interest semantics development in the C3 domain.
- **Information Assurance**: Providing the ability to extend the JC3IEDM to address underlying information security challenges faced by the C3 Community.
- **Expansion of the Community**: Enabling the use of the JC3IEDM by organizations other than the military(e.g., OGDs, NGOs, PVOs, and First Responders) and using the JC3IEDM to form a bridge between military organizations and the OGDs,

NGOs, PVOs, and First Responders.

• **Expansion of use to ECM Operations**: Enable the use of the JC3IEDM in a wide range operations including: crisis response operations, sustainment operations, humanitarian aid and reconstruction.

The challenge now entails the integration of military, government and civilian information into a shared operational picture while assuring the proper use and protection of that information. The balancing of national, organizational and agency needs for information to most effectively fulfill their individual roles. will require the integration of information from an expanding number of community ontologies and semantics. The SOPES IEDM is seeking to establish an architecture based approach to accomplishing this integration in the domains of situational awareness and planning. It is hoped that the SOPES IEDM will also establish a foundation for greater levels of semantic interoperability in the future.

5.4 Ontology

Within the context of data, information and knowledge management, **ontology** is defined as an information model describing a set of concepts within a domain of interest and the relationships between those concepts. This specification describes a set of information exchange concepts for ECM situational awareness, coordinated response and collaborative planning. The IEDM describes a set of data and/or information patterns based on JC3IEDM-compliant data store transactions and information elements (i.e., data entities).

The Information patterns (Chapter 10 and 11) describe:

- Individual information elements.
- Classes: sets, collections, or types of objects.
- Attributes: properties, features, characteristics, or parameters.
- Relations: ways that objects can be related to one another, for data storage and in the construction of semantics (meaningful data object: this specification).
- Events (watch points): changes to the data environment (e.g., attributes or relations) that trigger an exchange of information.

The specification describes set of policies for constructing and interpreting information exchanges using reusable architectural components (information building blocks) aligned directly to commonly used architecture frameworks.

5.5 Coverage of the JC3IEDM

As stated, the specification describes a set of information patterns. The patterns enclose all information elements (tables) comprising the JC3IEDM; providing 100% coverage of the version 3.1 c tables. This does not infer that the specification describes all possible information patterns available from the JC3IEDM. The specification does provide a core set of transactional patterns, upon which, CoIs can quickly establish information sharing capability. It also stipulates that the specification is extensible: existing patterns can be extended or combined to create patterns or specific to a CoI's requirements.

5.6 Platform Specific Models

5.6.1 MIP Transactional Middleware and Community Semantics

The current MIP Common Interface (MCI) specification describes both the information exchange protocol and explicit nation-to-nation data replication data units. MIP partner nations implement system-specific architectures with unique internal services and build a national MCI point-of-presence for exchanges with other nations. MIP has defined some relatively coarse exchange and update message semantics, specifically Operational Information Groups (OIG) (e.g., Blue Situation, Red Situation). MIP has not defined a common internal middleware specification for system developers. This has made JC3IEDM education, adoption, implementation and testing more difficult in general and especially so for organizations, agencies and projects not directly engaged with the MIP CoI technical community or directly involved in its internal testing program. Too often when communities are exposed to the JC3IEDM the large IDEF1X data model diagram falsely creates the impression that the JC3IEDM is monolithic. MIP has an extensive documentation which is full of operational examples that use only parts of the JC3IEDM, but they do not expose per se the logical semantic building blocks that would support message formulation or interpretation.

The MIP has recognized the need to correct the "monolithic" JC3IEDM assumption that potential users, program managers and implementers often initially express. A number of MIP efforts are underway to provide a broader and more modular set of useful technical artifacts supporting education, reference, and implementation purposes. They include recent efforts to incorporate model driven architecture concepts and methods and a UML PIM representation of the JC3IEDM. Additionally, various generated platform specific implementations, e.g., XML Schema and OWL/RDF, have been developed. A Software Development Kit (SDK) leveraging some of these products is being used to demonstrate JC3 SOA capabilities. The exemplar semantics presented in Section 8 are aligned with these efforts. In this context, SOPES provides a modular design pattern, a useful model, exposing how to compose the information sharing semantics of a shared operational picture exchange service.

The SOPES IEDM delivers a UML model describing the JC3IEDM-based semantic construction plans and a set of Java objects (PSM) (Annex E) that can persist, marshal and un-marshal XML instance documents that validate against a SOPES XSD (PSM) (Annex D) or the standard MIP Protocol Data Units (PDUs). These PSMs can be used to deliver a JC3IEDM compliant Web Service.

5.6.2 Web Services

A **Web service** is defined by the World Wide Web Consortium (W3C) as "a software system designed to support interoperable machine-to-machine interaction over a network." Web services are frequently just Web APIs that can be accessed over a network, such as the Internet, and executed on a remote system hosting the requested services.

The W3C Web service definition encompasses many different systems, but in common usage the term refers to clients and servers that communicate using XML messages. Common in both the field and the terminology is the assumption that there is also a machine readable description of the data processing operations. The SOPES IEDM specifies a set of reusable information building blocks that combine to define an XML document set for the ECM community.

5.6.3 Semantic Web

The Semantic Web is an evolving extension of the World Wide Web in which web content (in this case a JC3IEDM compliant Data Store) can be expressed in a format that can be read and used by software agents, thus permitting them to find, share and integrate information more easily. At its core, the semantic web is a set of design principles, collaborative working groups, and a variety of enabling technologies. Some elements of the semantic web are expressed as prospective

future possibilities that have yet to be implemented or realized. Other elements of the semantic web are expressed in formal specifications. Some of these include Resource Description Framework (RDF), a variety of data interchange formats (e.g., RDF/XML), and notations such as RDF Schema (RDFS) and the Web Ontology Language (OWL), all of which are intended to provide a formal description of concepts, terms, and relationships within a given knowledge domain.

The SOPES IEDM is a UML notation that can be used to directly generate XML XSD, OWL or RDF. These specific PSMs werenot generated for the specification but have been generated as part of the MIP model-driven architecture (MDA) working party proof-of-principal demonstrations (not currently a MIP standard product). As these products are certified and accredited by the MIP community, there is an opportunity to incorporate them into the SOPES and IEF initiatives through the OMG Request for Comment (RFC) Process; further expanding interoperability options.

5.6.4 Database Applications

NATO STANAG 5525 provides the logical and physical Entity Relationship Diagrams (ERD) in IDEF 1x notation and the Structured Query language (SQL) Data Definition language (DDL) for the application of relational database application for the JC3IEDM. Prior to SOPES initiative, there was no modeling convention for the expression of a UML representation of the database and its component information elements. The SOPES IEDM Specification defines a standard set of transactions for the JC3IEDM physical schema. The SOPES defined transactions are expected to be useful, but do not represent all possible concepts supported by the JC3IEDM. Communities are free to extend the concepts to support community needs.

The SOPES IEDM is specified in a manner that effectively aligns with a Relational DBMS (RDBMS) implementation as illustrated in Figure 5.1 or any other architecture approach used for persistence of data such as:

- A set of interrelated objects as part of an OO application;
- A set of associated object in a memory based object Oriented Database (OODB) application;
- A set of specifications for an XML database; or
- Other PSM.

5.7 OMG's Information Exchange Framework

The Information Exchange Framework (IEF) initiative evolved out of the Shared Operational Picture Exchange Services (SOPES). While socializing the SOPES RFPs to the other OMG platform and domain task forces (PTFs and DTFs), it was recognized that a number of these groups were addressing similar requirements and facing many of the challenges of the ECM community; the need for flexible, agile and secure information sharing. The IEF is evolving as a platform (horizontal integration) versus a domain (vertical / industry specific capability) capability, as represented by SOPES. In the IEF context, the SOPES IEDM is a set of UML models representing policies for the exchange of ECM situational information. These models translate the constraints imposed by legislation, policies and memorandum of understanding into an executable set of rules which are enforceable by software enabled services.

The IEF working group identified that current architecture frameworks and architecture domain meta-models did not effectively address the specification of:

- Rules (policy) for the construction and processing of information or data aggregates;
- Rules for aligning community semantics with underlying information and data stores;

- Information transformation;
- · Information guarding and filtering
- Information tagging and labeling to support policy based management; and
- Community information sharing agreements.

Annex A describes the SOPES IEDM modeling paradigm which supports key aspects of the objective policy-driven information exchange management. It also provides a direct alignment to architecture frameworks. Because of the C4I DTF's pedigree to the military domain, this specification focuses the alignment with frameworks such as:

- Department of Defence Architecture Framework (DODAF);
- Ministry of Defence Architecture Framework (MODAF);
- NATO Architecture Framework (NAF); and
- Department of National Defence Architecture Framework (DNDAF).

Annex A outlines the alignment between these modeling paradigms and DODAF. It illustrates the full life-cycle of information exchange policies, through to information services surrounding an operational data store.

In the context of DODAF a modeling view for information exchange policies has been developed in the course of the SOPES work and is referred to as the operational view three-seven (OV-37) as it links the Information Exchange Requirements (OV-3) and the Logical Data Model (OV-7). The objective of the new OV-37 is to address a gap in current architecture frameworks by providing a specification for describing the build and processing plans for the aggregation of community semantics from the underlying information and data stores. The OV37 provides a meta-model for the SOPES semantic specifications.

It is anticipated that concepts aligned with the OV-37 will be integrated into the UML Profile for DODAF and MODAF (UPDM 2.0). The RFP for the UPDM 2.0 will be issued with the adoption of the UPDM 1.0 in June 2009. The requirements, concepts and modeling profile underpinning the OV-37 and SOPES IEDM modeling profile have been accepted for the UPDM 2.0 RFP.

5.8 Design Rational and Principles

5.8.1 Rationale for the JC3IEDM as a Normative Data Model

The rationale for the SOPES IEDM design followed these guiding principles:

- Multi-partner, multi-agency and coalition operations require an increased capacity to share situational awareness information and support collaborative response and planning. This applies to a wide number of operational domains, including military coalition operations, homeland security, public safety, maritime security, boarder security, crisis response, humanitarian aid, aid to civil power, support operations and reconstruction operations.
- The JC3IEDM provides a rich vocabulary for crisis response operations enabling response coordination, command and control, situational awareness and collaborative planning.
- JC3IEDM multinational military C2 information sharing interface provides a standard for exchanging ECM information with military partners.
- The fifteen-year development, testing and demonstration history provides lesson learned for the community.

- JC3IEDM represents the consensus of 27 nations, all involved in the ECM community. More than two dozen national and commercial systems have been developed to the MIP standards.
- In May 2007 JC3IEDM was ratified by NATO nations as STANAG 5525.

These facts suggested that the JC3IEDM could form a cornerstone for the SOPES initiative and the C4I contribution to the IEF initiative. The submission of an earlier version of the JC3IEDM by NATO NC3A () and interest within the US Department of Defense further strengthened the C4I DTF's decision to ratify this decision.

5.8.2 Guiding Principles

The modeling approach adopted for the team was developed using the following principles:

- The PIM must provide a set of architectural components aligned to one or more enterprise architecture (EA) frameworks such as DODAF or MODAF.
- The PIM would support a model driven architecture (MDA) process.
- The approach and PIM would demonstrate extensibility, flexibility and agility.
- The approach would provide demonstrate traceability and audit-ability.
- The approach and PIM would accommodate elements that enable information security.
- The PIM would provide a set of reusable information building (patterns) that, when combined, can be used to build community specified semantics.
- The approach would enable communities to useselected building blocks without being forced to adopt the entire JC3IEDM.
- The PIM would specify a set of policies that protect the semantic, referential and data integrity of the JC3IEDM.

The modeling profile outlined in Annex A is supported by existing UML tools and demonstrates a flexible structure readily adapted to future versions of the JC3IEDM. Importantly, it allows for the addition of Security and User driven extensions.

5.8.3 General Design Principles

This SOPES IEDM specification uses the following design principles that support the domain needs and design rationale described above.

UML. The specification presents the information modeling profile (Annex B) used to model the SOPES PIM; representing a set or transactional semantics for the JC3IEDM. UML was adopted because it is easy to understand, provides a nearly universally accepted graphical representation; wide modeling tool support; and directly aligns with enterprise architecture frameworks through MOF, CWM and UPDM.

Model Driven Architecture. MDA provides a framework for translating the SOPES IEDM platform independent model (PIM) into varying platform specific models (PSM), including: XML, C++ Classes, Java Classes, and executable policy languages. The PIM is architected in a manner that facilities the application of MDA transformations.

Extensibility. The SOPES IEDM PIM is structured in a manner that facilitates the extension of the core semantics. The limited set of transactional patterns may be extended and combined, as required, to form messages / semantics for community information exchange. The adoption of UML allows communities to add security (filters, constraints, etc.) and transformations to enable communities to refine the specification while maintaining JC3IEDM integrity.

5.8.4 PIM Development

The PIM has been developed using the following validation process:

- Draft design proposal
- Multiple releases of the Design Proposal to the Stakeholder Community
- OMG Review team:
 - Mitre
 - Raytheon
 - Boeing
 - Thales
 - BAE
 - Naval Undersea Warfare Center
 - Others
- Ongoing MIP Community Consultation (27 national teams are invited to comment on the specification)
- Selected US DOD Stakeholders, including:
 - US Joint Forces Command, J8
 - OSD NII
 - ODS AS&C
 - US Navy, Naval Undersea Warfare Center
 - US Army, CIO G6
- Discuss the design or design change, come to quick agreement, make recommendation on changing existing model baseline
- Update the JC3IEDM Semantic Metamodel
- Update the Constraints
- Identify side effects that need to be updated
- Create a simple model test to make sure it works
- Generate RFP documentation from the models

Time to Market. Given the demand for information interoperability, and the expressed desire to adopt, implement and deploy JC3IEDM based on an open standards specification, it is important to adopt version 1 of the SOPES Specification quickly, to gain practical feedback on the standard and to promote commercial implementations.

5.9 Underlying Methodology

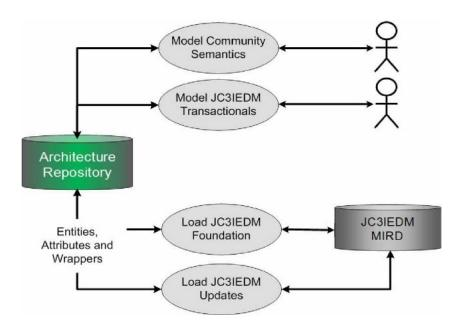


Figure 5.2 - Using JC3IEDM Meta Model

The process by which the team extracted the core element of the JC3IEDM and developed the transactional and semantic models is conceptually illustrated in Figure 5.2. The MIP Information Resource Dictionary (MIRD) (the JC3IEDM metamodel) was mined using several scripts and loaded into the modeling tool environment. These activities pre-loaded the foundation classes upon which the transactional and semantic models could be developed.

The modeling of the transactions was comprised of two parts. The first was the capture of the referential links imposed by the JC3IEDM Logical and Physical Schemas. These relationships form the first level of transactional and assure the SOPES ontology maps directly to the underlying data structures. They also define the semantically complete transactions to a data store; in this case the JC3IEDM. The second step in the modeling process was the development of the

Transactionals, which provide complete, shared and consistent meaning when exchanged in a COI semantic (e.g., between two JC3IEDM compliant applications). Meaning, in the case of two applications with JC3IEDM internal DBs, a transactional constructed from available data in one application and received by the other would result in the same definitions loading data into the receiving data base in the same way as it was found in the originating database.

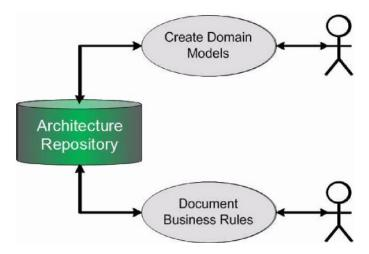


Figure 5.3 - Development of Transactional Models

Figure 5.3 illustrates conceptually the development of key elements of the Transactional models; that is the business rules for the construction of a transactional model and the data domain rules that affect their construction. For the development of this specification, the generation of OCL describing the constructions plans and domain rules was a manual process.

There also exists a detailed set of OCL for the wrapper classes that describes the domain business rules for the JC3IEDM as specified by the MIP UML PIM representation for the JC3IEDM. This OCL does not form a normative part of this specification, but has significant value to communities requiring interoperability with MIP enabled organizations. Additional information in the JC3IEDM UML PIM and OCL can be found at (Annex B).

The process was used to develop a set of Transactionals for each of the subject areas (Chapter 10-10-Transactionals) defined in the SOPES IEDM. The specification also provides a set of exemplar semantics (Chapter 11), which binds the transactional for the MIP CoI. These semantic models bind a complete expression of information between members of the MIP CoI. These semantics assure that the construction of the inter-application messages is compliant to the structures of the underlying datastore (JC3IEDM V3. 1).

The Transactionals developed through this process fully capture:

- JC3IEDM Data Integrity,
- JC3IEDM Referential Integrity, and
- JC3IEDM Business Rules:
 - Construction Plans, and
 - Domain Rules.

The semantics and business rules are based on the information requirements specified by the MIP Community and coalition operations.

5.10 Transactionals

The transactional patterns form the core of this specification. Database analysts and designers will be familiar with the underlying concept which evolved from database transactions and transaction processing. A transactional divides the

information domain into individual indivisible operations that reflect the underlying constructs of a data store (e.g., entity specification, domains and referential integrity).

The SOPES IEDM uses UML models to define mandatory and optional processes which need to occur during:

- The gathering and construction of a complete, meaningful dataset (semantic) as specified by a community of interest or Operational need line (e.g., DODAF, MODAF or DNDAF Operational View 2).
- The parsing, marshalling, interpreting and processing of datasets received from another entities, objects, systems or applications.

The SOPES information patterns define the production, processing and integration rules for a set of information constructs in 16 key packages:

- Actions
- Capabilities
- Context
- Control Features
- Facilities
- Geographical Features
- Holdings
- Locations
- Materiel
- Meteorological Features
- Object Item
- Object Type
- Organization
- Personnel
- Plans and Orders
- Reporting

5.11 Alignment to other Standards Efforts

5.11.1 Alignment to MIP

Modeling JC3IEDM transactions as UML models provides the community with the opportunity to express MIP operational policy and rules as part of a system of systems (SOS) architecture. This effectively extracts the MIP exchange policies and rules, from the current Data Exchange Mechanism (DEM), and places them in an implementation independent representation opening the opportunity for architecture-centered implementations using other standards- compliant mechanisms (e.g., SOA, Web Services and DDS).

To achieve interoperability between its elements, MIP relies on a strong definition of the operational concepts. The MIP Operational Working Group (OWG) gathers Subject Matter Experts (SMEs) from the core nations to define the

20

Information Exchange Requirements (IERs), or semantics, within and between operational elements.

The JC3IEDM data model, its business rules, constraints, and documentation describe an ontology commitment for the MIP community. Recent work to formalize the JC3IEDM model and its rules and constraints in UML and Object Constraint Language (OCL) provide new artifacts, tools and techniques for implementing services with assured semantic and referential integrity. The SOPES specification leverages the MIP UML and OCL as exemplars for the broader community, and formalizes patterns for more generalized sets of constructs.

These new artifacts will likely prove extremely useful within the core MIP community, but there remains a need for yet additional products/standards to ease the transfer of knowledge to new adopters. SOPES makes this effort and builds on the JC3IEDM specifying construction plans for each "transactional." SOPES is expressed in a set of UML models, which form the PIM illustrated in Chapter 11. These models are further expressed as XML and JAVA PSMs provided in Annex D and Annex E respectively.

5.11.2 Alignment to DODAF, MODAF, NAF and DNDAF

The SOPES IEDM specification describes a set of architectural components that users, integrators and developers can integrate into the enterprise, SOS and System architectures. Figure 5.4 illustrates how this applies to a Department of Defence Architecture Framework (DODAF). Similar strategies could be used by other architectural approaches such as MODAF, NAF and DNDAF.

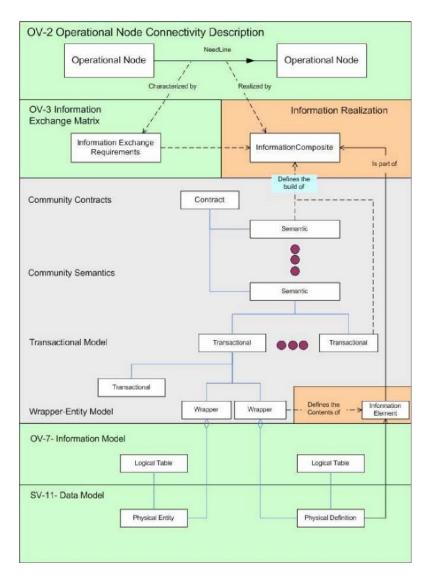


Figure 5.4 - Alignment to DODAF, MODAF, and UPDM

5.12 UPDM

The modeling approach used for the development of the PIM has been presented to the UPDM team and is under consideration for inclusion in the UPDM 2.0. It was premature to consider SOPES modeling conventions for UPDM 1.0 as it was seeking to adhere strictly to the DODAF 1.5 and MODAF 1.2 specifications. Extensions such as that proposed by the SOPES and IEF community will be addressed with the release of the UPDM 2.0 RFP.

The relationship between the SOPES Modeling Convention and the UPDM is described in some detail in Annex A to this specification.

5.13 Statement of Proof of Concept

5.13.1 Operational Prototype

The Department of National Defence (DND), Enterprise Information Security Environment (EISE) in pinning the development of an operational prototype using the SOPES IEDM Specification to:

- 1. Provide an architected set of data patterns for the aggregation of data maintained as part operational databases instantiating the MIP JC3IEDM Schema;
 - 2. Serve as a basis for selectively aggregating data based on community approved semantics;
- 3. Serve as a foundation for dynamically altering community semantics and exchange agreement in order to address changes in the operational situation requiring the changes in information release policy; and
- 4. Serve as the basis for determining and assessing the sensitivity and risks associated with the release of additional operational data.

The goal of the EISE project is to demonstrate:

- The use of architecture as an enabler of an operational decision aid (threat risk assessment);
- The use of architecture to manage operational communities of Interest (CoI)
- The use of architecture-driven, policy-based systems to deliver centrally managed interoperability.
- The use of architecture-driven, policy-based solutions to provide enhanced information protection, including controlled aggregation and release-ability of information.
- The he use of architecture to develop and mange information sharing and information protection policies.
- The provision of objective evidence for C&A through Architecture.

Figure 5.5 illustrates the operational context for the demonstration. The JC3IEDM Schema forms the data environment for each node, with the SOPES IEDM forming the transactional rules underpinning community information exchange agreements.

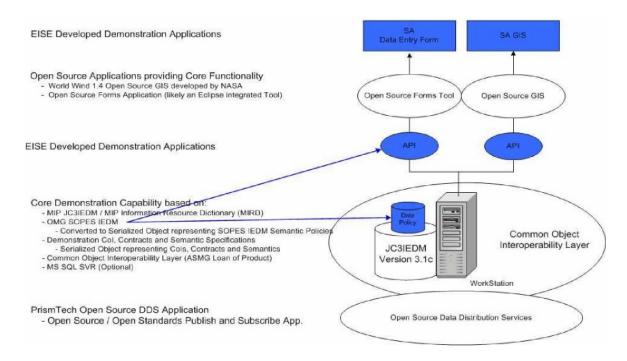


Figure 5.5 - Initial Proof of Concept Overview

Figure 5.6 illustrates where the rules expressed by the SOPES models are enforced. For the EISE demonstration SOPES IEDM metadata will be transformed in to a meta-object model (MOM) that reflect the information exchange policies (rules) to be enforced at each of the operational nodes. The Common Object Interoperability Layer (COIL) ingests the MOM and uses its underlying rules to aggregate JC3EDM information for use or dissemination; and marshal received information for storage in an instantiated JC3IEDM data store. The MOM forms a runtime instantiation of the SOPES IEDM defined rules integrated into community contracts and semantics (see Chapter 11 and Annex A).

The demonstration will exchange information between nodes in accordance with the Optimized XSD (see Annex D2) and MIP PDUs. Community contracts will be enforced using the publish and subscribe protocols specified for Data Distribution Service for Real-time Systems (DDS).

24

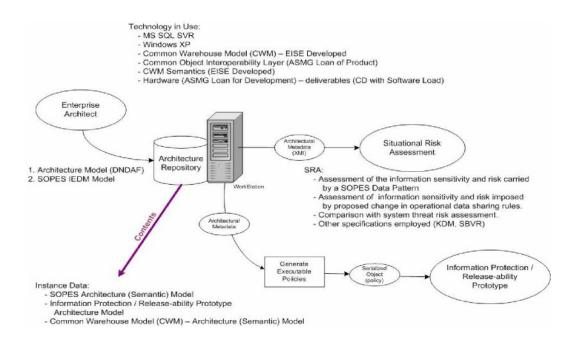


Figure 5.6 Information Exchange Policy Management Demonstration

The ASMG has developed a Maritime Security demonstration using the SOPES IEDM to prescribe the semantics to specify the exchange rules between the operational nodes in a harbour security demonstration, comprising multiple government operating centres. The demonstration will also demonstrate:

- The transformation of the SOPES IEDM and supporting semantic models into a set of executable information exchange policies;
- The ability to execute the information exchange based on on the SOPES data patterns and developed semantics.
- The ability to alter the exchange patterns during the demonstration, to address changes in operational context (new information exchange requirements), based on the metadata construct held in the SOPES defined policies.;
- The ability to use the underlying meta-data to define data filters in exchange agreements; and
- The use of the SOPES IEDM in the development of user entry forms.

Figure 5.6 illustrates the components of a policy management being developed for the demonstration.

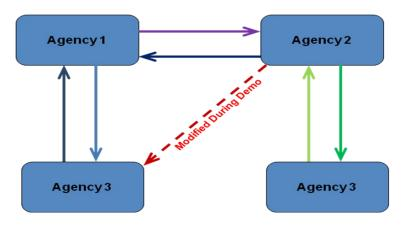


Figure 5.7 – Harbour Security Demonstation

The technology base for this demonstration is derived from the orignoinal DND Demonstration activity and the SOPES test harness. SOPES execution will be performed in a CORBA based rules engine and distribustion executed in a DDS environment. Proposed date for demonstration of this capability May 2010.

5.13.2 SOPES Testing

The SOPES IEDM has already been implemented as a test system to validate the transaction integrity of the IEDM against MIP Test Data. Figure 5.8 illustrates the SOPES IEDM test environment.

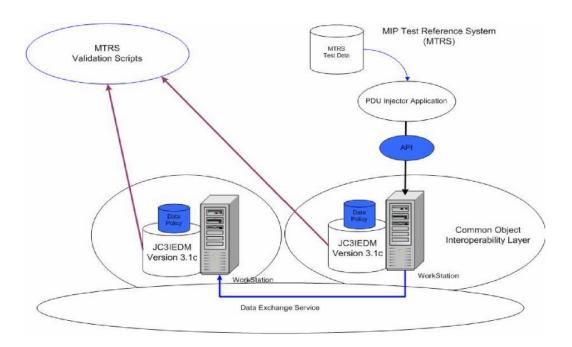


Figure 5.8 - MIP Test Environment

6 Shared Operational Picture Exchange Services

6.1 Objectives

The Shared Operational Picture Exchange Services (SOPES) represents an OMG C4I DTF initiative to develop a set of open standards for a generic architecture, interfaces and technologies for and information exchange framework for coalition, partner, or multi-agency operations. These standards will define a set of services needed to establish an information sharing environment that can be rapidly adapted to mission requirements; without the need for software modification. Much of this effort will be reflected in the MARS Information Exchange Framework, which subsumed much for the original SOPES scope and objectives.

As with of domain initiative, SOPES will seek to reduce or eliminate duplication by integrating (through the OMG Request for Comment [RFC] process) publicly or community accepted specifications and open standards issued by other standards bodies (e.g., Open Group, W3C, OGC, etc.) defining related information semantics, object and data models, services and interfaces.

6.2 Rationale

Within the sphere of information interoperability, the C4I DTF (Domain Task Force) focuses on the development of specifications for systems, applications and services, which deliver interoperable capability for crisis response, disaster relief, emergency or military operations. Information Interoperability in the areas of situational awareness and collaborative planning crosses multiple domains and communities of interest. Many of the underlying attributes and capabilities are identified by a large number of organizations, agencies and communities of interest. Typically, these targeted interoperability groups are defined by the military as other government departments, non-government organizations and private volunteer organizations. The DTF is also considers emergency management organizations, first responders, and public health agencies in this grouping.

The C4I DTF is seeking to adopt a multi-use approach: develop a series of specifications that are adaptable to a wide range of uses in the ECM domain. The DTF seeks out public or community accepted specifications that may have been developed for a single purpose and adapt these specifications to the broader domain. In a number of cases, these specifications can be applied directly or with minor enhancements; leading to immediate increased resolution, accuracy, or performance in ECM capability.

The JC3IEDM represents a community specification whose generic form meets the criteria identified above. The JC3IEDM offers more than fifteen years of dedicated development, testing and demonstrations; and currently has NATO ratification (STANAG 5525) as well As the acceptance by more than twenty-five nations. The capabilities of the JC3IEDM provide the opportunity for increased interoperability and information sharing between the NGOs, OGDs, PVOs and the military during international and domestic operations.

6.3 Problem Space for Shared Operational Picture

Numerous events (e.g., 9-11 and Katrina) have reinforced the longstanding requirement to enhance the ability of a coalition, government and civil respondents to quickly, efficiently, safely, and confidently exchange operational information during

emergency and crisis response operations. SOPES and IEF are OMG initiatives to facilitate interoperability and the sharing of information through standardization in key architectural components:

- Shared language, or ontology, for structured information underlying a common Operational Picture;
- Shared process for specifying the policies, doctrine and rules governing the sharing of sensitive and time critical information;
- Mechanism to enforce the policy governing the sharing information;
- Framework for the management, accreditation and dissemination of information sharing policies, doctrine and rules;
- Framework for increased flexibility and agility in the exchange of situational and planning information;
- · Framework for enhancing information security; and
- Interfaces for related specifications and standards.

Successful implementation of SOPES/IEF requires more than successful transformation/exchange of data between heterogeneous organizations and systems. These exchanges must be conducted in a manner that delivers quality information in a secure and trusted manner to all participants in the operation. Each participant needs to be provided with information that provides a shared appreciation of the operational situation as well as those information elements requited to perform his/ her specific role. Information quality is based on the following characteristics:

- Accurate: semantics to accurately convey the perceived situation.
- Relevant: information tailored to specific requirements of the mission, role, task or situation at hand.
- Timeliness: information flow required to support key processes, including decision making.
- Usable: information presented in a common, easily understood format.
- Complete: information that provides all necessary (or available) information.
- Brief: information tailored to the level-of-detail required.
- Secure: selectively share information in accordance with the credentials of the recipient.
- Trust: users trust the quality and content of the information provided.

This means that from requirements through operations, each exchange of information between participants is fully understood and auditable. It is the challenges in the areas of Security, Information Assurance, and Quality of Service that this submission is beginning to address. The SOPES IEDM will describe a common set of information building blocks for the JC3IEDM that will facilitate the development of community semantics while maintaining the integrity of an underlying JC3IEDM data structure. This standard usage model is not available through current MIP JC3IEDM specifications.

6.4 SOPES Information Domain

6.4.1 Common Core

The SOPES IEDM will support the development of vendor independent technologies for information exchange between heterogeneous military and civil organizations and systems; allowing for the development of cost effective, commercial off the shelf, and open source capability, and the expansion of interoperability during a wide array of operations. The information

transformation/mappings between systems will be exposed to organizations – promoting greater levels of trust.

The targeted information coverage for the SOPES IEDM RFP represents a commonly required core set of concepts and semantics enabling basic situation, decision and response information sharing.

This includes information regarding:

- Land, maritime, air, and space data.
- Planning data.
- Intelligence data.
- Current, planned, and projected location and status of organizations, people, facilities, features, and material.
- Political, diplomatic, and social information, including information.
- Geospatial information in various formats.
- Environmental factors such as the effects of weather on terrain, climate data and severe weather, traffic-ability and soil conditions, coasts, river, urban land usage, urban transportation, urban utilities, Lines of Communication.
- Actions, planned or events of interest.

6.4.2 Enabling Community of Interest Exchanges

Communities of interest (COI) are generally considered a collaborating group of users that must exchange information in pursuit of their shared domain goals, interests, missions, or business processes and who therefore must have shared vocabulary for the information they exchange. SOPES IEDM will provide a shared vocabulary and supporting business rules for ECM information exchange. Figure 6.1 shows conceptually (moving from the core outwards) how a JC3IEDM provided common core is used to establish the SOPES IEDM foundation classes (Wrappers) which in turn are used to define the re-usable information patterns (Transactional). Community semantics, the payload for community information exchanges, are composed of Transactionals. Thus, each community (domain) can define appropriate exchanges building on the SOPES IEDM (in Figure 6.1 there are notionally four messages defined – two "blue" and two "red" for application domains 1 and 2 respectively). Note that, while the figure suggests that domain 1 and 2 generally are using different types of information, there are Transactionals and Wrappers that are shared indicating that these are areas where the two domains could be sharing information.

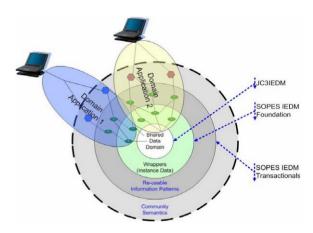


Figure 6.1 - SOPES Core For COI Exchanges

6.5 Information Exchange Framework

6.5.1 Background

Since the initiation of the SOPES initiative in 2002, there has been an evolution in the OMG's understanding of the target environment for the SOPES information sharing capability. While the SOPES concept was being socialized to the OMG platform and domain task forces (MARS, E-Government, Financial, Health, Finance, etc.) it was identified that many of the Taskforces (TFs) have similar information sharing requirements: timely, accurate, relevant, secure, and adaptable.

Based on this realization it was agreed that the overall initiative was better suited to a Platform Taskforce and their focus on horizontal integration standards. It was decided that several elements of the SOPES effort were transferred to the Middleware and Related Services (MARS) Platform Task Force (PTF) as part of the Information Exchange Framework (IEF). The primary component retained by the C4I DTF is the Information Exchange Data Model (IEDM). The SOPES elements transferred to the IEF initiative include:

- Shared process for specifying the policies, doctrine and rules governing the sharing of sensitive and time critical information.
- Mechanism to enforce doctrine and rules governing the sharing information.
- Framework for the management, accreditation and dissemination of information sharing policies, doctrine and rules.
- Interfaces for related specifications and standards (e.g., CORBA/IIOP, DDS, .Net, J2EE/EJB, and Web Services (XML/SOAP/WSDL/UDDI, etc.).

Where applicable, the SOPES initiative will defer activities to the MARS IEF working group. This will reduce duplication and broaden the use and adoption of the specification. The SOPES initiative will then focus on issues requirements specific to the dynamic realtime environments of C4I.

6.5.2 Objectives

The Object Management Group (OMG) Information Exchange Framework (IEF) is an initiative of government, academia, and industry to define a series of open standards and publicly accepted specifications for realizing information exchange

services that are:

- visible and accessible;
- understandable and uniform (information represented so that users and applications can comprehend both its semantics and structure enabling proper interpretation and use);
- adaptable and managed (through formal policy mechanisms); and
- trusted and secure.

Information exchange services with these characteristics will enable:

- improved interoperability within and between organizations, systems and applications;
- stakeholders and users to better exploit available information resources;
- organizations to better design and manage these services and thus reduce information systems and technology lifecycle costs;
- organizations to meet in a consistent manner legislated requirements to manage and protect private, confidential and sensitive individual and aggregated information;
- · increased flexibility, agility and adaptability in deployed information systems and service, and
- improved policy-driven information dissemination resulting in services that produce tailored and managed information.

The move to expose information services, on community and public networks, and the need to incorporate these services in a growing web of managed business processes has created a broad corresponding community movement to modeling, open specifications, open standards and open software. These practices are aimed at understanding business processes, improving capability delivery, reducing development time and testing, controlling life-cycle costs and protecting information assets in a hostile network environment. The OMG IEF initiative will meet these challenges by drawing on industry, government and academic experience with demonstrated open methods for achieving:

- Increased Interoperability;
- Vendor neutrality;
- Efficient use of existing resources;
- Greater use of automation;
- Greater use of model driven architectures;
- Greater flexibility and agility;
- Greater number of COTS options, provide more opportunities to optimize;
- Lower and more manageable risk;
- Increased robustness and durability;
- · Improved system and application quality; and
- Increase available resources and skills.

6.5.3 Approach

The IEF working group has identified that current architecture frameworks and domain meta-models do not effectively capture essential aspects of an IEF policy and exchange specification ontology. In response the IEF working group has begun to define a policy-driven approach to information management and exchange services and to formalize the relationship between information exchange requirements and the associated semantics (i.e., message). This in turn entails a need to specify formal domain independent interoperability processes and enforcement mechanisms for:

- Rules (policy) for the construction and processing of information or data aggregates.
- Rules for aligning community semantics with underlying information and data stores.
- Information transformation.
- · Information guarding and filtering.
- Information tagging and labeling to support policy based management.
- Community information sharing agreements.

In the course of the SOPES IEDM specification work, the formal association of information exchange requirements and exchange semantics was first addressed in an integrated manner with the development of a prototype DODAF operational view three-seven (OV-37) that links the Information Exchange Requirements (OV-3) and the Logical Data Model (OV-7). The objective of the OV-37 is to address a gap in current architecture frameworks by providing a specification for describing the build and processing plans for the aggregation of community semantics from the underlying information and data stores¹. The OV37 provides a meta-model for the SOPES semantic specifications.

Figure 6.2 identifies several of the key processes and services underpinning an IEF policy-based information sharing environment. In this IEF context, the SOPES IEDM is a set of UML models representing policies for the exchange of ECM situational information. These models translate the constraints imposed by legislation, policies and memorandum of understanding into an executable set of rules which are enforceable by software enabled services. These information models (/ontologies) and exchange policies are considered domain specific and in the case of SOPES, address the ECM Domain.

¹ It is anticipated that concepts aligned with the OV-37 will be integrated into the UML Profile for DODAF and MODAF (UPDM 2.0). The RFP for the UPDM 2.0 will be issued with the adoption of the UPDM 1.0 in June 2009. The requirements, concepts and modeling profile underpinning the OV-37 and SOPES IEDM modeling profile have been accepted for the UPDM 2.0 RFP.

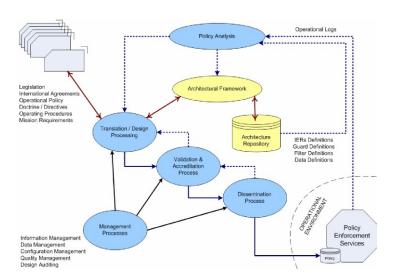


Figure 6.2 - IEF-Policy based Information Management

Annex A describes the SOPES IEDM modeling paradigm which supports key aspects of the objective policy-driven information exchange management. It also provides a direct alignment to architecture frameworks. Annex A outlines the alignment between these modeling paradigms and DODAF. It illustrates the full life-cycle of information exchange policies, through to information services surrounding an operational data store. Because of the C4I DTF's pedigree to the military domain, this specification focuses the alignment with frameworks such as:

- Department of Defense Architecture Framework (DODAF)
- Ministry of Defence Architecture Framework (MODAF)
- NATO Architecture Framework (NAF)
- Department of National Defence Architecture Framework (DNDAF)

6.6 The Future: SOPES IEDM

Over the last decade or more, a growing number of communities (e.g., military, crisis management, healthcare, finance, and government) have established task-forces to address the growing need for interoperability and the exponential growth of peer-to-peer interfaces. Almost universally, the target of these efforts is the sharing and exploitation of the volumes of information now generated during normal operations. The driver is the spiraling costs related to the interfaces and the ongoing challenges sharing information with and across organizational boundaries.

SOPES IEDM represents a formal publication of the shared semantics and business rules developed in a long standing, and successful, multinational command and control developer community - now standardized under NATO's STANAG 5525. The Multilateral Interoperability Programme community efforts continue with a number of modernization efforts that both leverage the general work of the OMG (e.g., UML, IEF) and can be a source for future updates to the SOPES IEDM. These initiatives include:

• Realization of the JC3IEDM and its business rules as a UML/OCL PIM.Refactoring of the JC3IEDM PIM for improved

generality, modularity and implementation.

- Generalization of the MIP Common Interface (MCI) to support a wider range of architecture paradigms (e.g., resource or service oriented architectures) and exchange mechanisms – an opportunity to adopt the IEF paradigm and emerging standard.
 - Adoption of model driven architecture (MDA) tools and techniques for MIP internal processes (e.g., specification development, in service support of the product baseline) and public products and tools.
 - Recasting MIP's aggregate information exchange requirements as a collection of operational capabilities realized
 through defined modular exchange and processing services (including web services). The resulting collection of
 functionally specific capabilities can be selectively implemented or deployed as required. This is expected to expose a
 core set of commonly used multinational C3 services (e.g., task organization) that can be orchestrated to provide
 mission specific (i.e., ECM, Humanitarian Assistance/Disaster Relief (HADR), joint Fires, etc.).
 - Development of formal MDA methods and tools to support business object/semantic specification and the generation of appropriate PSMs with associated exchange, persistence, discovery and collaboration services.
 - Support for Community of Interest reuse of the JC3IEDM including generalization, extension and restriction of JC3IEDM business objects/semantics and business rules as well as formal model transformations to support application-level PSM tailoring for implementation.
 - Exploration of general approaches to semantic and syntactic mediation to aid COI implementation, techniques for semantic search, policy-driven information management and dissemination, and shared services (e.g., symbology, test reference implementations, modeling and simulation).

7 Design Rationale

7.1 Design Overview

This specification maintains the JC3IEDM as the foundation of the SOPES IEDM semantics. Each transactional model, presented in Chapter 10, relates directly to data structures and business rules provided by the JC3IEDM; specified in the MIP documents referenced in Chapter 3. The foundation of the SOPES IEDM PIM comprises the <<Entity>>> definitions derived from MIP Information Resource Dictionary (MIRD), the normative reference for metadata describing the JC3IEDM, and the foundation for this specification.

A Meta Object Facility (MOF) compliant process, using an XML Metadata Interchange (XMI) of SOPES IEDM metadata between UML modeling and architecture tools/utilities, enabled an MDA processing chain that transformed the SOPES IEDM PIM into selected SOPES PSM, specifically:

- SOPES XML Schema
- SOPES IEDM OCL specifications
- SOPES serialized JAVA Objects (used to test modeled constructs)

Additional SOPES PIM MDA transformation options include the following types of PSMs:

- NET Objects
- Java Object
- Web Ontology Language (OWL).

7.2 SOPES Design

7.2.1 Modeling Concept

The SOPES UML Modeling approach is described in Annex A to this specification. It is expected that this profile will be developed as a separate Information Exchange Framework Specifications and integrated into later versions of the UPDM.

7.3 SOPES IEDM and MOF Model

7.3.1 An Overview of the MOF

The Meta Object Facility (MOF) is the OMG's adopted technology for defining metadata. *Metadata* is a general term for data that in some sense describes information. The information so described may be information represented in a computer system; for example, in the form of files, databases, running program instances, and so on. Alternatively, the information may be embodied in some system, with the metadata being a description of some aspect of the system such as a part of its design.

7.3.2 Meta Object Facility Model

The three main metadata modeling constructs provided by the MOF that are used in this specification are:

- 1. Classes that can have Attributes and Operations at both "object" and "class" level. Attributes have the obvious usage; that is, representation of metadata. Operations are provided to support meta-model specific functions on the metadata. Both Attributes and Operation Parameters may be defined as "ordered," or as having structural constraints on their cardinality and uniqueness. Classes may have multiple inheritances from other Classes. Classes are used to specify the information constructs comprising the JC3IEDM Transactional Ontology.
- 2. **Associations** support binary links between Class "instances." Each Association has two AssociationEnds that may specify "ordering" or "aggregation" semantics, and structural constraints on cardinality or uniqueness. When a Class is the type of an AssociationEnd, the Class may contain a Reference that allows navigability of the Association's links from a Class "instance."
- 3. **Packages** are collections of related Classes and Associations. Packages can be composed by importing other Packages or by inheriting from them. Packages can also be nested, though this provides a form of information hiding rather than reuse. In this specification, packages are primarily used to group transactionals into the information domains supported by the JC3IEDM.

Other significant MOF Model constructs are Data Types and Constraints. Data Types allow the use of non-object types for Parameters or Attributes. In the OMG MOF specification, these are data types or interface types.

Constraints are used to associate semantic restrictions with other elements in a MOF meta-model. This defines the well

formed rules for the metadata described by a meta-model. Any language may be used to express Constraints, though there are obvious advantages in using a formal language like OCL. For this specification, OCL is used to express constraints in the models.

7.3.3 The Relationship between SOPES IEDM and MOF

The MOF has been adopted as OMG's standard for representing meta-models. The SOPES IEDM meta-model has been designed to conform to this standard. This allows SOPES IEDM to use other OMG specifications that are dependent on the MOF. In particular, it allows the use of XMI to interchange warehouse metadata that is represented using the SOPES IEDM meta-model, and it allows the use of IDL (and other programming languages) for programmatic access to warehouse metadata based on the SOPES IEDM meta-model.

7.4 SOPES IEDM and UML

7.4.1 An Overview of UML

The Unified Modeling Language (UML) is a graphical language for modeling discrete systems. Although the UML is not necessarily tied to any particular application area or modeling process, its greatest applicability is in the area of object-oriented software design.

UML is the synthesis, or unification, of three preceding modeling languages that had previously dominated the field of object-oriented software development: The Booch (Grady Booch), OMT (James Rumbaugh), and OOSE (Ivar Jacobson) notational systems were combined together by their authors into the Unified Modeling Language, at Rational Software Corporation, in the 1994-1995 timeframe.

The UML definition was subsequently submitted by Rational and a number of other OMG member companies, as a proposal to the Object Management Group in September, 1997, in response to an OMG RFP (OA&DTF RFP-1), requesting a standard approach to object-oriented modeling. A team consisting of both its original authors and representatives from the various OMG submitters created the UML submission. The UML submission was subsequently ratified by the OMG in November 1997. Today, UML, along with the Meta Object Facility and XML Meta Data Interchange specifications, serves as one of the cornerstones of the OMG metadata architecture (of which SOPES IEDM is a domain-specific extension).

The various modeling elements of UML support the specification of both static and behavioral aspects of discrete, object-oriented systems. UML static models include the definition of classes, their attributes, operations, and interfaces. Standard relationships between classes, such as inheritance/generalization, association, dependency, and containment can be specified under UML and are used in the construction of class diagrams. The behavioral semantics of the system being modeled can be specified using UML conventions for expressing time-ordered inter-object message sequencing (sequence diagrams) and spatially-oriented collaborations between instances (collaboration diagrams). Support for the specification of state-machines is also provided for detailed modeling of object internals. UML also supports object-oriented analysis and the modeling of external system behavior through use case diagrams. Finally, UML provides notations for specifying the packaging of a logical design into components and the deployment and allocation of those components to nodes in a distributed computing architecture.

The UML language is formally defined by a meta-model (or semantic model) that is itself defined recursively, using UML. This meta-circular definition enables the entire UML to be based on a small number of elementary terms.

7.4.2 The Relationship between SOPES IEDM and UML

A primary objective of the SOPES IEDM is to define a meta-model (or, equivalently, a "metadata model") or a generic semantic model for the JC3IEDM. Thus, the SOPES IEDM meta-model defines formal rules for modeling core information (/transactional) semantics (i.e., content, structure and business rules) for a JC3IEDM information exchange. However, there is also a requirement for the SOPES IEDM meta-model to be expressed in MOF (and thus enabled for interchange via CORBA, XMI or other interfaces).

The SOPES IEDM meta-model includes an Object Model package, which is based on the UML meta-model. It consists of a version of the UML meta-model in which those aspects that are not relevant to JC3IEDM semantics have been removed.

The SOPES IEDM meta-model is effectively an extension of the UML-based Object Model. Any meta-class within SOPES IEDM ultimately (if not directly) inherits from some meta-class of the Object Model. For example, consider the SOPES IEDM Wrapper Package. The Wrapper meta-model defines a meta-class called "JC3-V3-1c_Entity" that represents any relational database table in the JC3IEDM. This meta-class derives from the Object Model meta-class "Class." Similarly, the Relational meta-class "Column" derives from the Object Model meta-class "Attribute." This formally establishes the semantic relationship between the relational concepts of Table and Column that it is well understood intuitively; that is, that a Table is "something" that has properties (or attributes) and serves as a template for a collection of "things;" that is, rows that all share that same set of properties but individually supply their own "values" of those properties. The semantic equivalent in UML is the notion of a Class and its Attributes, and this equivalence is established by defining Table as a specialization of the notion of Class, and Column as a specialization of Attribute.

The UML specification is also used in the following ways:

- The UML notation is used in the diagrammatic representations of the SOPES IEDM meta-model.
- Additional constraints on the SOPES IEDM meta-model are represented in Object Constraint Language (OCL), as defined in the UML specification.

7.5 The SOPES IEDM and XMI

7.5.1 An Overview of XMI

The purpose of XMI is to allow the interchange of models in a serialized form. Since the MOF is the OMG's adopted technology for representing metadata, it is natural that XMI focuses on the interchange of MOF metadata; that is, metadata conforming to a MOF meta-model. In fact, XMI is really a pair of parallel mappings: one between MOF metamodels and XML Schems, and another between MOF metadata and XML documents.

XMI can be viewed as a common metadata interchange format that is independent of middleware technology. Any metadata repository or tool that can encode and decode XMI streams can exchange metadata with other repositories or tools with the same capability.

XMI provides a possible route for interchange of metadata with repositories whose meta-models are not MOF based. This interchange can be realized by specific mappings between an XMI document and the repository's native meta-model.

XMI is based on the W3C's Extensible Markup Language (XML), and has two major components:

• The XML Schema Rules for XMI encoded metadata. XMI DTDs serve as syntax specifications for XMI documents, and allow generic XML tools to be used to compose and validate XMI documents. The XMI generated by Sparx Enterprise Architecture is published along with the SOPES IEDM Specification.

• The XML Document Production Rules for encoding metadata into an XML compatible format. The production rules can be applied in reverse to decode XMI documents and reconstruct the metadata.

XMI supports the interchange of any kind of metadata that can be expressed using the MOF specification. It supports the encoding of metadata consisting of both complete models and model fragments, as well as tool-specific extension metadata. XMI has optional support for interchange of metadata in differential form, and for metadata interchange with tools that have incomplete understanding of the metadata.

7.5.2 The Relationship between SOPES IEDM and XMI

SOPES IEDM uses XMI as its interchange mechanism. This means that the full power and flexibility of XMI is available for interchanging both warehouse metadata and the SOPES IEDM meta-model itself. SOPES IEDM does not require any extensions to XMI. A standard schema for the SOPES IEDM meta-model is generated using XMI's schema Production Rules. A standard XML document for the SOPES IEDM meta-model is also generated using XMI's Document Production Rules, based on the MOF Schema.

7.6 Additional Design Considerations

7.6.1 Reuse of UML Concepts

The SOPES IEDM meta-model, or PIM, is based on the UML meta-model. Those aspects that are not relevant to the development of a semantic model have been removed. In essence, the entire SOPES IEDM Semantic model is based on UML Class Diagrams.

Many of the core UML object types and associations are reflected in the SOPES IEDM Object Model. Wherever appropriate, Object Model types are sub-typed to provide more specific object types in the SOPES IEDM meta-model, normally with additional attributes or associations. All SOPES IEDM object types are direct or indirect subtypes of appropriate Object Model types, and so inherit their attributes and associations.

This approach has many advantages. It allows the SOPES IEDM specification to capitalize on the substantial investment in developing and refining the UML meta-model. The general awareness of UML concepts should aid understanding of the SOPES IEDM specification and its base Object Model.

7.6.2 Modularity

The SOPES IEDM meta-model is split up into a set of packages. This aids comprehension of the meta-model by splitting it up into smaller units, and allows users and implementers to ignore packages that are not relevant to their needs.

7.6.3 Generic Model

Much attention has been taken to ensure that the SOPES IEDM meta-model has been made as generic as possible, and that only information that is shareable between different implementations has been included in transactional ontology. The exemplar semantic models described in Section 9 are specific to a community of interest, e.g., MIP.

7.7 Extensibility

The MIP defines the process for extending the JC3IEDM within the MIP context. SOPES is expected to follow that

paradigm; which has proven successful over the years – migrating the multiple versions of Generic hub, to the LC2IEDM, to the C2IEDM to the JC3IEDM. The Foundation and transaction elements of the SOPES specification are tied to the JC3IEDM and would work in lock-step with this process.

MIP has also defined a process through which national entities could extend the capability of the model without affecting core interoperability; allowing national entities to address unique information sharing requirements. The SOPES foundation and transactional layers permit the same flexibility; provided the SOPES models and JC3IEDM extensions are aligned.

In addition, the use of UML notation allows SOPES to exploit the class methods to add greater flexibility in the specification regarding the business rules of information exchange. Annex A provides some examples of how methods can be used to extend the specification; a capability not currently provided in the JC3IEDM specifications.

7.7.1 Community Semantics

The SOPES IEDM Specification provides the basic building blocks (data patterns) for the construction community semantics that are consistent with the JC3IEDM logical and physical schema. This specification only provides examples of semantics consistent with MIP data exchange. These semantics can be extended using transformation, filtering, and safeguards as described in Annex A.

8 Usage Scenarios

8.1 Overview

This section describes some of the interoperability challenges faced by operational users; System integrators, developers, and vendors and outlines how the SOPES IEDM can address these challenges.

As stated, a design goal of SOPES IEDM is to present a re-usable set of design patterns for sharing a broad range of ECM information; while leveraging the ability of the JC3IEDM to integrate that information into a shared operational picture for situational awareness, response and collaborative planning. The SOPES IEDM provides a baseline situation status, response and planning information "ontology" that can be exploited by communities that must coordinate, collaborate, and or command and control as a part of their normal operations and processes.

The usage scenarios contained in this section are provided to demonstrate that this design goal is met.

In addition these usage scenarios illustrate several of the problem domains in which SOPES IEDM is applicable.

8.2 Users of JC3IEDM

SOPES IEDM is targeted at the following categories of users:

- Users / Operators,
- IM Architects,
- System integrators,
- · Developers,
- · Security Personnel, and
- Vendors.

The following table shows how SOPES IEDM benefits these various types of users.

| User Category | Stage | Problem or Need | Required Capability | SOPES IEDM Delivers |
|-------------------------------------|---|---|---|--|
| User / Operator | Operations | The ability to precisely define information sharing agreements that support information exchanges needed within a community of interest | Common ontology and semantics that enable understanding of the information exchanged to support situational awareness and operational planning Shared understanding of the information processing business rules supporting the JC3IEDM Metadata management tools to customize and adapt the information sharing agreements as required by a community of interest Building blocks for the development of domain specific and CoI semantics. | Common, standardized, information patterns and policies for the JC3IEDM Leverages the inherent ability of the JC3IEDM to integrate C3 information for shared situational awareness and collaborative planning Extends the use if the JC3IEDM to a wider range of ECM communities |
| TOTAL 124 | Onamtianal Analysis | Specifying the Cal | • | Drawides a concris DDA for the |
| IM Architect Enterprise Architects | Operational Analysis | Specifying the CoI information and data requirements | Community accepted Interface specification Data construction policies Business rules formalization | Provides a generic PIM for the specification of community collaboration and coordination semantics |
| Operational Analysts | | Specifying CoI information and data exchange requirements | Reuseable architectural component aligned to architectural frameworks | Provides a PIM for the integration of data underlying community semantics |
| | | Specifying inter-CoI information and data exchange requirements | Reuseable building blocks for the development of domain specific and CoI semantics. | Shared architectural components that enforce C2 semantic Interoperability |
| | | Make shared/visible information understandable to external systems and | Common transactional ontology for situational awareness and operational planning Replaceable C3Information | Globally usable set of transactional semantics for collaboration, command and control |
| System Integrators | Definition, System Design, System Integration, Integration Testing, | Make shared/visible information understandable to external systems and | sharing components Community accepted interface specification; 1 to N (i.e., standards-based) interface architecture | Provides a generic PIM for the specification of community collab-oration and coordination semantics |
| Certification and Accreditation | services. Reduce CoI information sharing cost and | Data construction policies Executable business rules | Provides a PIM for the integration of data underlying community semantics Shared architectural components to | |
| | | complexity by reducing the number of unique [i.e., 2(N-1)] peer-to- peer interfaces | Re-useable architectural component aligned to architectural frameworks | enforce C2 semantic Interoperability Globally usable set of |
| | | Reduce the ariation in system interpretation of | Reuse-able building blocks for the development of domain specific and CoI semantics | transactional semantics for collaboration, command and |

| User Category | Stage | Problem or Need | Required Capability | SOPES IEDM Delivers |
|-------------------------------------|---------------------------------|---|---|--|
| | | business rules Improve the quality of information shared in the areas of operational situational awareness and operational planning. Deliver nhanced levels of interoperability in system of systems environments Deliver increased information security in system of systems environments | Common transactional ontology for situational awareness and operational planning Reusable C3 Information sharing components | control. Flexible distribution of information in a system-of-systems environment through the use of semantically complete data MDA support for multiple PSM Reusable, editable, and extensible SOPES IEDM metadata Community 1 to N interface architecture |
| Information System Developers | Implementation | Development of CoI ontology and ontological commitments. Make shared/visible information understandable to external systems and services. | Third party, open-source and in- house applications integration through standard SOPES IEDM ontological models, business rules and metadata MDA application of the Ontological Models | Reusable, editable, and extensible metadata Reduction in the development of peer-to-peer interfaces Supports multiple PSMs |
| Stakeholders | Life-cycle | Lack of interoperability between current systems Need for pan-agency information sharing and shared situational awareness Spiraling life-cycle costs Rigid brittle systems unable to adapt to changing operational requirements. | | Multi-community approach the sharing and integration of information: Situational awareness Shared operational picture Collaborative planning Commercial off the shelf implementations and integrations Reduces life-cycle costs A path that leverages OMG tandards and technologies |
| Security Personnel | Certification and Accreditation | Need objective evidence and analysis that can support certification and accreditation of system or service information exchanges System behavior is hidden in code and is not readily apparent or understood – as a result trust is limited | Complete set of individually verifiable transactional ontology components. Formal specifications and methods that characterize and scope system or service behavior | Formal models as a foundation of data patterns and for the development of guards, filters and security (e.g., labeling) rules Objective evidence that a specific set of design patterns were implemented for an information sharing agreement of CoI. Limit the use of the JC3IEDM to a specified set of transactions. |

| User Category | Stage | Problem or Need | Required Capability | SOPES IEDM Delivers |
|---------------|----------------------|--|---|--|
| Vendors | Interface Compliance | Need for a consistent and complete interface specification to deliver information interoperability and information usage | Defined PIM for interoperability Defined business rules Building blocks for the development of domain specific and CoI semantics Common transactional | An MDA process for defining executable systems and services Shared architectural component to C2 semantic Interoperability The SOPES IEDM provides a globally usable set of transactional semantics for collaboration, command and control |
| | | | ontology for situational awareness and operational planning | The SOPES IEDM enables flexible distribution of information in a system-of systems environment through the use of transitionally complete data transactions. |
| | | | | The SOPES IEDM enables MDA process for forward engineering required PSM implementations; e.g., .Net Object, Java Objects, OWL/RDF, XML, Policy Driven, Environments, etc. |
| | | | | Reusable, editable, and extensible SOPES IEDM metadata Reduction in the development of peer-to-peer interfaces |

8.3 Usage Scenarios

This section identifies three application and development scenarios where the utility of a formal logical domain model, e.g., SOPES IEDM, expressed as an implicit, or preferably explicit, ontology creates a powerful design and runtime interoperability baseline. These scenarios recognize the implicit information sharing ontology that exists as various design references or is simply embedded in executable code. Further, the scenarios argue for the formalization of architecture, business rules and semantics as parts of an explicit ontology that can be used to drive MDA tools, techniques and processes. These formal processes will improve both the realization of software designs during system/service implementation and also create methods by which systems and services can be more effectively managed. These scenarios, and SOPES IEDM, are in keeping with the bold and emerging vision of the OMG and a new generation of Information Exchange Frameworks. These scenarios include the following.

8.3.1 Run Time Operation

In the context of an operational environment, information interoperability is a measure of the ability of heterogeneous systems and services to execute a shared ontology, and thus, understand and properly process exchanged information. The focus of many communities is on data, rather than information (i.e., data in context), and middleware/PSMs, rather than community standards (e.g., composition of vocabularies, messages, services, and processes). Additionally, applications often are static and brittle because of the hardwired technical and semantic dependencies or assumptions - rather than the desired dynamic and agile.

A useful community ontology:

- Must be sufficiently authoritative to support an investment in its implementation
- Is extensible by community members.
- Promotes the flexibility and agility required by modern information operations.
- May contain additional metadata that enables the filtering of data elements to support quality of service, privacy and/or security concerns, while retaining a minimal semantic meaning for the consumer of the information.
- Is not limited to design time changes, rather changes during operations may be permitted; and
- Addresses information assurance and information security concerns.

Runtime applications, middleware and services implementing the SOPES IEDM, may use ontologies to perform semantic mediation, search, and analysis – in next generation web services and architectures supporting cross-organizational operations. For example:

- Highly distributed intra- and inter-organizational environments with dynamic participation by a variety of communities
 with potentially diverse and often conflicting organizational goals (as when multiple emergency services organizations
 come together to address a specific crisis)
- Semantically enabled discovery and composition of information and computing resources (e.g., grid computing) for business process integration
- Community information exchange applications, where partners send and receive messages as a means of collaborating and building shared awareness and understanding. In this case the specified ontologies may enable intelligent (e.g., policy-based) agents and/or applications to interoperate at a high-level of automation and sophistication. Support for query interoperation across multiple, heterogeneous data stores is considered an inherent part of this scenario.

While the requirements for ontologies to support these kinds of applications are extensive, key features include:

- The ability to represent situational concepts, such as player/actor role action object state. The necessity for multiple representations and/or views of the same concepts and relations.
- The separation of concerns, such as separating the vocabularies and semantics relevant to particular interfaces, protocols, processes, and services from the semantics of the domain.

Service checking that messages commit to the ontology at run time.

8.3.2 Application Generation

Traditionally, applications that support an organization or community might be internally focused. In recent years the need to partner and work across organizational, national or community boundaries has become more essential. Enabling the many diverse and unique application to work effectively together requires establishing a common view, universe of discourse, an ability to understand information exchanged and how to interact with others. These concepts and knowledge can be captured in an appropriate set of ontologies and in turn provide a formal context to enable and guide the interaction of agents, services, and/or applications that must work together. Characteristics of these communities include:

- Authoritative environments, with tighter coupling between resources and applications and in other cases, less authoritative and loosely coupled domains.
- Ontologies shared among organizations are highly controlled from a standards perspective, but may be specialized by the individual organizations that use them within agreed parameters.
- The knowledge bases are likely to be dynamically modified, augmented at run time by new policies and metadata, gathered or inferred by communities and applications using them.
- The ontologies are likely to be deeper and narrower, with a high degree of formality in their definition, focused on the specific domain of interest or concepts and perspectives related to those domains.

For example:

- Dynamic regulatory compliance and policy administration applications for security, logistics, supply, command and control, collaborative planning, or other operation requirement.
- Applications that support sharing of information between militaries, other government departments, non-government organizations and private venture organizations at the municipal, state (provincial) federal and international levels.

Requirements:

- The ontologies used by the applications may be fully specified where they interoperate with external organizations and components.
- Conceptual knowledge representing priorities and precedence operations, time and temporal relevance, domains knowledge.

8.3.3 Ontology Lifecycle

In this scenario we are concerned with domain conceptual knowledge analysis, capture, representation, and maintenance. UML modeling environments and repositories can support the rich C2 information ontology of the JC3IEDM. When combined with other domain knowledge, as one would typically capture in other DODAF/MODAF/NAF architectural views, system developers will be able to forward engineer knowledge-based applications, intelligent agents, and semantic web services for C2 operation. Thus, the ontologies and artifacts externalize critical shared domain intellectual property that must be managed to be exploited in an efficient and cost effective manner. Examples include:

- Maintenance, storage and archiving of ontologies for legal, administrative and historical purposes.
- Exchange of design data for system / service development.
- Change impact analysis.
- Test suite generation.

- Information assurance and accreditation analysis.
- Audits and controllability analysis.

Ontological information such as that provided in this specification should be included in a standard repository (e.g., ODM, CWM and MOF) and exchange format (e.g., XMI) for management, storage and archiving. This may be to satisfy legal, security or operations requirements to maintain versions and histories.

These types of applications require that Knowledge Engineers interact with Subject Matter Experts to collect knowledge to be captured. UML models provide a visual representation of ontologies facilitating interaction. The existence of meta-data standards, such as XMI and ODM, will support the development of tools specifically for Quality Assurance Engineers and Repository Librarians.

Requirements implications:

- Full life-cycle support will be needed to provide managed and controlled progression from analysis, through design, implementation, test and deployment, continuing on through the supported systems maintenance period.
- Part of the lifecycle of ontologies must include collaboration with development teams and their tools, specifically in this case configuration and requirements management tools. Ideally, any ontology management tool will also be ontology aware.
- It will provide an inherent quality assurance capability by providing consistency checking and validation.
- It will also provide mappings and similarity analysis support to integrate multiple internal and external ontologies into a federated web.
- The SOPES IEDM development approach and specification is consistent with this ontology life cycle.

8.4 Architecture

As was made clear in the previous section, ontology engineering activities will play a critical role in enabling organizations to document their information environments and migrate to enterprise architectural frameworks. As illustrated in this specification, the SOPES development strategy aligns well with the DODAF, Zachman (see Annex 1), and other families of Enterprise architecture frameworks and the tools being developed to support them.

8.5 Exchange of Complex Data Sets

Applications that may adopt the JC3IEDM are interested in the exchange of complex data set across the C2 information spectrum to support shared situational awareness and collaborative planning. The SOPES IEDM supports the description of data message structures, content and interpretation of the data, in a manner that transcends proprietary or domain specific issues.

Requirements include:

- Representation of complex objects (aggregations of parts).
- Represent the business rules and construction plans for information exchange.
- Multiple inheritances where each semantic dimension or facet can have complex structure.
- Tools to assemble and disassemble complex sets of semantically complete information.

• Facilities for mapping ontologies to create cross-references between two or more communicating domains.

8.6 Engineering Applications

The requirements for ontology development environments need to consider both externally and internally focused applications, as externally focused but authoritative environments may require collaborative ontology development.

8.6.1 Information Systems Development

The kinds of applications considered here are those that use ontologies and knowledge bases to support enterprise systems design and interoperation. They may include:

- Methodology and tooling, where an application actually composes various components and/or creates software to implement a world that is described by one or more component ontologies.
- Semantic integration of heterogeneous data sources and applications (involving diverse types of data schema formats and structures, applicable in information integration, data warehousing and enterprise application integration).
- Application development for knowledge based systems, in general.

8.6.2 Ontology Engineering

Applications in this class are intended for use by an information systems development team, for utilization in the development and exploitation of ontologies that make implicit design artifacts explicit, such as ontologies representing process or service vocabularies relevant to some set of components. Examples include:

- Tools for ontology analysis, visualization, and interface generation.
- Reverse engineering and design recovery applications.

The ontologies are used throughout the enterprise system development life cycle process to augment and enhance the target system as well as to support validation and maintenance. Such ontologies should be complementary to and augment other UML modelling artifacts developed as part of the enterprise software development process. Knowledge engineering requirements may include some ontology development for traditional domain, process, or service ontologies, but may also include:

- Generation of standard ontology descriptions (e.g., OWL) from UML models.
- Generation of UML models from standard ontology descriptions (e.g., OWL).
- Generation of information exchange policies.
- Generation of .Net and JAVA classes.
- Integration of standard ontology descriptions (e.g., OWL) with UML models.

Key requirements for ontology development environments supporting such activities include:

- Collaborative development.
- Concurrent access and ontology sharing capabilities, including configuration management and version control of
 ontologies in conjunction with other software models and artifacts at the atomic level within a given ontology,

including deprecated and deleted ontology elements.

- Forward and reverse engineering of ontologies throughout all phases of the software development lifecycle.
- Ease of use, with as much transparency with respect to the knowledge engineering details as possible from the user perspective.
- Interoperation with other tools in the software development environment; integrated development environments.
- Localization support.
- Cross-language support (ontology languages as opposed to natural or software languages, such as generation of
 ontologies in the RDF(S)/OWL family of description logics languages, or in the Knowledge Interchange Format (KIF)
 where first or higher order logics are required).
- Support for ontology analysis, including deductive closure; ontology comparison, merging, alignment and transformation.
- Support for import/reverse engineering of RDBMS schemas, XML schemas and other semi-structured resources as a basis for ontology development.

9 SOPES IEDM

9.1 Overview

The SOPES IEDM was spawned out of a larger initiative to develop a set of specifications to enhance situational interoperability across a wide range of agencies responding to natural and man-made crises. The objective of the Shared Operational Picture Exchange Services (SOPES) initiative is to enhance the ability of first responders, government, military and civilian organizations to develop and sustain a complete, timely and accurate awareness of the operational situation (Common Operational Picture). SOPES will enable users to selectively share information across and between participating organizations; providing an improved visibility of the operational environment affecting decisions and resource commitments. The intent is to provide the decision maker with relevant information in near real time and to support the challenge of tactical communication links. SOPES will also protect sensitive, private, confidential or legally significant information from general dissemination. SOPES will enable all participants within a coalition to have the same understanding of the operational scenario and environment within their area of interest.

Recent events, such as '9/11,' have reinforced a longstanding requirement for timely, efficient, accurate, and trusted sharing of operational information amongst civil, military (including coalition) and private respondents to Crisis Response Operations (CRO). To this end, the OMG C4I DTF is seeking to define a set of standards, under the Shared Operational Picture Exchange Services (SOPES) initiative, for services and capabilities to facilitate the integration of current and future management systems supporting civil and military operational management. The Information Exchange Data Model (IEDM) sought under this RFP is one in a series of RFPS that include:

- Information Exchange Data Model (focus of this RFP)
- Trusted Information Exchange Mechanism (RFP C4I-2004-06-13)
- Information Exchange Policy Management
- Logging and Auditing for Information Exchange Environments
- UML Profiles for Trusted Information Exchange.

The shared information environment envisioned by the SOPES initiative is categorized by services and/or capabilities supporting:

- A broad cross-section of organizations, including:
 - First Responders (e.g., Police, Fire Department and Emergency Medical Personnel)
 - Government Agencies (Federal, Provincial/State and Municipal)
 - Non-Government Organizations (NGOs)
 - Private Volunteer Organizations (PVOs)
 - Para-military and security agencies
 - Military (Land, maritime, air, and space)
- A shared representative common operational picture across organizations, agencies and communities of interest (e.g., situational awareness, resource management, logistics, supply, transportation, finance and decision support).

- Multiple levels of trust within and between the collaborating organizations and agencies.
- Multiple political, diplomatic, social and cultural requirements.

Capabilities supporting the protection of territory, sovereignty, population, and infrastructure from potential man-made or natural disasters, (e.g., natural disaster, medical crisis, terrorist attacks, military operations); where, protection includes:

- Preparation
- Detection
- Prevention
- Response
- Recovery

The C4I DTF is working with other OMG Special Interest Groups (SIGs), Domain Task Forces (DTFs) and Platform Task Forces (PTFs) to address many related requirements and technologies complementing the SOPES initiative; including Security, Radio operation and control, Real-time Data Exchange and Quality of Service (QOS). Wherever possible the C4I DTF directs respondents to integrate existing and evolving standards into their submissions for the SOPES initiative.

9.2 SOPES PIM

The SOPES PIM comprises four packages:

- 1. Diagrams. Encapsulating the UML Representations of the Transactional Classes comprising the transactional ontology (data patterns and business rules) for the JC3IEDM.
- 2. Foundation. Encapsulating the Entity and Wrapper classes derived from the MIP Information Resource Dictionary (MIRD). The Foundation also provides a set of class models which map the Logical definition (Wrapper Classes) Annex B. The physical definition of the entities and attributes are provided in the UML model (provided), in the JC3IEDM Specification and in the MIP Information Resource Dictionary (normative reference for the JC3IEDM). The physical definitions were specifically excluded from this specification as they are central to the JC3IEDM.
- 3. Transactionals. The core of this specification, the transactional classes contain the construction plans for the JC3IEDM Transactional Model Chapter 10, with details provided in Annex 3.
- 4. Semantics. Exemplar (non-normative) models for representative semantics are rprovided (Chapter 11.). These models illustrate to CoI developers and users how Transactionals are combined to describe the IERs for a community.

9.3 Organization of the SOPES IEDM PIM

The SOPES IEDM Meta-model uses packages and a hierarchical package structure to control complexity, promote understanding, and support reuse. The model elements are contained in the following packages.

Foundation: includes the "WRAPPER" classes, which provides the object wrappers for each of tables comprising the JC3IEDM. These "Wrapper" classes form the foundation for the transactional ontology described in this specification.

Transactionals: includes the "TRANSACTIONAL" models which describe the ontological rules for the database transactions specified for the JC3IEDM. The models are grouped into packages that align to the logical information areas

described in the JC3IEDM Specification:

- Action
- Capability
- Context
- Control Feature
- Facility
- · Geographical Feature
- Holdings
- Location
- Materiel
- Meteorological Feature
- Object Item
- Object Type
- Organization
- Person
- Plans and Orders
- Report

The Transactional Artifact constrains the construction of allowable database transactions based on the JC3IEDM referential integrity rule and the business rules specified in the JC3IEDM Specification.

Semantics: include the "SEMANTIC" Models which constrain the construction of a semantically complete information or business object as defined by the MIP community of interest (CoI). Note that these semantic models form a subset of the semantic constructs, which can be constructed using the JC3IEDM Transactional Artifacts.

9.4 Modeling Conventions

In this section we present some of the modeling conventions used in this specification, including the naming conventions and the use of the Identifier and Watch-Point Tags.

Naming Convention

The naming convention used in this specification are based, as practical, on those used in the JC3IEDM specification (see MIP document JC3IEDM - Annex H - Class words-DMWG-Edition 3. 1c).

Wrappers

The names for the Wrappers are derived through a simple modification of the logical names of the Entities in the JC3IEDM. The logical names of the Entities in the JC3IEDM are written in upper-case letters and distinct words in the

name are separated by hyphens. The Wrapper name is derived by first converting the logical name to Upper Camel Form (in which the first letter of each word is capitalized), and secondly removing all hyphens and allowing no spaces. For example, the name of the Wrapper derived from the Entity with the logical name ABSOLUTE-POINT would be AbsolutePoint.

Transactionals

The Transactionals are named for their focus. This is normally the Wrapper that is designated as the Identifier of the Transactional (see below). The Transactional name is derived through a simple modification of this Wrapper's name. The Transactional name retains the Upper Camel Form of the Identifying Wrapper and all distinct words in the name are separated by underscores (in a sense replacing the hyphens found in the logical names of the Entities). Finally, any occurrence of the word 'Association' is shortened to 'Assoc.' For example, if the Wrapper AbsolutePoint was the focus (or Identifier) of a Transactional (and it is) the name of the Transactional would be Absolute_Point. In the case of the Wrapper ActionFunctionalAssociation, which is also the focus of a Transactional, the name of the Transactional would be Action Functional Assoc.

When the Transactional links an object-item to the independent location area of the JC3IEDM data-model, the word Position is appended to the name of the Transactional (e.g., Facility_Position).

In those instances where the logical name of an Entity is comprised of a single word (e.g., PERSON), the derived name of the Wrapper will also consist of a single word (i.e., Person). The algorithm by which the Transactional names are derived would result, as well, in the same single-word name for the Transactional. To avoid the confusion that may result, single-word Transactionals have the word Item appended to their names (Person Item).

In the case of the three sub-types of Features (Control, Geographic and Meteorological), it was felt that the focus should be on the Feature itself, so the names were used without underscores or spaces (e.g., ControlFeature_Status, GeographicFeature_Position, or MeteorologicalFeature_Item)

Semantics

The Semantics are named for their topic or subject area formed by the grouping of Transactionals. These tend to be the aspects of the ontology that are of primary importance to the users. In the JC3IEDM, there are Semantic Artifacts defined for each of the five sub-types of Object_Item and Plans and Orders among others. The name is formed by appending an underscore and SA to the topic area (e.g., Organisation SA or ControlFeature SA).

9.4.1 Attributes

Attributes in Wrappers

The names of the attributes used in the Wrappers are derived from the logical names of the attributes in the corresponding Entities in the JC3IEDM. The logical names of the attributes in the Entities are written in lower-case letters, and distinct words in the name are separated by hyphens. The Wrapper's attribute name is derived by first converting the logical name to Lower Camel Form (in which the first letter of each word is capitalized, except for the first word), and secondly

removing all hyphens and allowing no spaces. When logical names of the attributes in the Entities begin with the Entity name, that portion is omitted from the corresponding attribute name that will appear in the Wrapper. For example, the logical name of the first attribute in the Entity ABSOLUTE-POINT is 'absolute-point-id,' so the first attribute in the Wrapper AbsolutePoint would be 'id.'

It is our intention to change the naming convention for the names of the attributes in the Wrappers (in the future we will simply use the logical field names that appear in the JC3IEDM). This change will be reflected in all future releases of the

SOPES standard, but for the current release we continued to use the names produced by the above naming algorithm.

Attributes in Transactionals

In the current release we have not included attributes in Transactionals.

An attribute in a Transactional would contain data promoted from an attribute in a Wrapper, or data resulting from an operation performed on one or more attributes in one or more Wrappers. The name of the attribute would be derived in a manner to indicate what the attribute held and how it was related to the source data.

Attributes in Semantics

In the current release we have not included attributes in Semantics. It is assumed that all attributes contained in the subtended Transactionals are included in the Semantic.

9.4.2 Identifiers and WatchPoints

All Transactional Artifacts have a focus. This focus is a Wrapper and the reason the artifact exists. Often the focus is a Wrapper with a name that is similar to that of the Transactional_Artifact. For example the Transactional Artifact Material_Status has as its focus the Wrapper MaterialStatus. The Wrapper that is the focus of a Transactional Artifact is known as the Identifier.

Some Transactional Artifacts are designed around a Watch-Point Wrapper. These artifacts comprise far less than half of the total number of Transactional Artifacts that have been defined in this specification. A Watch-Point Wrapper is one in which a change to its corresponding Entity (e.g., the insertion of a new record) is of high importance in the Command and Control environment. Watch-Point Entities are those that are monitored (watched) for changes. Transactional Artifacts that are designed around a Watch-Point Wrapper also have an Identifier Wrapper.

The change in any status of an environmental object is one of these changes of interest. Consequently, we might anticipate that the Material_Status Transactional Artifact introduced above has a Watch-Point Wrapper. In fact it does, the Watch-Point Wrapper is ObjectItemStatus, which has the corresponding Entity OBJECT-ITEM-STATUS. Any changes to the Entity OBJECT-ITEM-STATUS are of interest in the Command and Control environment. If the Object_Item who's status changed was a Material Item, then the Material Status Transactional Artifact would carry that information.

In a Command and Control environment the interest is on changes to Plans and Orders, or to the type, position, or status of Object-Items in the operational environment. The information typically exchanged in the operational environment is of this dynamic nature. Since information of this nature is encapsulated in Watch-Point Transactional Artifacts, it is the Watch-Point Transactionals that constitute the primary message traffic.

While the message traffic consists of both Watch-Point and Identifier Transactional Artifacts, it is the presence of the Watch-Point Entities in the messages that trigger the shared operational picture behaviour.

9.4.3 Stereotypes

This Specification uses the following stereotypes as part of the modeling profile. These are explained at the beginning of Chapter 9 and Annex A:

- Semantic
- Transactional
- Wrapper

• JC3 v3-1 entity

9.4.4 OCL

Object constraint language is used to constrain navigation (Chapter 10) on a containment arc to assure the correct aggregation of subtended element in an information construct and to describe the navigation/construction plan (Annex C) derived from the UML. An exemplar for the use of navigation constraints is illustrated in Figure 9.3.

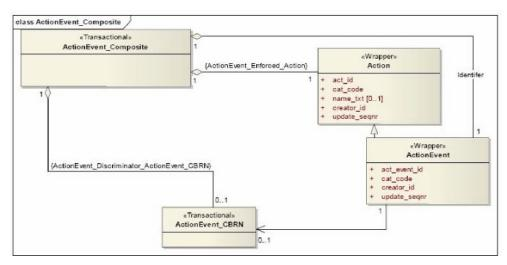


Figure 9.3 - OCL Example

Table 9.1 provides an example of the OCL used to constrain navigations:

Table 9.1

| Constrain | Details | |
|--|---|--|
| ActionEvent_Discriminator_ActionEvent_CBRN | inv: self.ActionEvent.action-event-category-code='CBRN' | |
| ActionEvent_Enforced_Action | inv: self.Action.action-category-code='ACTEV' | |

Additional details on the formal use of OCL in the model is provided in Annex A.

9.4.5 Class

Conforming to standard UML notation, classes are represented in diagrams as rectangular boxes with three horizontal sections containing the class name, attributes, and operations, respectively, from top to bottom. Classes defined in the

current SOPES IEDM are shown with all their attributes and operations visible. The Semantic Artifacts, Transactional Artifacts, Wrappers and JC3 _v3-1 _entities are all Classes, differentiated by Stereotypes. The modeling profile used the following elements of the UML Class Model Profile:

- Attributes: The Attributes of a Class describe the data contained in an object of the class. These appear in the second or middle compartment of the class icon.
 - **Operations**: The operations of a Class define the ways in which objects of the Class may interact. These appear in the bottom or third compartment of the Class icon.
 - Associations: The associations on a express the relationships between the Classes. It is represented as a solid line
 between the two Class icons. Occasionally the association has a label to express the intent or nature of the association
 and improve the readability of the Class Diagram.
- **Navigability of the Association**: Navigability is shown by the use of arrows on the Associations. When an association is navigable in both directions, no arrows are shown.
- **Multiplicity of the Association**: In UML, multiplicities are specified by numerically annotating the ends of the association with a lower bound that is greater or equal to zero and an upper bound that is greater or equal to the lower bound. The upper bound may be unbounded, which is indicated by an asterisk. The lower and upper bounds are normally separated by two periods.
- Composition and Aggregation Associations: These associations are used to indicate that an object of one class is part of an object of another class. Composition is a special kind of aggregation in which the whole strongly owns the parts.
 - Qualified Associations: These are association to which a constraint has been applied.

9.4.6 JC3IEDM Domain Model

Document how the JC3IEDM domains and Business rules are modeled in this specification, Annex A.

9.5 Foundation

The foundation is a collection of meta-model packages that contain model elements representing concepts and structures that are shared by other SOPES packages. The foundation packages provide the link between the higher-level semantic and transactional models and the underlying information model comprising the JC3IEDM.

9.5.1 Organization of Foundation

The SOPES IEDM uses packages to control complexity and create subject area groupings for interrelated classes. The foundation is a collection of packages that are described together because they provide and common foundation for all other packages and establish the linkage to the underlying JC3IEDM.

Organizing the foundation in this manner allows other model packages to be understood and used independently of each other without sacrificing their common purpose.

The foundation Packages include:

Entities. This package includes the meta-classes derived from the JC3IEDM version 3.1 (January 2007). Each carries
the stereotype "JC3-V3-1c_entity" identify that it was derived from the JC3IEDM version 3.1 c. This designation will

aid in the management of future configuration of the SOPES models and the identification of changes between versions. The Entities represent the naming convention of the MIP JC3IEDM Physical Model.

- Wrappers. The package includes the wrapper classes, which inherit the meta-definitions of its corresponding "JC3-V3-1_entity" meta-class. The wrapper classes describe the structure of an object single instance (or row entry in the JC3IEDM) in a SOPES compliant runtime environment. The "Wrappers" represent a one to one mapping to the "entities" utilizing the naming convention of the MIP JC3IEDM Logical Model. Once this mapping is complete, the remainder of the mapping utilizes the MIP JC3IEDM Logical Names.
- Initial_Mappings. The package contains a set of diagrams that map the associations between the JC3IEDM entity
 classes and the Wrapper Classes that form the foundation of the SOPES Transactional Ontology. These diagrams are
 derived from the MIP Information Resource Dictionary.

NOTE: The initial set of foundation classes are provided as a separate word file (2007062 1_foundation_classes.doc) for this initial submission. There is some thought of presenting them in an attachment as they represent several hundred pages.

9.5.2 Creating the "Wrapper Classes"

The Enterprise Architect Model was bulk loaded from the MIP Information Resource Dictionary (MIRD) using the following rules:

- If the attribute name is preceded by the entity table name then the entity table name part of the attribute name is stripped off. (Ex: entityName: AIRFIELD-TYPE full attribute name: airfield-type-use-category-code stripped attribute name: use-category-code; If only part of the entity name is present no change is performed).
- Short forms within the attribute name are resolved using name_txt column value for the corresponding attribute in the ENT table. (Ex: attr name: surf_dep_qty name_txt column value: surface-deposition-quantity All short forms are expanded likewise).

All hyphenation is removed and the name is rendered in lower camel case (standard java. variable naming convention).

10 Transactionals

The SOPES Model has been divided into packages to aid in the readability and usability of the specification. This section defines a community independent set of reusable data patterns, based on the JC3IEDM, supporting situational awareness, response coordination and collaborative planning. These patterns cover the following 16 subject areas:

- Actions
- Capabilities
- Context
- Control Features
- Facilities
- Geographical Features
- Holdings
- Locations
- Materiel
- Meteorological Features
- · Object Item
- Object Type
- Organization
- Personnel
- Plans & Orders
- Reporting

The MIP JC3IEDM Main document referred to in Chapter 3 provides many examples of how to use the JC3IEDM in subject areas.

The Class Attributes in the section diagrams are defined in Annex B. Each Wrapper contains a creator-id and update-seqnr (update sequence number) both are transactional metadata required by the MIP DEM and may have no bearing on the semantics of the associated transactional or community semantic.

10.1 Action

This package focuses on information exchange policy related to defining and specifying an action in terms of JC3IEDM information elements.

$10.1.1 \boldsymbol{Action_Context}$

The Action_Context Transactional Artifact captures information that associates an individual action with a defined context. Frequently the context will specify the conditions that must precede the action or those that should follow as a result of it.

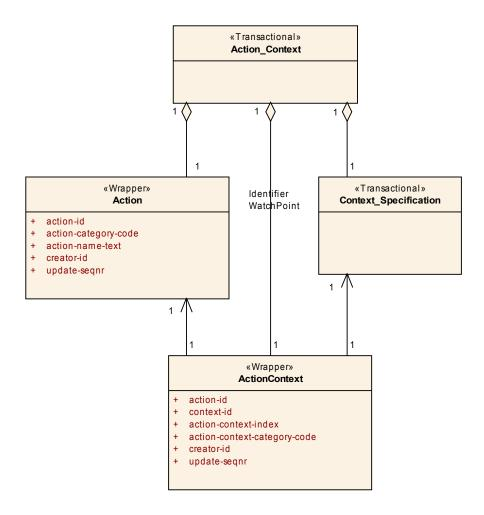


Figure 10-1 - Action Context

10.1.2 Action_Context_Status

The Action_Context_Status Transactional Artifact captures information regarding the status of the association between an individual action and a defined context as perceived by the establishing organization. The status is used to indicate the beginning and termination times of the association.

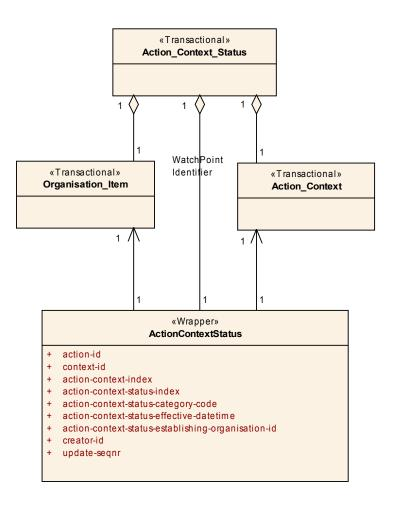


Figure 10-2 - Action Context Status

10.1.3 Action_Effect

The Action_Effect Transactional Artifact captures information that specifies the perceived effects of an individual action (planned or realized) against a specified battle-space object or its class (i.e. Object_Items and Object_Types). The domain values include terms such as: captured, destroyed, neutralized, etc. The transactional encloses the Action_Effect_Item and Action_Effect_Type Transactional Artifacts that further refine the effects of the action in terms of objects and types against which the action had an effet (not necessarily the objectives of the action).

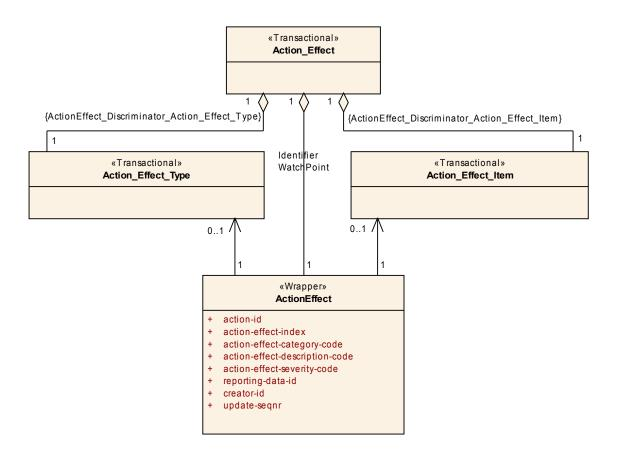


Figure 10-3 - Action_Effect

10.1.4 Action_Effect_Item

The Action_Effect_Item Transactional Artifact captures information that specifies the perceived effects of an individual action (planned or realized) against a specified battle-space object. The domain values include terms such as: captured, destroyed, neutralized, etc. The effects of the action may relate to objects that were not necessarily the objectives of the action.

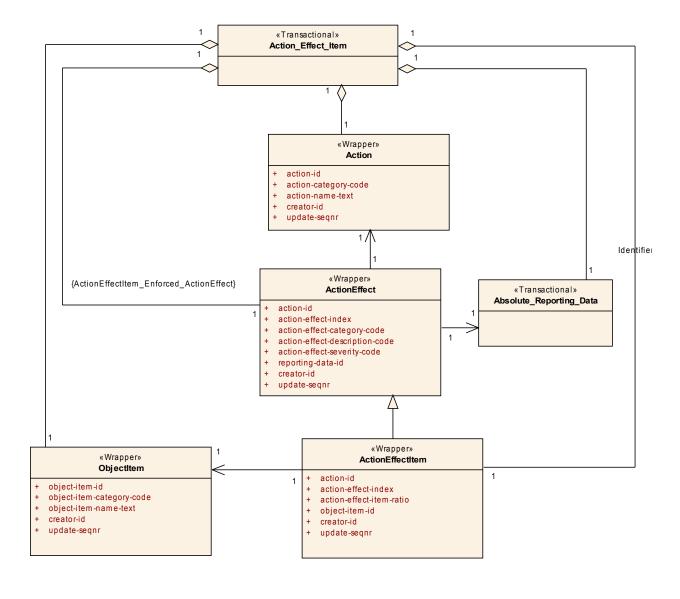


Figure 10-4 - Action Effect Item

10.1.5 Action_Effect_Type

The Action_Effect_Type Transactional Artifact captures information that specifies the perceived effects of an individual action (planned or realized) against a specified type of battle-space object. The domain values include terms such as: captured, destroyed, neutralized, etc. The effects of the action may relate to objects that were not necessarily the objectives of the action.

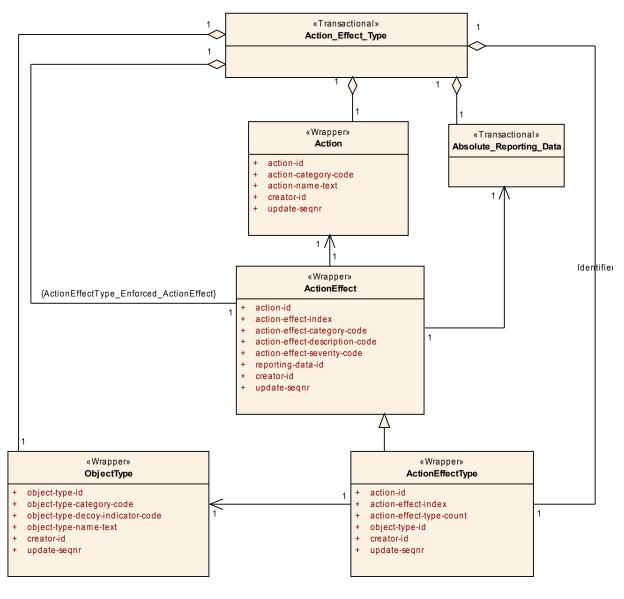


Figure 10-5 - Action_Effect_Type

10.1.6 ActionEvent_CBRN

The ActionEvent_CBRN Transactional Artifact captures information regarding action events that involve chemical, biological, radiological, or nuclear materiel individually or in combination.

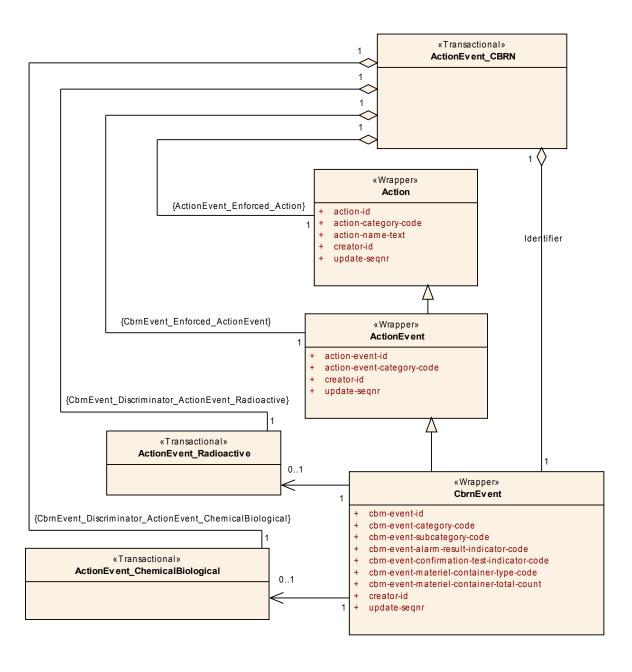


Figure 10-6 - ActionEvent CBRN

Action10.1.7 Event_ChemicalBiological

The ActionEvent_ChemicalBiological Transactional Artifact captures information regarding action events that involve chemical or biological materiel.

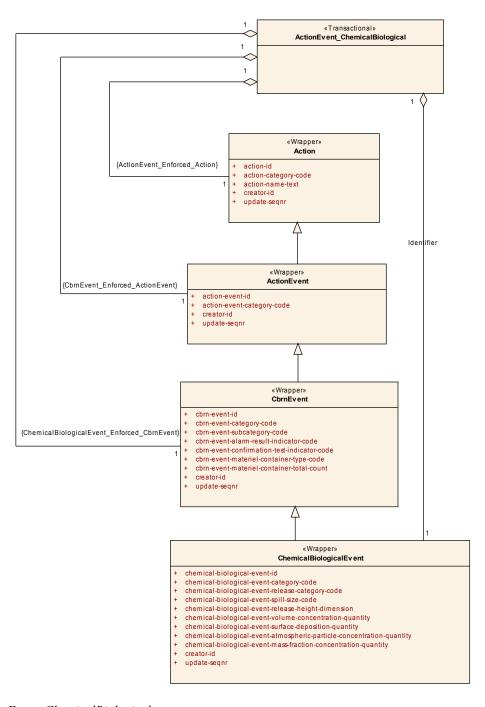


Figure 10-7 - ActionEvent_ChemicalBiological

10.1.8 ActionEvent_Composite

The ActionEvent_Composite Transactional Artifact captures information regarding events (a subtype of action) that simply occur (often unforeseen) and need to be captured because they are of military significance. The event may be political, economic, environmental, or a disaster of some type, but the events of primary military interest are those that involve the use of chemical, biological, radiological or nuclear materiel individually or in combination.

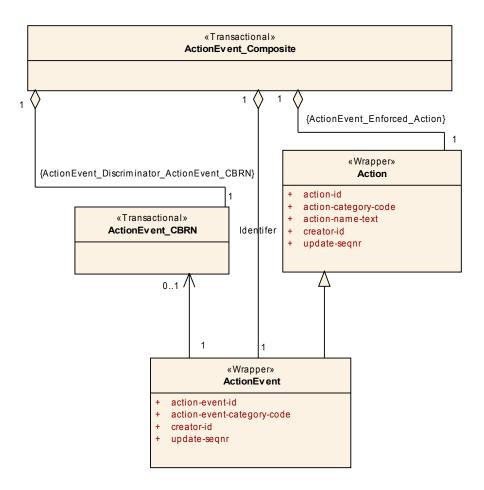


Figure 10-8 - ActionEvent Composite

10.1.9 ActionEvent_Detail

The ActionEvent_Detail Transactional Artifact captures supplemental information about an action event. The transactional encloses both the ActionEvent_Composite Transactional Artifact to relate the details of the action event to the event itself, and the Absolute Reporting Data Transactional Artifact in which information about the details is captured.

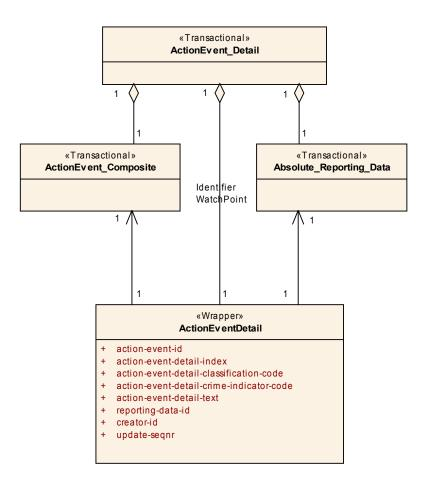


Figure 10-9 - ActionEvent Detail

10.1.10 ActionEvent_Nuclear

The ActionEvent_Radioactive Transactional Artifact captures information regarding CBRN action events that involve radioactive nuclear materiel or nuclear detonation.

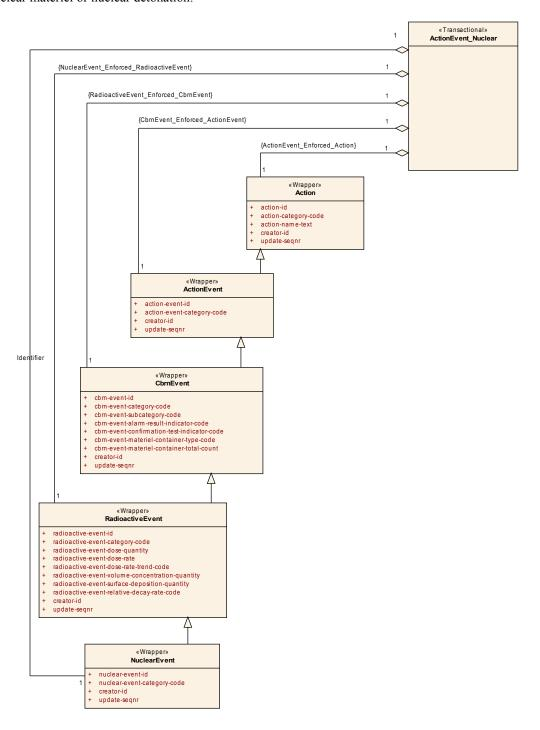


Figure 10-10-10-ActionEvent Nuclear

10.1.11 ActionEvent_NuclearWeapon

The ActionEvent_NuclearWeapon Transactional Artifact captures information regarding nuclear action events that involve the detonation of a nuclear device.

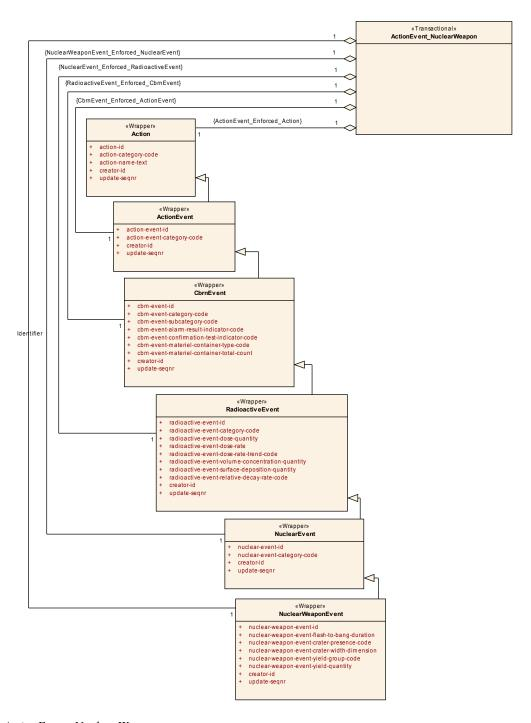


Figure 10-11 - ActionEvent_NuclearWeapon

10.1.12 ActionEvent_Radioactive

The ActionEvent_Radioactive Transactional Artifact captures information regarding CBRN action events that involve radioactive materiels.\

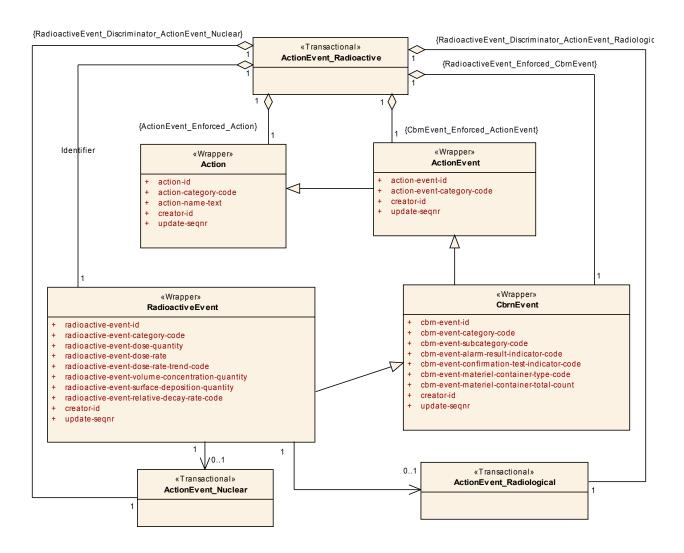


Figure 10-12 - ActionEvent_Radioactive

10.1.13 ActionEvent_Radiological

The ActionEvent_Radiological Transactional Artifact captures information regarding radioactive action events that involve radioactive materiels but do not involve nuclear materiel or nuclear detonation.

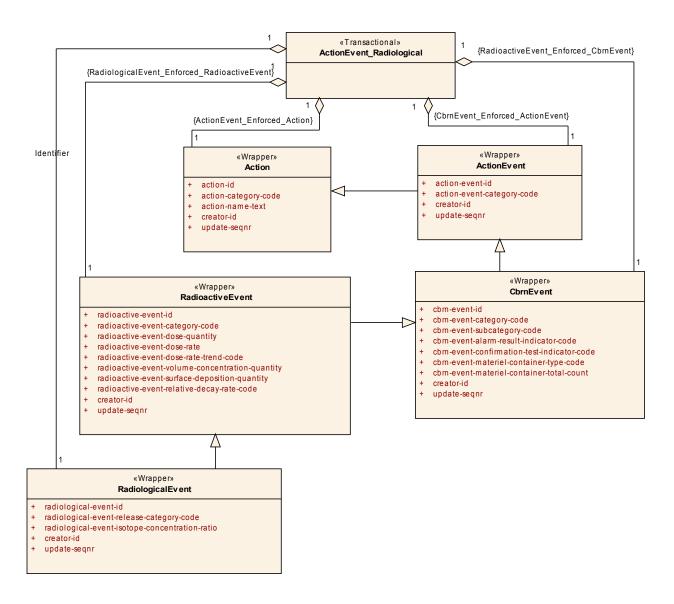


Figure 10-13 - ActionEvent Radiological

10.1.14 ActionEvent_Status

The ActionEvent_Status Transactional Artifact captures the perceived appraisal of the actual progress of a specific action event as determined by the reporting organization. The transactional encloses both the ActionEvent_Composite Transactional Artifact to relate the status of the action event to the event itself, and the Absolute_Reporting_Data Transactional Artifact in which information about the estimate is captured.

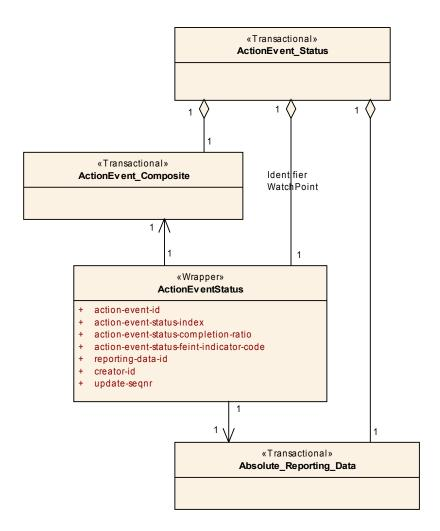


Figure 10-14 - ActionEvent_Status

10.1.15 Action_Functional_Assoc

The Action_Functional_Association Transactional Artifact captures information regarding the functional association (dependency) between a pair of individual actions. These provide a means to create more complex sets or hierarchies of activities, such as those represented by an operational plan or order. Examples of functional associations include: is a prerequisite for, is an alternative to, is the cause of, etc.

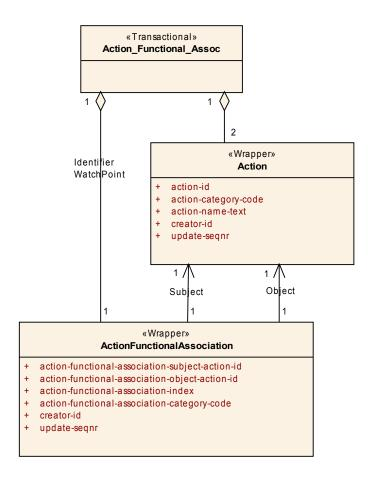


Figure 10-15 - Action Functional Assoc

10.1.15 Action_Location

The Action_Location Transactional Artifact captures information that associates an individual action with a location, enabling the geographic position of the action to be specified, independently of the positions of the resources or objectives (both Object_Items) involved in the action. The Action_Location Transactional Artifact encloses the Absolute_Reporting_Data Transactional Artifact in which information about the association is captured.

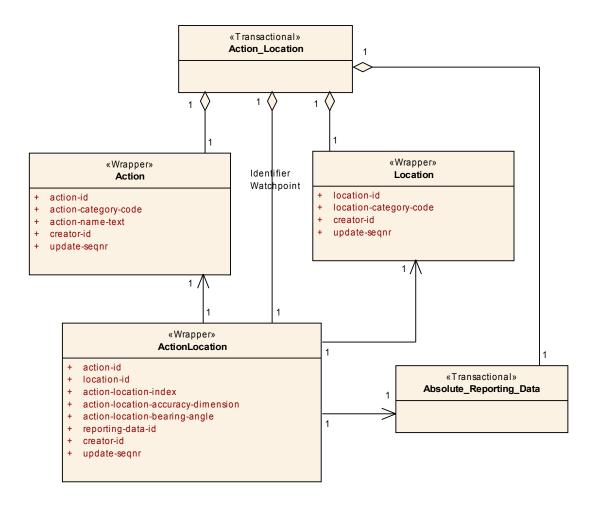


Figure 10-16 - Action_Location

10.1.17 Action_Objective

The Action_Objective Transactional Artifact captures information that specifies the focus of an individual action (planned or realized) in terms of the involved Object_Items, Object_Types, or Action_Tasks. Each of these subtypes of ActionObjective is enclosed and defined in a separate Transactional Artifact. As well, the Action_Objective Transactional Artifact encloses the Organisational_Item Transactional Artifact that captures information pertaining to the organization that authorized the execution of the action.

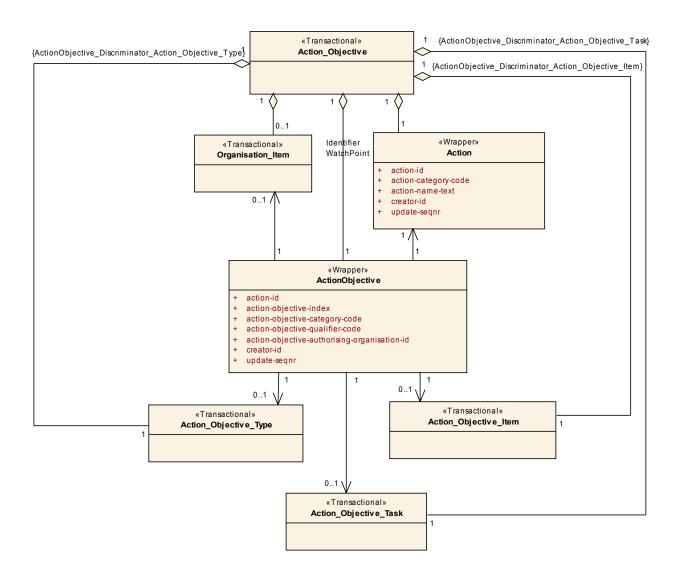


Figure 10-17 - Action_Objective

10.1.18 Action_Objective_Item

The Action_Objective_Item Transactional Artifact is a support transactional for Action_Objective and captures information about the focus of an individual action (planned or realized)- a subtype of battle-space object (an Object_Item) . The information captured also includes the method by which the Item was/is to be located at a given time for the benefit of the using organization when the Item is a Target. Consequently, this Transactional Artifact encloses the Organisational_Item Transactional Artifact in order to capture the information pertaining to the using organization.

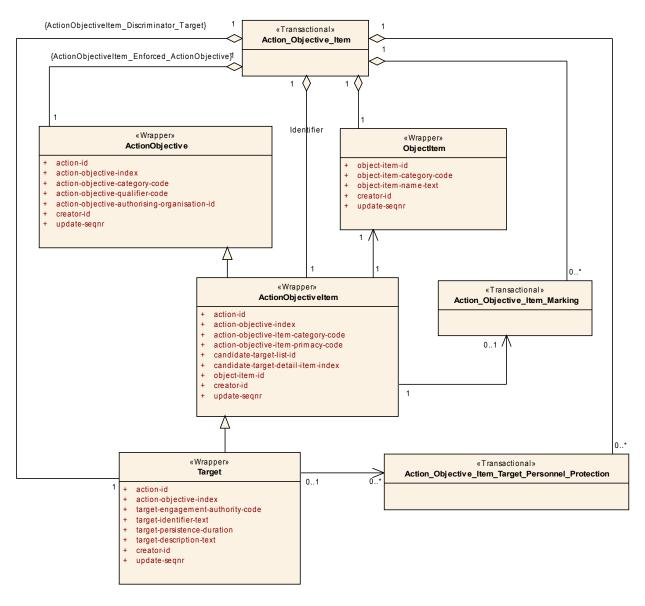


Figure 10-18 - Action Objective Item

10.1.19 Action_Objective_Item_Marking

The Action_Objective_Item_Marking Transactional Artifact is a support transactional for Action_Objective and captures information about a specific Target - a subtype of battle-space object (an Object_Item) that is the focus of an individual action (planned or realized). The information captured also includes the method by which the target was/is to be located (e.g. Flare, Laser, Radio Beacon, etc.) at a given time for the benefit of the using organization. Consequently, this Transactional Artifact encloses the Organisational Item Transactional Artifact in order to capture the information pertaining to the using organization.

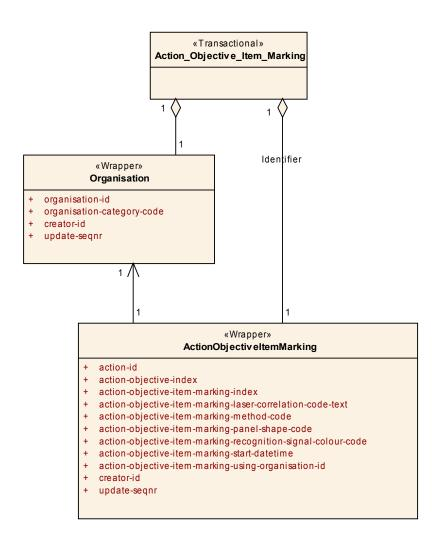


Figure 1010-19 - Action Objective Item Marking

10.1.20 Action_Objective_Item_Target_Personnel_Protection

The Action_Objective_Item_Target_Personnel_Protection Transactional Artifact is a support transactional for Action_Objective and captures information about the general protective posture with regard to the first and second volleys for a specific target and any changes in the state of this posture between these volleys. The protective posture refers to the states such as standing, prone, dug-in, and under cover.

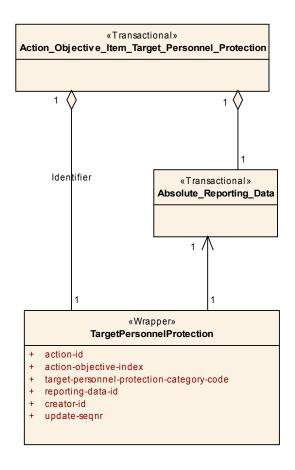


Figure 10-20 - Action_Objective_Item_Target_Personnel_Protection

10.1.21 Action_Objective_Task

The Action_Objective_Task Transactional Artifact is a support transactional for Action_Objective and captures information about the operation of a specific ActionTask that accomplishes the objective of the specific action.

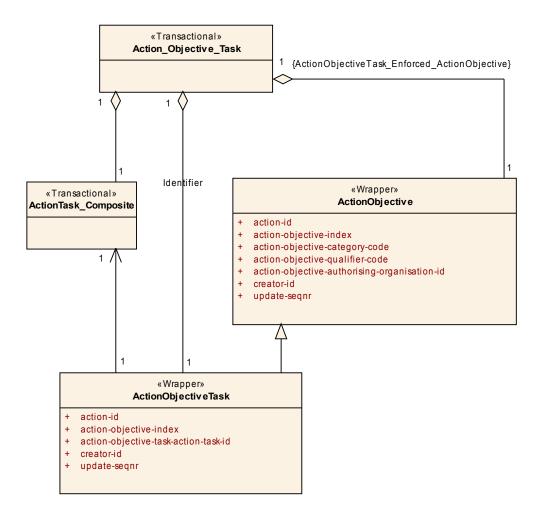


Figure 10-21 - Action Objective Task

10.1.22 Action_Objective_Type

The Action_Objective_Type Transactional Artifact is a support transactional for Action_Objective and captures information about the primary type of item that is the focus of an individual action (planned or realized). In the case of a target (e.g. armored fighting vehicles) the transactional also captures details of the imagery products (e.g. scale) that were/will be obtained from the reconnaissance operations involving these targets.

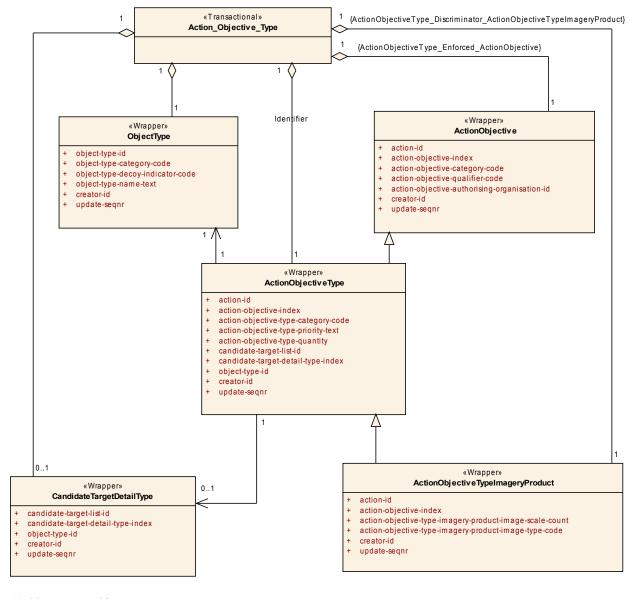


Figure 10-22 - Action Objective Type

10.1.23 Action_Reference_Assoc

The Action_Reference_Assoc Transactional Artifact captures information regarding the nature of the relationship between a specific action and a specific reference. For example, the action may be changed, defined, directed, etc. by different references. Because the reference information may have a security classification, this information is also included in this transactional.

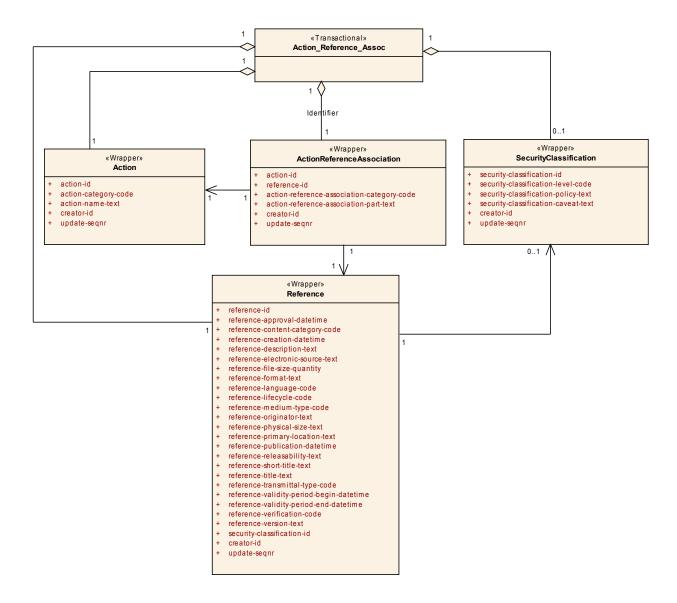


Figure 10-23 - Action_Reference_Assoc

10.1.24 Action_Required_Capability

The Action_Required_Capability Transactional Artifact captures information regarding the capability required of a resource for a specific action. The set of possible capabilities is specified in the support Transactional Artifact Capability_Composite, which is consequently, enclosed in this transactional Artifact.

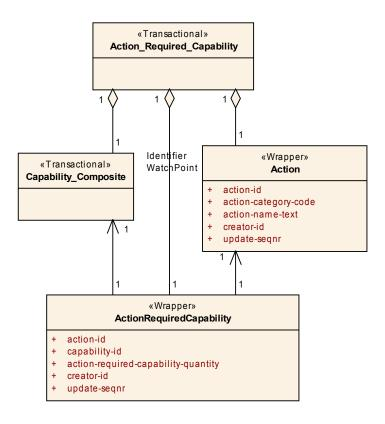


Figure 10-24 - Action Required Capability

10.1.25 Action_Resource

The Action_Resource Transactional Artifact captures information regarding the resources (Object_Items or Object_Types) that have been specified as things executing, things being used in or allocated to, or things whose use is qualified in some way in carrying out a specific action. This transactional encloses the Organisation_Item Transactional Artifact in order to capture the information pertaining to the organization that authorized the use of the resource in the action.

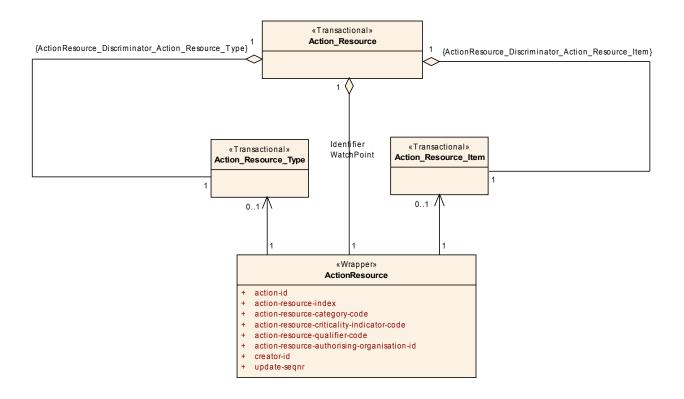


Figure 10-25 - Action Resource

10.1.16 Action_Resource_Employment

The Action_Resource_Employment Transactional Artifact captures information regarding the procedure for using a specific resource (Object_Items or Object_Types) for a specific action, with or without dependence on a specific action-objective. The transactional encloses both the Action_Resource Transactional Artifact to capture details of the resource, and the Action_Objective Transactional Artifact to capture the details of the target.

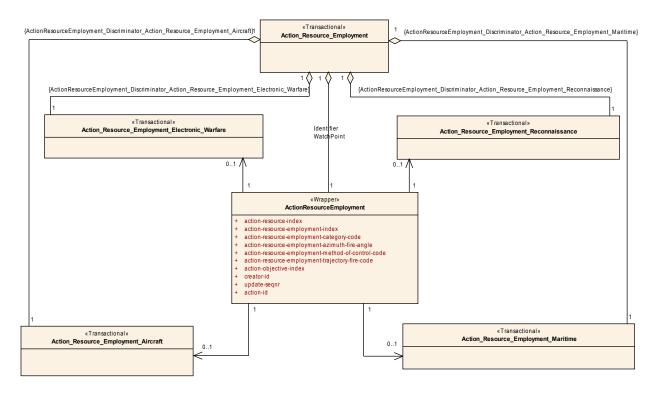


Figure 10-26 - Action_Resource_Employment

10.1.27 Action_Resource_Employment_Aircraft

The Action_Resource_Employment_Aircraft Transactional Artifact captures information regarding the procedure that guides the use of an action-resource that is capable of atmospheric flight.

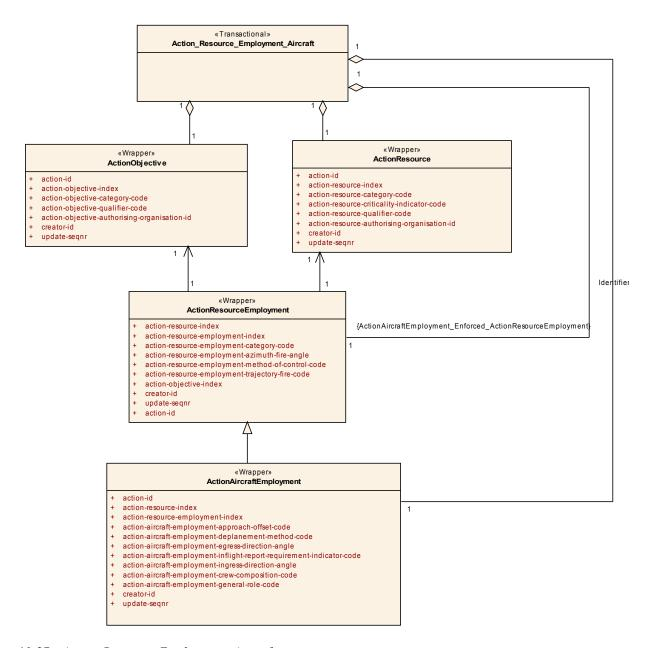


Figure 10-27 - Action_Resource_Employment_Aircraft

10.1.28 Action_Resource_Employment_Electronic_Warfare

The Action_Resource_Employment_Electronic_Warfare Transactional Artifact captures information regarding the technique used by an action-resource for Electronic Warfare by electronic or mechanical means.

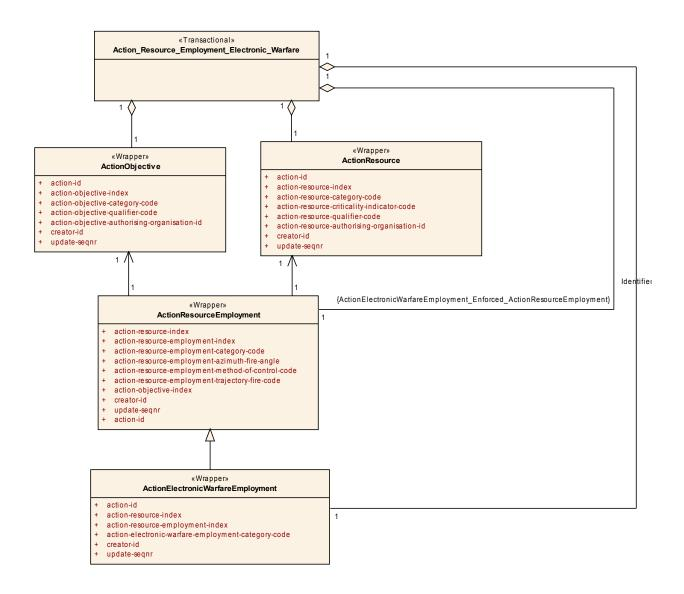


Figure 10-28 - Action Resource Employment Electronic Warfare

10.1.29 Action_Resource_Employment_Maritime

Transactional Artifact captures information regarding the procedure that guides the use of an action-resource in a maritime environment.

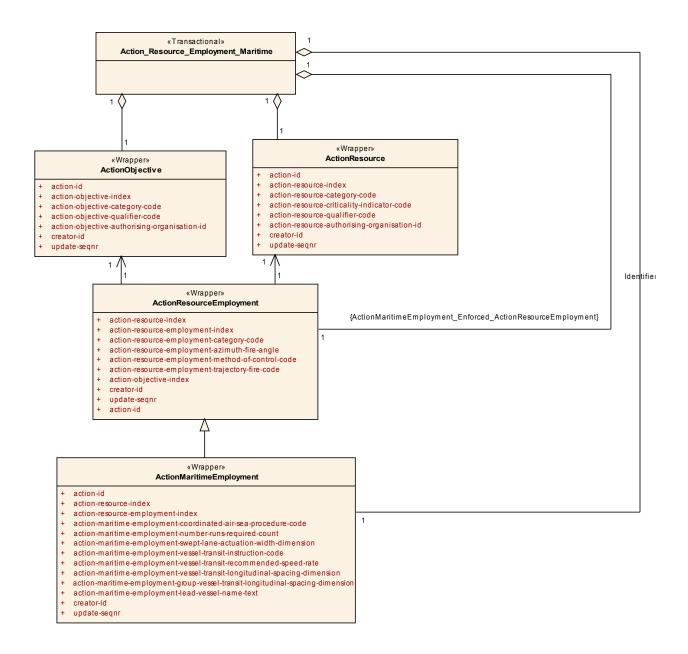


Figure 10-29 - Action Resource Employment Maritime

10.1.30 Action_Resource_Employment_Reconnaissance

The Action_Resource_Employment_Reconnaissance Transactional Artifact captures information regarding the parameters that guide the use of an action-resource that is employed in a reconnaissance role.

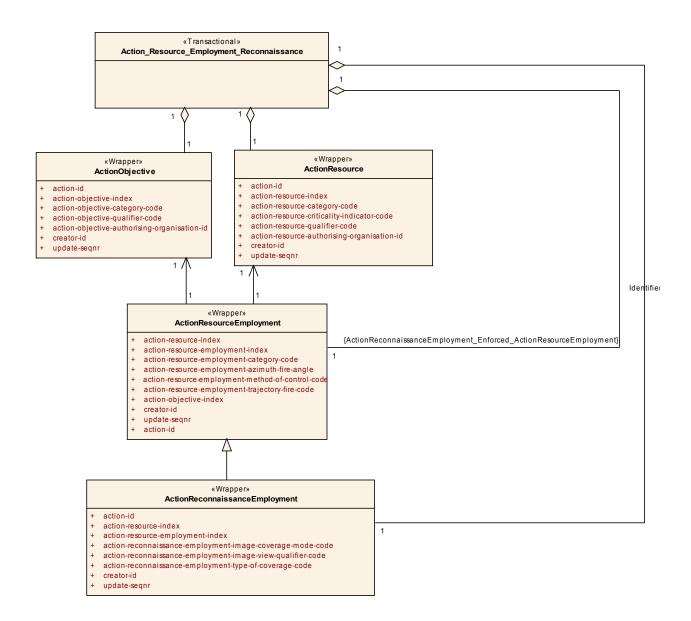


Figure 10-30 - Action Resource Employment Reconnaissance

10.1.31 Action_Resource_Item

The Action_Resource_Item Transactional Artifact captures information regarding the resources (Object_Items) that have been specified as things executing, things being used in or allocated to, or things whose use is qualified in some way in the conduct of a specific action.

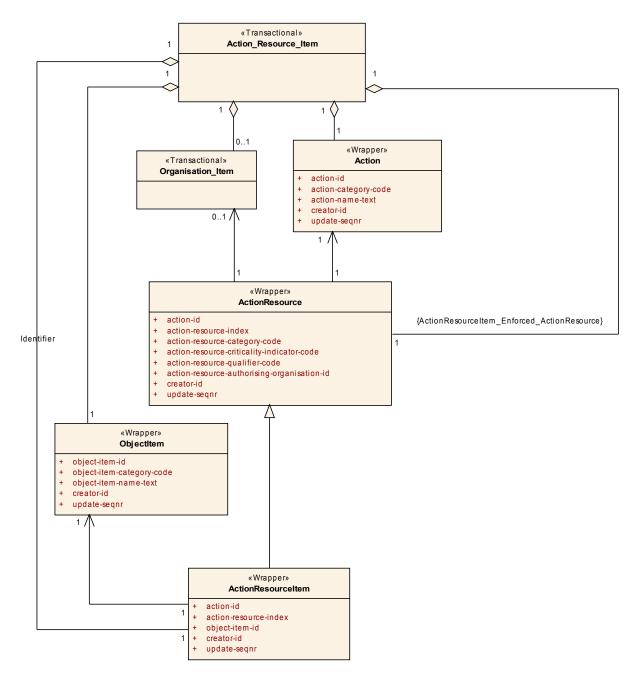


Figure 10-31 - Action Resource Item

10.1.32 Action_Resource_Type

The Action_Resource_Type Transactional Artifact captures information regarding the resources (Object_Types) that have been specified as things executing, things being used in or allocated to, or things whose use is qualified in some way in the conduct of a specific action.

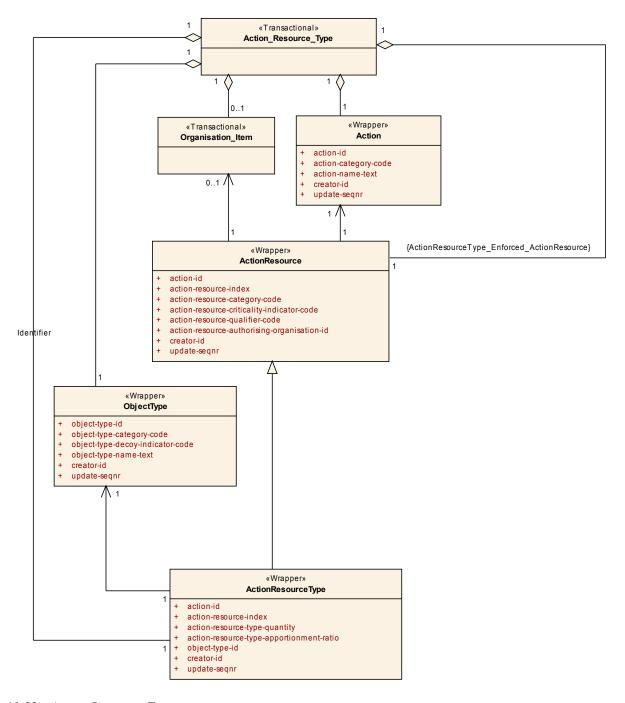
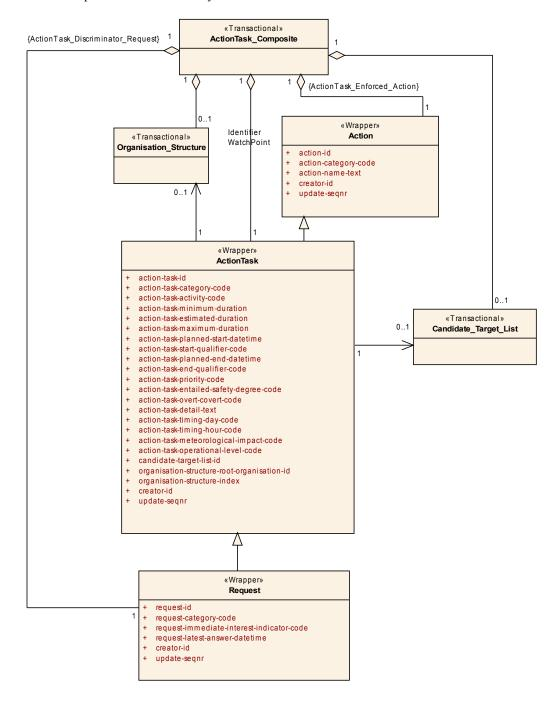


Figure 10-32 - Action_Resource_Type

10.1.33 ActionTask Composite

The ActionTask_Composite Transactional Artifact captures the planning details of a specific action or activity (planned or realized), such as those typically found in plans, orders and requests. A request is a type of ActionTask normally soliciting information about an activity, situation, or entity. Requests for reconnaissance and surveillance information are supported by this transactional, as is a CandidateTargetList that contains the objective of the activity. The transactional encloses the Organisational_Structure Transactional Artifact to capture information about the structure of the organization or task force established to conduct the specific action or activity.



10.1.34 ActionTask_Status

The ActionTask_Status Transactional Artifact captures the perceived appraisal of the planning and execution progress of a specific action task as determined by the reporting organization. The transactional encloses both the ActionTask_Composite Transactional Artifact to relate the status of the action task to the action itself, and the Absolute_Reporting_Data Transactional Artifact in which information about the progress estimate is captured.

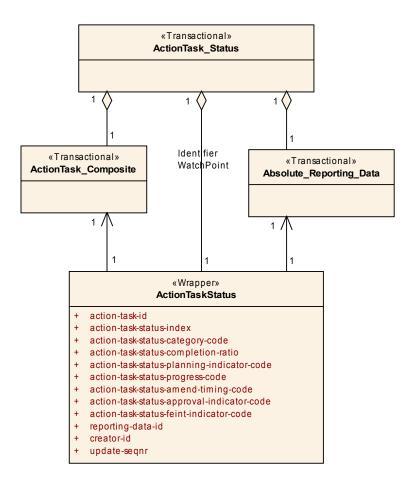


Figure 10-34 - ActionTask Status

10.1.35 ActionTask_ROE

The ActionTask_ROE Transactional Artifact captures the engagement rules (mandatory guidance specified) that apply to the execution of a specific action or activity. The rules are authorized by an authorizing organization, which is also included in the transactional.

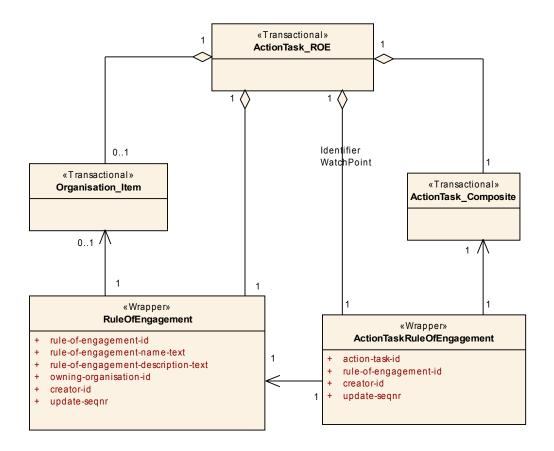


Figure 10-35 - ActionTask ROE

10.1.36 Action_Temporal_Assoc

The Action_Temporal_Association Transactional Artifact captures information regarding the temporal association (dependency) between a pair of individual actions. These provide a means to create more complex sets or sequences of activities, such as those represented by an operational plan or order. Examples of temporal associations include: starts after end of, starts after start of, ends after start of, etc.

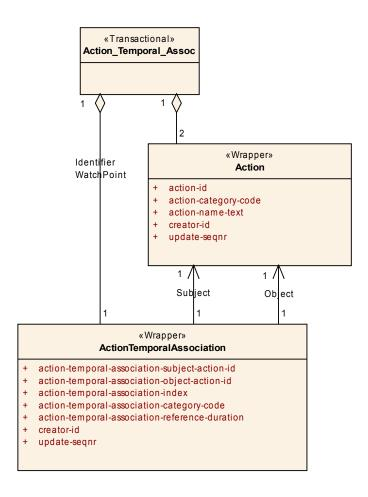


Figure 10-36 - Action_Temporal_Assoc

10.1.37 Associated_Target_Detail

The Associated_Target_Detail Transactional Artifact captures the minimum acceptable information to allow two instances of TargetDetail to be assigned as linked elements in a specialized relationship. Associated_Target_Detail is a support transactional for Transactional Artifact Candidate Target Detail Assoc.

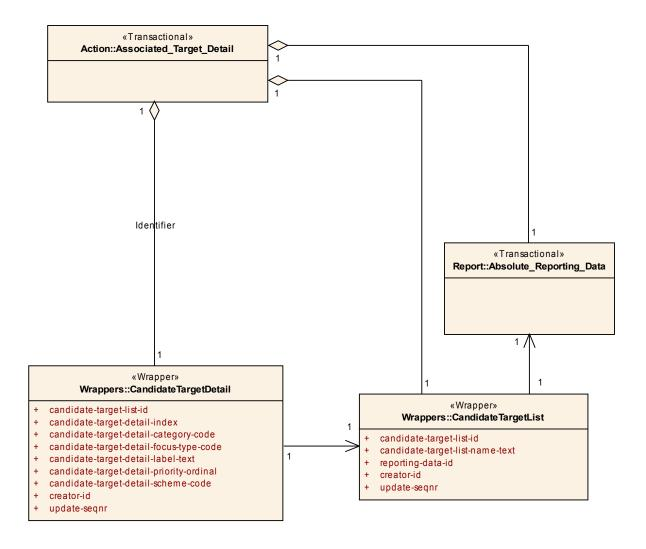


Figure 10-37 - Associated Target Detail

10.1.38 Candidate_Target_Detail

The Candidate_Target_Detail Transactional Artifact captures information about an individual element on a CandidateTargetList (i.e. a Target). The information captured about the Target includes its specification as a unique Object_Item or Object_Type, the general class of actions intended by the nominating organization to be conducted against it, and the priority for doing so. This transactional encloses the Candidate_Target_Detail_Authorisation Transactional Artifact in order to capture the information pertaining to the organization(s) that designated the objective (target) as approved in planning battle-space activities.

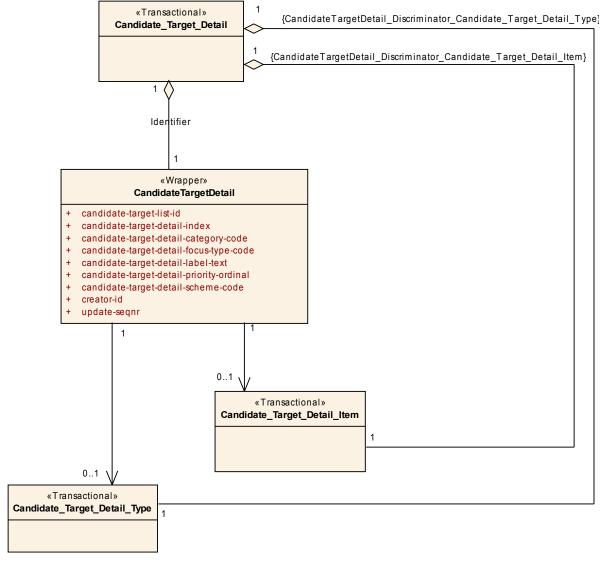


Figure 10-38 - Candidate Target Detail

10.1.39 Candidate_Target_Detail_Assoc

The Candidate_Target_Detail_Assoc Transactional Artifact captures information about the relationship between a pair of elements of a CandidateTargetList (i.e. a pair of Targets). The information captured specifies the nature of the relationship; for example the two targets might be co-located.

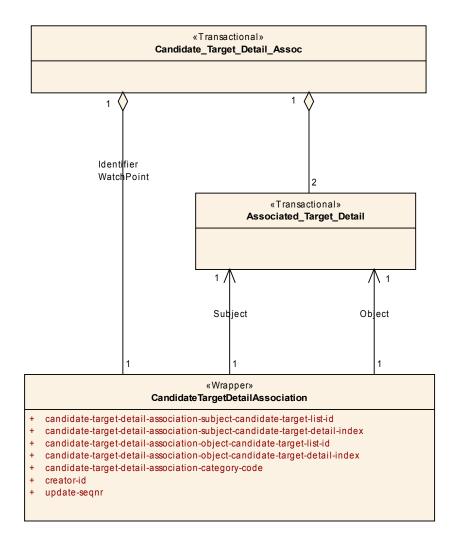


Figure 10-39 - Candidate_Target_Detail_Assoc

10.1.40 Candidate_Target_Detail_Authorisation

The Candidate_Target_Detail_Authorisation Transactional Artifact captures information about the designation by a competent authority of an instance of a Candidate_Target_Detail (i.e. a Target) as an approved objective in battle-space planning activities. Multiple instances of authorization may be recorded where there are different views of the desired outcome. This transactional encloses the Absolute_Reporting_Data Transactional Artifact in which information about the authorisation is captured.

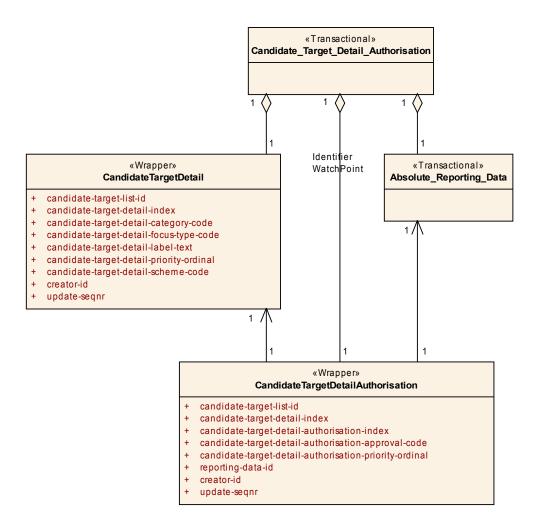


Figure 10-40 - Candidate_Target_Detail_Authorisation

10.1.41 Candidate_Target_Detail_Item

The Candidate_Target_Detail_Item Transactional Artifact captures information about an instance of a Candidate_Target_Detail (i.e. a Target) that is an object-item, enabling the specific instance to be identified as such.

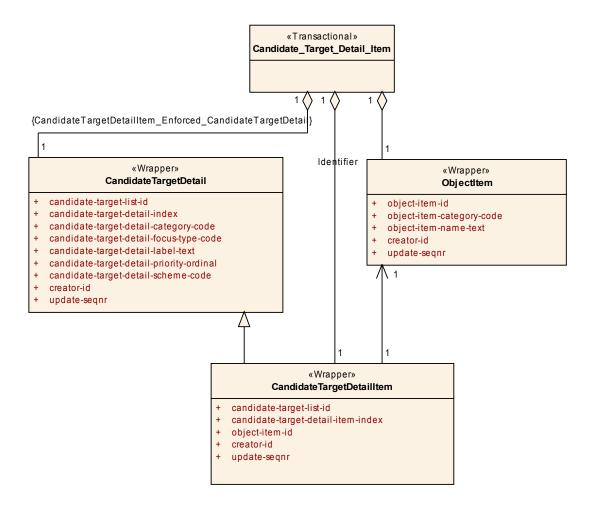


Figure 10-41 - Candidate_Target_Detail_Item

10.1.42 Candidate_Target_Detail_Type

The Candidate_Target_Detail_Type Transactional Artifact captures information about an instance of a Candidate_Target_Detail (i.e. a Target) that is an object-type, enabling the specific instance to be identified as such.

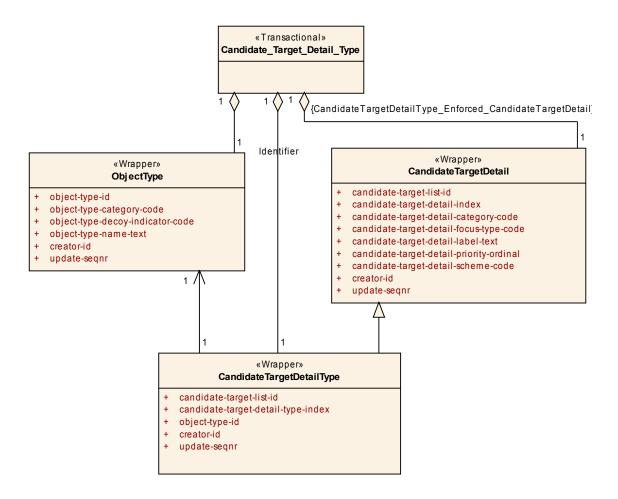


Figure 10-42 - Candidate Target Detail Type

10.1.43 Candidate_Target_List

The Candidate_Target_List Transactional Artifact captures information about the set of battle-space objects or types that have potential value for destruction or exploitation (i.e. potential targets) nominated by competent authority for consideration in battle-space planning activities. The transactional enclosed three supporting Transactional Artifacts. The first is Candidate_Target_Detail (normally there are multiple instances of this), each of which captures information about an individual element (i.e. the potential target) on the list. The second is Absolute_Reporting_Data in which information about the list creation is captured, and the third is Candidate_Target_List_Authorisation, which captures information about the approval(s) of the list as a source of objectives in battle-space planning activities.

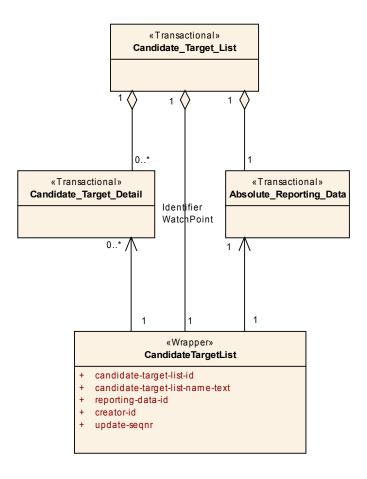


Figure 10-43 - Candidate_Target_List

10.1.44 Candidate_Target_List_Assoc

The Candidate_Target_List_Assoc Transactional Artifact captures information about the relationship between a pair of CandidateTargetList. The information captured specifies the nature of the relationship; for example one of the lists might incorporate parts of or replace the other.

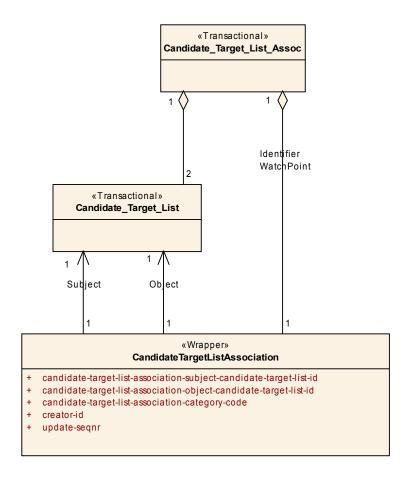


Figure 10-44 - Candidate Target List Assoc

10.1.45 Candidate_Target_List_Authorisation

The Candidate_Target_List_Authorisation Transactional Artifact captures information about the designation by a competent authority of a CandidateTargetList as an approved source of objectives in battle-space planning activities. Multiple instances of authorization may be recorded where there are different views of the functional needs among the authorizers. This transactional encloses the Absolute_Reporting_Data Transactional Artifact in which information about the authorisation is captured.

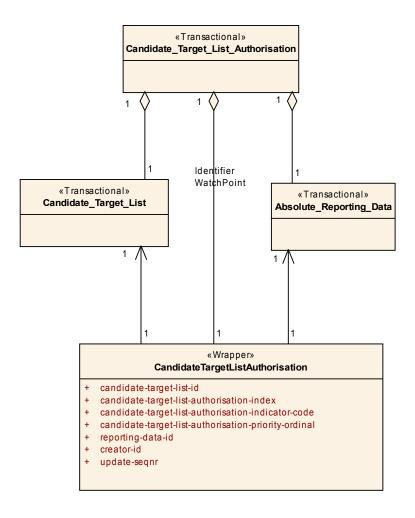


Figure 10-45 - Candidate_Target_List_Authorisation

10.1.46 Request Answer

The Request_Answer Transactional Artifact captures information about the nature of a response to a specific Request. Because the answer to a Request may consist of a number of items of dynamic data each of which is linked to a Reporting Data instance, an associative entity is included to identify the items that constitute a response. This transactional also encloses two instances of the Absolute_Reporting_Data Transactional Artifact in which information about both the Request_Answer report and the cited dynamic data reports are captured.

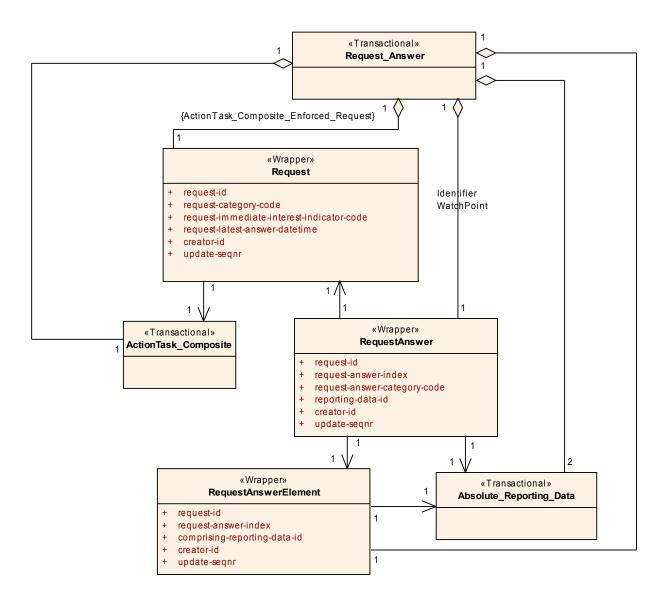


Figure 10-46 - Request Answer

10.2 Capability

This package focuses on information exchange policy related to defining and specifying a capability in terms of JC3IEDM information elements.

10.2.1 Capability_Composite

The Capability_Composite Transactional Artifact captures information about generic capabilities (the potential ability to do work, perform a function or mission, achieve an objective or provide a service) that can be ascribed to the types of objects in the battle-space. The transactional encloses four support transactionals (EngineeringCapability_Type, FireCapability_Type, StorageCapability_Type, and TransmissonCapability_Type) that provide further information about these specific capabilities when they are ascribed to the types of objects in the battle-space.

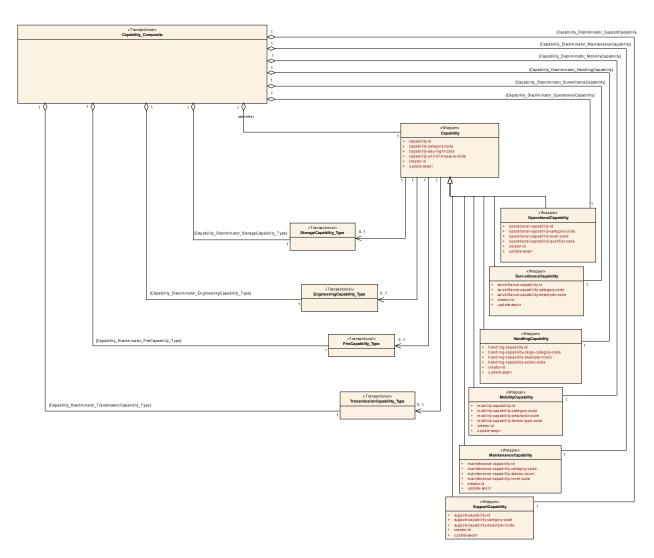


Figure 10-47 - Capability Composite

10.2.2 Capability_Reference_Assoc

The Capability_Reference_Assoc Transactional Artifact captures information about the nature of the association between a specific capability and a specific reference. The domain values are: is amplified by, is defined in, and is described by. Because the reference information may have a security classification, this information is also included in this transactional.

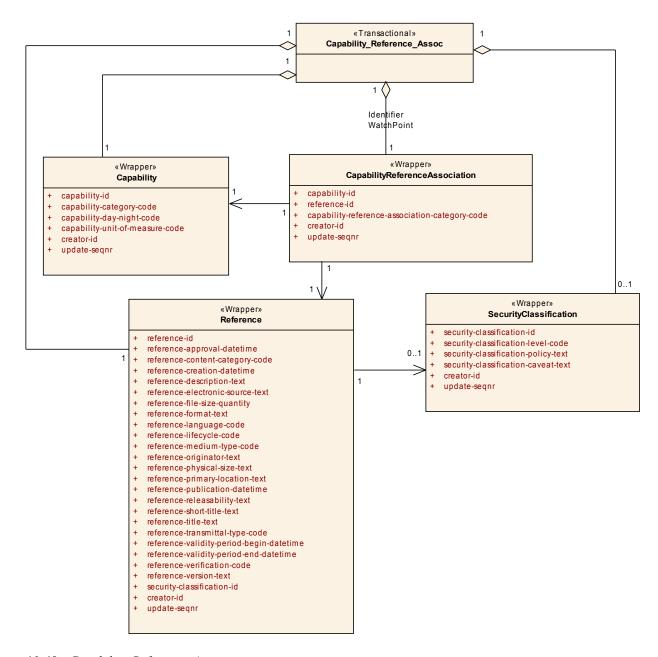


Figure 10-48 - Capability Reference Assoc

10.2.3 EngineeringCapability_Type

The EngineeringCapability_Type Transactional Artifact captures information about engineering capabilities that can be ascribed to the types of objects in the operational space. EngineeringCapability Type is a support transactional to CapabilityComposite.

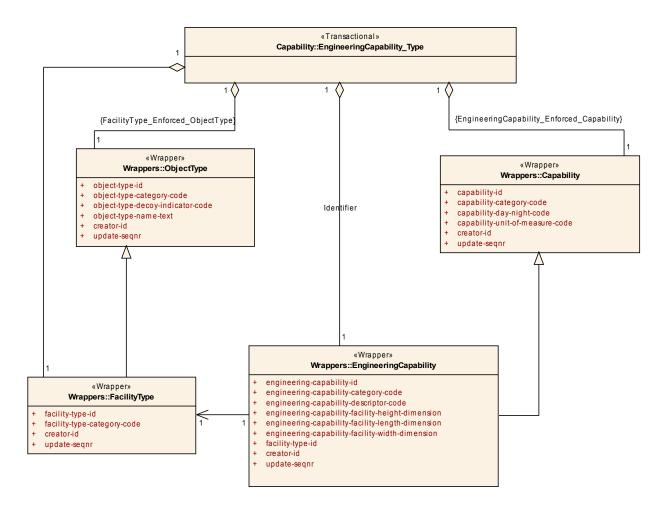


Figure 10-49 - Engineering Capability Type

10.2.4 FireCapability_Type

The FireCapability_Type Transactional Artifact captures information about fire capabilities that can be ascribed to the types of objects in the operational space. FireCapability_Type is a support transactional to CapabilityComposite.

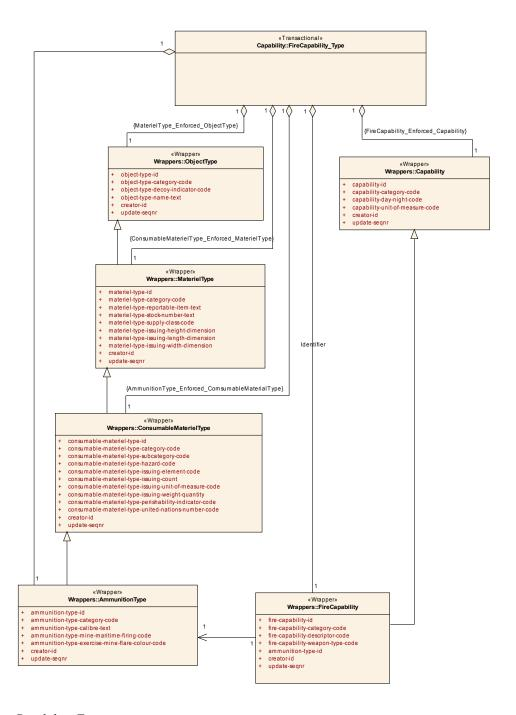


Figure 10-50 - FireCapability Type

10.2.5 StorageCapability_Type

The StorageCapability_Type Transactional Artifact captures information about storage capabilities that can be ascribed to the types of objects in the operational space. StorageCapability_Type is a support transactional to CapabilityComposite.

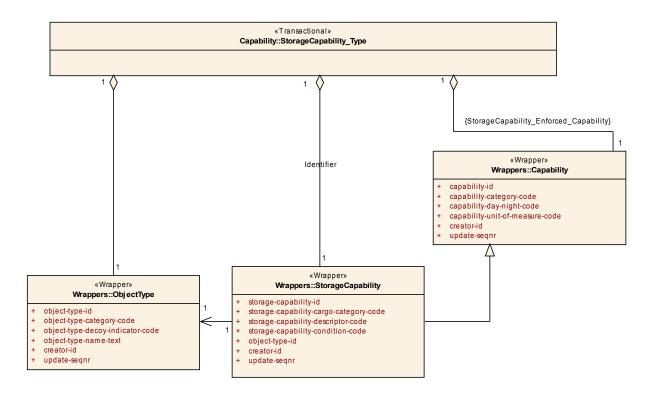


Figure 10-51 - StorageCapability_Type

10.2.6 TransmissionCapability_Type

The TransmissionCapability_Type Transactional Artifact captures information about storage capabilities that can be ascribed to the types of objects in the operational space. TransmissionCapability_Type is a support transactional to CapabilityComposite.

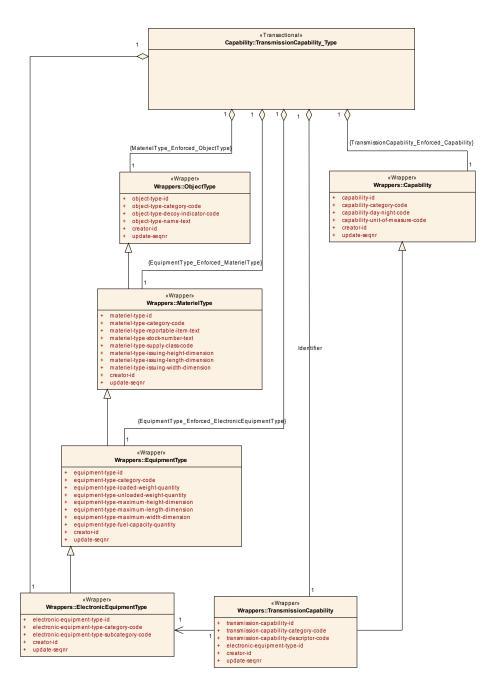


Figure 10-52 - TransmissionCapability Type

10.3 Context

The Context package presents data patterns that define and specify the context of an item in terms of JC3IEDM information elements.

10.3.1 Context_Assessment

The Context_Assessment Transactional Artifact captures information about the appraisal by a specific organization regarding the information that is referenced by a specific context. This transactional encloses the Absolute_Reporting_Data Transactional Artifact in which information about the assessment is captured.

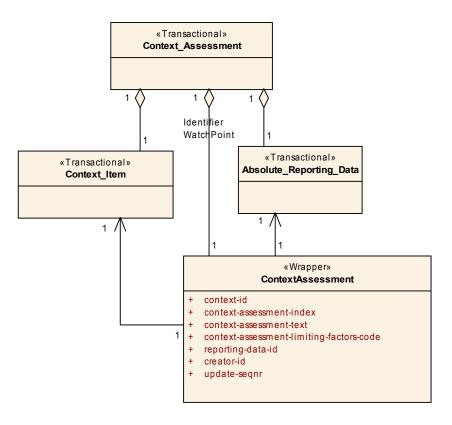


Figure 10-53 - Context Assessment

10.3.2 Context_Context_Assoc_Status

The Context_Context_Assoc_Status Transactional Artifact captures information about the perceived state of a context association as determined by the establishing organization. The domain values for a relationship between a pair of contexts are: is next after, is part of, is sub-context of, supersedes, and supplements.

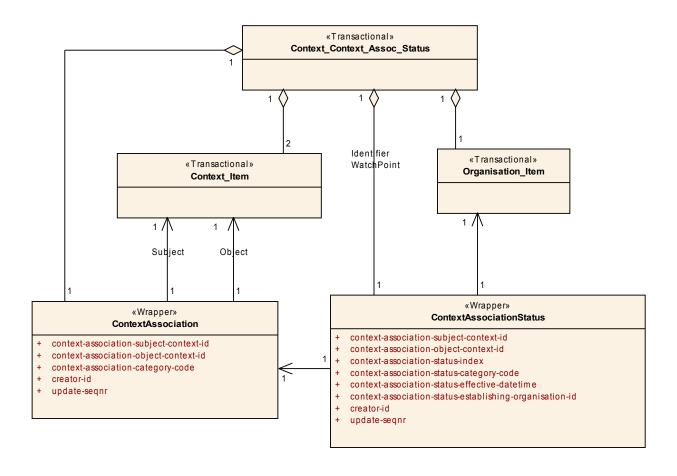


Figure 10-54 - Context Context Assoc Status

10.3.3 Context_Element

The Context_Element Transactional Artifact captures information about data that are to be associated with an instance of a context. A context is built primarily through indirect reference to information via Reporting Data; in fact, an instance of context is essentially a collection or Reporting Data instances. This transactional encloses two support transactionals; Context_Element_Reporting_Data_Item and Context_Element_Status that together define the context element.

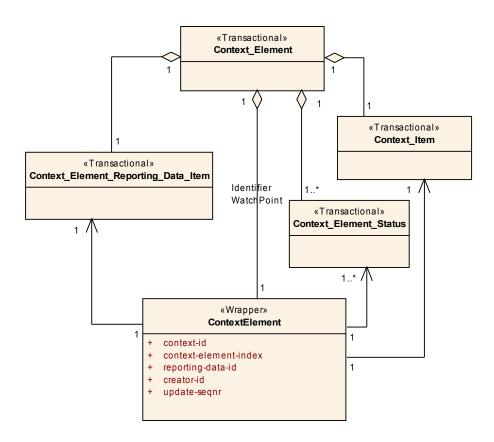


Figure 10-55 - Context Element

10.3.4 Context_Element_Reporting_Data_Item

The Context_Element_Reporting_Data_Item is a support transactional used in the Context_Element Transactional Artifact. It captures information about the instances of Reporting Data that together comprise a specific context. This information includes the reporting organization and any references associated with the Reporting Data.

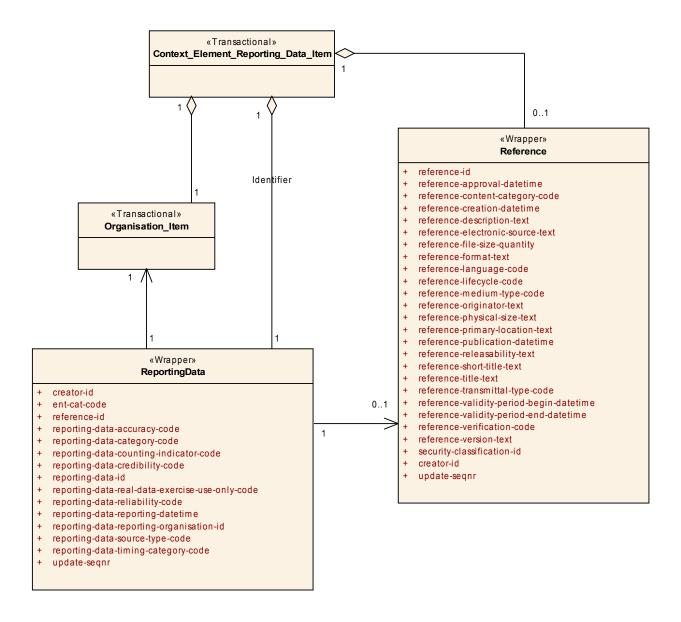


Figure 10-56 - Context Element Reporting Data Item

10.3.5 Context_Element_Status

The Context_Element_Status Transactional Artifact is a support transactional used in the Context_Element Transactional Artifact. It captures information about the status of instances of Reporting Data (together these comprise a specific context), so that those that apply can be determined. This transactional encloses the Organisation_Item Transactional Artifact in order to capture the information pertaining to the organization that established the status.

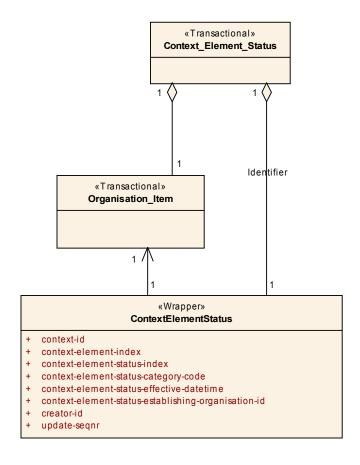


Figure 10-57 - Context Element Status

10.3.6 Context_Item

The Context_Item Transactional Artifact captures information to be associated with an instance of a context and with its optional SecurityClassification. Context_Item is a support transactional in the Transactional Artifacts Context_Assessment, Context_Context_Assoc_Status, Context_Element, Context_Object_Item_Assoc_Status and Operational_Information_Group_Organisation_Assoc.

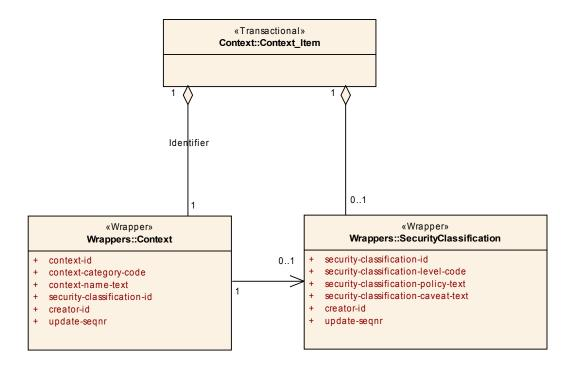


Figure 10-58 - Context Item

10.3.7 Context_Object_Item_Assoc_Status

The Context_Object_Item_Assoc_Status Transactional Artifact captures information about the nature of the association between a specific context and an Object_Item. The domain values are: includes, and is relevant to. This transactional encloses the Organisation_Item Transactional Artifact in order to capture the information pertaining to the organization that established the status.

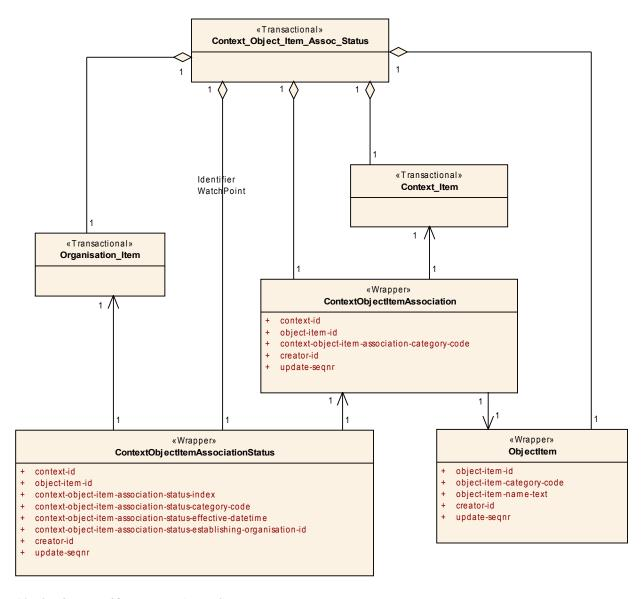


Figure 10-59 - Context Object Item Assoc Status

10.3.8 Context_Reporting_Data_Assoc

The Context_Reporting_Data_Assoc Transactional Artifact captures information about the type of relationship between a specific context and a specific Reporting Data. It is primarily used in data fusion activities. The domain values are: implies, is confirmed by, is a correction of, is defined to be, is negated by, and is superseded by. This transactional encloses the Context_Specification Transactional Artifact in order to capture the specific context of focus. This transactional encloses the Absolute_Reporting_Data Transactional Artifact in order to capture the specific Absolute_Reporting_Data that is the focus of the association.

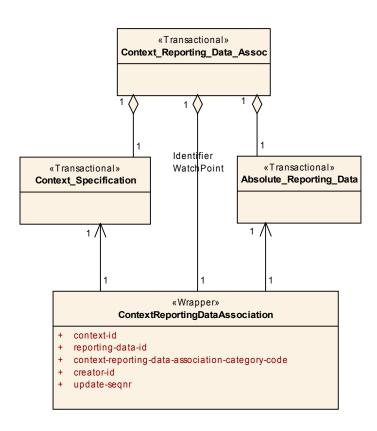


Figure 10-60 - Context Reporting Data Assoc

10.3.9 Context_Specification

The Context_Specification Transactional Artifact captures information that specifies a specific context. It encloses two supporting Transactional Artifacts that may have multiple instances. The first is Context_Assessment, and the second is Context_Element.

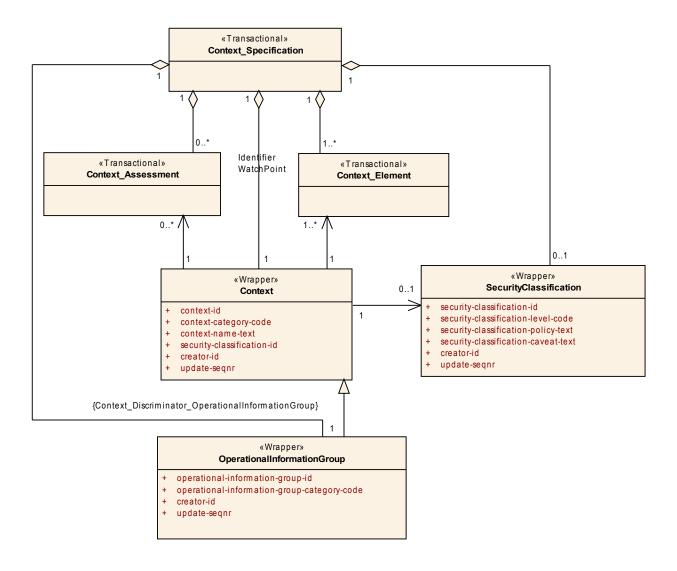


Figure 10-61 - Context Specification

10.3.10 Operational_Information_Group_Organisation_Assoc

The Operational_Information_Group_Organisation_Assoc Transactional Artifact captures information about the nature of the relationship between a specific operational-information-group and an organization by specifying the role of the organization (e.g., operationally responsible for) with respect to the operational-information-group.

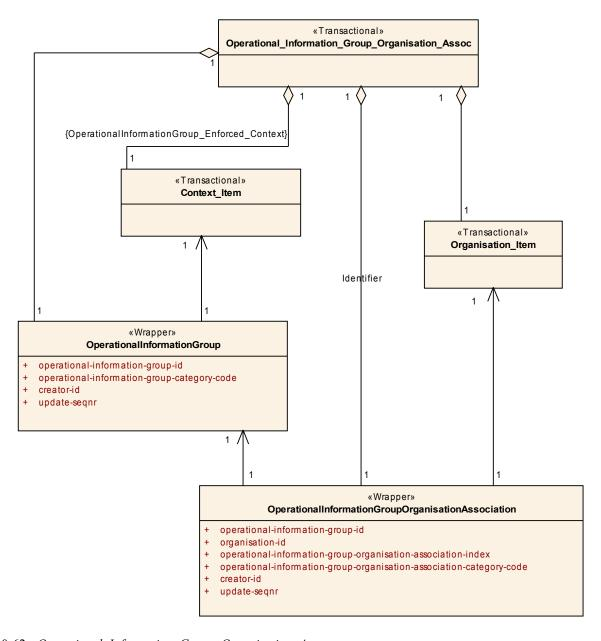


Figure 10-62 - Operational_Information_Group_Organisation_Assoc

10.3.11 Operational_Information_Group_Organisation_Assoc_Status

The Operational_Information_Group_Organisation_Assoc_Status Transactional Artifact captures information about the perceived state of the specific operational-information-group-organisation-assoc-status as determined by the establishing organization. This transactional encloses the Operational Information Group Organisation Assoc Transactional Artifact.

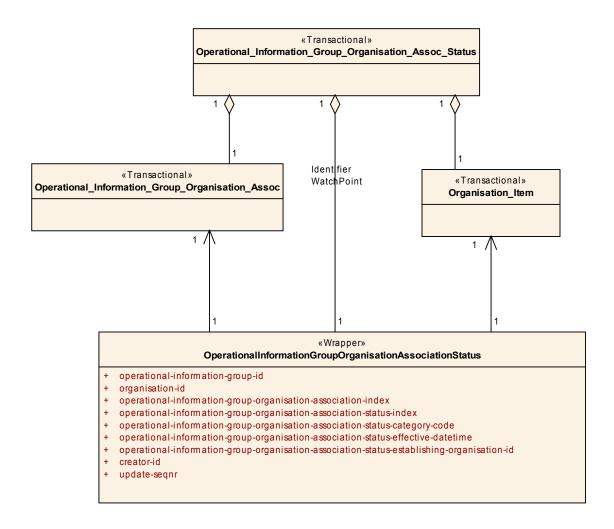


Figure 10-63 - Operational Information Group Organisation Assoc Status

10.3.12 Operational_Information_Group_Plan_Order_Content

The Operational_Information_Group Plan_Order_Content Transactional Artifact captures information about the association of a specific Operational Information Group to a specific plan-order. This transactional encloses the Plan_Item Transactional Artifact.

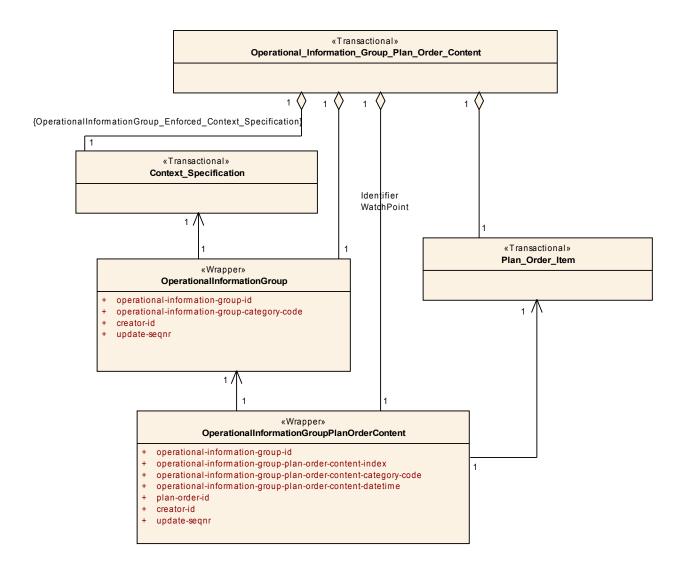


Figure 10-64 - Operational Information Group Plan Order Content

10.2.13 Reference_Assoc

The Reference_Assoc Transactional Artifact captures information about the nature of the association between specific pairs of Reference, such as is superseded by.

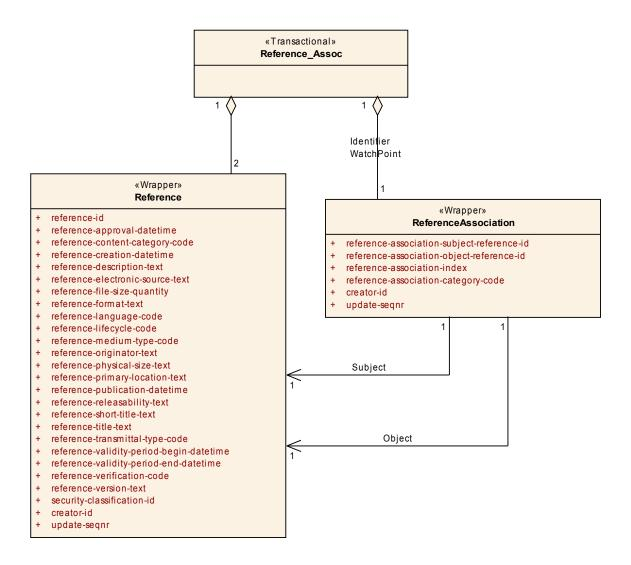


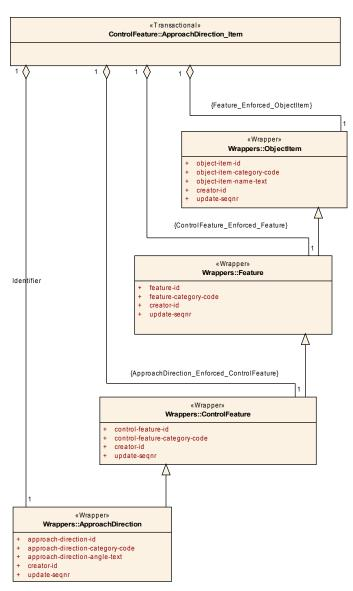
Figure 10-65 - Reference_Assoc

10.4 ControlFeature

The ControlFeature package presents data patterns that define and specify non-tangible features of interest in terms of JC3IEDM information elements.

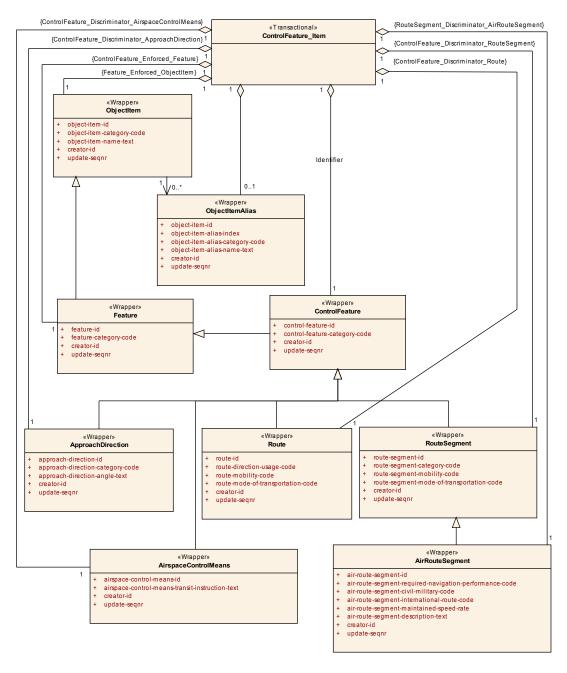
10.4.1 ApproachDirection_Item

The Approach Direction_Item Transactional Artifact captures information about the approach direction pertaining to aircraft takeoff and landing operations. An approach direction is a non-tangible feature of interest that is administratively specified, may be represented by a geometric figure, and is associated with the conduct of operations.



10.4.2 ControlFeature_Item

The ControlFeature_Item Transactional Artifact captures information about an individually identified instance of a non-tangible feature of (ECM or military) interest that is administratively specified, may be represented by a geometric figure, and is associated with the conduct of operations.



10.4.3 ControlFeature_Item_Type

The ControlFeature_Item_Type Transactional Artifact captures information about the perceived classification of a specific control-feature-item as a specific control-feature-type. This transactional encloses the Absolute_Reporting_Data Transactional Artifact in which information about the type classification is captured.

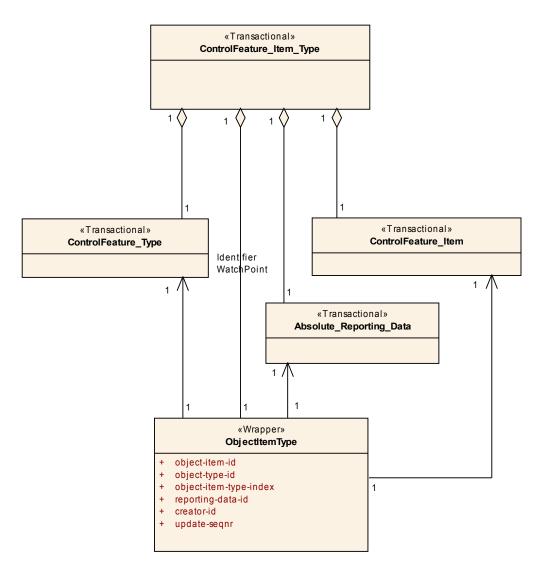


Figure 10-68 - ControlFeature Item Type

10.4.4 ControlFeature_Position

The ControlFeature_Position Transactional Artifact captures information about the association of a control-feature to a location so that the geographic position of the control-feature can be specified. This transactional encloses the Location_Composite Transactional Artifact to support the specification of the location in geometrical terms. This transactional also encloses the Absolute_Reporting_Data Transactional Artifact in which information about the location association is captured.

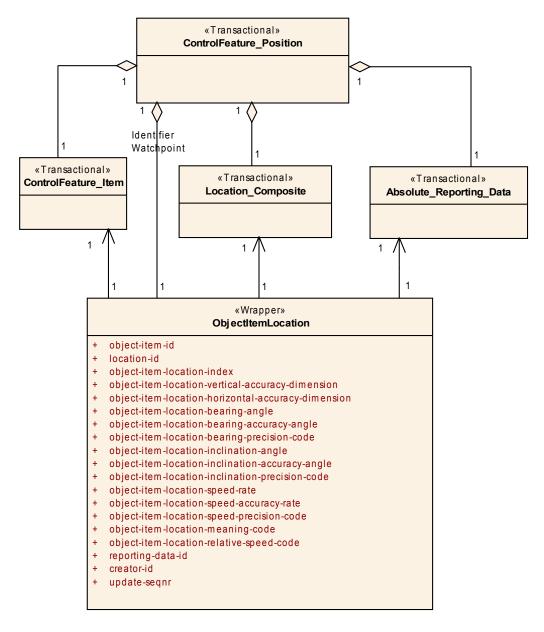


Figure 10-69 - ControlFeature Position

10.4.5 ControlFeature_Status

The ControlFeature_Status Transactional Artifact captures information about the condition or status of a specific Control Feature. The status information captured pertains to the site encompassed by the Control Feature, in terms of whether or not the site: has been investigated, and with what results; presents any CBRN threat, and if so at what level; is guarded. This transactional also encloses the Absolute_Reporting_Data Transactional Artifact in which information about the location association is captured.

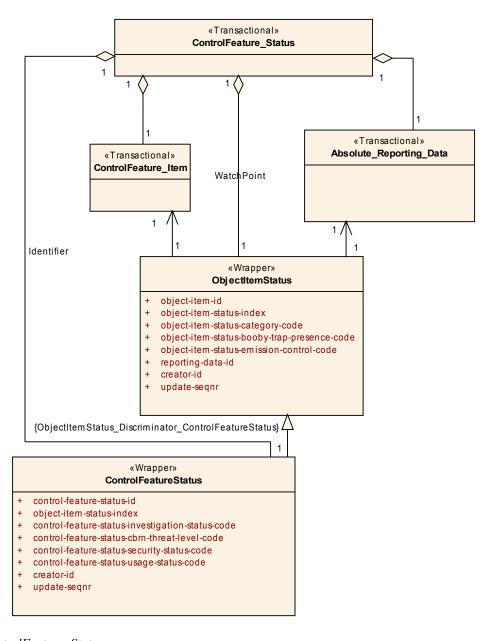


Figure 10-70 - ControlFeature_Status

10.4.6 ControlFeature_Type

The ControlFeature_Type Transactional Artifact captures information about a non-tangible Feature Type of military interest that may be represented by a geometric figure, and is associated with the conduct of military operations. The Control Feature type includes the subtype Route Type.

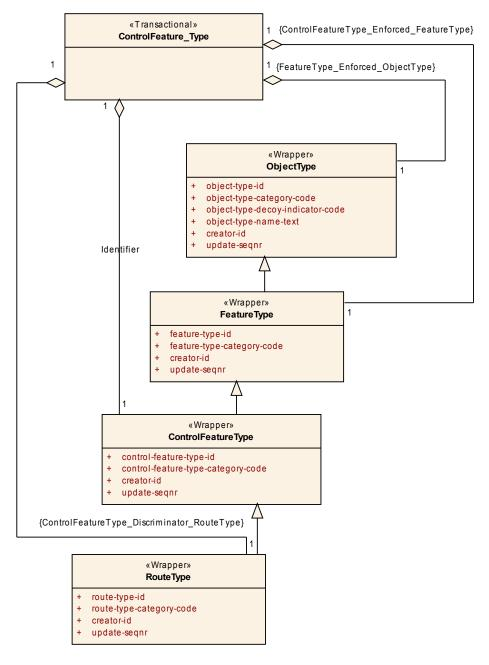


Figure 10-71 - ControlFeature Type

10.5 Facility

The Facility package presents data patterns that describe constructs built, installed or established to serve some particular propose to which operational significance is attached, in terms of JC3IEDM information elements.

10.5.1 Facility_Item

The Facility_Item Transactional Artifact captures information about an individually identified instance of a Facility, to which military or civilian significance is attached. A facility is built, installed or established to serve some particular propose, and is identified by the service it provides rather than by its content. There are many subtypes of facility including Airfield, Anchorage, Bridge, etc.

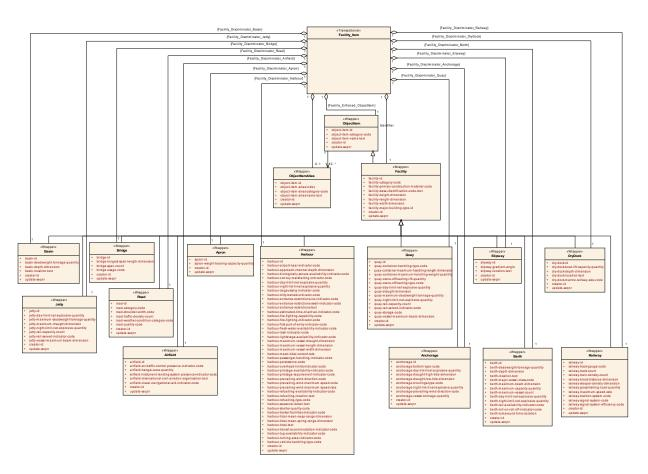


Figure 10-71 - Facility_Item

10.5.2 Facility_Item_Type

The Facility_Item_Type Transactional Artifact captures information about the perceived classification of a specific facility-item as a specific facility-type. This transactional encloses the Absolute_Reporting_Data Transactional Artifact in which information about the type classification is captured.

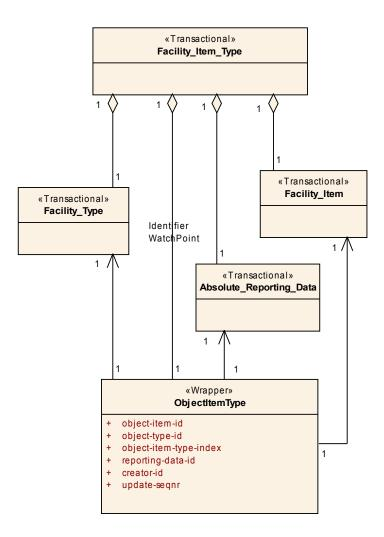


Figure 10-73 - Facility Item Type

10.5.3 Facility_Position

The Facility_Position Transactional Artifact captures information about the association of a facility to a location so that the geographic position of the facility can be specified. This transactional encloses the Location_Composite Transactional Artifact to support the specification of the location in geometrical terms. This transactional also encloses the Absolute_Reporting_Data Transactional Artifact in which information about the location association is captured.

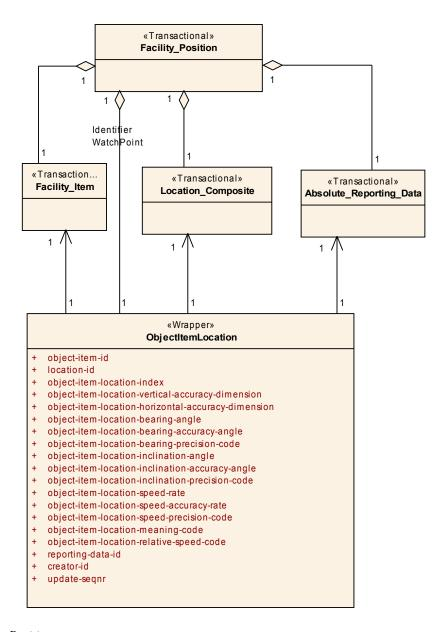


Figure 10-74 - Facility_Position

10.5.4 Facility_Status

The Facility_Status Transactional Artifact captures information about the condition or status of a specific Facility. The status information captured pertains primarily to the operational status and usage of the facility, although it also conveys the status of enemy action around or at the facility, and its safety status. This transactional also encloses the Absolute_Reporting_Data Transactional Artifact in which information about the location association is captured.

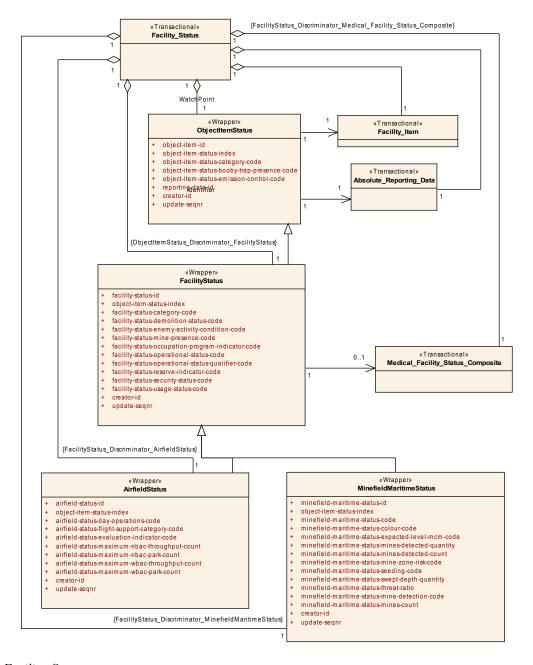


Figure 10-75 - Facility_Status

10.5.5 Facility_Type

The Facility_Type Transactional Artifact captures information about a specific type of Facility that is of operational interest and is built, installed or established to serve some particular propose, and is identified by the service it provides rather than by its content. There are many types of Facility, but only four: Airfield Type, Bridge Type, Harbor Type, and Military Obstacle Type have additional information characteristics that result in their specifications as separate subtypes of Facility Type.

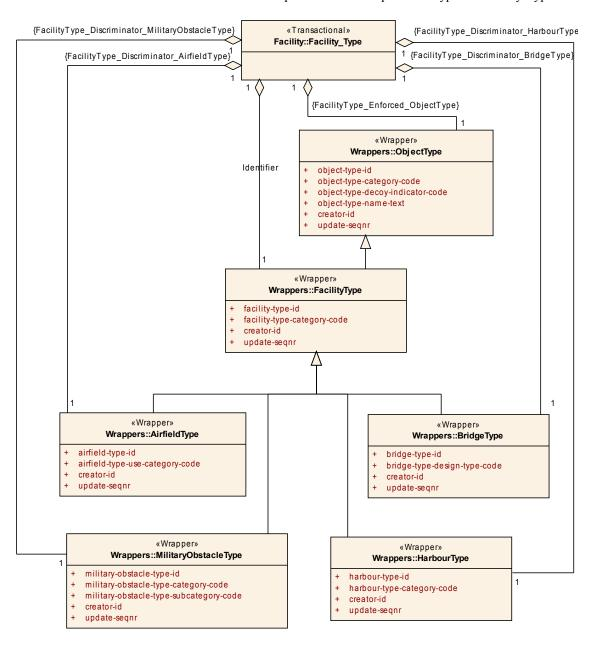


Figure 10-76 - Facility Type

10.5.6 MFSI_Casualty_Group

The Medical Facility Status Interval (MFSI) Casualty Group Transactional Artifact captures information about a specific casualty group status of Medical Facility during a prescribed interval. It is a support transactional in the Medical Facility Status Composite Transactional Artifact.

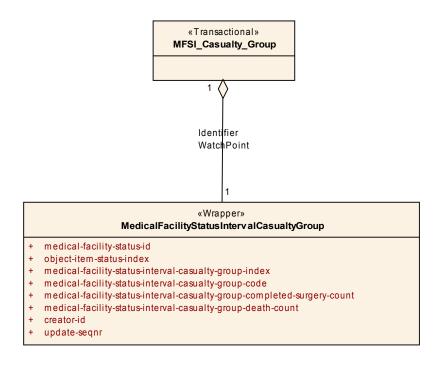


Figure 10-77 - MFSI Casualty Group

10.5.7 MFSI_Casualty_Type

The Medical Facility Status Interval (MFSI) _Casualty_Type Transactional Artifact captures information about a specific casualty type status of Medical Facility during a prescribed interval. It is a support transactional in the Medical_Facility_Status_Composite Transactional Artifact.

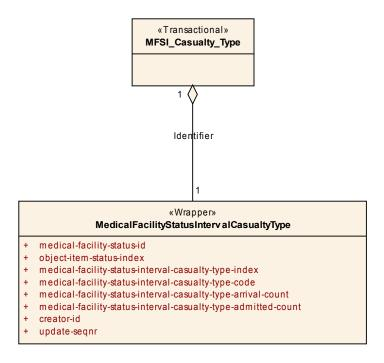


Figure 10-78 - MFSI Casualty Type

10.5.8 MFSI_Evacuation

The Medical Facility Status Interval (MFSI) _Evacuation Transactional Artifact captures information about a specific casualty evacuation status of Medical Facility during a prescribed interval. It is a support transactional in the Medical_Facility_Status_Composite Transactional Artifact.

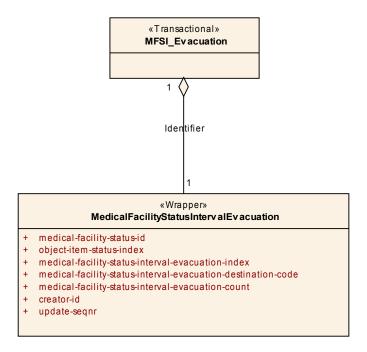


Figure 10-79 - MFSI Evacuation

10.5.9 MFS_Casualty_Bed_Occupancy

The MFS_Casualty_Bed_Occupancy Transactional Artifact captures information about the casualty bed occupancy status of Medical Facility. It is a support transactional in the Medical_Facility_Status_Composite Transactional Artifact.

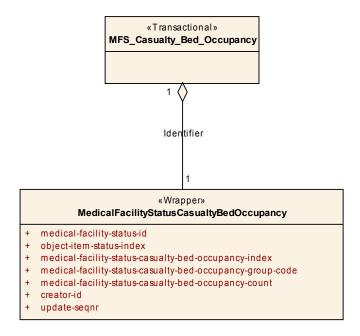


Figure 10-80 - MFS Casualty Bed Occupancy

10.5.10 MFS_Pending_Casualty_Evacuation

The Medical Facility Status (MFS)_Pending_Casualty_Evacuation Transactional Artifact captures information about the pending casualty evacuation status of Medical Facility. It is a support transactional in the Medical_Facility_Status_Composite Transactional Artifact.

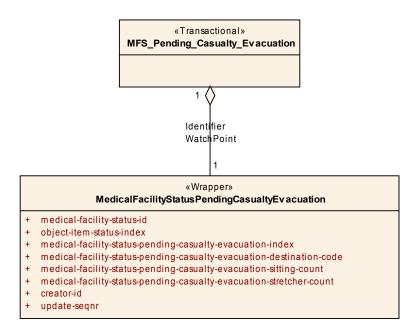


Figure 10-81 - MFS Pending Casualty Evacuation

10.5.11 MFS_Pending_Surgery

The Medical Facility Status (MFS)_Pending_Surgery Transactional Artifact captures information about the casualty pending surgery status of Medical Facility. It is a support transactional in the Medical_Facility_Status_Composite Transactional Artifact.

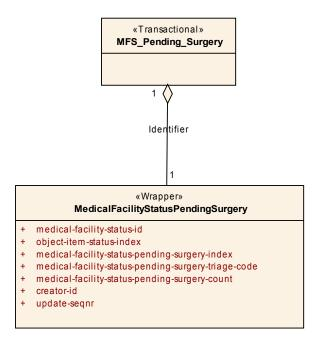


Figure 10-82 - MFS_Pending_Surgery

10.5.12 Medical_Facility_Status_Composite

The Medical_Facility_Status_Composite Transactional Artifact captures information about the condition or status of a number of aspects in a medical facility where the statuses are provided as point counts (e.g. bed-occupancy count), and interval counts (e.g. new patient arrivals in the interval). The point counts that comprise the Medical Facility Status (MFS) are grouped into three child transactionals: , MFS_Pending_Surgery, MFS_Casuality_Bed_Occupancy, and MFS_Pending_Casualty_Evacuation, as are the interval counts: MFSI_Casuality_Group, MFSI_Casualty_Type, and MFSI_Evacuation.

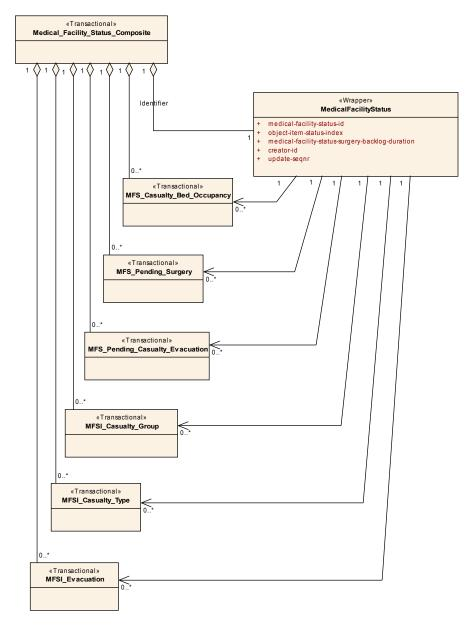


Figure 10-83 - Medical Facility Status Composite

10.5.13 Military_Obstacle

The Military_Obstacle Transactional Artifact captures information about a class of man-made devices or passive defense works that are designed to stop, impede, or divert the movement of amphibious or ground forces. This transactional encloses two supporting Transactional Artifacts; Minefield_Maritime_Casualty_Estimate, and Minefield_Maritime_Sustained_Threat_Measure_Of_Effectiveness.

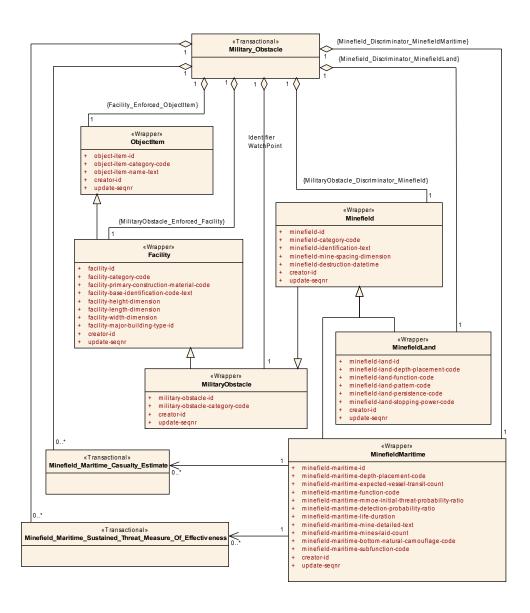


Figure 10-84 - Military Obstacle

10.5.14 Minefield_Maritime_Casualty_Estimate

The Minefield_Maritime_Casualty_Estimate Transactional Artifact captures information about a maritime minefield, which is a type of military obstacle. This transactional is a support transactional on the Military_Obstacle Transactional Artifact.




Figure 10-85 - Minefield Maritime Casualty Estimate

10.5.15 Minefield_Maritime_Sustained_Threat_Measure_Of_Effectiveness

The Minefield_Maritime_Sustained_Threat_Measure_Of_Effectiveness Transactional Artifact captures information about a maritime minefield, which is a type of military obstacle. This transactional is a support transactional on the Military_Obstacle Transactional Artifact.

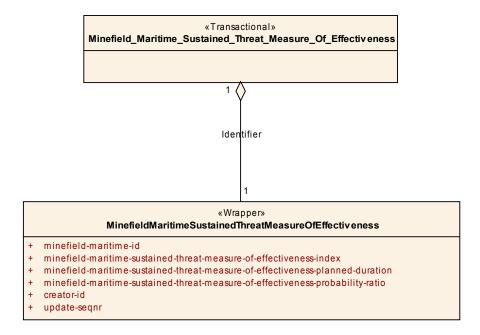


Figure 10-86 - Minefield Maritime Sustained Threat Measure Of Effectiveness

10.5 16 Network_Facility_Capacity

The Network_Facility_Capacity Transactional Artifact captures information about the capacity of a Network Facility. This transactional is a support transactional on the Network_Facility_Item Transactional Artifact.

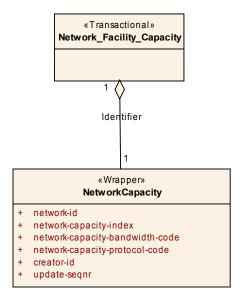


Figure 10-87 - Network_Facility_Capacity

10.5.17 Network_Facility_Frequency

The Network_Facility_Frequency Transactional Artifact captures information about the RF frequencies used by a Network Facility. This transactional is a support transactional on the Network_Facility_Item Transactional Artifact.

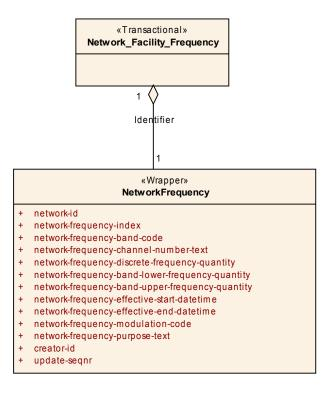


Figure 10-88 - Network Facility Frequency

10.5.18 Network_Facility_Item

The Network_Facility_Item Transactional Artifact captures information about a specific Network Facility. This transactional encloses two supporting Transactional Artifact Network_Facility_Capacity and Network_Facility_Frequency.

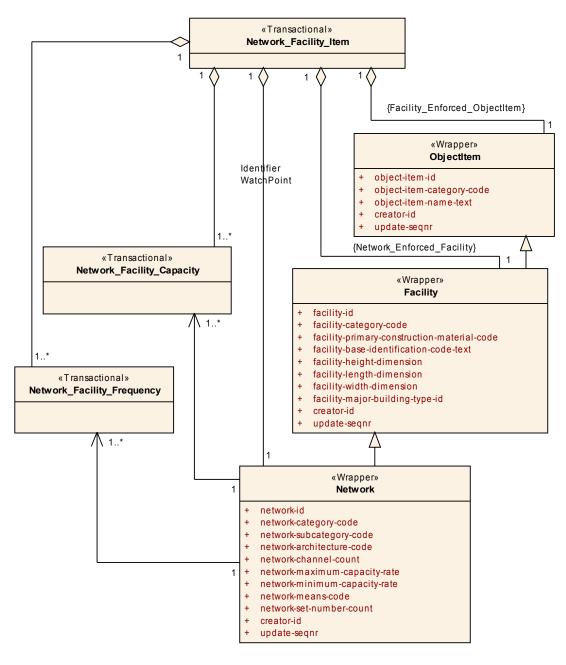


Figure 10-89 - Network Facility Item

10.5.19 Network_Facility_Service

The Network_Facility_Item Transactional Artifact captures information about a specific Network Facility. This transactional encloses two supporting Transactional Artifact Network_Facility_Capacity and Network_Facility_Frequency.

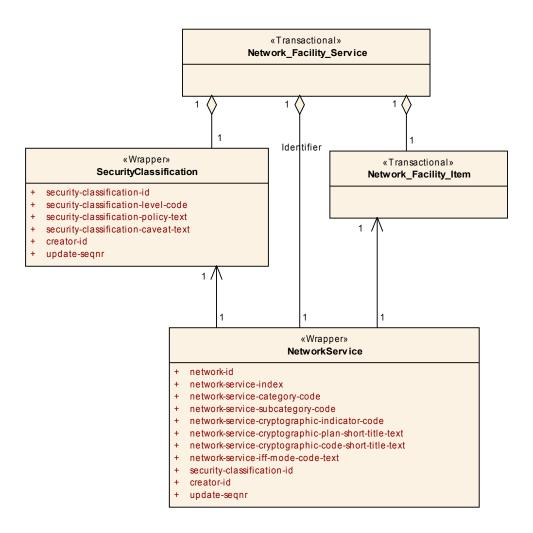


Figure 10-90 - Network_Facility_Service

10.5.20 The Network_Facility_Service_Status

The Network_Facility_Service_Status Transactional Artifact captures the perceived condition of a specific network service, referred to in the Network_Facility_Item_Data Transactional Artifact, as determined by the reporting organization. The status indicates whether or not the specific network service is active. This transactional also encloses the Absolute_Reporting_Data Transactional Artifact in which information about the status report is captured.

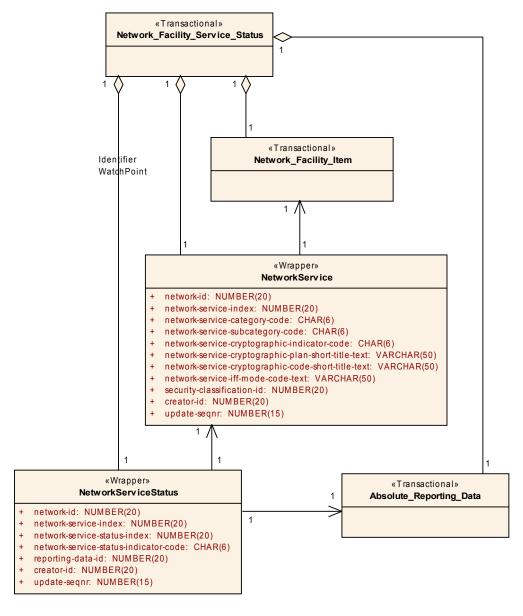


Figure 10-91 - Network Facility Service Status

10.5.21 Runway_Approach_Direction_Assoc

The Runway_Approach_Direction Transactional Artifact captures information about the association between a runway (a facility) and an approach-direction (a control-feature that specifies approach directional details for takeoff and landing).

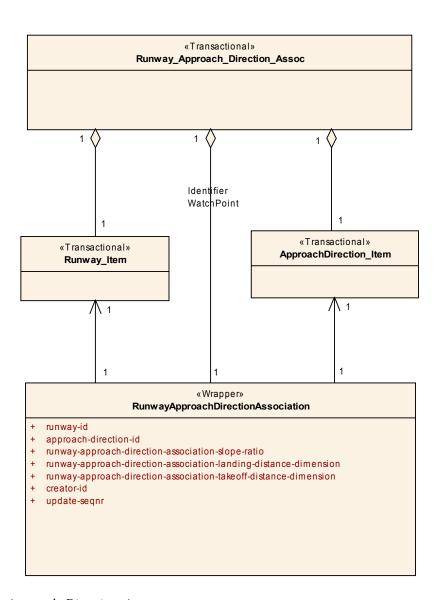


Figure 10-92 - Runway Approach Direction Assoc

10.5.22 Runway_Item

The Runway_Item Transactional Artifact captures information about an individually identified instance of a Runway which can be utilized to assess the capabilities of the individual facility for aircraft landing and take-off.

Runway Approach Direction Assoc is a support transactional of Transactional Artifact Runway Approach Direction Assoc.

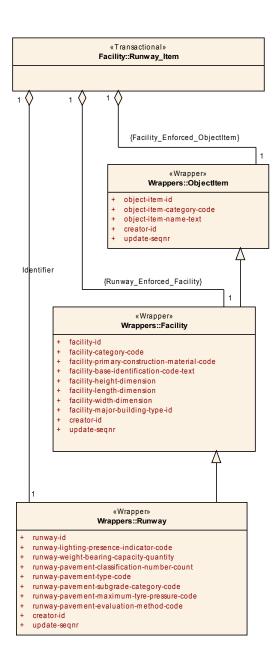


Figure 10-93 - Runway Item

10.6 GeographicFeature

The GeographicFeature package presents data patterns that describe terrain characteristics to which operational significance is attached in terms of JC3IEDM information elements.

10.6.1 GeographicFeature_Item

The GeographicFeature_Item Transactional Artifact captures information about an individually identified instance of feature describing terrain characteristics to which operational significance is attached. The information maintained in this transactional captures characteristics of the surface such as its type, hardness, and composition, and terrain characteristics such as the vegetation cover or whether it is hilly or flat.

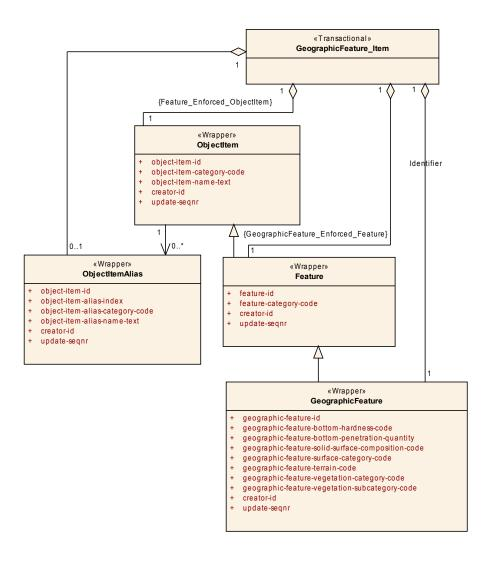


Figure 10-94 - GeographicFeature Item

10.6 2 GeographicFeature_Item_Type

The GeographicFeature_Item_Type Transactional Artifact captures information about the perceived classification of a specific geographic-feature-item as a specific geographic-feature-type. This transactional encloses the Absolute_Reporting_Data Transactional Artifact in which information about the type classification is captured.

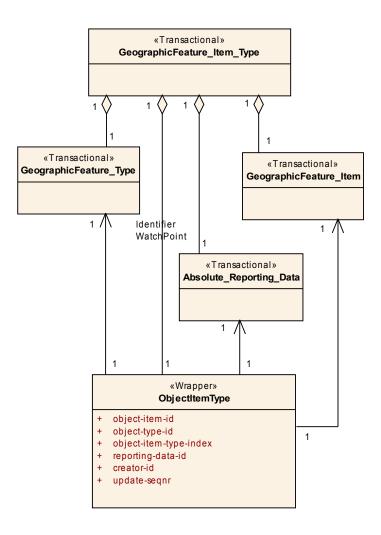


Figure 10-95 - GeographicFeature Item Type

10.6.3 GeographicFeature Position

The GeographicFeature_Position Transactional Artifact captures information about the association of a geographic-feature to a location so that the geographic position of the geographic-feature can be specified. This transactional encloses the Location_Composite Transactional Artifact to support the specification of the location in geometrical terms. This transactional also encloses the Absolute_Reporting_Data Transactional Artifact in which information about the location association is captured.

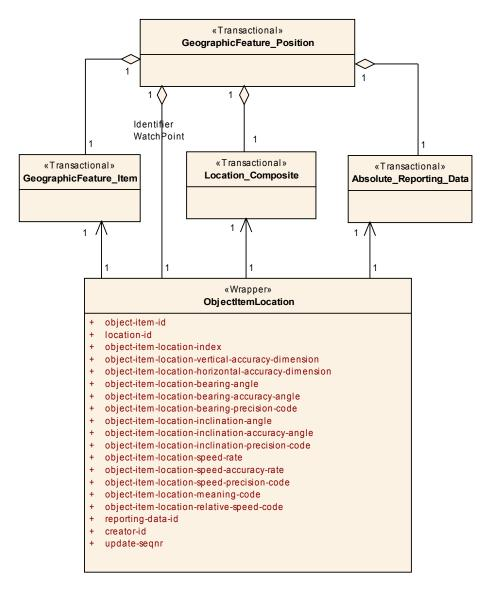


Figure 10-96 - GeographicFeature_Position

10.6.4 GeographicFeature_Status

The Geographic Feature_Status Transactional Artifact captures information about the condition or status of a specific geographic feature. The status information captured pertains to the surface of the geographic feature, in terms of whether it is liquid or solid, and whether or not it contains mines. These are captured in three subtypes of geographic-feature status: Liquid_Body_Status, Liquid_Surface_Status and Solid_Surface_Status. This transactional also encloses the Absolute Reporting Data Transactional Artifact in which information about the status report is captured.

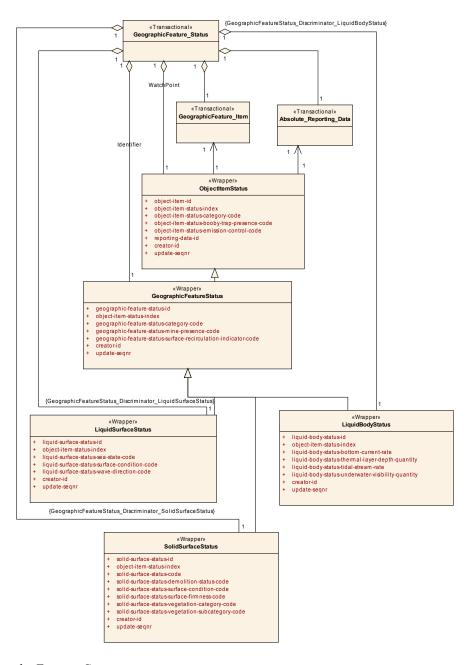


Figure 10-97 - GeographicFeature Status

10.6 5 GeographicFeature_Type

The GeographicFeature_Type Transactional Artifact captures information about a type of permanent and durable natural feature, and describes terrain characteristics to which operational significance is attached.

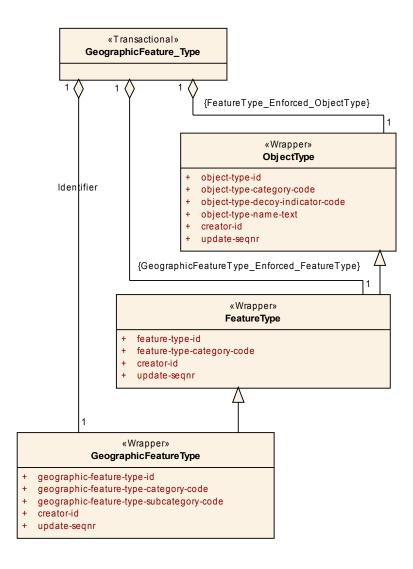


Figure 10-98 - GeographicFeature Type

10.7 Holding

The Holding package presents data patterns that indicate the quantities of object-types that are held by, installed in, or included with object-items.

10.7.1 Holdings

The Holding Transactional Artifact captures information about the quantities of each specific object-type that is held by, installed in, or included with a specific object-item. This transactional also encloses the Absolute_Reporting_Data Transactional Artifact in which information about the holding report is captured.

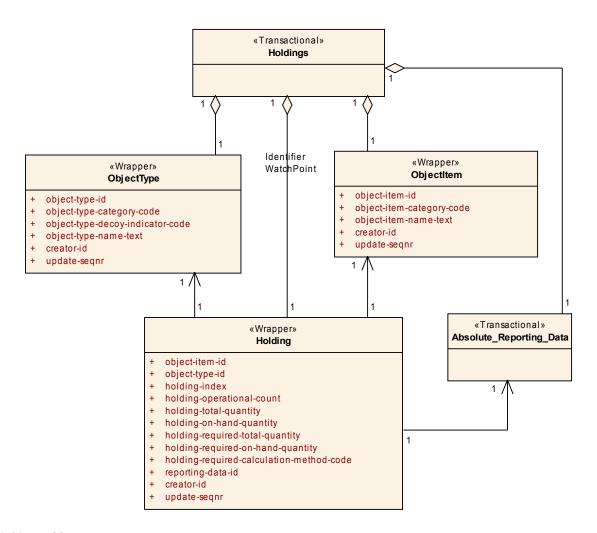


Figure 10-99 - Holdings

10.7.2 Holding_Transfer

The Holding_Transfer Transactional Artifact captures information about the quantities of each specific object-type that are expected to be added to, or subtracted from, a Holding. This transactional also encloses the Absolute_Reporting_Data Transactional Artifact in which information about the holding report is captured.

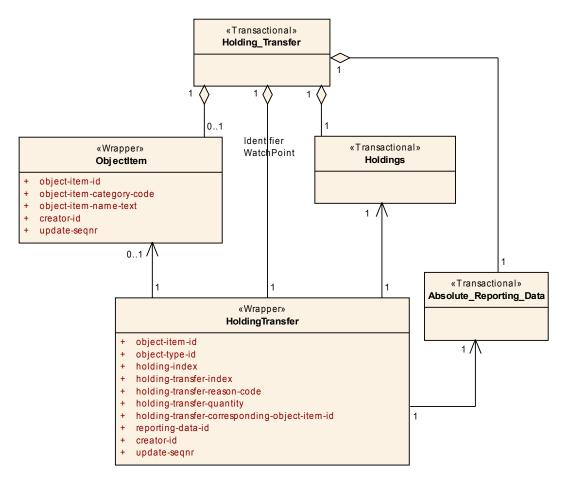


Figure 10-100 - Holding_Transfer

10.8 Location

The Geometry package presents data patterns that specify position and geometry, normally pertaining to battle-space objects. The specification is with respect to a horrizontal frame of reference and a vertical distance measure from a specific datum.

10.8.1 Absolute_Point

The Absolute_Point Transactional Artifact captures information about an individual point specified in absolute terms (i.e. specified with respect to either a standard description of the surface of the earth or an earth-centered cartesian coordinate system). The transactional encloses the Cartesian_Point and Geographic_Point Transactional Artifacts that further refine the point in terms of the applicable coordinate system.

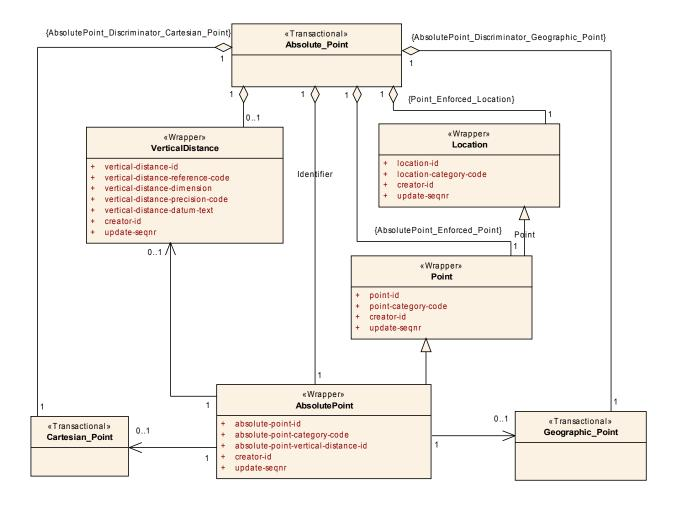


Figure 10-101 - Absolute Point

10.8.2 Cartesian_Point

The Cartesian_Point Transactional Artifact is a support transactional for Absolute_Point and captures information about an absolute point that has its position specified in a three-dimensional earth-centered cartesian coordinate system.

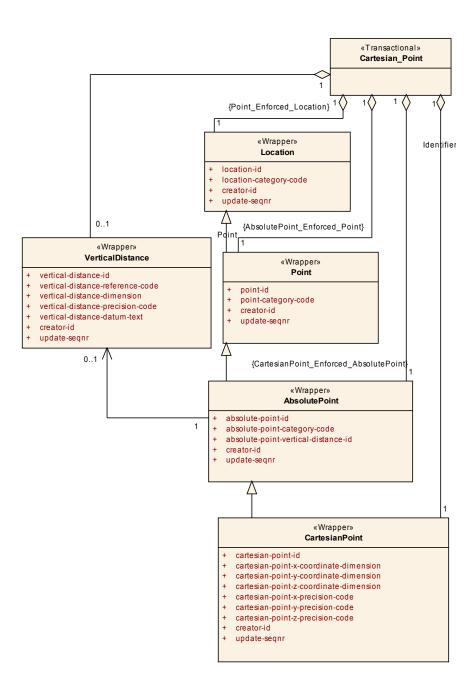


Figure 10-102 - Cartesian Point

10.8.3 Cone Volume

The Cone_Volume Transactional Artifact captures information about a geometric-volume whose boundary is swept by a line that has one fixed point (called the vertex) and another that moves along the path defined by the boarder of a specific surface (called the projected surface).

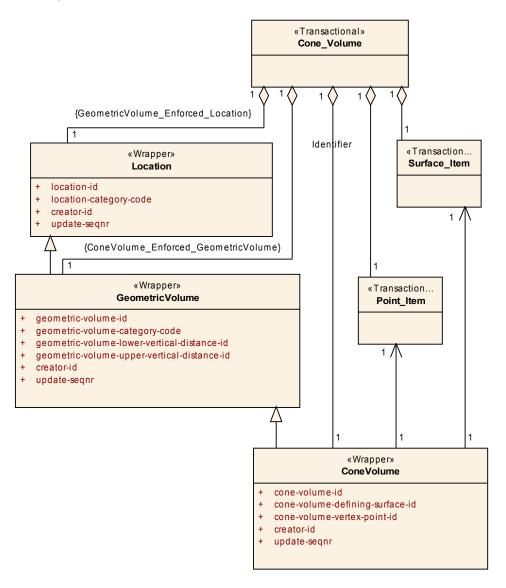


Figure 10-103 - Cone Volume

10.8.4 CorridorArea_Surface

The CorrodorArea_Surface Transactional Artifact captures information about a specific surface that is defined by its width and a sequence of points. It is a support transactional used in the Surface_Area Transactional Artifact.

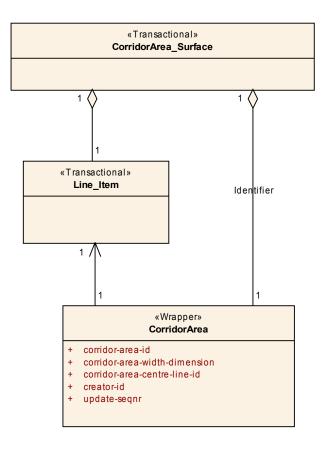


Figure 10-104 - CorridorArea_Surface

10.8.5 Ellipse_Surface

The Ellipse_Surface Transactional Artifact captures information about a specific planer surface that is defined by three points that establish the origin and the endpoints of the major and minor semi-axis. It is a support transactional used in the Surface_Area Transactional Artifact.

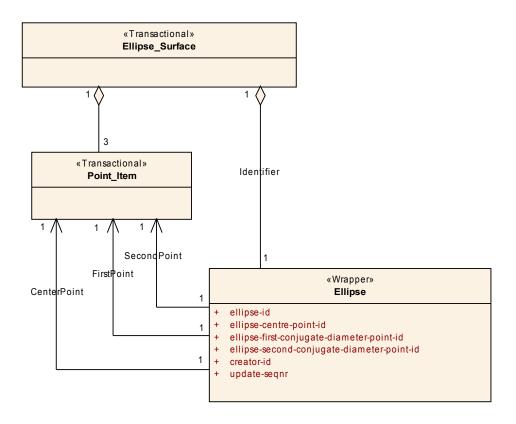


Figure 10-105 - Ellipse_Surface

10.8.6 FanArea_Surface

The FanArea_Surface Transactional Artifact captures information about a specific surface that is in the form of a truncated ring sector, lying between and bounded by the rays emanating from the center-point of the ring and having a specified central angle. It is a support transactional used in the Surface Area Transactional Artifact.

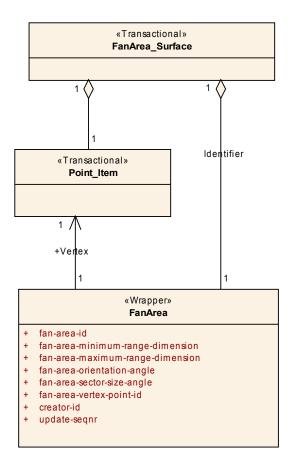


Figure 10-106 - FanArea_Surface

10.8.7 Geographic_Point

The Geographic_Point Transactional Artifact is a support transactional for Absolute_Point and captures information about an absolute point that has its position specified with respect to the 1984 World Geodetic System (WGS 84) ellipsoid.

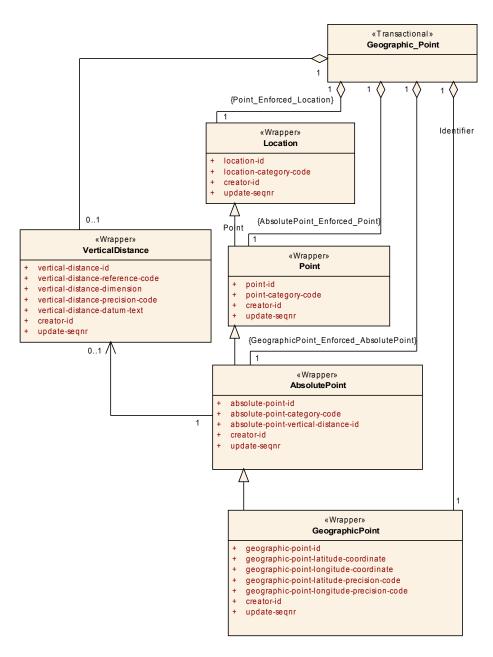


Figure 10-107 - Geographic Point

10.8.8 Geometric_Volume_Item

The Geometric_Volume_Item Transactional Artifact captures information about a specific location that is a three-dimensional bounded space. It has three subtypes; cone, sphere and cylinder. It is a support transactional used in the Location_Composite Transactional Artifact.

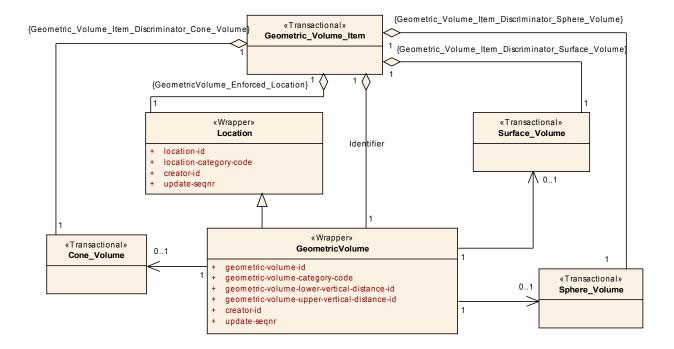


Figure 10-108 - Geometric_Volume_Item

10.8.9 LinePoint_Item

The LinePoint_Item Transactional Artifact captures information about one of an ordered sequence of points used to define a specific Line. This transactional is a support transactional used in the Line_Item Transactional Artifact.

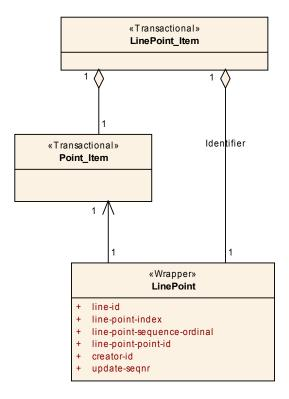


Figure 10-109 - LinePoint Item

10.8.10 Line_Item

The Line_Item Transactional Artifact captures information about a specific location that is defined by two or more points connected by one-dimensional line segments in an ordered sequence. This transactional is a support transactional used in the Location_Composite Transactional Artifact.

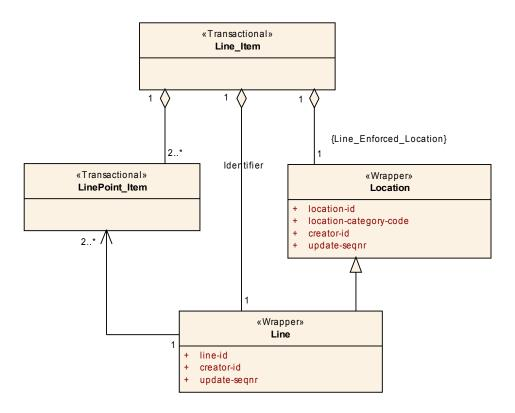


Figure 10-110-Line Item

10.8.11 Location_Composite

The Location_Composite Transactional Artifact captures information about locations with regard to the specification of the geometry that is required to describe operational objects. There are four classes of location: Point, Line, Surface, and Geometric Volume, which are encapsulated in the four Transactional Artifacts (Point_Item, Line_Item, Surface_Item and Geometric Volume Item) that are enclosed in this transactional.

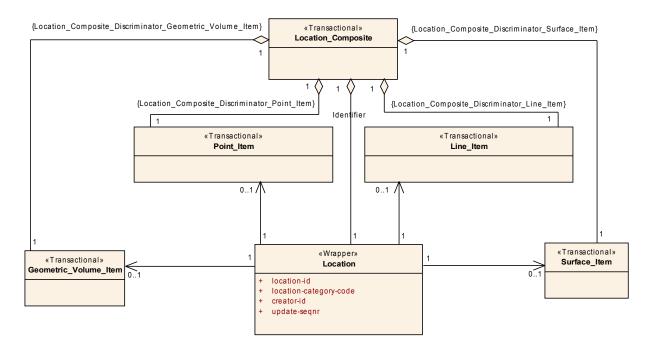


Figure 10-111 - Location_Composite

10.8.12 OrbitArea_Surface

The OrbitArea_Surface Transactional Artifact captures information about a specific surface that is (a) an open rectangular section defined by its width and the distance between the two specific points, and (b) closed by two half-circles with radii equal to half the width, and is positioned left, right or centered with respect to the line formed by the two defining points. It is a support transactional used in the Surface_Item Transactional Artifact.

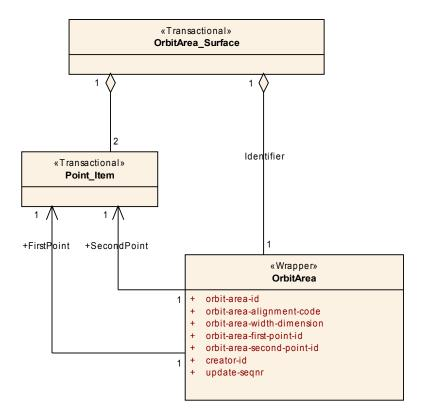


Figure 10-112 - OrbitArea Surface

10.8.13 Point_Item

The Point_Item Transactional Artifact captures information about a specific location that is defined by a zero-dimensional point. The specification of a Point is either with respect to a frame of reference that is a geodetic system (the model uses the World Geodetic System, 1984) or with respect to another Point. In the first case, the Point is termed an Absolute Point and in the second a relative point. Separate Transactional Artifacts have been defined for both of these cases, and appear on this transactional as support transactionals.

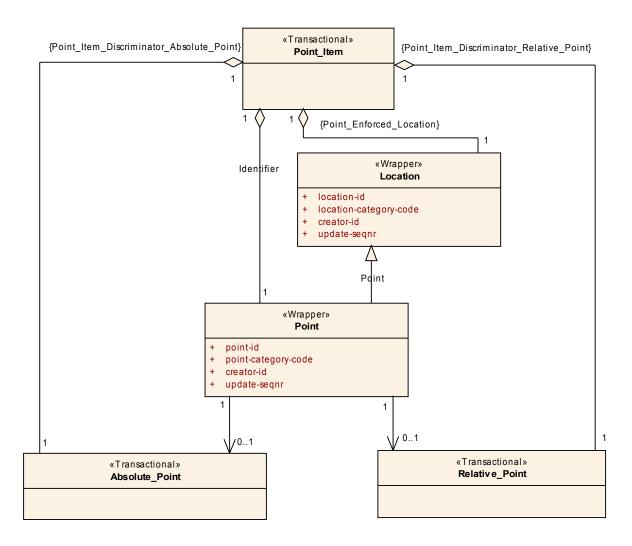


Figure 10-113 - Point Item

10.8.14 Point Reference

The Point_Reference Transactional Artifact captures information about a specific local frame of reference or Relative Coordinate System specified with respect to the location of three specific Points. A Point Reference is one of two ways (the other is an Object Reference) that a Relative Coordinate System can be defined. This transactional also encloses the Absolute_Reporting_Data Transactional Artifact in which information about the status report is captured.

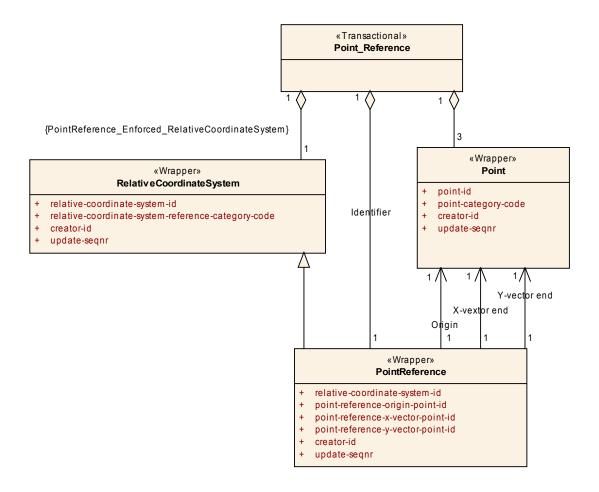


Figure 10-114 - Point Reference

10.8.15 PolyarcArea_Surface

The PolyarcArea_Surface Transactional Artifact captures information about a specific planar surface that has its boundaries defined by a circular arc and a polygonal segment defined by a specific line whose beginning coincides with the initial point of the arc and whose end coincides with the last point of the arc. It is a support transactional used in the Surface_Item Transactional Artifact.

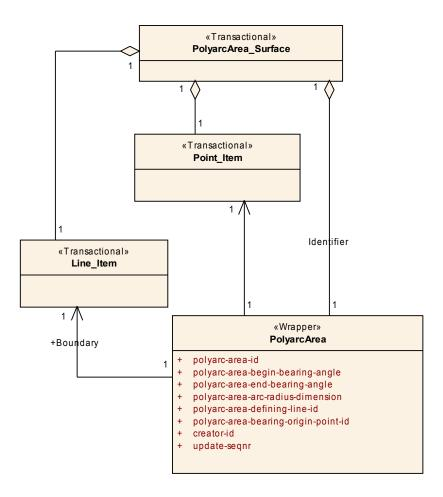


Figure 10-115 - PolyarcArea Surface

10.8.16 PolygonArea_Surface

The PolygonArea_Surface Transactional Artifact captures information about a specific planar surface that has its boundaries defined by a specific line forming a closed polygonal path. It is a support transactional used in the Surface_Item Transactional Artifact.

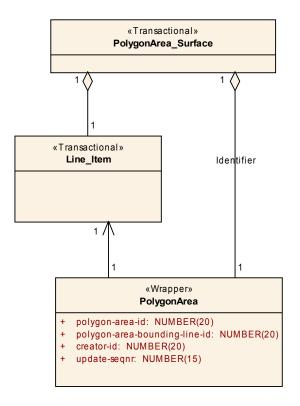


Figure 10-116 - PolygonArea Surface

10.8.17 Relative_Coordinate_System

The Relative_Coordinate_System Transactional Artifact captures information about a rectangular frame of reference defined by an origin and an x and y axis in the horizontal plane and a z-axis. A relative coordinate system enables the use of a local frame of reference, and may be specified with respect to an arbitrary point, or with respect of the location of an object.

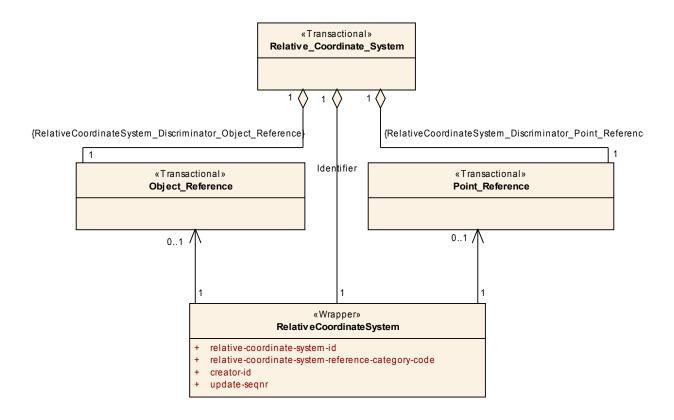


Figure 10-117 - Relative Coordinate System

10.8.18 Relative_Point

The Relative_Point Transactional Artifact captures information about a Point whose position is specified with respect to a relative coordinate system. This permits a specification of geometry in relation to a single point on the Earth. Relative geometry can simplify the specification of local geometry through the use of Cartesian offsets from the known point.

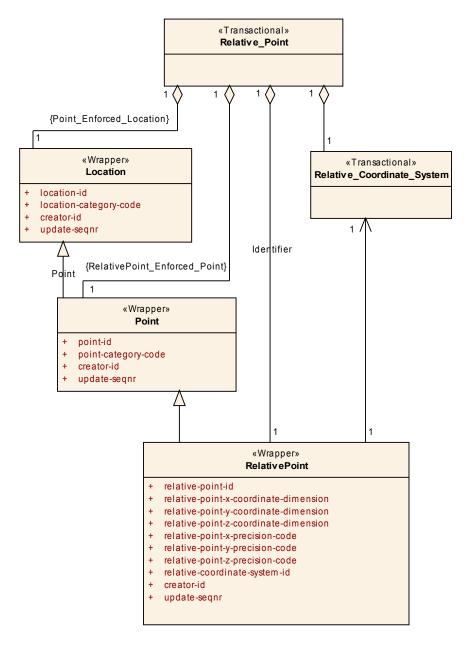


Figure 10-118 - Relative Point

10.8.19 Sphere_Volume

The Sphere_Volume Transactional Artifact captures information about a geometric-volume that has horizontal boundaries defined by the spherical surface determined by the radius and a specific point.

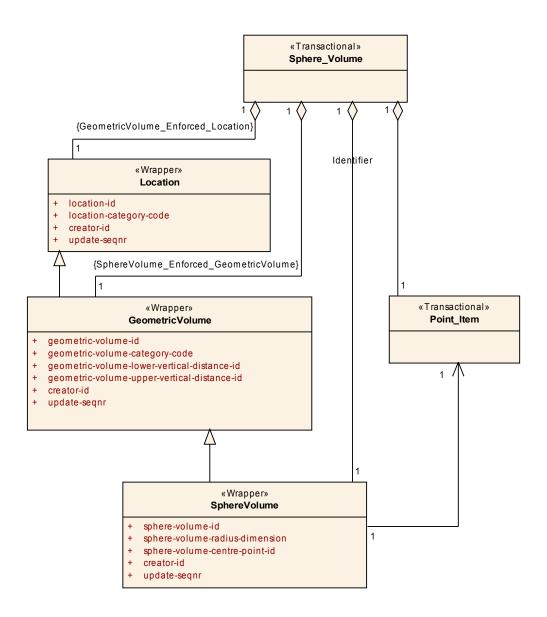


Figure 10-119 - Sphere Volume

10.8.20 Surface_Item

The Surface_Item Transactional Artifact captures information about any of the seven distinct geometric constructs that are surfaces (two-dimensional locations). Separate Transactional Artifacts have been defined fro each of these surface constructs and are enclosed in this transactional as support transactionals. They include the Transactional Artifacts: CorridorArea_Surface, Ellipse Surface, FanArea Surface, OrbitArea Surface, PolyarcArea Surface, PolygonArea Surface, and TrackArea Surface.

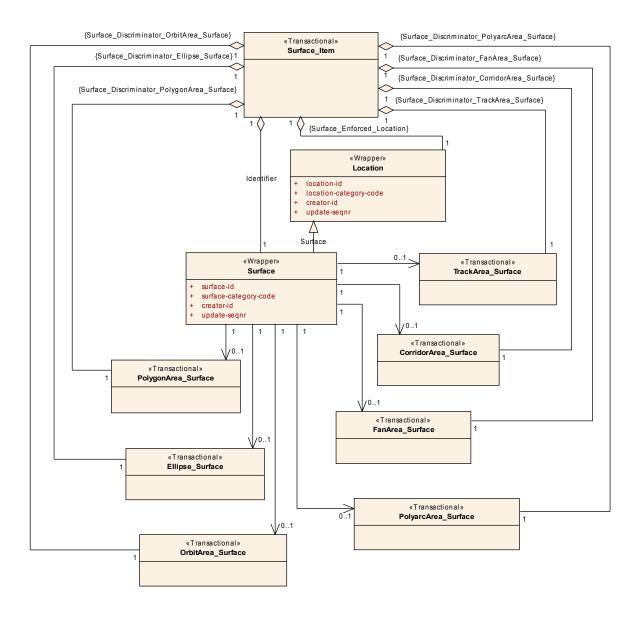


Figure 10-120 - Surface_Item

10.8.21 Surface_Volume

The Surface_Volume Transactional Artifact captures information about a geometric-volume that has horizontal boundaries specified by a specific surface.

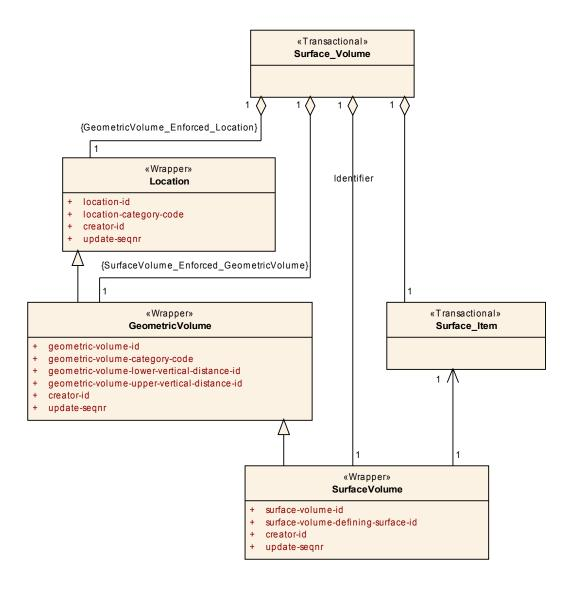


Figure 10-121 - Surface_Volume

10.8.22 TrackArea_Surface

The TrackArea_Surface Transactional Artifact captures information about a specific planar surface that is rectangular with its length defined by two specific Points, and its width by the sum of the widths to the left and right of the line between the two Points. It is a support transactional used in the Surface_Item Transactional Artifact...

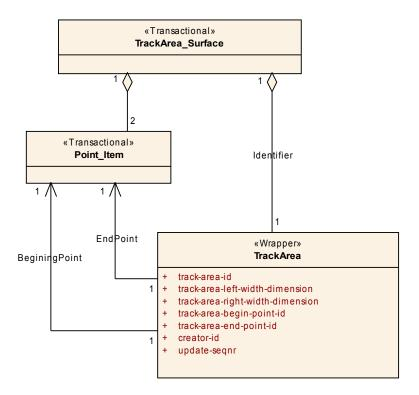


Figure 10-122 - TrackArea Surface

10.9 Materiel

The Materiel package presents data patterns that define and specify equipment, apparatus or supplies of operational interest, in terms of JC3IEDM information elements.

10.9.1 Consumable_Materiel_Type

The Consumable_Materiel_Type Transactional Artifact captures information about those materiel-types that are expendable classes of supply, such as types of food, water, and shelter, as well as of ammunition or types of chemical materials. The information captured in this transactional relates primarily to the packaging and issue of these consumables, but also includes information about the perishability and hazards posed by the type of materiel.

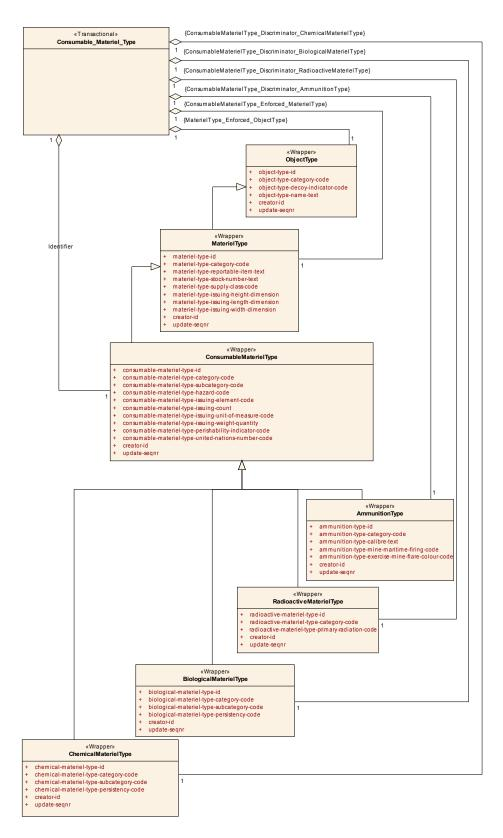


Figure 10-123 - Consumable_Materiel_Type

10.9.2 Equipment_Type

The Equipment_Type Transactional Artifact captures information about a Materiel Type that is not intended for consumption.

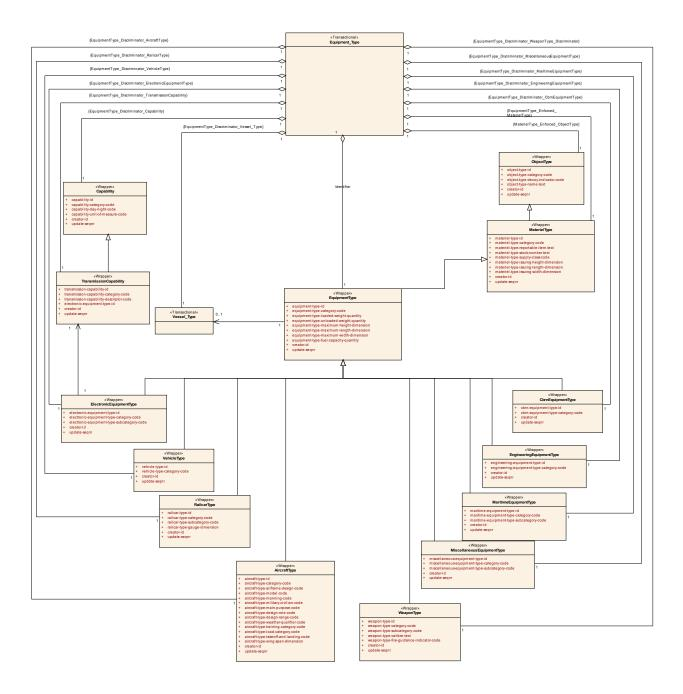


Figure 10-124 - Equipment Type

10.9.3 Materiel_Item

The Material_Item Transactional Artifact captures information about an individually identified instance of equipment, apparatus or supplies of military interest without distinction as to its application for administrative or combat purposes. There is only one subtype of material, an Instrument Landing System.

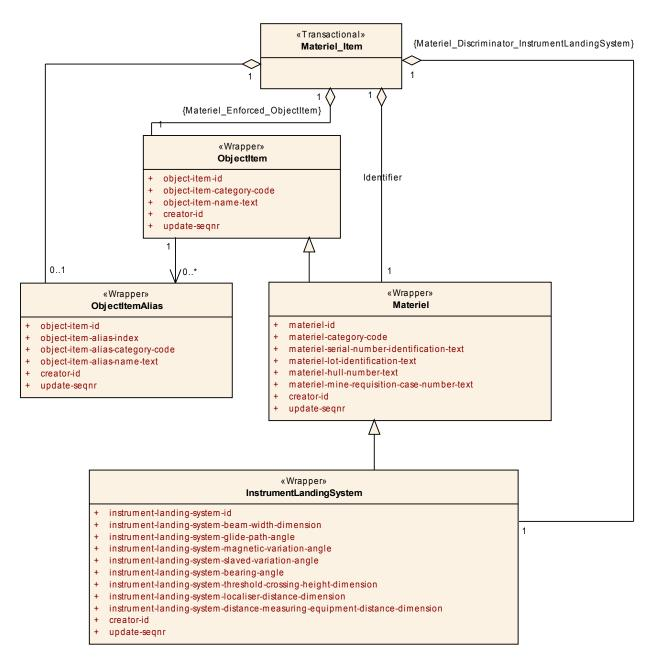


Figure 10-125 - Materiel Item

10.9.4 Materiel_Item_Type

The Material_Item_Type Transactional Artifact captures information about the perceived classification of a specific material-item as a specific material-type. This transactional encloses the Absolute_Reporting_Data Transactional Artifact in which information about the type classification is captured.

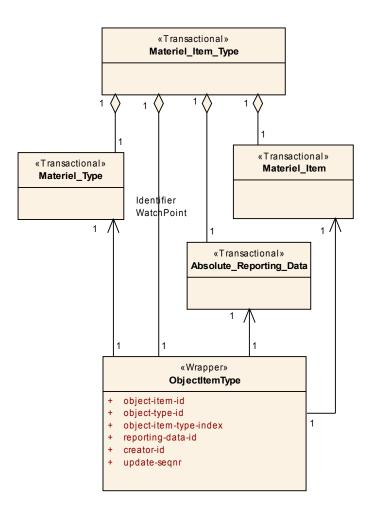


Figure 10-126 - Materiel Item Type

10.9.5 Materiel_Position

The Material_Position Transactional Artifact captures information about the association of a material to a location so that the geographic position of the material can be specified. This transactional encloses the Location_Composite Transactional Artifact to support the specification of the location in geometrical terms. This transactional also encloses the Absolute_Reporting_Data Transactional Artifact in which information about the location association is captured.

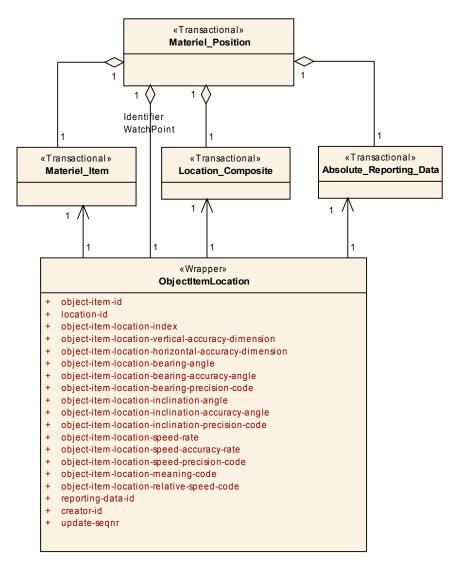


Figure 10-127 - Materiel Position

10.9.6 Materiel_Status

The Material_Status Transactional Artifact captures information about the condition or status of a specific Material. The status information captured pertains primarily to the operational status and usage of the material, although it also conveys the status of its appearance in terms of colour and markings. This transactional also encloses the Absolute_Reporting_Data Transactional Artifact in which information about the status report is captured.

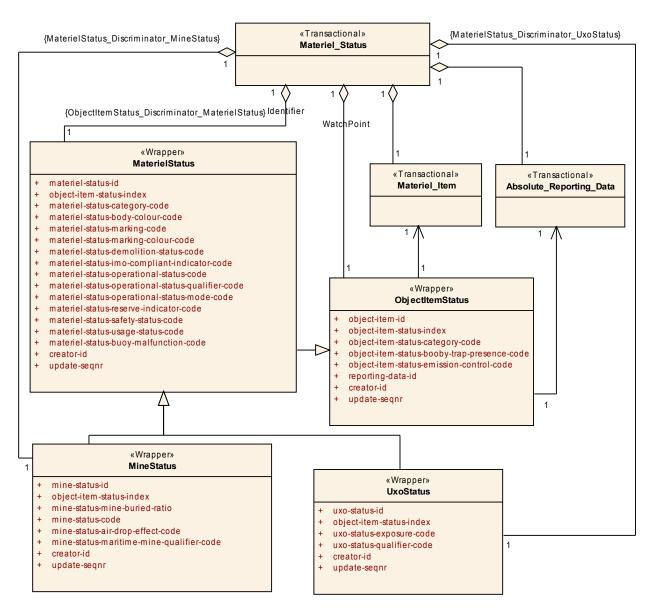


Figure 10-128 - Materiel Status

10.9.7 Materiel_Type

The Material_Type Transactional Artifact captures information about a specific type of Material that is equipment, apparatus or supplies of operational interest without distinction as to its application for administrative or functional purposes. There are many types of Material, and three broad hierarchies of these types have been used to capture the additional information characteristics. Each of these hierarchies: Material Type itself, Equipment Type, and Consumable Material Type are themselves expressed as Transactional Artifacts.

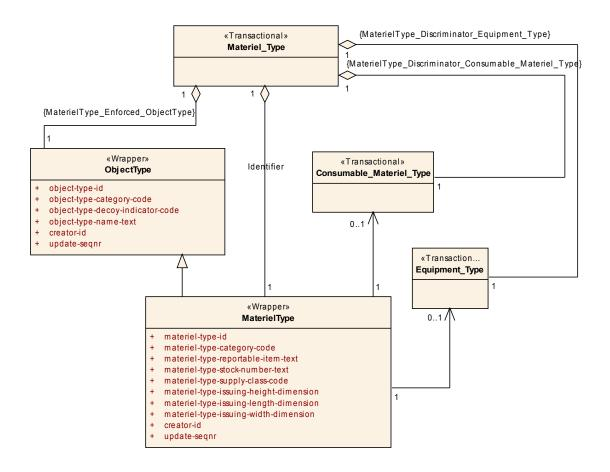


Figure 10-129 - Materiel Type

10.9.8 Principal_Equipment_Type

The Principal_Equipment_Type Transactional Artifact captures the minimum acceptable equipment type information which is predominately associated with a specific type of Unit. Principal_Equipment_Type is a support transactional of Transactional Artifact Unit Type.

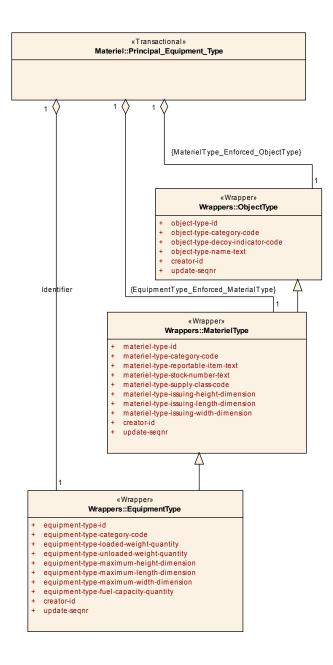


Figure 10-130 - Principal Equipment Type

10.9.9 Vessel_Type

The Vessel_Type captures information about a type of material that is designed to operate on or under the water surface.

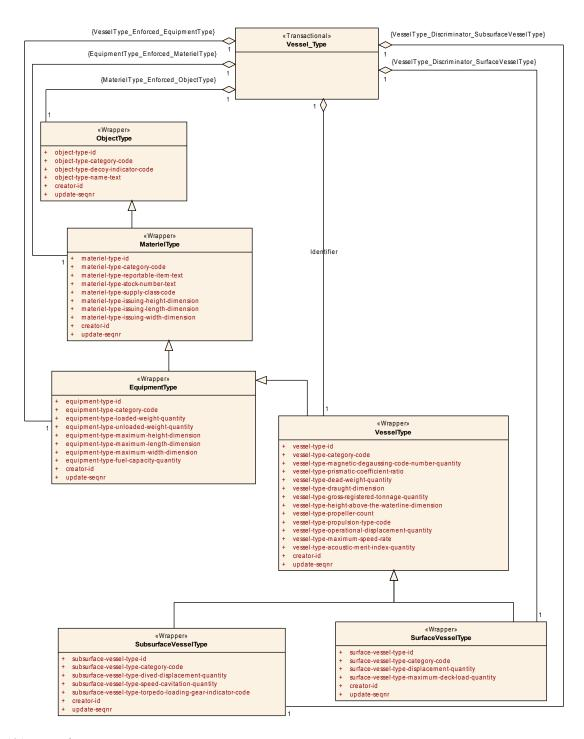


Figure 10-131 - Vessel_Type

10.10 MeteorologicalFeature

The MeteorologicalFeature package presents data patterns that describe reported or forcast weather and light conditions in terms of JC3IEDM information elements.

10.10.1 MeteorologicalFeature_Item

The MeteorologicalFeature_Item Transactional Artifact captures information about a specific instance of weather and light conditions at a specific location at a specific time that has been reported or forecast. A number of child transactionals contribute to the assembly of a complete meteorological picture: including Atmosphere, Cloud_Cover, Icing, Precipitation, Wind, Light, and Visibility.

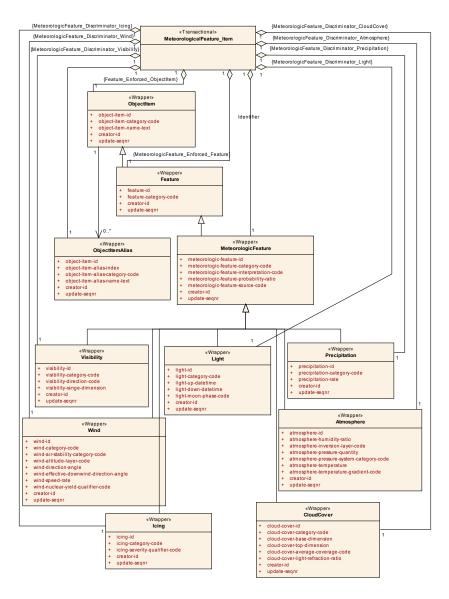


Figure 10-132 - MeteorologicalFeature Item

10.10.2 MeteorologicalFeature_Position

The MeteorologicalFeature_Position Transactional Artifact captures information about the association of a meteorological-feature to a location so that the geographic position of the meterological-feature can be specified. This transactional encloses the Location_Composite Transactional Artifact to support the specification of the location in geometrical terms. This transactional also encloses the Absolute_Reporting_Data Transactional Artifact in which information about the location association is captured.

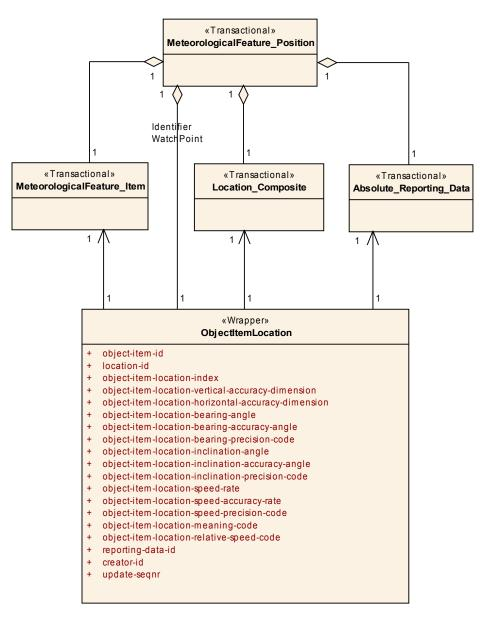


Figure 10-133 - MeteorologicalFeature Position

10.11 ObjectItem

The ObjectItem package presents data patterns that describe individually identified objects that have military or civilian significance, in terms of JC3IEDM information elements.

10.11.1 Object_Item_Address

The Object_Item_Address Transactional Artifact captures information about the association between an object-item and an address to specify the means by which a Facility, Person or Organization can be accessed. This transactional encloses the Absolute Reporting Data Transactional Artifact in which information about the association report is captured.

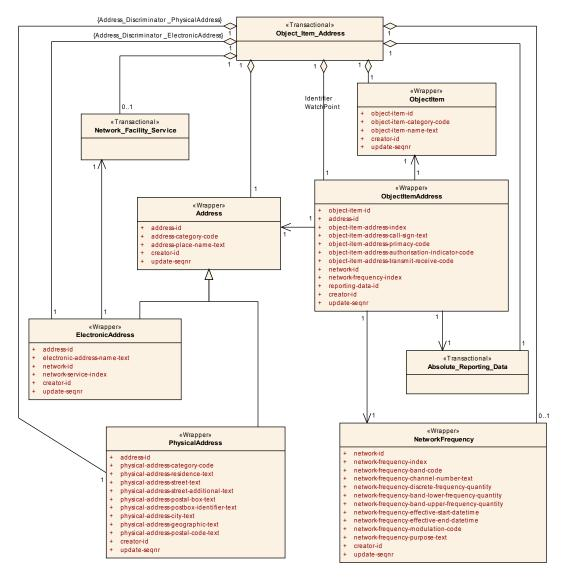


Figure 10-134 - Object Item Address

10.11.2 Object_Item_Affiliation

The Object_Item_Affiliation Transactional Artifact captures information about the allegiances or affiliations to which an object-item may ascribe. Four classes of affiliations (geopolitical, religion, ethnic group, and functional group) provide a rationally organized set of values to enable the capture of multiple affiliations. This transactional encloses the Absolute_Reporting_Data Transactional Artifact in which information about the affiliation report is captured.

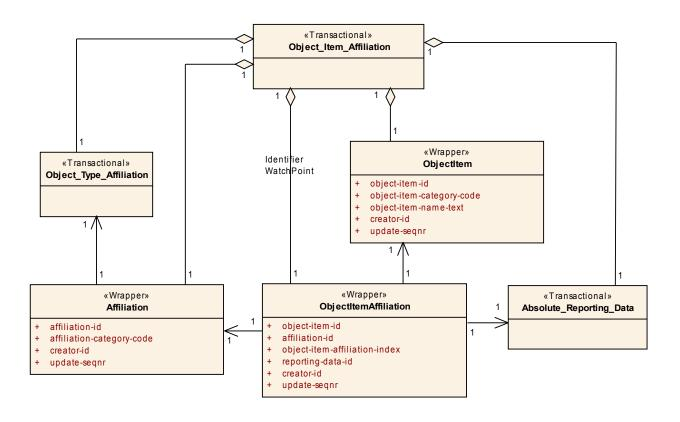


Figure 10-135 - Object Item Affiliation

10.11.3 Object_Item_Assoc

The Object_Item_Association Transactional Artifact captures information about the associations between specific pairs of object-items. The ActionTask Wrapper linked to the ObjectItemAssociate captures information about how that association is to be carried out (e.g., the Object_Item_Association states that A "Is supplied by" B and the associated ActionTask describes how the resupply will be conducted).

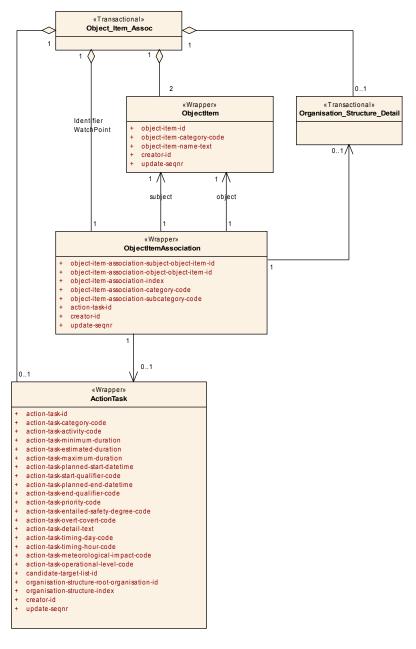


Figure 10-136 - Object Item Assoc

10.11.4 Object_Item_Assoc_Status

The Object_Item_Association_Status Transactional Artifact captures information about the status of the associations between specific pairs of object-items. Its primary purpose is to mark the beginning and termination of the association. This transactional encloses the Absolute_Reporting_Data Transactional Artifact in which information about the association status report is captured.

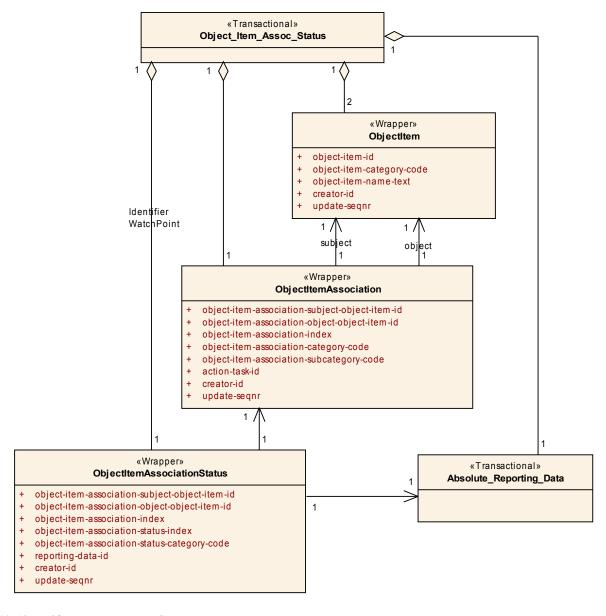


Figure 10-137 - Object Item Assoc Status

10.11.5 Object_Item_Capability

The Object_Item_Capability Transactional Artifact captures information about the perceived capabilities of a specific object-item. This transactional encloses the Capability_Composite Transactional Artifact in which the normal capabilities of the object-types are kept.

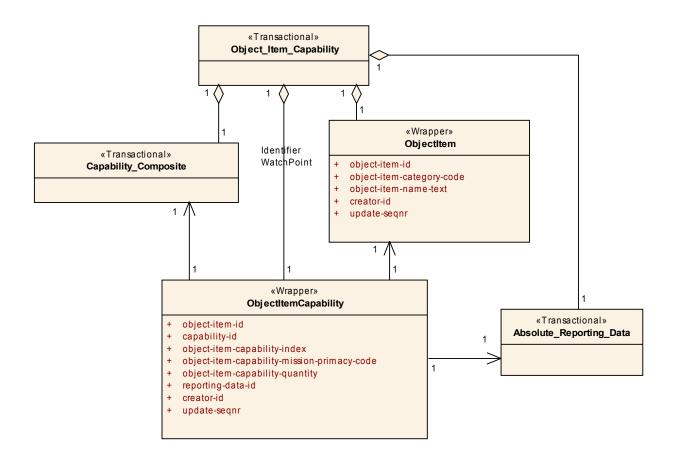


Figure 10-138 - Object Item Capability

10.11.6 Object_Item_Group_Account

The Object_Item_Group_Account Transactional Artifact captures information that establishes an accounting for sets of groups that are associated with a specific object-item and may be associated with an Action during a specific time period as report in Absolute_Reporting_Data. This transactional encloses the Object_Item_Group_Account_Detail Transactional Artifact in which the detailed statistics are kept. As an example, an Object_Item_Group_Account can be used to establish an accounting of person types in a shelter (Object-Item) as a result of a natural disaster (Action). The Object_Item_Group_Account_Detail captures the account data regarding people of various types (e.g., male and female either injured or healthy).

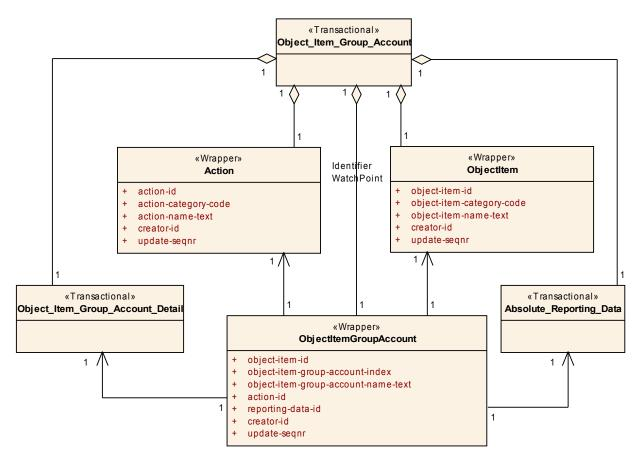


Figure 10-139 - Object Item Group Account

10.11.7 Object_Item_Group_Account_Detail

The Object_Item_Group_Account_Detail Transactional Artifact captures information about the total count and condition of a specific group (person-types) that is included in a specific Object Item Group Account, and categorized by a specific Group Characteristic.

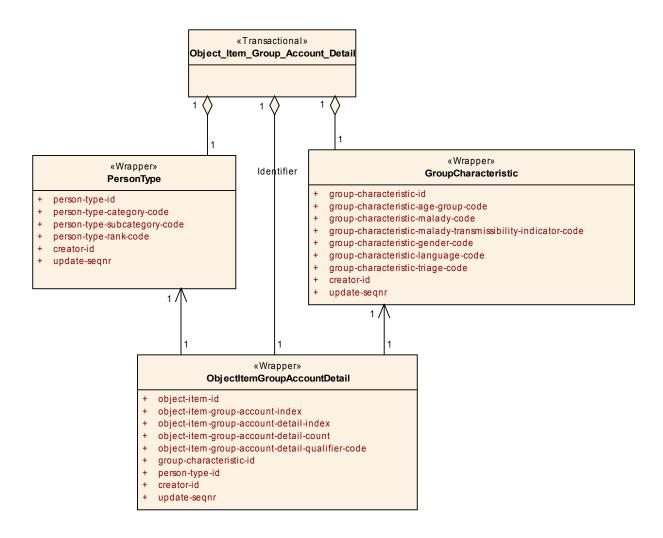


Figure 10-140 - Object Item Group Account Detail

10.11.8 Object_Item_Hostility_Status

The Object_Item_Hostility_Status Transactional Artifact captures information about the perceived hostility classification of an Object_Item as determined by the classifying / reporting organization. This transactional also encloses the Absolute Reporting Data Transactional Artifact in which information about the status report is captured.

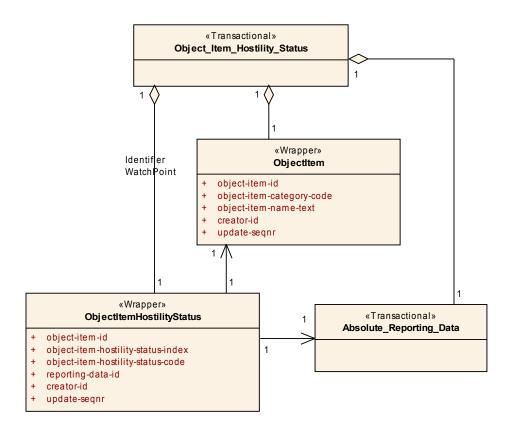


Figure 10-141 - Object Item Hostility Status

10.11.9 Object Item Reference Assoc

The Object_Item_Reference_Association Transactional Artifact captures information about the nature of the relationship between a specific object-item and a specific reference and optionally its security classification.

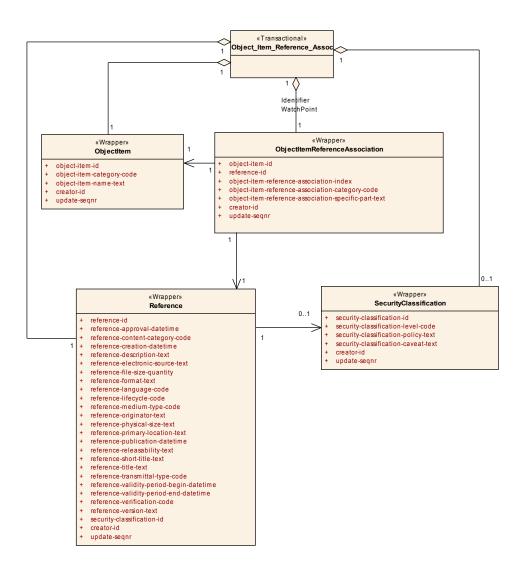


Figure 10-142 - Object Item Reference Assoc

10.11.10 Object_Item_Type

The Object_Item_Type Transactional Artifact captures information about the association of a specific object-item to a specific object_type. This transactional encloses the Absolute_Reporting_Data Transactional Artifact in which information about the association assignment report is captured.

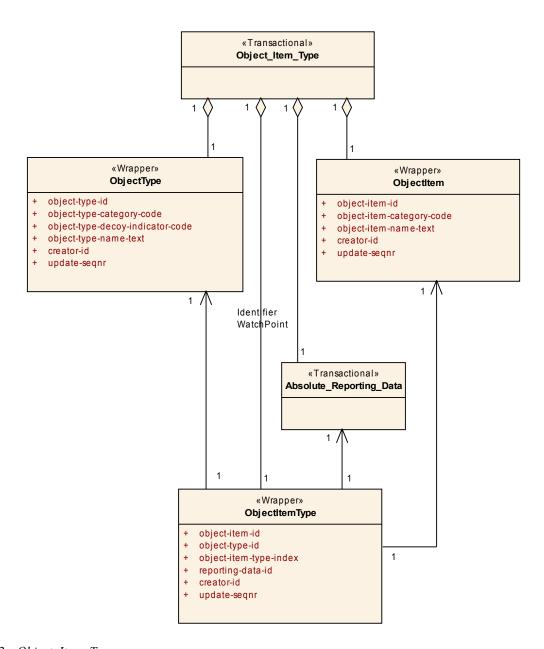


Figure 10-143 - Object_Item_Type

10.11.11 Object_Reference

The Object Reference Transactional Artifact captures information about a specific local frame of reference or Relative Coordinate System specified with respect to the location of a specific object-item. An Object Reference is one of two ways (the other is a Point Reference) that a Relative Coordinate System can be defined. This transactional also encloses the Absolute_Reporting_Data Transactional Artifact in which information about the status report is captured.

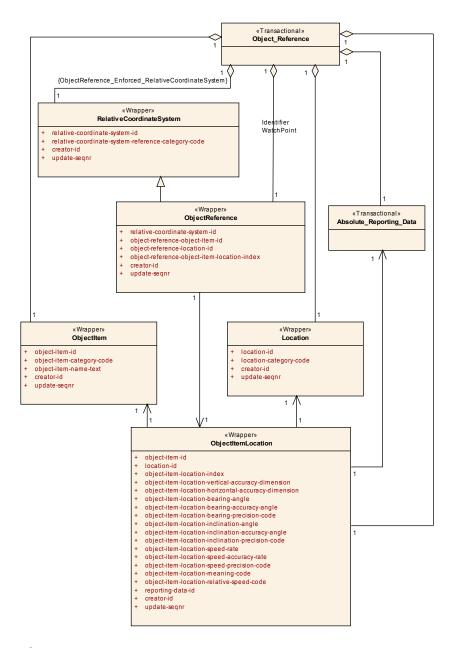


Figure 10-144 - Object Reference

10.12 ObjectType

The ObjectType package presents data patterns that describe individually identified classes of objects that have military or civilian significance, in terms of JC3IEDM information elements.

10.12.1 Object_Item_Object_Type_Establishment

The Object_Item_Object_Type_Establishment Transactional Artifact captures information about the object-items in an establishment. An Establishment enables specifying the composition of types of objects in terms of other types. Thus, for example, a commander may require the capability to specify that a certain unit type is authorised to have certain numbers of facility or materiel types; to specify that a type of unit is composed of certain numbers of other unit types; or to specify that a type of unit is composed of certain numbers of person types.

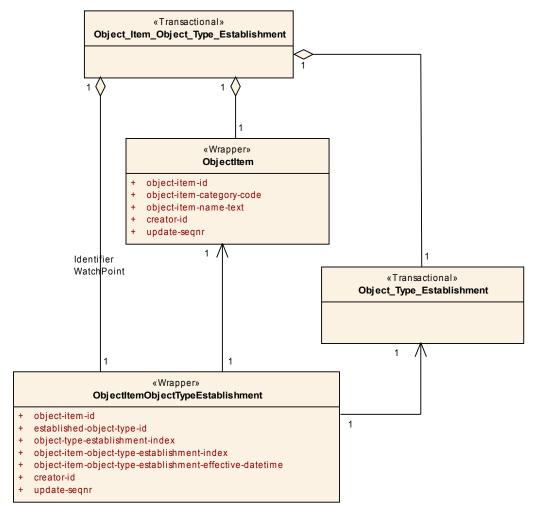


Figure 10-145 - Object Item Object Type Establishment

10.12.2 Object_Type

The Object_Type Transactional Artifact captures information about an individually identified class of objects that have operational significance.

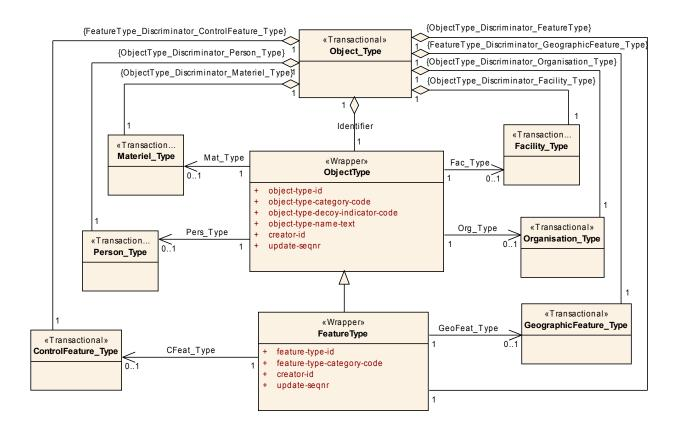


Figure 10-146 - Object_Type

10.12.3 Object_Type_Affiliation

The Object_Type_Affiliation Transactional Artifact captures information about the allegiances or affiliations to which an object-type may be assigned. Four classes of affiliations (geopolitical, religion, ethnic group, and functional group) provide a set of values that enable the capture of multiple affiliations.

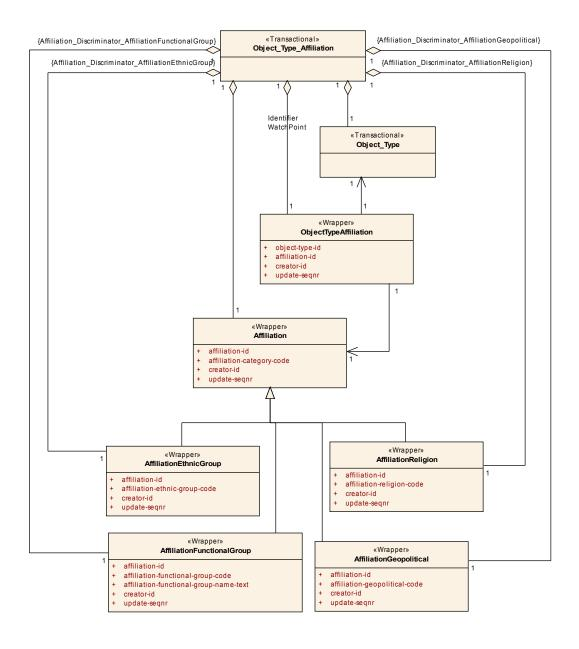


Figure 10-147 - Object Type Affiliation

10.12.4 Object_Type_Capability_Norm

The Object_Type_Capability_Norm Transactional Artifact captures information about the standard value of a specific capability of a specific object-type. This transactional encloses the Capability_Composite Transactional Artifact in which the normal capabilities of the object-types are kept.

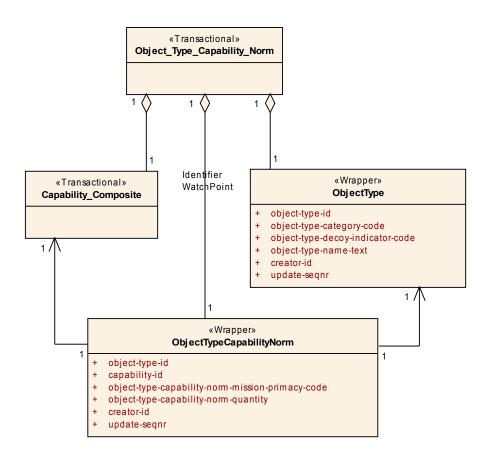


Figure 10-148 - Object_Type_Capability_Norm

10.12.5 Object_Type_Establishment

The Object_Type_Establishment Transactional Artifact captures the instances of authorisation or other form of specification which associates with the established object type under specified conditions. Object_Type_Establishment is a support transactional of Transactional Artifacts Object_Item_Object_Type_Establishment and Object_Type_Establishment_Detail.

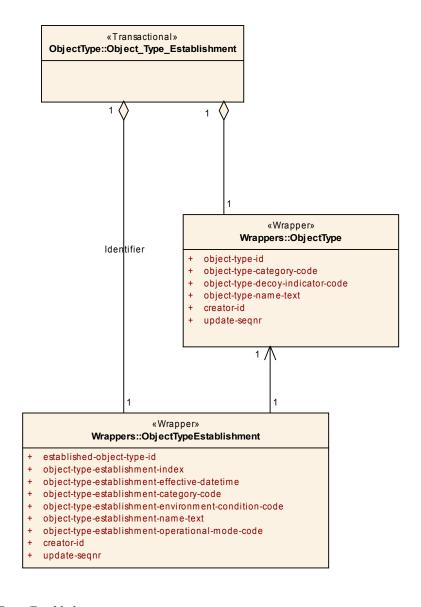


Figure 10-149 - Object Type Establishment

10.12.6 Object_Type_Establishment_Detail

The Object_Type_Establishment_Detail Transactional Artifact captures information about the number of a specific object-type that is authorized in a specific composition or object-type-establishment. It encloses the Transactional Artifact Object Type Establishment.

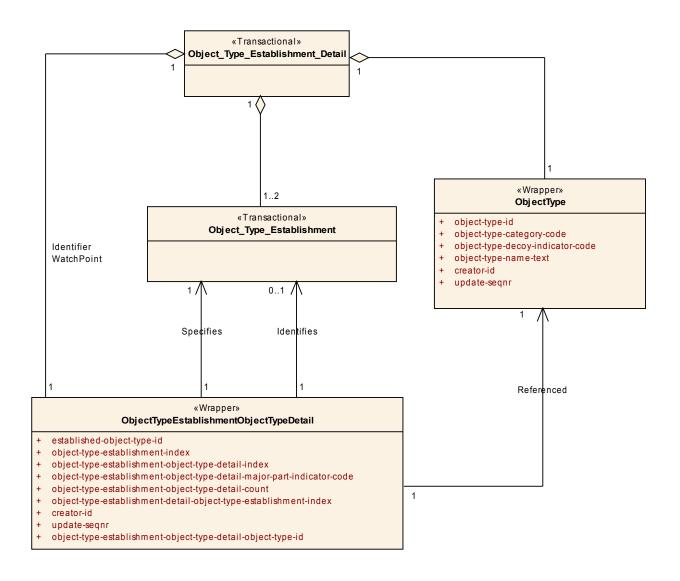


Figure 10-150 - Object Type Establishment Detail

10.12.7 Object_Type_Reference_Assoc

The Object_Type_Reference_Association Transactional Artifact captures information about the nature of the relationship between a specific object-type and a specific reference. This transactional encloses the Absolute_Reporting_Data Transactional Artifact in which information about the association status report is captured.

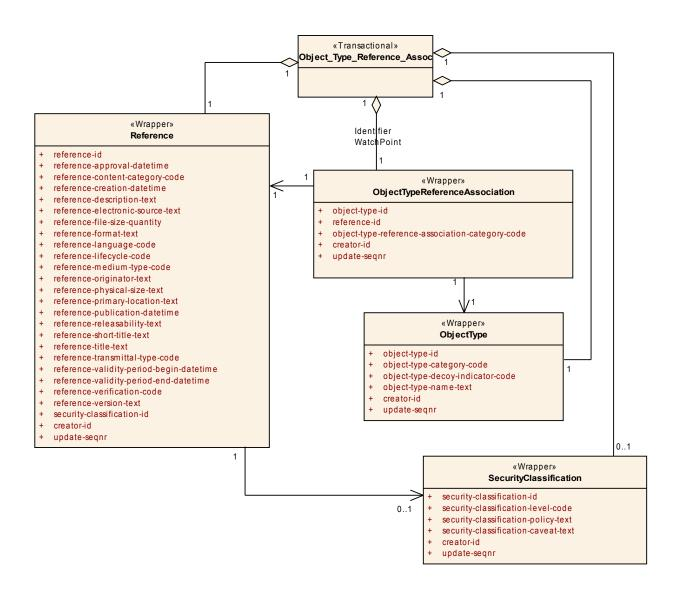


Figure 10-151 - Object_Type_Reference_Assoc

10.13 Organisation

The Organization package presents data patterns that describe individually identified administrative or functional structures that have military or civilian significance, in terms of JC3IEDM information elements.

10.13.1 Executive_Military_Organisation_Type

The Executive_Military_Organisation_Type Transactional Artifact captures information about a military-organisation-type whose function is to manage and direct the military establishment.

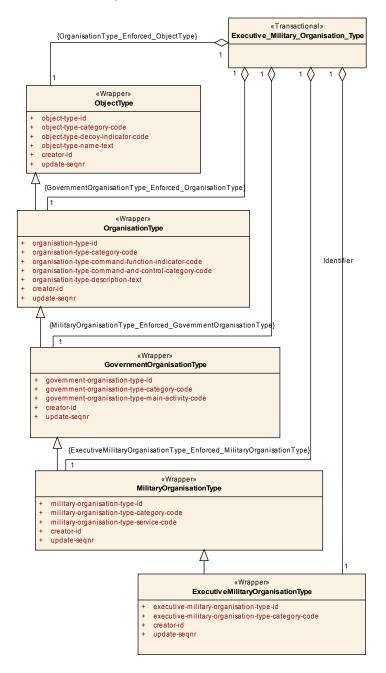


Figure 10-152 - Executive Military Organisation Type

10.13.2 Government_Organisation_Type

The Government Organisation Type Transactional Artifact captures information about type of organization that controls and administers public policy under either a national or international mandate. It has one Subtype, Military Organisation Type.

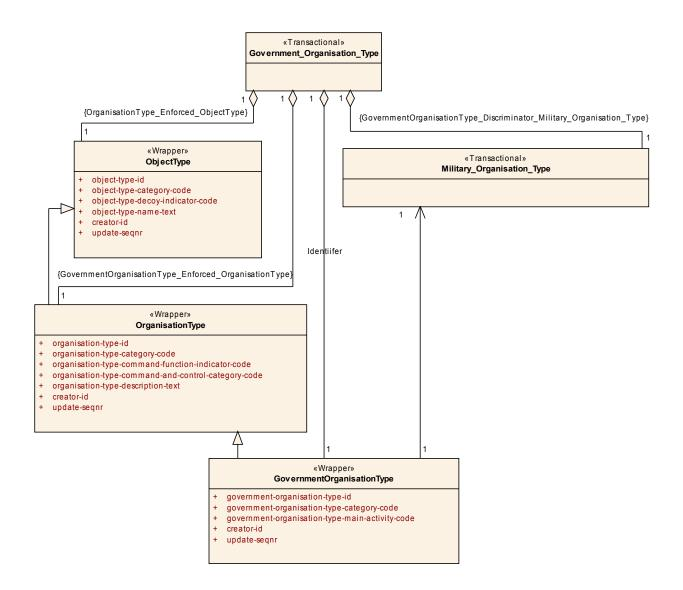


Figure 10-153 - Government Organisation Type

10.13.3 Military_Organisation_Type

The Military_Organisation_Type Transactional Artifact captures information about a government-organisation-type that is officially sanctioned and is trained and equiped to exert force.

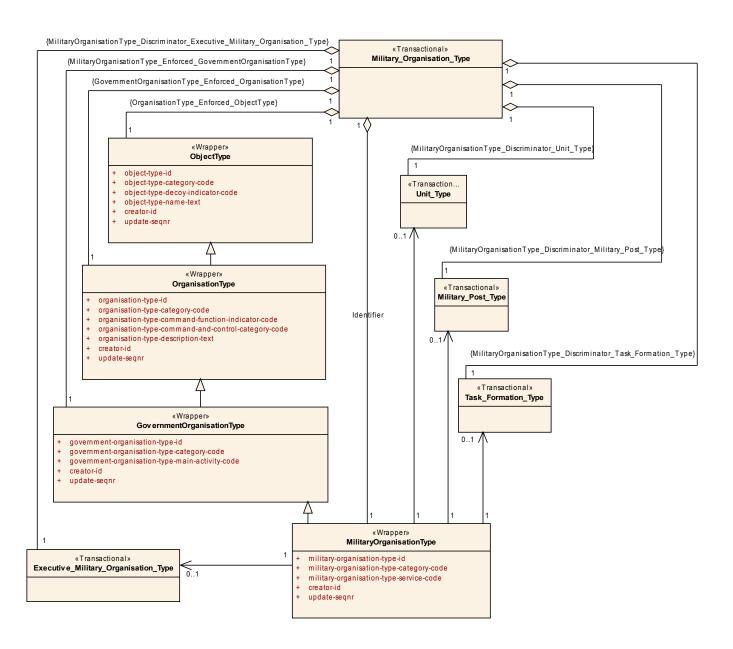


Figure 10-154 - Military_Organisation_Type

10.13.4 Military_Post_Type

The Military_Post_Type Transactional Artifact captures information about a military-organisation-type with a set of duties that can be filled by one person.

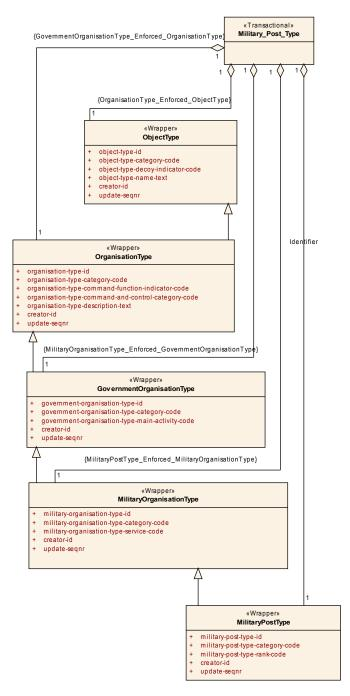


Figure 10-155 - Military_Post_Type

10.13.5 Organisation_ActionTask_ROE

The Organisation_ActionTask_ROE Transactional Artifact captures information about the status relationship between a specific organization and a specific Action-Task-Rule-of-Engagement with respect to a request for cancellation, authorization, etc. The organisation role may be to request or approve the imposition or removal of a specific ActionTask_ROE. This transactional encloses the ActionTask_ROE Transactional Artifact.

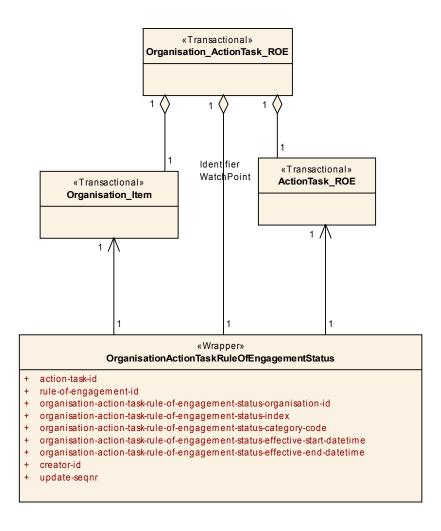


Figure 10-156 - Organisation ActionTask ROE

10.13.6 Organisation_Action_Assoc

The Organisation_Action_Assoc Transactional Artifact captures information about the relationship indicating the role (such as initiates, plans, oversees the execution of, etc.) of a specific organization with respect to a specific action.

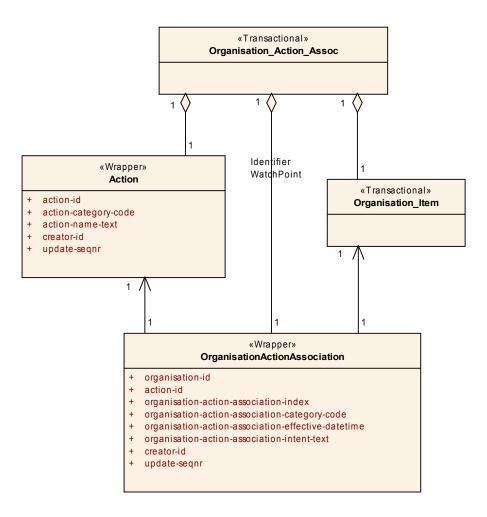


Figure 10-157 - Organisation Action Assoc

10.13.7 Organisation_Item

The Organisation_Item Transactional Artifact captures information about an individually identified instance of an Organisation, to which military or civilian significance is attached. Organisations subtype into Units and Convoys.

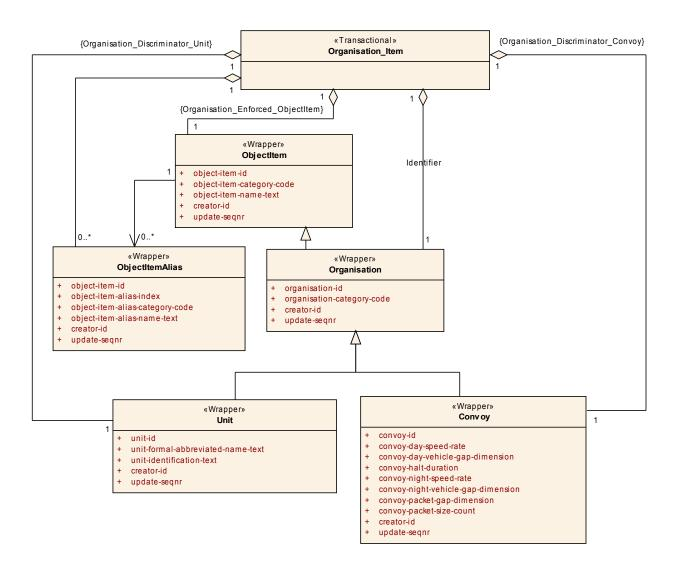


Figure 10-158 - Organisation_Item

10.13.8 Organisation_Item_Type

The Organisation_Item_Type Transactional Artifact captures information about the perceived classification of a specific organisation-item as a specific organisation-type. This transactional encloses the Absolute_Reporting_Data Transactional Artifact in which information about the type classification is captured.

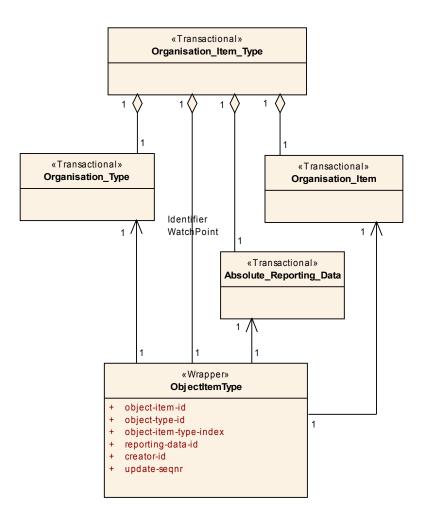


Figure 10-159 - Organisation_Item_Type

10.13.9 Organisation_Materiel_Type_Assoc

The Organisation_Material_Type_Assoc Transactional Artifact captures information about the relationship between a specific organisation and a specific material-type, which is normally established to define local reporting requirements.

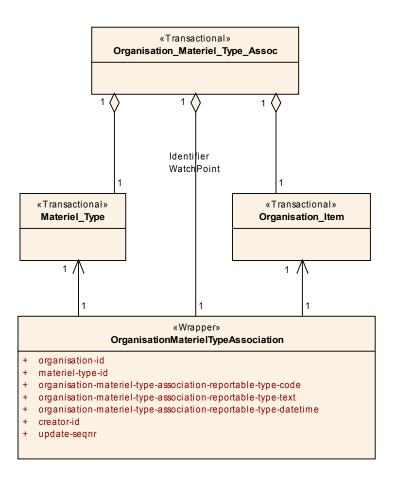


Figure 10-160 - Organisation Materiel Type Assoc

10.13.10 Organisation_Plan_Order_Assoc

The Organisation_Plan_Order_Assoc Transactional Artifact captures information about the association of a specific organization to a specific plan-order, specifying the role of the organization with respect to the plan-order. The types of roles include: is approving authority for, is responsible for the preparation of, is responsible for the distribution of, has execution oversight for, and, is the issuing headquarters for.

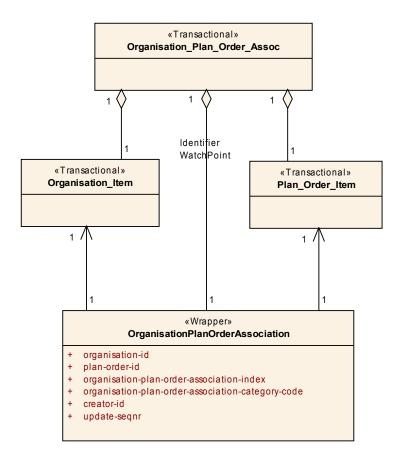


Figure 10-161 - Organisation Plan Order Assoc

10.13.11 Organisation_Plan_Order_Assoc_Status

The Organisation_Plan_Order_Assoc Transactional Artifact captures information about the condition or state of a specific association of a specific organization to a specific plan-order. The status refers to the beginning or termination of the association. This transactional also encloses the Absolute_Reporting_Data Transactional Artifact in which information about the status report is captured.

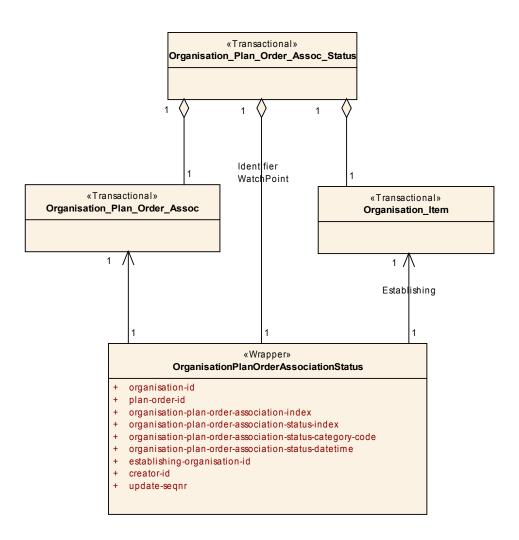


Figure 10-162 - Organisation_Plan_Order_Assoc_Status

10.13.12 Organisation_Position

The Organisation_Position Transactional Artifact captures information about the association of an organisation to a location so that the geographic position of the organisation can be specified. This transactional encloses the Location_Composite Transactional Artifact to support the specification of the location in geometrical terms. This transactional also encloses the Absolute Reporting Data Transactional Artifact in which information about the location association is captured.

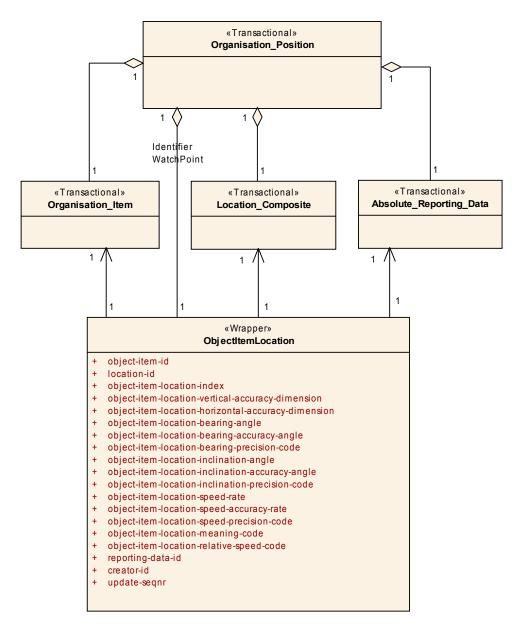


Figure 10-163 - Organisation Position

10.13.13 Organisation_Reference_Assoc

The Organisation_Reference_Assoc Transactional Artifact captures information about the nature of the relationship between a specific organisation and a specific reference, such as, is approval authority for or is planner of, etc.

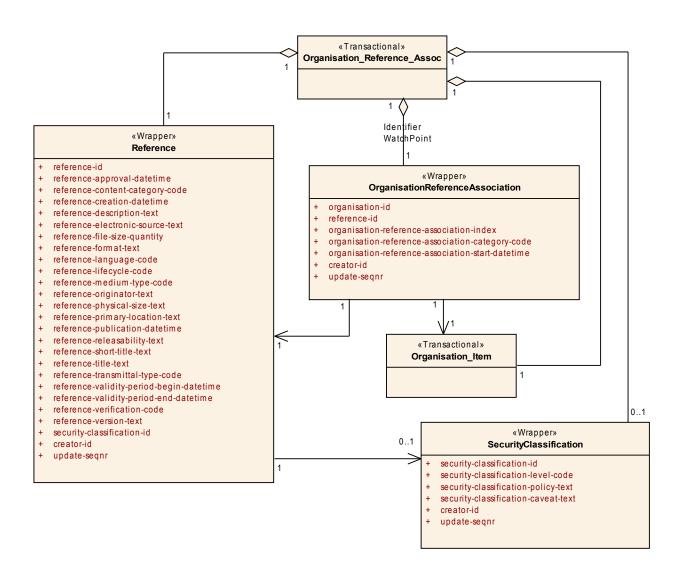


Figure 10-164 - Organisation Reference Assoc

10.13.14 Organisation_Status

The Organisation_Status Transactional Artifact captures information about the condition or status of a specific organisation. The status information captured pertains primarily to the operational status of the organization. This transactional also encloses the Absolute_Reporting_Data Transactional Artifact in which information about the status report is captured.

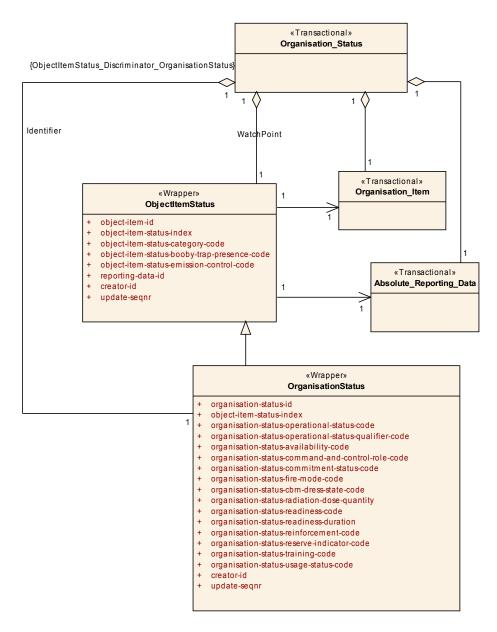


Figure 10-165 - Organisation Status

10.13.15 Organisation_Structure

The Organisation_Structure Transactional Artifact captures information about the hierarchical configuration of a root organization, in which the configuration is specified by reference to a set of associations between instances of object-item. These instances are captured in an enclosed Transactional Artifact Organisation_Structure_Detail. This transactional also encloses the Absolute_Reporting_Data Transactional Artifact in which information about the association report is captured.

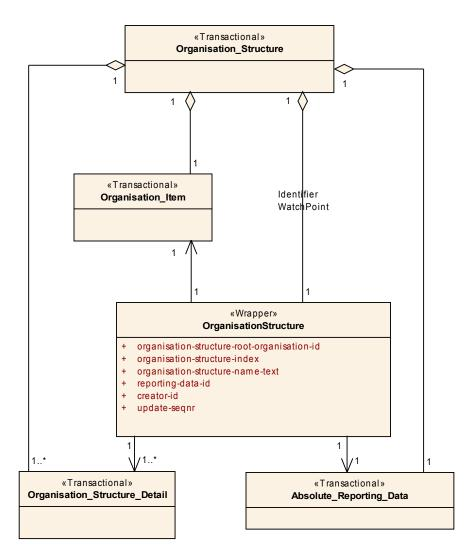


Figure 10-166 - Organisation_Structure

10.13.16 Organisation_Structure_Detail

The Organisation_Structure_Detail Transactional Artifact captures information about the specific object-item-associations that are elements of (and together define) the organization-structure. The category_code of the referenced object_item_association describes the organisational relationship between the referenced subject_object and object_object items.

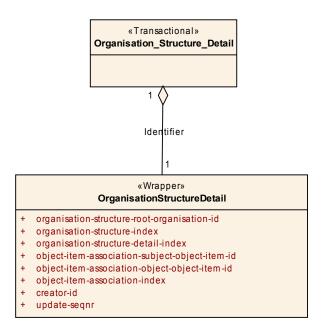


Figure 10-167 - Organisation Structure Detail

10.13.17 Organisation_Type

The Organisation_Type Transactional Artifact captures information about a specific type of Organisation that is of operational interest. An Organisation_Type represents an administrative or functional structure constituted to accomplish an aim, purpose or mission. An important class of the Organization-Type pertains to governmental organizations, which include military organizations. An optional Government_Organisation_Type, Transactional Artifact has been specified and is enclosed in this Organisation Type Transactional Artifact.

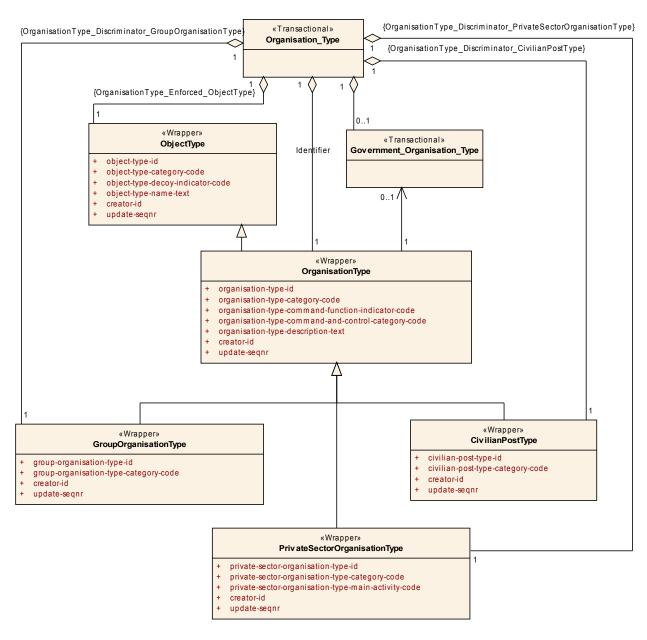


Figure 10-168 - Organisation Type

10.13.18 Task_Formation_Type

The Task_Formation_Type Transactional Artifact captures information about a military-organisation-type that is constituted on a temporary or semi-permanent basis for the purpose of carrying out a specific mission, operation or task.

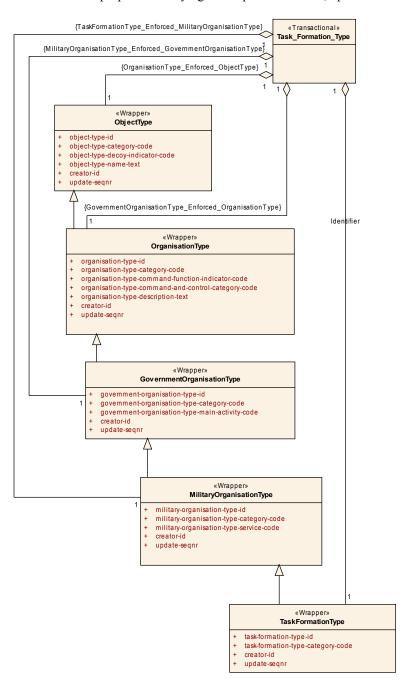


Figure 10-169 - Task Formation Type

10.13.19 Unit_Type

The Unit_Type Transactional Artifact captures information about a military-organisation-type whose structure is defined by a competent authority.

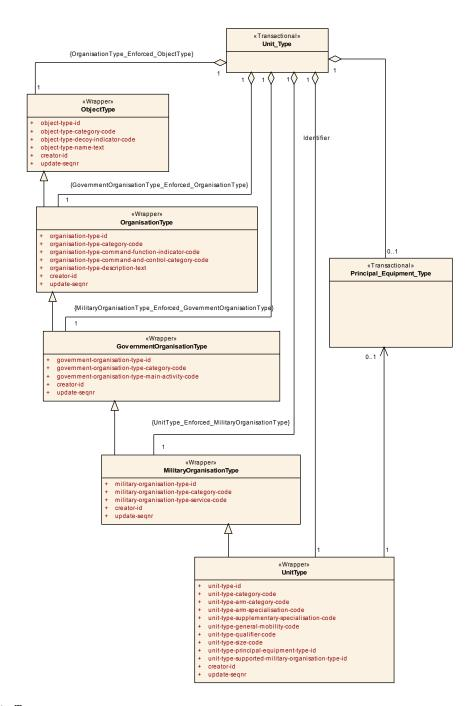


Figure 10-170 - *Unit_Type*

10.14 Person

The Person package presents data patterns that describe individually identified human beings to whom military or civilian significance is attached, in terms of JC3IEDM information elements.

10.14.1 Person_Identification_Document

The Person_Identification_Document Transactional Artifact captures information about an individually identified instance of a document used to identify a specific Person (to whom operational significance is attached), such as a Military identification card or a passport. It is a support transactional used in the Person_Item Transactional Artifact.

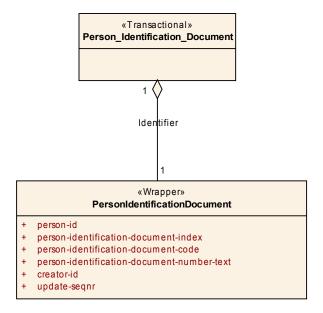


Figure 10-171 - Person_Identification_Document

10.14.2 Person Item

The Person_Item Transactional Artifact captures information about an individually identified instance of a Person, to whom operational significance is attached. The information maintained in this Transactional Artifact includes first, the basic "tombstone" information regarding this instance of a Person (name, birth date-time, blood-type code, gender code, and the professing indicator code [an indicator of whether or not the person professes a religious preference]). This Transactional Artifact also includes information regarding aliases and language skills (linguistic proficiency in a particular language) of this instance of a Person. Finally, this Transactional Artifact may include information regarding any identification documents this instance of a Person is known to have.

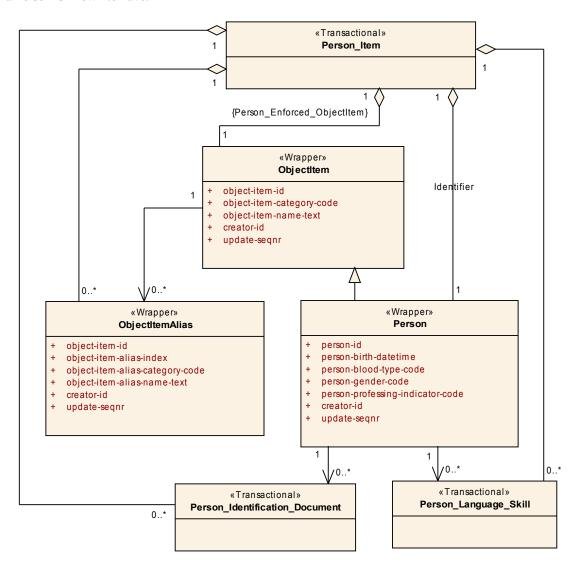


Figure 10-172 - Person Item

10.14.3 Person_Item_Type

The Person_Item_Type Transactional Artifact captures information about the perceived classification of a specific person-item as a specific person -type. This transactional encloses the Absolute_Reporting_Data Transactional Artifact in which information about the type classification report is captured.

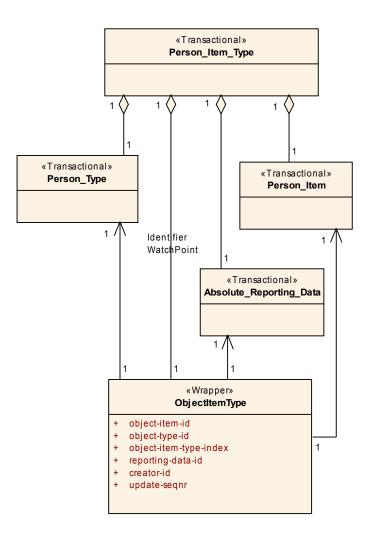


Figure 10-173 - Person Item Type

10.14.4 Person_Language_Skill

The Person_Language_Skill Transactional Artifact captures information about the proficiency or ability of a specific Person (to whom military or civilian significance is attached) with regard to a specific language. It is a support transactional used in the Person Item Transactional Artifact.

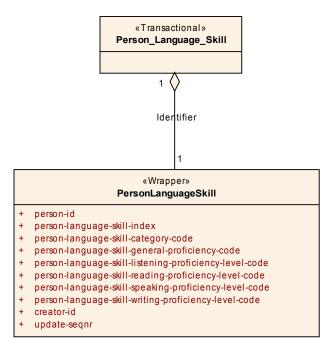


Figure 10-174 - Person Language Skill

10.14.5 Person_Position

The Person_Position Transactional Artifact captures information about the association of a specific person to a location so that the geographic position of the person can be specified. This transactional encloses the Location_Composite Transactional Artifact to support the specification of the location in geometrical terms. This transactional also encloses the Absolute_Reporting_Data Transactional Artifact in which information about the location association is captured.

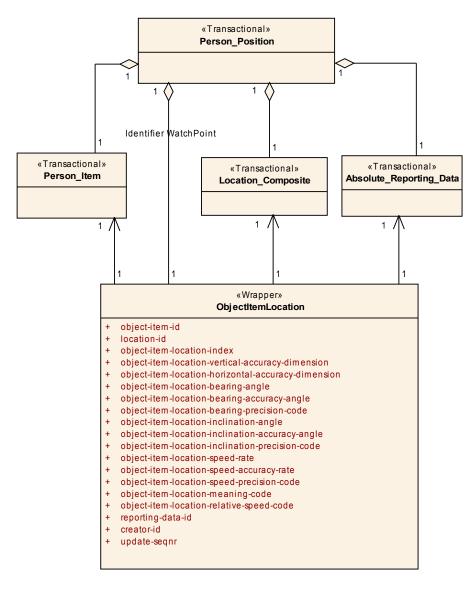
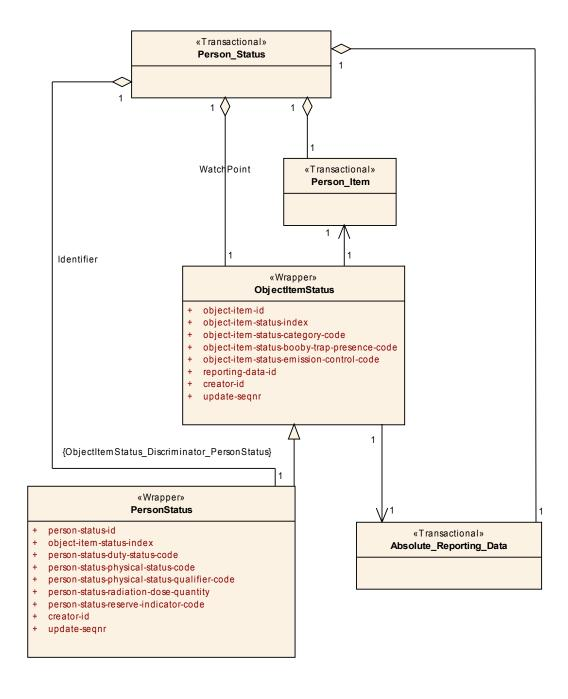


Figure 10-175 - Person Position

10.14.6 Person_Status

The Person_Status Transactional Artifact captures information about the condition or status of a specific person. The status information captured pertains primarily to the operational status of the person. This transactional also encloses the Absolute Reporting Data Transactional Artifact in which information about the status report is captured.



10.14.7 Person_Type

The Person_Type Transactional Artifact captures information about a specific type of Person. The primary classification is Civilian, Military, or Parliamentary. The secondary classification is numerous, including such types as Intellectual, Landowner, Displaced person, Prisoner of war, etc. Another classification includes a designation of the military or civil grade that establishes the relative position or status of the specific person-type within an organization (rank).

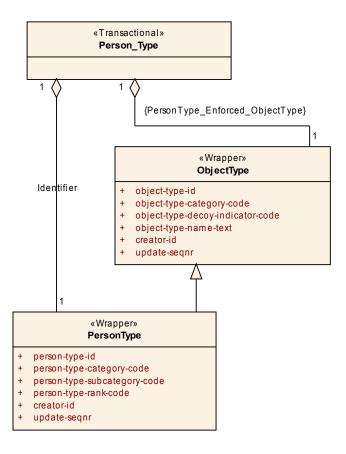


Figure 10-177 - Person_Type

10.15 Plans & Orders

The Plans & Orders package presents data patterns that describe pre-conceived schemes (planned or ordered) for the accomplishment of an operational objective.

10.15.1 Order_Status

The Order_ Status Transactional Artifact captures information about the condition of a specific Order. The domain values are Issued, Stopped.

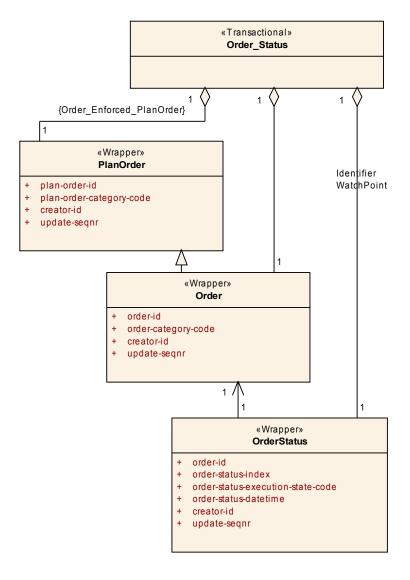


Figure: 10-178 - Order Status

10.15.2 Plan_Order_Assoc

The Plan_Order_Assoc Transactional Artifact captures information about the associations between specific pairs of plan-order, such as is superseded by.

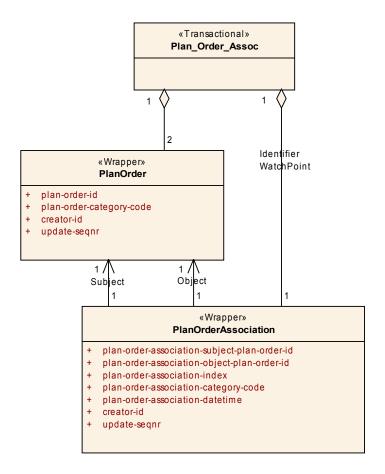


Figure: 10-179 - Plan Order Assoc

10.15.3 Plan_Order_Component

The Plan_Order_Component Transactional Artifact captures information about the structural elements of a specific plan-order. It represents the parts of a plan or order, such as headers, paragraphs or annexes.

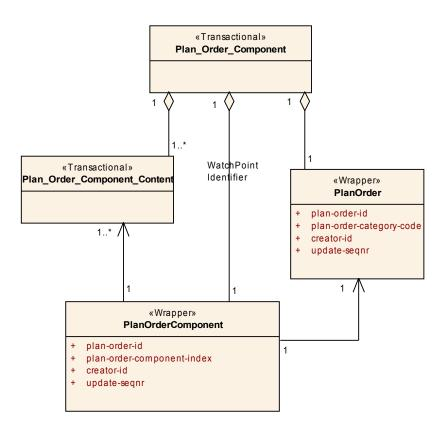


Figure: 10-180 - Plan_Order_Component

10.15.4 Plan_Order_Component_Content

The Plan_Order_Component_Content Transactional Artifact captures information about the substantive subject matter (content) of a specific plan-order-component.

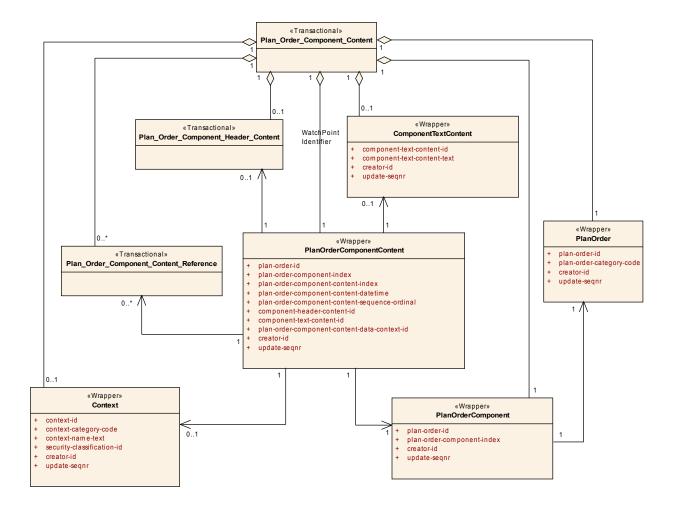


Figure: 10-181 - Plan_Order_Component_Content

10.15.5 Plan_Order_Component_Content_Reference

The Plan_Order_Component_Content_Reference Transactional Artifact captures information about a specific reference that applies to a specific plan-order-component.

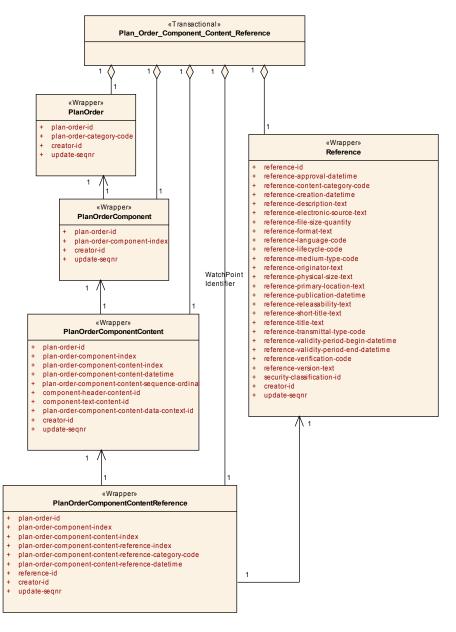


Figure: 10-182 - Plan Order Component Content Reference

10.15.6 Plan_Order_Component_Header_Content

The Plan_Order_Component_Header_Content Transactional Artifact captures information about introductory subject matter intended to identify an element of a document.

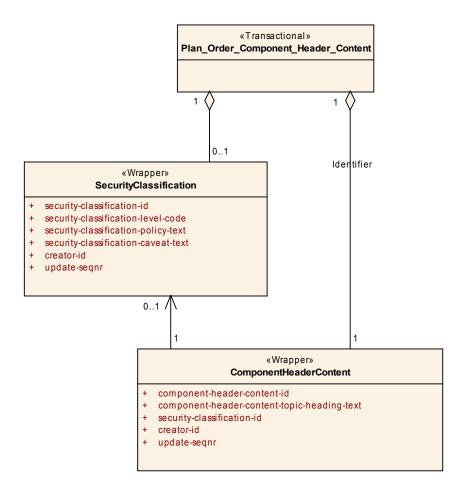


Figure: 10-183 - Plan Order Component Header Content

10.15.7 Plan_Order_Component_Structure

The Plan_Order_Component_Structure Transactional Artifact captures information about the associations between specific pairs of plan-order-components to represent the hierarchical structure of a plan or order, such as is parent of.

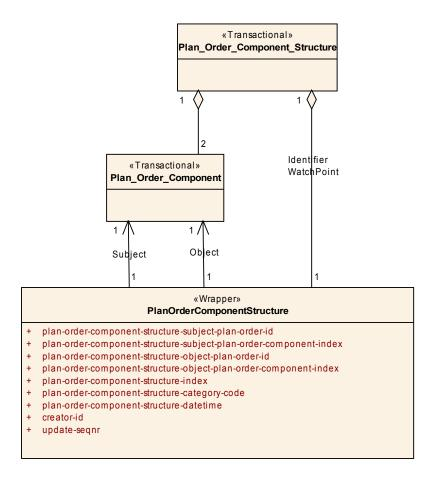


Figure: 10-184 - Plan Order Component Structure

10.15.8 Plan_Order_Distribution

The Plan_Order_Distribution Transactional Artifact captures information about the intended recipient organization of a specific plan-order. It conveys the reason that the plan or order was sent to the organization, which includes: for information or for execution.

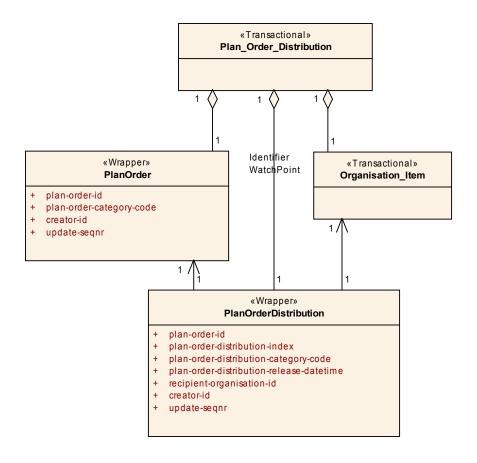


Figure: 10-185 - Plan_Order_Distribution

10.15.9 Plan_Order_Distribution_Acknowledgement

The Plan_Order_Distribution_Acknowledgement Transactional Artifact captures information about the receipt by the intended recipient organization of a specific plan-order, which includes: Acknowledged, Read, and Received.

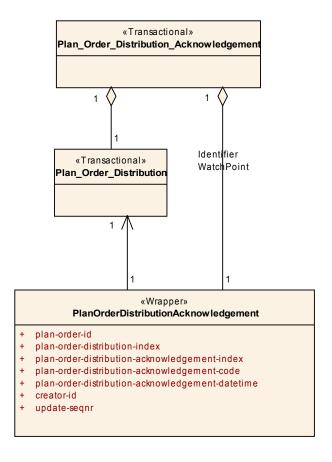


Figure: 10-186 - Plan Order Distribution Acknowledgement

10.15.10 Plan_Order_Header_Content

The Plan_Order_Header_Content Transactional Artifact captures information about the introductory subject matter that applies to the entirety of a specific plan-order. Note, it specifies information about the content, not the content itself.

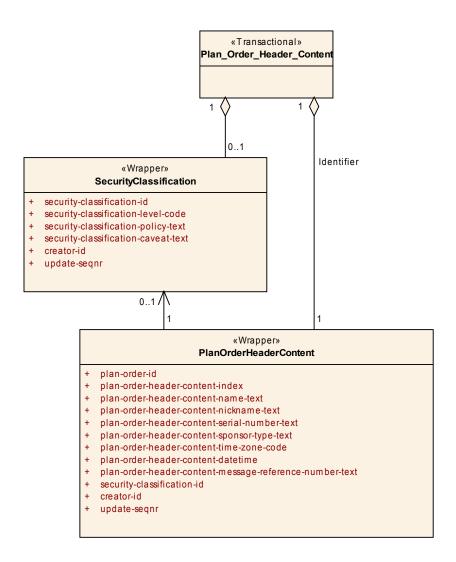


Figure: 10-187 - Plan_Order_Header_Content

10.15.11 Plan_Order_Item

The Plan_Order_Item Transactional Artifact captures the information about a specific Plan (a proposal for executing a command decision or a project) or Order (a communication that conveys instructions from a superior to a subordinate). Plan_Order_Item encapsulates transactional artifacts Plan_Order_Component and Plan_Order_Header_Content. Plan_Order_Item is a support transactional of Transactional Artifacts Operational_Information_Group_Plan_Order_Content and Organisation Plan Order Assoc.

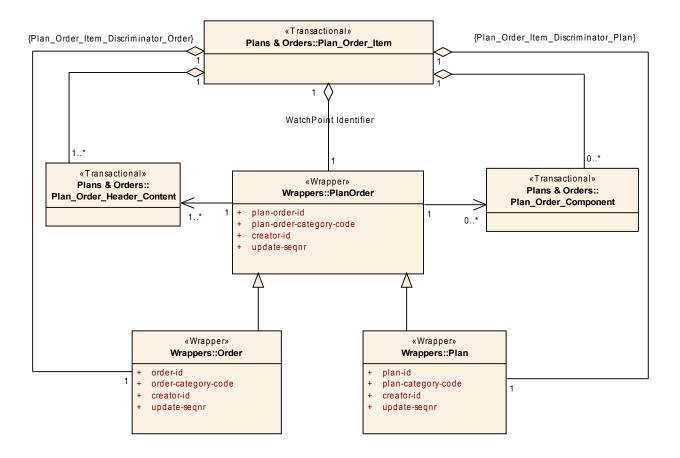


Figure: 10-188 - Plan_Order_Item

10.15.12 Plan_Status

The Plan_Status Transactional Artifact captures information about the condition of a specific Plan, in terms of Complete or Not Complete.

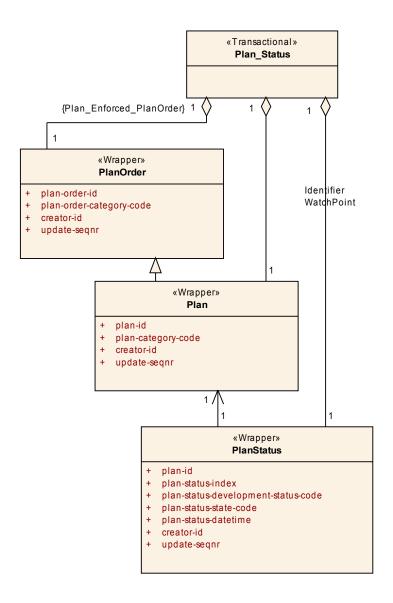


Figure: 10-189 - Plan Status

10.16 Report

The Report package presents data patterns that provide a mechanism for capturing amplifying information about reports, such as their source, effective and reporting times and degree of validity of the reported information.

10.16 1 Absolute_Reporting_Data

The Absolute_Reporting_Data Transactional Artifact captures information about an individual report, which generally relate to dynamic data (e.g. location, status, holdings, associations and classification). The amplifying information captured includes the identity of the reporting organization, the time of the report (expressed in a date-time that is referenced to Universal Time), and its credibility, and will also include any reference information that has been associated with the report.

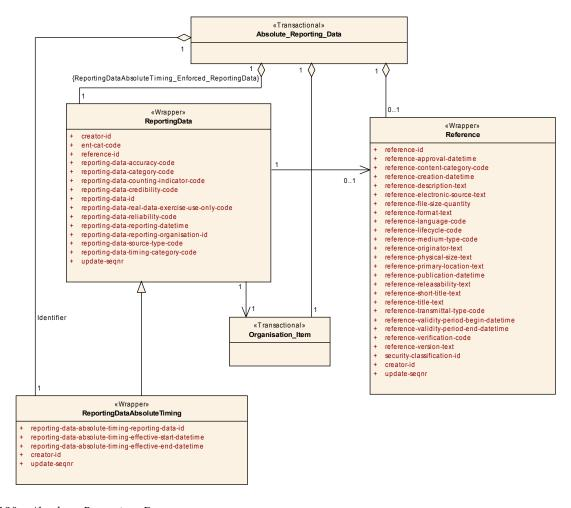


Figure:10-190 - Absolute_Reporting_Data

10.15.2 Relative_Reporting_Data

The Relative_Reporting_Data Transactional Artifact captures information about an individual report, which generally relate to dynamic data (e.g. location, status, holdings, associations and classification). The amplifying information captured includes the identity of the reporting organization, the time of the report (expressed in a date-time that is referenced to a specific Action-Task), and its credibility, and will also include any reference information that has been associated with the report.

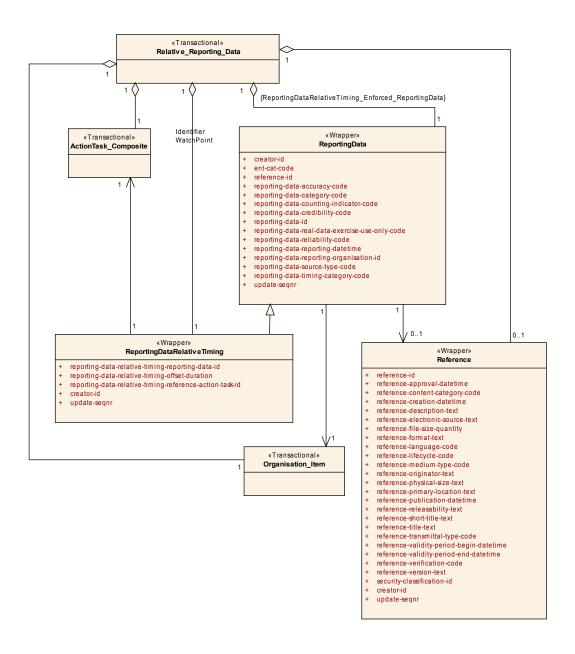


Figure: 10-191 - Relative Reporting Data

11 Exemplar Semantics

11.1 ControlFeature_SA

The following figure provides an exemplar for a aggregate and marshal reports on control features.

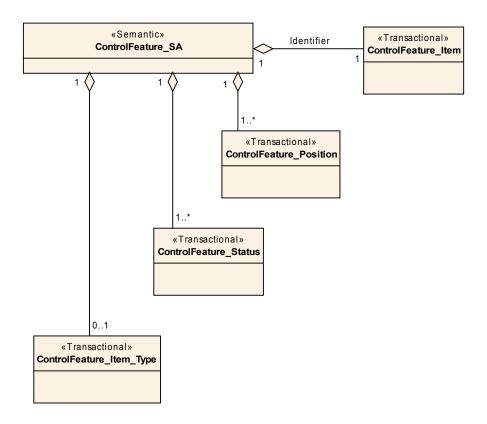


Figure 11-1 ControlFeature_SA

11.2 Facility_SA

The following figure provides an exemplar for a aggregate and marshal reports on Facilities.

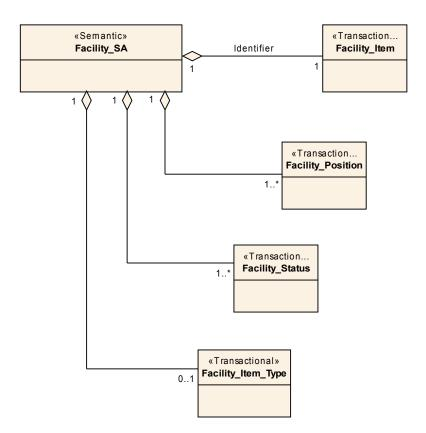


Figure: 11-2 Facility_SA

11.3 GeographicFeature_SA

The following figure provides an exemplar for a aggregate and marshal reports on geographic features.

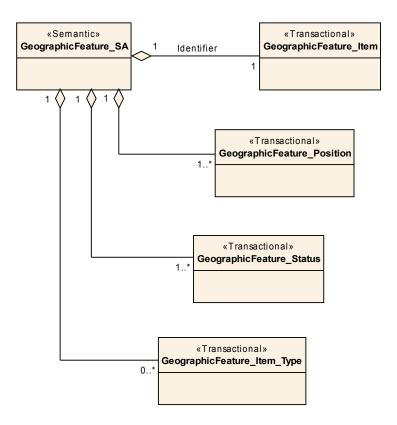


Figure: 11-3 GeographicFeature_SA

11.4 Materiel_SA

The following figure provides an exemplar for a aggregate and marshal reports on materiel.

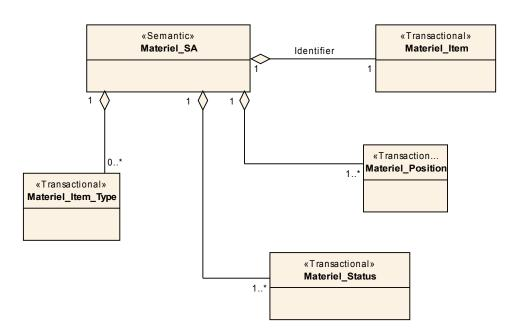


Figure: 11-4 Materiel_SA

11.5 Organisation_SA

The following figure provides an exemplar for a aggregate and marshal reports on organizations.

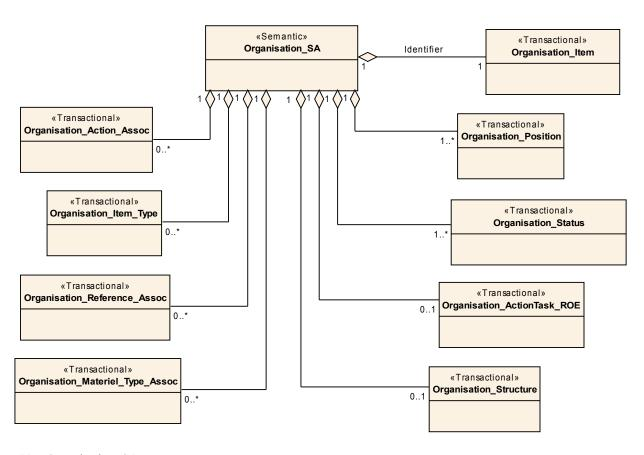


Figure: 11-5 Organisation_SA

11.6 Person_SA

The following figure provides an exemplar for a aggregate and marshal reports on persons.

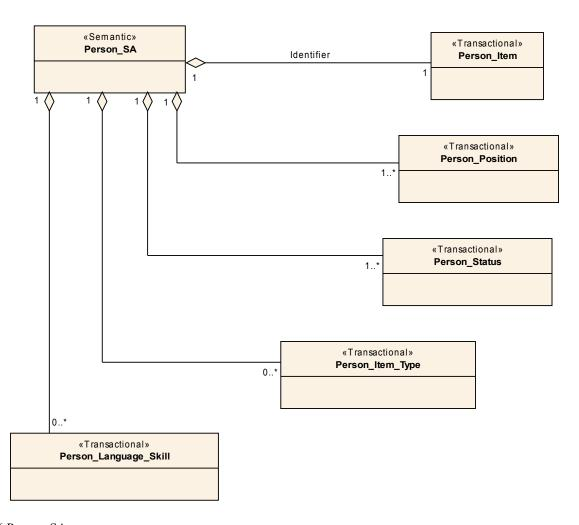


Figure:11-6 Person_SA

Annex A: Modeling Profile Description

(normative)

A.1 Overview

The modeling approach used in this specification describes a set of reusable information patterns (building blocks) for a structured information store; in this case the JC3IEDM. The approach is intended to specify the operational policies for the composition, construction, processing and protection of information composites (or aggregates or business objects) as they are shared within and between operational nodes (e.g., systems, applications or services).

The approach encompasses the following architectural elements:

- Contract A contract represents a grouping of semantics and information flow controls which specify a formal
 information sharing agreement between two or more operational nodes or participants in a domain or community
 (e.g., Community of Interest [CoI]). Although provided and described in the approach, this element is not a normative
 component of this specification which seek to focus on the transactional information patterns for the JC3IEDM, the
 contracts and semantics are deemed the purview of the operational communities such as MIP.
- 2. **Semantic** A semantic represents the build policy for an information composite or data composite that is specified as meaningful to participants (applications, systems and users) in a particular domain or community. Only exemplar semantics are provided in this submission as guidance to the design and development communities.
- 3. Transactional A Transactional represent the build policy for a reusable information building blocks, often realized as business objects comprising the community logical data model, for which there is likely also an underlying information or data store; they maintain the referential and data integrity of that store. Transactionals form the core of this specification.
- 4. **Wrapper** A Wrapper directly maps to a data instance (e.g., row of data in a database application) in the logical data model and the physical data model.
- 5. **Entity** An Entity is a Class mapping directly to the Physical Model specification for the underlying datastore.

Figure A.1 illustrates the proposed relationship between four architectural views of the UML Profile for DODAF, MODAF, NAF and DNDAF (OV-2, OV-3, OV-7, and SV-1 1). These views combine to describe the flow and language of communication within the enterprise, operational environment of system depicted by an architectural model.

The OV-2 identifies the flows of Resources (material, energy, organization, services, and/or information) between operational nodes which fall into the context of the architectural model. The flow of these need resources are realized on a "needline" between two or more operational nodes. Information flows realize the exchange of information-composites, which represent the aggregation of information and data elements described in the OV-7s and SV-11s.

The OV-3 characterizes the flow of the information composites by specifying frequency, timeliness, safeguards, quality, etc. for each information flow (Information Exchange Requirements [IERs]).

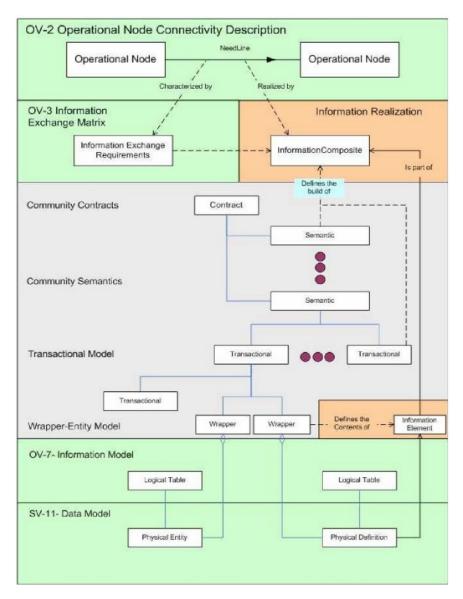


Figure A.1 - Alignment to the UPDM

The modeling approach aligns information exchange requirement or information flows (OV3) through to the logical and physical information definitions (OV-7 and SV- 11 respectively). The models establish policies (or rules) describing the logical construction of composite information from the information and data elements defined in the OV-7s and SV-1 1s. Each subtended element is built into a construction plan to systematically provide the information specified on the needline. The models are intended to provide traceability between the IERs and the application logic used to combine information and data elements of the information stores.

The contracts group the semantics of the community into information sharing agreements. Providing a separation between the agreements and semantically complete information-composites makes the semantics architecturally reusable components.

Each contract (information sharing agreement or ontological commitment) comprises one or more semantics (i.e., a COI

exchange pattern with a defined meaning and purpose), which are specified by the participants to define information of relevance to their community. Each semantic is composed of one or more "Transactionals," which specify the logical information elements to be exchanged and how they are combined to meet the semantic requirements of the community.

The "Wrappers" represent the bridge between logical element of the transactional patterns and the physical data definitions SV-1 1, the Data Model. At the semantic, transactional, and wrapper levels there may also be formal domain rules and constraints that must be honoured by the parties to the contract.

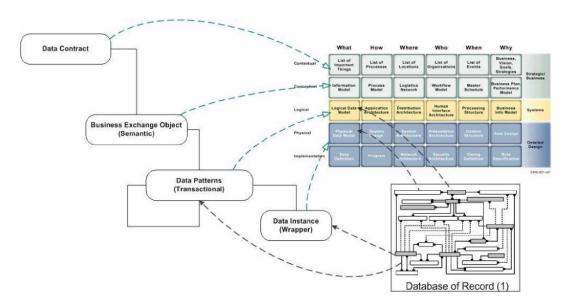


Figure A.2 - Alignment to the Zachman Framework

A.1 .1 Other Architecture Frameworks

A separate alignment can be presented for other architectural frameworks. However, with the OMG's current focus on the UML Profile for DODAF and MODAF it seemed reasonable to present the architectural alignment to the related frameworks (e.g., DODAF, MODAF, NAF, DNDAF, PSAF and others). As an example the alignment to the Zachman Framework is depicted in Figure 2 (above).

A.1.2 Model Extensibility

Later in the document the modeling approach will be extended to model domain filters and attribution which extend the policy models for information tagged with security, Quality of service and other information considerations.

A.1 .3 Modeling Objectives

The following objectives are critical to developing the concepts for policy based information interoperability:

- 1. A modeling profile based on UML;
- 2. Explicitly capture, as part of architecture, the business rules for the export, transform and load processes, which are typically embedded in middleware applications. These include:
 - a. Community semantics,
 - β. Data store transactions,
 - χ . Transformations
 - δ. Data suppression filters, and
 - ε. Domain business rules.
- 3. Assure that the concepts captured in the model enabled Model Driven Architecture (MDA) transformations to executable policies, which were alterable in the operational environment;
 - 4. Make the models useful and meaningful to stakeholders and users;
 - 5. Alignment with evolving architecture frameworks;
 - 6. Provide full traceability to requirements; and
 - 7. Design for change.

In an object environment (e.g., OO DB or object layer), support objects can be used (with a single existence) by multiple information-composites (semantics and transactions) providing a highly efficient use of information. Traditional approaches use a single information instance per composite causing increase memory and processing (e.g., data synchronization). Using the multi-use approach enables "event-driven global update." A single data change (new instance of data/information) can initiate the build and release of all transactionals and semantics in which the element is contained.

Within the context of data, information and knowledge management, ontology is defined as an information model describing a set of concepts within a domain of interest and the relationships between those concepts. This specification describes a set of information exchange concepts for ECM situational awareness and collaborative planning. The IEDM describes a set of information and knowledge patterns based on JC3IEDM-compliant transactions and information elements (i.e., data entities).

The Information patterns (Chapter 10 and 11) describe:

- Individual information elements;
- Classes: sets, collections, or types of objects;
- Attributes: properties, features, characteristics, or parameters;
- Relations: ways that objects can be related to one another, for data storage and in the construction of semantics (meaningful data object: this specification); and
- Events (watch points): changes to the data environment (e.g., attributes or relations) that trigger an exchange of

information.

The specification describes a set of policies for constructing and interpreting information exchanges using reusable architectural components (information building blocks) aligned directly to commonly used architecture frameworks as illustrated in Figure A.1 and Figure A.2.

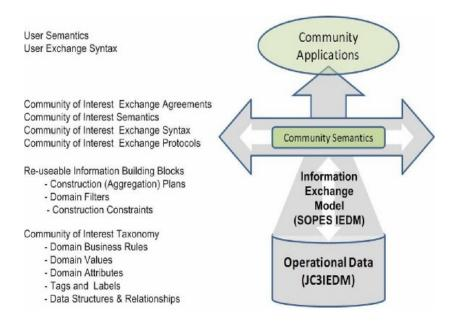


Figure A.3 - SOPES IEDM Scope

A.1.4 Modeling Concept

The class models describe the policies (or rules) for processing information datasets; and aligning the datasets to the underlying data schemas. The objective of the models is three fold: 1) explicitly capture these key business rules as part the enterprise and System architectures; 2) retain corporate knowledge and understanding; and 3) separate the business rules from the underlying middleware application. Meeting these objectives, this modeling approach delivers auditable systems with increased interoperability, portability, and assurance.

As illustrated in Figure A.3, the semantics, transactionals and wrappers document a set of policies for the processing of reusable informational building blocks that align the information Exchange Requirements specified in an information exchange requirements to the information schemas underlying the operational environment.

A "Semantic" represents a set of policies for the construction or marshalling of information objects (i.e., a dataset) that is meaningful to the community (e.g., applications, systems, and users that form the context of architecture Model). The semantic is the uppermost concept in the ontological structure. When enforced by a system or application, a semantic realizes a complete information object (e.g., message payload) that provides a clear and consistent meaning for the community.

A "Transactional" specifies the policy (or rules) for the construction or marshalling of reusable information sets (e.g., realized as information objects) derived from the underlying logical model and associated physical data store(s). These plans form a set of informational building blocks that encapsulate semantics of the stores and set the rules for semantic

completeness. The Transactionals also assure a semantically consistent treatment of information as it transitions in and out of the data store.

The term "Transactional" was adopted to align its core concepts with that of a database transaction - a concept well understood by the data and information management communities. The base transactionals would encompass the referential and data integrity of the datastore(s). The transactions are combined to complete the semantic requirements of the community. When enforced by information systems and applications the transactionals realize composite information sets needed to complete one or more semantics.

The "Wrappers" form the foundation of the modeling approach. The wrappers are a logical representation of instances of information elements that can be held within a data store. Each wrapper represents a single instance (or row of data) of data from the underlying store.

A.1 .5 Realization of Information

The models describe the policy (steps in a process) for systematically constructing or processing fused information sets (semantics). By definition the semantics ensure that the content exchange conforms to agreed community information patterns or semantics. It is important to understand that the models represent the specification for the aggregation or marshalling information - it is not the information carried on the needline; the actual information carried is referred to as an information-composite.

Definitions:

- Construction or Build: The process of aggregating information and data elements into their composite structures.
- Marshalling: The process of de-aggregating information composites and storing the information and data elements in their specified information or data stores.

A.1.6 Pattern Reuse

The modeling promotes the reuse of subtended elements and composites:

- 1. An InformationComposite at the Semantic level can be reused to fulfill multiple commitments (Contracts), which use different messaging standards (e.g., National ADatP-3, OTH-Gold, MIP PDU).
- 2. An InformationComposite at the transactional level can be reused within multiple transactional and semantics.
- 3. An informationElement can be reused in multiple InformationComposites such that a single change (i.e., new data) cascades through each of the informationComposites enclosing the element; resulting in the updating of every contract and semantic holding the data.

The model approach supports derive information patterns that enable concepts like event driven global update of all InformationComposite enclosing single instances of data enclose in well specified semantics.

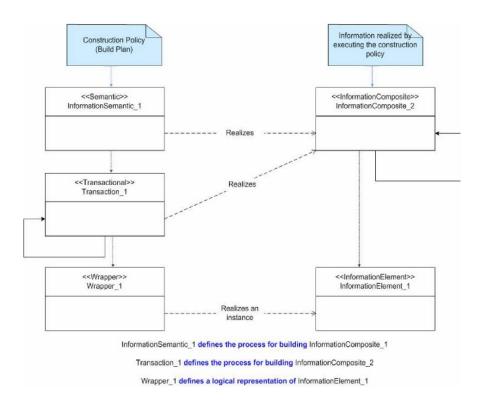


Figure A.4 - Realization of Information

A.1.7 Modeling Elements

Figure A.5 illustrates the basic modeling elements used in the models and the meanings applied to them. It is evident from the limited and standard set of modeling elements that the core concepts are not overly complicated and supportive of a broad community of practitioners.

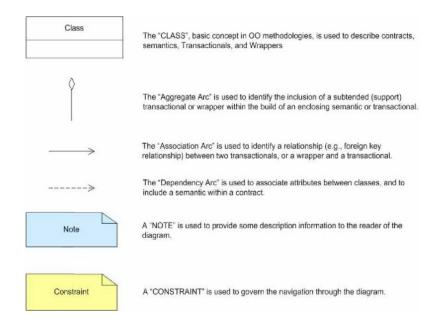


Figure A.5 - Basic Modeling Elements

A.1.7.1 Class Diagram

The modeling approach uses UML Class Diagrams to identify all the subtended Classes of a Semantic or Transactional. Those stereotyped as "Transactional" are decomposed on a secondary class diagram. This modeling style aids in the readability of the models and simplifies each model element. Typically, the "Diagram Name" matches the "Enclosing Class" name whether a Contract, Semantic or a Transactional. Again this is for readability and publishing of the model.

A.1.7.2 Classes

Core modeling concepts: contracts, semantic, transactions and wrappers are included in the class diagrams as class stereotypes (Figure A.6).

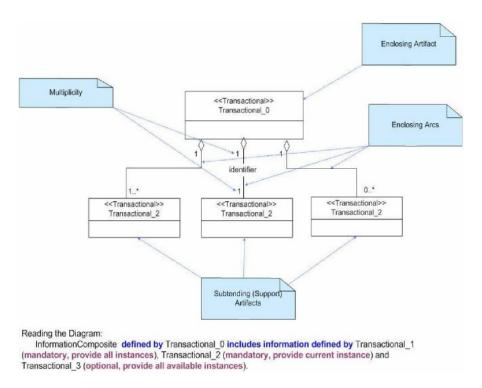


Figure A.6 - Modeling Elements

Navigating the arcs of the class diagrams defines the construction plans for each information aggregation (i.e., transactions and semantics).

Classes fall into two categories on each diagram:

Enclosing Class

Subtended (Support) Class

Each class diagram identifies policies (rules) for building reusable information composites in the runtime environment.

A.1.7.3 Enclosing Class

A.1.7.3.1 Overview

The "Enclosing Class" is the focus of a diagram and encapsulates the policies associated with the aggregation of information at runtime. Each Enclosing Classes realizes an object that encloses the aggregate of information from each of its subtended classes.

On the diagram, the enclosing class is the one to which the white diamond symbol on the association line is attached. The modeling style has one enclosing class on each diagram, which typically shares the same name and the diagram title.

In a runtime environment, semantics and transactions are only instantiated in response to a data event, and only persist for the period needed to construct or marshal the information-composites specified. The information aggregates, enclosing the information element / data event, are built in response to that data event.

Semantic and transactionals do persist their reference and policy data patterns comprising the community semantics. This

informs the environment of the information instances active in the particular operational domain. These elements are persisted until explicitly removed from the systems' or applications' domain. This concept of persistence applies to both the semantic and transactional objects.

The information or leaf-node elements of the information patterns are persisted in the operational domain.

A.1.7.3.2 Identifying Class

In each diagram, there exists one and only one subtended class that is labeled as the "Identifier." The Identifier indicates that the class on the labeled aggregation holds data that identifies which instance data is included in the build or aggregation. This information typically includes Database Keys or Unique Identifiers of some venue.

A.1.7.3.3 Subtended Class

The "Subtended (Support) Class" represents those classes, which are included within the build plan of the "Enclosing Class." Each subtended class is linked to the enclosing class through an enclosing aggregation arc. Subtended classes can be Transactionals or Wrappers.

A.1.7.4 Containment (Aggregation) Arc

The aggregation arc is read with inverse logic. In the information (/data) environment - the enclosing Class only exists if the mandatory subtended Classes exist. UML traditionalists would read the arc in the opposite direction. However, the models describe a build or construction policy for aggregated information sets, which require the existence of their subtended (support) classes to meet their semantic rules.

If mandatory subtended objects (identified through its multiplicity) do not exist, then the enclosing object cannot form or build and the policy fails. If optional subtended objects (identified through its multiplicity) do not exist, then the enclosing object builds with the information held by the existing subtended object.

As illustrated in Figure A.7, a single subtended element can be contained by multiple enclosing classes. This specifies that a change in that subtended object cause both enclosing objects to build at runtime. By cascading this concept, the models establish policy for event driven global update capability - one data event cause all semantics enclosing that subtended object to build and, if meeting there semantic requirements, and be released and fulfill ontological commitments of the participating communities.

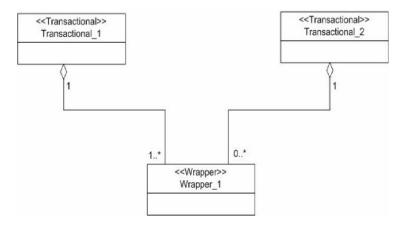


Figure A.7 - Single Instance Data

In addition. As illustrated in Figure A7-1, the containment arcs can contain a qualifier on the association which acts as a fixed fileter during the construction (aggregation) of a dataset under the prescribed pattern. These filters restrict the the collection of data to those datasets whose attribute ('attributeName') has a value of 'properValue'. E.g., self.securityLevel = "unclassified". Filters (qualifiers) are used selectively include or exclude information instances based on specific domain value instances at runtime.

The formal SOPES Model provided in Section 10 does not caontain qualifiers as they are used to refine the model to specific operational requirements. With respect to the formal SOPES Specification filters were identified as extensible features.

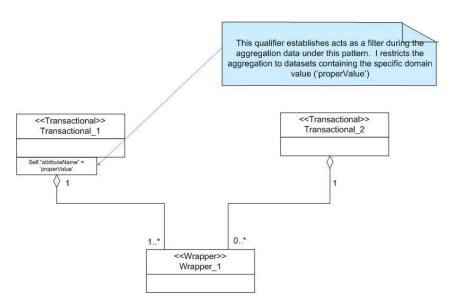


Figure A.7-1 - Addition of Filters

A.1.7.5 Dependency Arc

The dependency arc is used in the contract specification to identify the relationship between the contract and the semantics, where a change in the semantic affects the semantics of the contract - resulting in the exchange of information. The arrow representing a dependency specifies the direction of a relationship, not the direction of a process.

A.1.7.5.1 Association

Navigable associations indicate that there is a relationship present between the associated entities in the underlying data store. Where an association is made between a Wrapper class and a Transactional class it is understood that the relationship exists between the Wrapper and the Identifier of the Transactional class.

A.1.7.5.2 Identifier

There exists on and only one "identifier" on each semantic or transactional diagram. The "identifier" identifies the subtended class that holds data elements needed for the construction of semantically complete information composite. This class would contain, as a minimum, the base Global Unique Identifier (e.g., Database Key, foreign keys or unique identifier) that would differentiate which transactional or wrappers (information element instances) are included in the construction of the composite (e.g., foreign key relationships).

A.1.7.5.3 Multiplicity

Multiplicity is presented on the aggregations to identify:

- 1. The optionality of the subtended class;
- 2. The number of information instances to be included in the construction of the information composite specified by the composite class (e.g., transactional or semantic). The multiplicity of the composite class is always "1."

Table A.2 - Multiplicity

| Multiplicity Indicators | | |
|-------------------------|-------------------------|-----------|
| Indicator | Meaning | |
| 01 | Zero or one | Optional |
| 1 | One only | Mandatory |
| 0* | Zero or more | Optional |
| 1* | One or more | Mandatory |
| 0n | Zero to n (where n > 1) | Optional |
| 1n | One to n (where n > 1) | Mandatory |

A.1.7.6 Constraint

The Constraints, Figure A.8, govern the construction for the composite information object. There are three areas where the modeling includes explicit constraints:

1. Navigation constraint is used to constrain the inclusion of branches of the semantic tree based in specific domain value instances at runtime. Navigation constraints are primarily used when dealing with generalizations in the underlying data model (e.g., to select a specific subtype). The use of variable based constraints that apply only at runtime enables the selection of the

specialization at runtime - allowing for variations in the semantic based on context. The OCL used in the models guide the inclusion of aggregations in the construction sequences of the defined patters and not intented to ne executable.

2. Domain Rules are used to govern the allowable combinations of domain values in the underlying datastore (not illustrated). Domain rules can be contained within a single wrapper (entity / table) or cross tables. Domain rules are captures within the annotations of the classes.

Constraints are modeled in Object Constraint Language (OCL). In the future constraint definitions may be modeled using the structured English or Semantic Business Vocabulary and Rules (SBVR). To properly interpret a constrained aggregation, it is intended that the constraint be evaluated before its multiplicities. Should the constrain fail, the multiplicity is implicitly evaluated a zero.

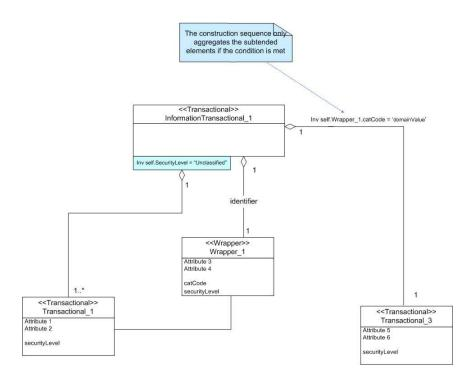


Figure A.8 - Constraints

For all instances of the constrained navigation the initial element 'self' is the enclosing Transactional, and in the case of the example from diagram A.8 self refers to 'InformationTransactional_1'. The second element of the constraint is the Wrapper instance which must be a directly subtended element of the enclosing Transactional, and in this case the Wrapper instance is 'Wrapper_1'. The third element is the named Wrapper Attribute featured on the specified Wrapper, and in this case this element is 'catCode'. The final element is evaluated against the constraint, and in this case the value is 'domainValue'.

A.7.7 Tagged Value

A tagged value is a combination of a tag and a value that gives supplementary information that is attached to a model element. A tagged value can be used to add properties to any model elements and can be applied to a model element or a stereotype. These tags are used to identify to the implementer specific information about the design pattern not carried with the attributes of the runtime object.

The tagged values used in the model include:

- 1. isIdentifier identifies the start point for the build of an information composite or artifact. There exists one "identifier" per enclosing class.
- 2. isWatchPoint both identifies the start point for the construction of the semantic contained in the model and identifies to the runtime what triggers the build of a semantic (data change in the subtended object); this tagged value, is a Boolean and assigned to an aggregation arc within a class model.
- 3. EntID holds the unique identifier for its corresponding entity in the underlying datastore. entID is associated with classes stereotyped as "Wrapper."
- 4. EntName holds the name of its corresponding entity in the underlying datastore. entName is associated with classes stereotyped as "Wrapper."

A.1.7.8 Independent Existence of Information Elements

Each subtended element within a model exists and persists independently from its enclosing classes; as a row of data can exist within a database table without the referential integrity necessary to complete a transaction or build aggregate information sets. This independent existence of information and data elements (a non-traditional interpretation of class diagrams) reflects the reality of information objects:

- 1. Information or data elements can exist in the environment without providing the completeness necessary for meaningful community semantics; and/or
 - 2. Information elements may meet the requisite requirements for one community but not another.

A.2 Reading the Models

A.2.1 Semantic Construction

The first principle of the modeling approach is that the mandatory (multiplicities of 1, 1 ...n, 1 ..*) subtended must exist in the information domain as a prerequisite to the continuation of the build of enclosing transactionals. This policy ensures:

- 1. Semantic completeness of all aggregated data sets based on those policies; and
- 2. Semantic completeness of all data marshalled from received information composites (semantics must complete before information and data elements a place in information stores).

A.2.2 Marshalling a Received Data

When information is received its semantic type is identified, the information and data elements are parsed and processed. If all mandatory elements of the semantic are available – the information and data elements can be further processed as appropriate (e.g., placed in a data store).

If the semantic does not complete there are several options to the Designer: from discarding the data and reporting an error to and interactive request (from the producer of the data, from local store, from an operator, etc.) for data needed to complete the semantic. These are operational and design considerations outside the scope of this paper. In general, it is expected that at the COI-level some policy with respect to guaranteeing referential completeness would be established (e.g., a sender can only embed an information reference if it can provide the referenced data on request).

A.2.3 Class Hierarchy

The models can be developed as a top-down model starting with conceptual information sharing agreements which realize the needs of a community or needline. The models can also be developed using a bottom up approach using the data and information attributes of a legacy database application design (database schema) or through and iterative cycles of specification at each of the conceptual, logical and physical layers of the model. The intent is to provide users, analysts and developer an evolutionary method of development that yields reusable architectural components. As previously identified, the modeling constructs, illustrated in Figure A-1, include:

- CONTRACT) identifies the semantics included in the information sharing agreement.
- SEMANTIC specifies the information elements to be aggregated in to the document, message or information composite to be shared based on the community agreements.
- TRANSACTIONAL specify the build-plans of information element from the foundation classes.
- FOUNDATION identify the based information and data elements and align logical "wrapper" classes that underpin the models. The wrapper classes represent a single instance of an information element in the environment.

The models can also be developed bottom-up and middle-out depending on the use of legacy application and data stores, or the focus of the projects involved. The modeling techniques employed provide the ability to associate class attributes to accommodate differing naming conventions as one moved between the physical, logical, and conceptual (strategic or business) views of the architecture. The techniques also provide the ability to model attribute-method relationships to support data transformations (e.g., when integrating legacy data environments into a system-of-systems environment).

Figure A. 1 illustrates the relationships between elements of the models and other views in an architecture framework. It is intended that the policies, or rules, generated from the models realize the elements currently defined by the UPDM; specifically, the realization of a needline's information-flow and its information-composite (e.g., Message). The information composite is realized by the enforcement or execution of the derived policies by deployed systems, applications and services in the environment. This specification translates the models into multiple platform specific models (PSM), i.e., a set of JAVA Classes (Annex E) and XML Schema (Annex D).

The Contract enables the specification of community semantics outside the constraints of a needline and its associated operational-nodes. The Contract allow the formation on conceptual communities of interests (CoIs) outside the specification of its operational configurations. In its simplest form, a Contract can have a one-to-one relationship with a Needline.

The remainder of this section describes the use of the policy models within an architectural model. These descriptions will reflect a top-down development strategy and are critical to understanding the utility of the SOPES IEDM model. The integration of policy models with the SOPES semantics metamodel enables a rich collection of information management

techniques to be executed by an operational information exchange framework.

A.2.4 Stereotypes

The models define the following stereotypes to describe the hierarchy of the models, tying business architecture requirements to the underlying information stores:

- 1. **Contract** identifies a class as a contract;
- 2. **Semantic** identifies a class as a Semantic;
- 3. Guard identifies a class as a semantic guard;
- 4. **Transactional** identifies a class an enclosing transactional;
- 5. Wrapper identifies a class as a wrapper for an instance of an information element;
- 6. **Entity** (which may be prefixed with the name of the data store and version) identifies a Modeling Element.

A.2.5 Contract

A "Contract" is simply an agreement to exchange information between two or more participants. As illustrated in Figure A.9, the contract is uses to realize the information exchange requirements of either a needline or a community of interest. The Contract sets a policy (exchange rules) by identifying which Semantics are included in the contract. This relationship is established by setting a dependency between the contract and the included semantics.

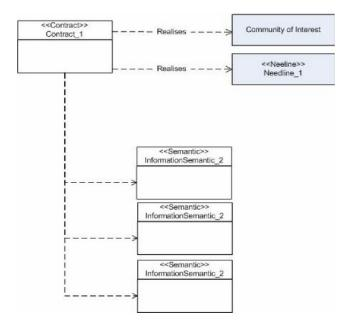


Figure A.9 - Contract

The semantics can be re-used to satisfy the requirements on multiple contracts; meaning, that any time there is a data change to the information contained within a semantic, the change would be reported to all the participants to each of the

contracts that include the semantic. Applying this rule means that:

- 1. Semantics become reusable architectural components; and
- 2. Event (data change) driven global update levels of interoperability are achieved.

In addition to the containment for the semantics comprising and information flow, a "Contract" extends the definition of information exchange requirement to include:

- 1. The participating operational nodes;
- 2. The communication channel;
- 3. The distribution specification (e.g., language, schema, format, syntax and protocol);
- 4. The agreed quality of service;
- 5. The potential threats to the exchange;
- 6. The information sensitivity (e.g., caveat and classification); and
- 7. The participants and their required accreditations.

These concepts are not core to SOPES IEDM, and thus, are not discussed in this document. They are part of a broader discussion on the role of architecture and architecture frameworks. They play a critical role in specifying the context and requirements for information exchange and thus are beyond the critical and foundational information (or semantic) interoperability addressed by this specification.

A.2.6 Semantic

A semantic, Figure A. 10, represents the specification for a complete data, which is considered meaningful to a community, organization, system or application; meeting one or more of the information flow requirements specification for a needline. The semantic is defined by the community, needline or application interface, while transactionals are closely linked to the underlying data store. The semantic can be thought of as a schema (e.g., IC.XSD) and the InformationComposite thought of as the instance document (e.g., IC.xml).

As illustrated, class attribution is not carried by the semantic. The semantic encloses and carries all attributes contained within its subtended transactionals and wrappers.

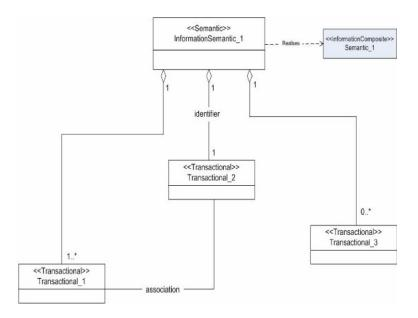


Figure A.10-10-Semantic

A.2.6.1 Filtered Semantic

A "Filtered Semantic" represents a semantic with all filters, contained in the semantic or its support transactionals, set in the operational environment. Filters can be set by default during design or added during runtime. The constraints, describing a filter are modeled as illustrated in Figure A. 10. A filtered semantic may be used to enforce policies that enable brevity and efficiency by removing from the InformationComposite content (but leaving a reference) that is assumed, or known, to have already been exchanged.

A.2.6.2 Guard Semantic

As "guard semantic" is modeled in the same manner as a semantic (above). In practical terms the "guard" is a semantic stereotyped as - "guard." A Guard builds like a semantic - but works to lock the information contained in its structure from release on any contract. This concept will be explored in later document that address the potential extensions to this UML modeling profile information (semantic) interoperability.

Identifying this concept is intended to illustrate the extensibility of the approach as mandated by the request for proposal (RFP).

A.2.7 Transactional

The Transactional, Figure A. 11, represents the core concepts within the models. They allow the information architects to construct reusable informational building blocks, upon which to build multiple community semantics. Transactionals document the constructions plans for an information/data store and ultimately link community information needs to the structure of the underlying stores.

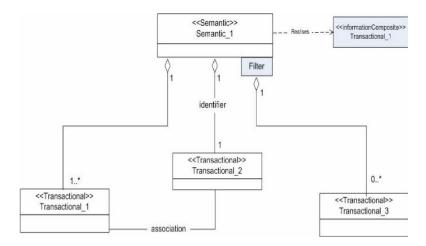


Figure A.11 - Transactional

Although there is only one form of transactional, in the course of the follow-on discussion we preface the transaction to identify its role in the construction plan and the structural hierarchy of the semantic:

- 1. Enclosing _Transactional identifies the transactional which forms the focus of the diagram. The enclosing transactional can be identified by the diamonds on the aggregation arc. They are always on the role-end associated with the Enclosing Transactional.
- 2. Subtended Transactional (or Support Transactional) identifies the transactionals contained by a enclosing transactional.
 - 3. Identifing_Transactional or Identifying_Wrapper, identifies the subtended transactional or wrapper that carries the keys or identifiers needed to built the aggregation. The Identifing_Transactional or Identifying_Wrapper is identified by the "Identifier" label on its aggregation arc; representing an aggregation arc with a tagged value isIdentifier set to "true."
- 4. WatchPoint_Transactional is a transactional with an associated watchpoint data event that triggers the build of a semantic and all its subtended transactionals. Each WatchPoint Transactional has one aggregation arc with an 'isWatchPoint' tag set to True.

A single aggregation arc may have both an isIdentifier tag and an isWatchPoint tag. This Transactional must be built starting with the Wrapper at the end of the aggregation arc with the isWatchPoint tag. If both an isWatchPoint and an isIdentifier tag are present in the Transactional model on different arcs then the Transactional may be built as a WatchPoint or a support Transactional.

The rules that identify if a Transactional forms a watchpoint:

- α. Must contain a composition arc, tagged as 'WatchPoint = True,' that connects to a Wrapper;
- β. Must hold at least enough data to provide referential integrity when persisted to a data store;
- χ. Complete in it's meaning, ie modeler must include all mandatory as well as optional tables that when combined, provide a coherent picture;

- δ. Comprise basic building blocks for Semantic Artifact; and
- ε. Maybe subtended as well as standalone.

A.2.8 Foundation

A.2.8.1 Wrapper

A Wrapper, Figure A.4, is a Class that directly maps between the logical data model and the physical data model. Wrappers therefore exist between the Logical Information Security Architecture and the Physical Information Security Architecture. Figure xx illustrates how this mapping is modeled.

A wrapper represents the metadata definition for a single instance (or row in the case of a traditional RDBMS) of data from the underlying information store.

A.2.8.2 Entities

The entity calls represent the physical entity (table) definitions, including the complete attribute metadata definitions, as well as attribute domain and domain business rules. The metadata associated with the entity in assigned to the wrapper and carried through the remainder of the model.

A.2.9 Build Plan

The models specify the policies or rules governing the aggregation or marshalling of information elements included in the community semantics in a manner that is consistent with the structures of the underlying data store. These policies bridge between the community semantics and information patterns (Transactionals) derived for a given data store. The policies (or rules at execution) are enforced by the information applications and services designed to broker information within and between information systems. The models represent a set of architectural views that provide a platform independent specification for the environmental policies governing the exchange of information between operational nodes.

The information pattern provide a systematic build (or construction or navigation) plan for the aggregation of information elements into the Information composite (semantics) agreed to by the community or the participants (systems, applications, services or users) to the exchange. Adherence to the build plan assures that information stores are used in a consist manner and the semantic integrity of the information is maintained.

The SOPES Specification (Annex C) provides guidance on the sequence of the build plan in the form of an "oclConstructionSequence". These elements are intended to be informational in nature and not intended to executable in their current form. It is up to a developer to determine if it is beneficial to include these sequences into the formal expression of function.

A.2.9.1 Initiation of Build

A "Build" refers to the formation of a semantic or transactional within the environment to accommodate a change in information available in the operational environment. The build or processing of new information starts when new information, encompassed by a "watchpoint" transactional, is identified. The existence of a new data event within a watchpoint causes that watchpoint transactional to build, together with all the transactionals and semantics that enclose that watchpoint.

The watchpoint works in a similar manner to a database trigger, but initiates a business object to respond to its environment - rather than a database application triggering a store procedure.

A.2.9.2 Navigation Constraints

Figure A. 12 illustrates the ability of the architect to adorn the models with constrains that direct specific build steps based on the value of an attribute at runtime. This addresses inclusions or exclusions of specialized objects which can only be determined at runtime. The build plans integrate these navigation constraints.

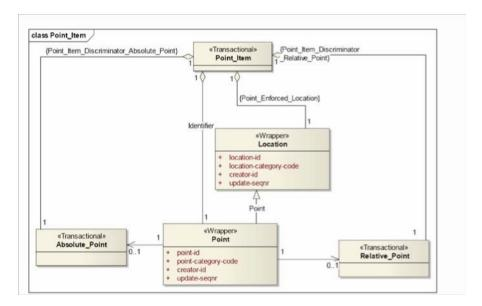


Figure A.12 - Constraining Navigation

The SOPES OCL utilizes two constraint patterns that are directly related to the ConstructionSequence. The naming convention for these two patterns include their respective roles within the ConstructionSequence i.e., a Discriminator mN0, a Discriminator mN1, or mN0 Enforced a, mN1 Enforced a.

These two types of ConstructionSequence constraints are linked by the use of attributes whose enumerated domains include a specific reference from the "a" object type to the linked mN# object types.

The use of a_Discriminator_mN# requires that the object "a" have an attribute whose enumerated domain references a set of object types mN# as well as a readPlan between "a" and the object type in the set. For the sake of clarification it should be noted that though this domain explicitly references these mN# object types the enumeration may also includes other choices that are not associated to objects. In the cases of a Wrapper to Transactional based Discriminator the relationship is to the WatchPoint/Identifier of the Transactional

As an example; in Figure A.1 1 objects of type Point have the enumerated domain attribute point-category-code which references objects of type AbsolutePoint the identifier of Absolute_Point (enumerated domain value 'ABS') and RelativePoint the identifier of Relative_Point (enumerated domain value 'REL') as well as other attribute values which do not reference objects of any type. If in Point_Item an object of type Point exists and the data in point-category-code is 'ABS'

then the associated (and now mandatory) Absolute_Point object must exist for the Point_Item to complete instantiation correctly, furthermore the 'ABS' data also prohibits the construction of a Relative_Point object.

As a counterpoint to the a _Discriminator _mN# constraint is the mN# _Enforced _a which requires that if an object of a set mN# exists then the enumerated domain attribute in "a" must be that value which refers to the specific object type member of mN#. Continuing our example from above, Location has the enumerated domain attribute location-categorycode which associates Location with objects of type GeometricVolume, Line, Point, and Surface. In objects of type Point_Item the object of type Point is the identifier and is constructed before the object of type Location, this requires that the enumerated domain value for the attribute location-category-code be 'PT' if the value is any other then the Point_Item should not complete instantiation.

Object constraint language is used to constrain navigation (Section 8) on a containment arc to assure the correct aggregation of subtended element in an information construct and to describe the navigation/construction plan (Annex C) derived from the UML. An exemplar for the use of navigation constraints is illustrated in Figure A. 11.

Table A.3 provides an example of the OCL used to constrain navigations:

| Constraint | Details |
|--|---|
| Point_Item_Discriminator_Absolute_Point | inv: self.Point.point-category-code='ABS' |
| Point_Item_Discriminator _Relative_Point | inv: self.Point.point-category-code='REL' |
| Point_Enforced_Location | inv: self. Location.location-category-code='PT' |

The Wrapper containing the evaluation attribute (e.g., Point) on a navigation constraint must have a multiplicity of 1 (1..1) within the data pattern. In reference to Figure A.12 and Table A.3 both Point and Location are constraint evaluation Wrapper instances and thus are required to have a cardinality of 1..1.

It should be noted that the Wrapper Attribute which holds the value must comply with the model's domain constraints and as such it is possible that the value held by the Wrapper Attribute could properly be expressed as NULL.

A.3 Developing the Information Exchange Models

A.3.1 Top-Down Approach

For new environments, containing no legacy, a top down approach can be used. A top-down approach follows the traditional enterprise architecture methodology.

A.3.2 Bottom-up Approach

In most environments, new architectures are developed based on legacy environments, which have significant investment in their underlying information store. It would be unreasonable to propose a strategy the only supports a top-down approach that may not align with legacy environments in the long run; requiring major upgrade and modification to working systems. A bottom-up approach addresses the possible integration of legacy information applications and stores.

Bottom-up was the approach used to develop the SOPES IEDM specification and prototype implementations. The JC3IEDM, in the form of the MIP information Resource Dictionary (MIRD), was used for the development of the SOPES IEDM Specification Foundation Model. The MIRD content documents the results of a legacy ongoing COI consensus process that captures many unique consultation, command and control requirements in a normalized and generic model. In the process, visibility of the individual business requirements has been somewhat lost.

Today a bottom-up approach can document the available normalized and generic transactional semantics supported by the information stores, but not the business requirements from evolving information architectures.

A.3.3 Hibrid Approach

The most likely approach to be adopted by projects is a hybrid environment where team members would define business requirements in a top-down approach, and others would build up project information based on a bottom-up documentation effort on the legacy information stores. This requires the two efforts to align at the semantic level of the model. The models cater directly to this requirement.

The hierarchical modeling approach provides SOPES implementer with several options and locations where this integration can occur.

A.4 Linking to UPDM

A.4.1 Connecting to the Architecture

One of the first steps in the architectural process is the identification of the needlines between operational nodes. As illustrated in Figure A. 13 the needline represents a stereotyped association between two operational nodes.




Figure A.13 - Needline

The next step in the architecture process is the identification of the information flows between the operational nodes; bidirectional information flows are illustrated in Figure A. 14. In the runtime environment the information flows realize the exchange of information-composites comprising the content of a community semantic.




Figure A.14 - Information Flows

The information-composites are realized by the execution or enforcement of the information exchange policies defined by the models. The information exchange policies defined by the models (when executed) realize the information-composites realized by the information flows Figure A. 15).

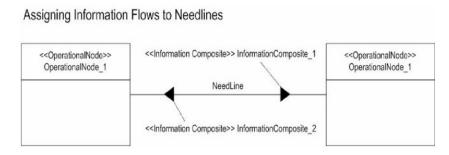


Figure A.15 - Realizing Information Flows

Lastly, the information flows (information composites) are realized on the needlines (Figure A. 16). At this point, having semantic realized by the execution or the enforcement of policies derived from the semantic model we have full traceability from the needline to the instance data in the SV-1 1 data store.

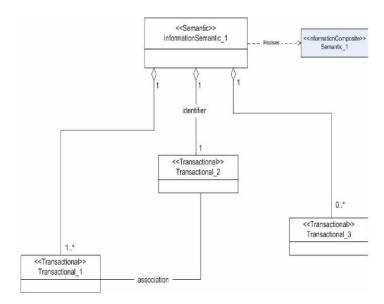


Figure A.16 - Semantics

A.5 Community Defined Completeness

The modeling concepts presented support COIs implementing different approaches to specifying semantic and referential completeness. This section will discuss exemplars, from the SOPES IEDM Specification, showing alternative COI approaches for specifying completeness using the model.

In the SOPES IEDM specification the "Materiel_Item" and its necessary encyclopedic Type data ("Materiel_Type") are not formally associated until the Semantic ("Materiel_SA") is formed. In that exemplar, the Materiel_Type is identified as optional (multiplicity: 0..*). For the MIP community this appeared to depart from the referential integrity prescribed by the JC3IEDM Schema (i.e., all Object_Item must be associated with an Object_Type (multiplicity: 1 ..*). As illustrated in Figure 1-16, the Materiel_Item transactional does not include the Material Type information prescribed by the JC3IEDM Schema. The SOPES submitters took the assumption that type_side data is often preloaded into a data store and not required in each transmission. The authors provided the flexibility in the specification for the individual communities to make these assertions in their specified semantics an or through the use of filters.

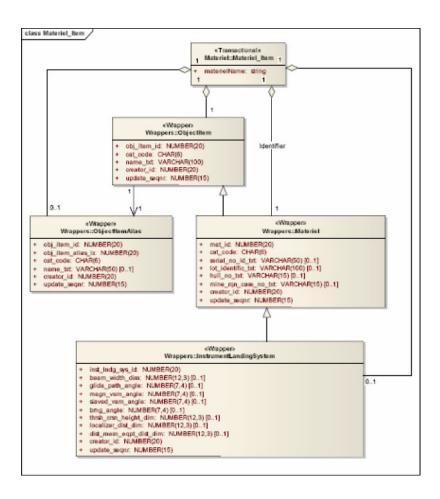


Figure A.17 - Realization of Information

As illustrated in Figure A.17, the SOPES IEDM exemplar semantic for Materiel_SA) encloses Materiel_Item and Materiel_Type, thus aligning the referential integrity of the models and the JC3IEDM Schema. The multiplicity could be defined to require Materiel_Type information.

Alternately the community can extend the core models to include additional transactionals which embed the "Item" and "Type" side data. The SOPES specification leaves this within the purview of the individual communities. This approach is provides flexibility and extensibility to the core specification.

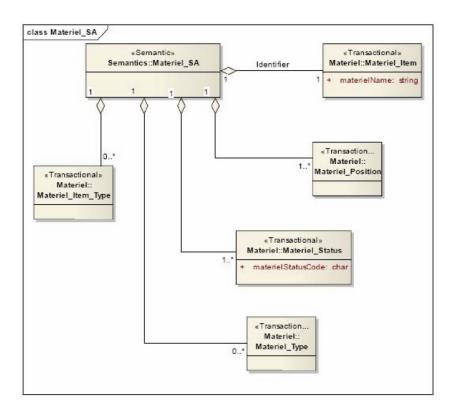


Figure A.18 - Realization of Information

A.6 Modeling Extension Examples

A.6.1 Domain Filter

Domain Filters can address a number of information quality requirements, including network performance, information overload and priority to name a few. In this section we will look at the use of filters to address elements of security (e.g., Filter based in security tags in the data).

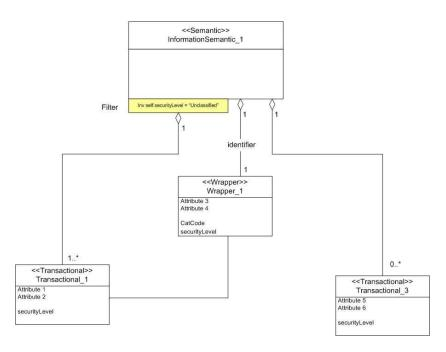


Figure A.19 - Domain Filter

A filter is modeled as a constraint on the role end associated with the enclosing transactional or semantic. Figure A. 19 illustrates the inclusion of a domain filter to the inclusion of "Transactional _1," which limits the inclusion of an information _composite into the build, if its SecurityLevel attribute is set to "unclassified." An aggregate security attribute can be modeled and evaluated at runtime based on domain specific attribute combinations (i.e., with out the use of the specific subtended "SecurityLevel" attributes). For example, in the context of Action, a domain policy may be that future planned tasks are classified, thus:

<<invariant>>>{ if Wrapper::ActionTask.CategoryCode == "Plan" AND Wrapper::ActionTask.planned-start-datetime >
 Time. Current THEN Context.SecurityClassificationLevelCode == "Confidential"} (Computed Security Caveat)

This security example can be extended in to other areas, including:

- <<invariant>> { if Wrapper::Wrapper_1 .Priority == "High"} (Quality of Service example)
- <<invariant>> { if Wrapper::Wrapper_1 .PrivacyCode == "Private"} (Privacy example)
- <<invariant>>{ if Wrapper::Wrapper_1 .Caveat == "NATO" OR Wrapper_1 .Caveat == "5Eyes" } (Release-ability example)
- Other

A.6.2 Methods

Within the modeling approach, methods can be used to specify transformations or aggregations of attribute values during the build of an informationComposite. Figure A.20 illustrates the basic construction of a transformation. The attribute(s) associated with the transformation are link through dependency arcs. The index on the arc is a tagged value which indicates the order index of the parameters to the method. The order index identifies the order of the attributes in a method call.

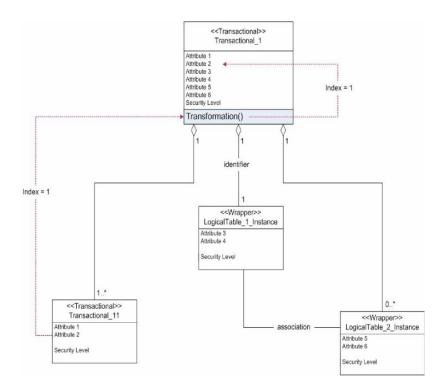


Figure A.20 - Transformation

A security example for the use of methods is illustrated in Figure A.20. As illustrated, the method on the enclosing-transactional processes the runtime security level tags of the subtended-elements processes and then sets security level on the generated informationComposite. The diagram does not prescribe the methodology for determining the actual level - merely, that a runtime determination needs to be made.

The specification and design of the method can be handed off to a security analyst or linked to existing policy. Either way, the need for a security decision point in the processing of the information is now captured in the architecture.

Note: the specification of the algorithm can be modeled independently and added to the model. This model only indicates the existence of the decision point.

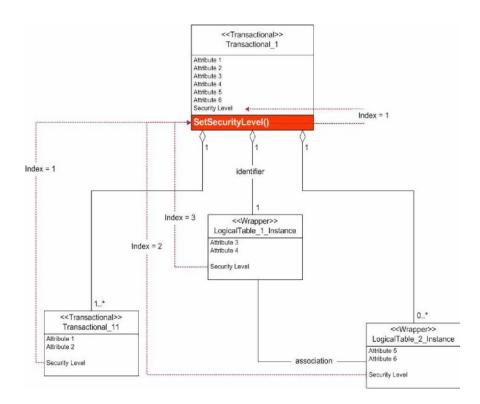


Figure A.21 - Processing Tags and Labels

A.6.3 Forced Method

Figure A.21 illustrates a direct force of the security level base on the existence of the subtended objects by an analyst specification that a combination of subtended information classes automatically mandates a specification of a security level. In this case the classification of the enclosing object is forced to a level independent of the classifications of the subtended objects.

This option adds flexibility to the security considerations of the model.

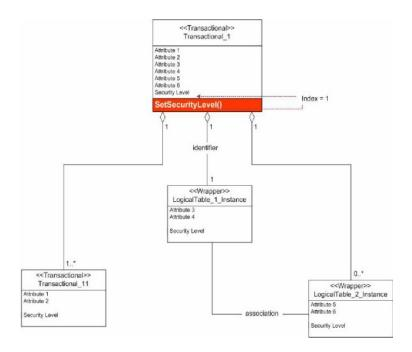


Figure A.22 - Forced Data Change

A.6.4 Selective Replication

Figure A.23 illustrates attribute-to-attribute association. This aspect of the notation can be used to specifically select which data elements (attributes) are processed during the processing of a composite object.

This modeling approach can also be used to migrate from physical names, to logical names to business named (community terminology) as the objects build.

If the attribution is not provided, it is assumes that all attributes are included in the build.

This modeling option also aids in the defining security restrictions on the release of specific data elements.

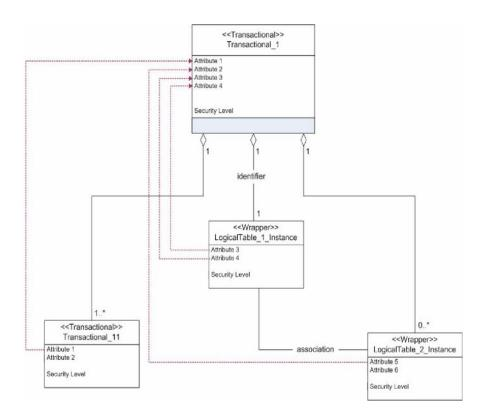


Figure A.23 - Selective Replication

Annex B: Wrapper Class Descriptions

(normative)

B.1 Overview

This annex describes the information elements and attributes comprising the wrappers layer of the SOPES information exchange Data Model (IEDM). These wrapper classes replicate the table descriptions from the logical model describing JC3IEDM V3 .1 c. For additional detail and alignment with the physical specification refer to the MIP Information Resource Dictionary (MIRD) or JCIEDM Specification.

The MIRD and JC3IEDM specification also provide an exemplar for the domain value business rules for a community. Additional community business rules would have to be developed for a community adopting the JC3IEDM. This exemplar can be adopted as a foundation to the data requirements for other communities adopting the JC3IEDM.

B.2 Wrapper and Attribute Descriptions

AbsolutePoint

A POINT in a geodetic system.

| Wrapper Attribute | Description | JC3IEDM Physical Type |
|---|---|--------------------------|
| absolute-point-id | The unique value, or set of characters, assigned to represent a specific LOCATION and to distinguish it from all other LOCATIONs. | NUMBER(20) |
| absolute-point-category-code | The specific value that represents the class of ABSOLUTE-POINT with respect to the reference frame. It serves as a discriminator that partitions ABSOLUTE-POINT into subtypes. | CHAR(6) |
| absolute-point-vertical- distance-id | The unique value, or set of characters, assigned to represent a specific LOCATION and to distinguish it from all other LOCATIONs. | NUMBER(20) |
| creator-id | A value assigned to the row to identify the organisation which created that row. This is referenced by an application level business rule to an OBJ_ITEM entry with a cat_code = OR and to a corresponding ORG subtype entry. | NUMBER(20) |
| update-seqnr | An absolute sequence number, assigned to represent the validity (in terms of seniority) of a certain data item. | NUMBER(15) |

Action

An activity, or the occurrence of an activity, that may utilise resources and may be focused against an objective.

| Wrapper Attribute | Description | JC3IEDM Physical Type |
|----------------------|---|--------------------------|
| action-id | The unique value, or set of characters, assigned to represent a specific ACTION and to distinguish it from all other ACTIONs. | NUMBER(20) |
| action-category-code | The specific value that represents the class of ACTION. It serves as a discriminator that partitions ACTION into subtypes. | CHAR(6) |
| action-name-text | The character string assigned to represent a specific ACTION. | VARCHAR(50) |
| creator-id | A value assigned to the row to identify the organisation which created that row. This is referenced by an application level business rule to an OBJ_ITEM entry with a cat_code = OR and to a corresponding ORG subtype entry. | NUMBER(20) |
| update-seqnr | An absolute sequence number, assigned to represent the validity (in terms of seniority) of a certain data item. | NUMBER(15) |

ActionAircraftEmployment

The procedure that guides the use of an ACTION-RESOURCE that is capable of atmospheric flight.

| Wrapper Attribute | Description | JC3IEDM Physical Type |
|--|--|--------------------------|
| action-id | The unique value, or set of characters, assigned to represent a specific ACTION and to distinguish it from all other ACTIONs. | NUMBER(20) |
| action-resource-index | The unique value, or set of characters, assigned to represent a specific ACTION and to distinguish it from all other ACTIONs. | NUMBER(20) |
| action-resource-employment- index | The unique value, or set of characters, assigned to represent a specific ACTION and to distinguish it from all other ACTIONs. | NUMBER(20) |
| action-aircraft-employment- approach-offset-code | The specific value that represents the side of the initial point-to-target line that the attack aircraft is cleared to manoeuvre in during the target run. | CHAR(6) |
| action-aircraft-employment- deplanement-method-code | The specific value that represents the standard method of deplanement of a specific ACTION-RESOURCE in support of a specific ACTION. | CHAR(6) |
| action-aircraft-employment- egress-direction-angle | The rotational measurement clockwise from the line of true north to the direction to be used by an aircraft when departing an ACTION-OBJECTIVE. | NUMBER(7,4) |

| action-aircraft-employment- inflight-report-requirement- | The specific value that represents whether there is a requirement for the flight leader to provide a report of mission accomplishments. | CHAR(6) |
|---|---|-------------|
| action-aircraft-employment- ingress-direction-angle | The rotational measurement clockwise from the line of true North to the direction to be used by an aircraft when approaching an ACTION-OBJECTIVE. Includes the concept of terminal attack direction. | NUMBER(7,4) |
| action-aircraft-employment- crew-composition-code | The specific value that represents the composition of the crew. | CHAR(6) |
| action-aircraft-employment- general-role-code | The specific value that represents the general operational role of an aircraft. | CHAR(6) |
| creator-id | A value assigned to the row to identify the organisation which created that row. This is referenced by an application level business rule to an OBJ_ITEM entry with a cat_code = OR and to a corresponding ORG subtype entry. | NUMBER(20) |
| update-seqnr | An absolute sequence number, assigned to represent the validity (in terms of seniority) of a certain data item. | NUMBER(15) |

ActionContext

A relationship between a specific ACTION and a specific CONTEXT.

| Wrapper Attribute | Description | JC3IEDM Physical Type |
|------------------------------|---|--------------------------|
| action-id | The unique value, or set of characters, assigned to represent a specific ACTION and to distinguish it from all other ACTIONs. | NUMBER(20) |
| context-id | The unique value, or set of characters, assigned to represent a specific ACTION and to distinguish it from all other ACTIONs. | NUMBER(20) |
| action-context-index | The unique value, or set of characters, assigned to represent a specific ACTION-CONTEXT for a specific ACTION and a specific CONTEXT and to distinguish it from all other ACTION-CONTEXTs for that ACTION and that CONTEXT. | NUMBER(20) |
| action-context-category-code | The specific value that represents the nature of the ACTION-CONTEXT as it relates to a specific ACTION and a specific CONTEXT. | CHAR(6) |
| creator-id | A value assigned to the row to identify the organisation which created that row. This is referenced by an application level business rule to an OBJ_ITEM entry with a cat_code = OR and to a corresponding ORG subtype entry. | NUMBER(20) |
| update-seqnr | An absolute sequence number, assigned to represent the validity (in terms of seniority) of a certain data item. | NUMBER(15) |

ActionContextStatus

A record of the perceived state of a specific ACTION-CONTEXT as determined by the establishing organisation.

| Wrapper Attribute | Description | JC3IEDM Physical Type |
|--|---|--------------------------|
| action-id | The unique value, or set of characters, assigned to represent a specific ACTION and to distinguish it from all other ACTIONs. | NUMBER(20) |
| context-id | The unique value, or set of characters, assigned to represent a specific ACTION and to distinguish it from all other ACTIONs. | NUMBER(20) |
| action-context-index | The unique value, or set of characters, assigned to represent a specific ACTION and to distinguish it from all other ACTIONs. | NUMBER(20) |
| action-context-status-index | The unique value, or set of characters, assigned to represent a specific ACTION-CONTEXT-STATUS for a specific ACTION-CONTEXT and to distinguish it from all other ACTION-CONTEXT-STATUSs for that ACTION-CONTEXT. | NUMBER(20) |
| action-context-status- category-code | The specific value that indicates whether a specific ACTION-CONTEXT-STATUS refers to the beginning or termination of the association. | CHAR(6) |
| action-context-status- effective-datetime | The character string representing a point in time that designates the beginning of the period of effectiveness for a specific ACTION-CONTEXT-STATUS. | CHAR(18) |
| action-context-status- establishing-organisation-id | The unique value, or set of characters, assigned to represent a specific ACTION and to distinguish it from all other ACTIONs. | NUMBER(20) |
| creator-id | A value assigned to the row to identify the organisation which created that row. This is referenced by an application level business rule to an OBJ_ITEM entry with a cat_code = OR and to a corresponding ORG subtype entry. | NUMBER(20) |
| update-seqnr | An absolute sequence number, assigned to represent the validity (in terms of seniority) of a certain data item. | NUMBER(15) |

ActionEffect

A perceived effectiveness of a specific ACTION against a specific battlespace object or its class.

| Wrapper Attribute | Description | JC3IEDM Physical Type |
|---------------------|---|--------------------------|
| action-id | The unique value, or set of characters, assigned to represent a specific ACTION and to distinguish it from all other ACTIONs. | NUMBER(20) |
| action-effect-index | The unique value, or set of characters, assigned to represent a specific | NUMBER(20) |

| | ACTION-EFFECT for a specific ACTION and to distinguish it from all other ACTION-EFFECTs for that ACTION. | |
|------------------------------------|--|------------|
| action-effect-category- code | The specific value that represents the class of ACTION-EFFECT with respect to item or type. It serves as a discriminator that partitions ACTION-EFFECT into subtypes. | CHAR(6) |
| action-effect-description- code | The specific value that represents the type of outcome of a specific ACTION that is being estimated or recorded. | CHAR(6) |
| action-effect-severity- | The specific value that represents the degree of seriousness of a specific ACTION-EFFECT. | CHAR(6) |
| reporting-data-id | The unique value, or set of characters, assigned to represent a specific ACTION and to distinguish it from all other ACTIONs. | NUMBER(20) |
| creator-id | A value assigned to the row to identify the organisation which created that row. This is referenced by an application level business rule to an OBJ ITEM entry with a cat code = OR and to a corresponding ORG | NUMBER(20) |
| | subtype entry. | |
| update-seqnr | An absolute sequence number, assigned to represent the validity (in terms of seniority) of a certain data item. | NUMBER(15) |

ActionEffectItem

An ACTION-EFFECT of a specific ACTION in accomplishing its aim in relation to a specific OBJECT-ITEM.

| Wrapper Attribute | Description | JC3IEDM Physical Type |
|--------------------------|---|--------------------------|
| action-id | The unique value, or set of characters, assigned to represent a specific ACTION and to distinguish it from all other ACTIONs. | NUMBER(20) |
| action-effect-index | The unique value, or set of characters, assigned to represent a specific ACTION and to distinguish it from all other ACTIONs. | NUMBER(20) |
| action-effect-item-ratio | The numeric quotient value that represents the portion of a whole OBJECT-ITEM that is estimated in a specific ACTION-EFFECTITEM to have the result specified in ACTION-EFFECT. The value must be in the range from 0 to 1. | NUMBER(6,5) |
| object-item-id | The unique value, or set of characters, assigned to represent a specific ACTION and to distinguish it from all other ACTIONs. | NUMBER(20) |
| creator-id | A value assigned to the row to identify the organisation which created that row. This is referenced by an application level business rule to an OBJ_ITEM entry with a cat_code = OR and to a corresponding ORG subtype entry. | NUMBER(20) |
| update-seqnr | An absolute sequence number, assigned to represent the validity (in terms of seniority) of a certain data item. | NUMBER(15) |

Action EffectType

An ACTION-EFFECT of a specific ACTION in accomplishing its aim in relation to a specific OBJECT-TYPE.

| Wrapper Attribute | Description | JC3IEDM Physical Type |
|--------------------------|---|--------------------------|
| action-id | The unique value, or set of characters, assigned to represent a specific ACTION and to distinguish it from all other ACTIONs. | NUMBER(20) |
| action-effect-index | The unique value, or set of characters, assigned to represent a specific ACTION and to distinguish it from all other ACTIONs. | NUMBER(20) |
| action-effect-type-count | The integer value representing the aggregated units of an OBJECT-TYPE that is estimated in a specific ACTION-EFFECTTYPE to have the result specified in a particular ACTION- EFFECT. | NUMBER(6) |
| object-type-id | The unique value, or set of characters, assigned to represent a specific ACTION and to distinguish it from all other ACTIONs. | NUMBER(20) |
| creator-id | A value assigned to the row to identify the organisation which created that row. This is referenced by an application level business rule to an OBJ_ITEM entry with a cat_code = OR and to a corresponding ORG subtype entry. | NUMBER(20) |
| update-seqnr | An absolute sequence number, assigned to represent the validity (in terms of seniority) of a certain data item. | NUMBER(15) |

ActionElectronicWarfareEmployment

The technique used by an ACTION-RESOURCE for Electronic Warfare by electronic or mechanical means.

| Wrapper Attribute | Description | JC3IEDM Physical Type |
|-------------------|---|--------------------------|
| action-id | The unique value, or set of characters, assigned to represent a specific ACTION and to distinguish it from all other ACTIONs. | NUMBER(20) |

| action-resource-index | The unique value, or set of characters, assigned to represent a specific ACTION and to distinguish it from all other ACTIONs. | NUMBER(20) |
|---|---|------------|
| action-resource- employment-index | The unique value, or set of characters, assigned to represent a specific ACTION and to distinguish it from all other ACTIONs. | NUMBER(20) |
| action-electronic-warfare- employment-category- code | The specific value that represents an electronic or mechanical technique. | CHAR(6) |
| creator-id | A value assigned to the row to identify the organisation which created that row. This is referenced by an application level business rule to an | NUMBER(20) |
| | OBJ_ITEM entry with a cat_code = OR and to a corresponding ORG subtype entry. | |
| update-seqnr | An absolute sequence number, assigned to represent the validity (in terms of seniority) of a certain data item. | NUMBER(15) |

ActionEvent

An ACTION that is an incident, phenomenon, or occasion of military significance which has occurred or is occurring but for which planning is not known.

| Wrapper Attribute | Description | JC3IEDM Physical Type |
|--------------------------------|---|--------------------------|
| action-event-id | The unique value, or set of characters, assigned to represent a specific ACTION and to distinguish it from all other ACTIONs. | NUMBER(20) |
| action-event-category- code | The specific value that represents the general class or nature of activity prescribed by an ACTION-EVENT. It serves as a discriminator that partitions ACTION-EVENT into subtypes. | CHAR(6) |
| creator-id | A value assigned to the row to identify the organisation which created that row. This is referenced by an application level business rule to an OBJ_ITEM entry with a cat_code = OR and to a corresponding ORG subtype entry. | NUMBER(20) |
| update-seqnr | An absolute sequence number, assigned to represent the validity (in terms of seniority) of a certain data item. | NUMBER(15) |

ActionEventDetail

Supplemental information about the ACTION-EVENT.

| Wrapper Attribute | Description | JC3IEDM Physical |
|-------------------|-------------|------------------|
| | | Type |

| action-event-id | The unique value, or set of characters, assigned to represent a specific ACTION and to distinguish it from all other ACTIONs. | NUMBER(20) |
|--|---|--------------|
| action-event-detail-index | The unique value, or set of characters, assigned to represent a specific ACTION-EVENT-DETAIL for a specific ACTION-EVENT and to distinguish it from all other ACTION-EVENT-DETAILs for that ACTION-EVENT. | NUMBER(20) |
| action-event-detail- classification-code | The specific value that represents the classification of a specific ACTION-EVENT according to a broad subject area. | CHAR(6) |
| action-event-detail-crime- indicator-code | The specific value that denotes a judgement whether a specific event is a crime or not. | CHAR(6) |
| action-event-detail-text | The character string assigned to represent the description of the event detail of a specific ACTION-EVENT. | VARCHAR(255) |
| reporting-data-id | The unique value, or set of characters, assigned to represent a specific ACTION and to distinguish it from all other ACTIONs. | NUMBER(20) |
| creator-id | A value assigned to the row to identify the organisation which created that row. This is referenced by an application level business rule to an OBJ_ITEM entry with a cat_code = OR and to a corresponding ORG subtype entry. | NUMBER(20) |
| update-seqnr | An absolute sequence number, assigned to represent the validity (in terms of seniority) of a certain data item. | NUMBER(15) |

Action EventStatus

The perceived appraisal of the actual progress of a specific ACTION-EVENT as determined by the reporting organisation.

| Wrapper Attribute | Description | JC3IEDM Physical Type |
|--|---|--------------------------|
| action-event-id | The unique value, or set of characters, assigned to represent a specific ACTION and to distinguish it from all other ACTIONs. | NUMBER(20) |
| action-event-status-index | The unique value, or set of characters, assigned to represent a specific ACTION-EVENT-STATUS for a specific ACTION-EVENT and to distinguish it from all other ACTION-EVENT-STATUSs for that ACTION-EVENT. | NUMBER(20) |
| action-event-status- completion-ratio | The numeric quotient value that represents the portion of a whole ACTION-EVENT that is estimated to have been accomplished. The value must be in the range from 0 to 1. | NUMBER(6,5) |
| action-event-status-feint- indicator-code | The specific value that indicates whether the ACTION-EVENT is a feint. | CHAR(6) |
| reporting-data-id | The unique value, or set of characters, assigned to represent a specific ACTION and to distinguish it from all other ACTIONs. | NUMBER(20) |

| creator-id | A value assigned to the row to identify the organisation which created that row. This is referenced by an application level business rule to an OBJ_ITEM entry with a cat_code = OR and to a corresponding ORG subtype entry. | NUMBER(20) |
|--------------|---|------------|
| update-seqnr | An absolute sequence number, assigned to represent the validity (in terms of seniority) of a certain data item. | NUMBER(15) |

ActionFunctionalAssociation

A relationship of an ACTION as a subject with another ACTION as an object in order to specify functional dependence.

| Wrapper Attribute | Description | JC3IEDM Physical Type |
|---|--|--------------------------|
| action-functional- association-subject- action-id | The unique value, or set of characters, assigned to represent a specific ACTION and to distinguish it from all other ACTIONs. | NUMBER(20) |
| action-functional- association-object-action- id | The unique value, or set of characters, assigned to represent a specific ACTION and to distinguish it from all other ACTIONs. | NUMBER(20) |
| action-functional- association-index | The unique value, or set of characters, assigned to represent a specific ACTION-FUNCTIONAL-ASSOCIATION for a specific subject ACTION and a specific object ACTION and to distinguish it from all other ACTION-FUNCTIONAL-ASSOCIATIONs for those ACTIONs. | NUMBER(20) |
| action-functional- association-category- code | The specific value that represents the class of relationship of subject ACTION to object ACTION. | CHAR(6) |
| creator-id | A value assigned to the row to identify the organisation which created that row. This is referenced by an application level business rule to an OBJ_ITEM entry with a cat_code = OR and to a corresponding ORG subtype entry. | NUMBER(20) |
| update-seqnr | An absolute sequence number, assigned to represent the validity (in terms of seniority) of a certain data item. | NUMBER(15) |

ActionLocation

An association of an ACTION with a LOCATION that enables the geographic position of the ACTION to be specified.

| Wrapper Attribute | Description | JC3IEDM Physical Type |
|-------------------|---|--------------------------|
| action-id | The unique value, or set of characters, assigned to represent a specific ACTION and to distinguish it from all other ACTIONs. | NUMBER(20) |

| location-id | The unique value, or set of characters, assigned to represent a specific ACTION and to distinguish it from all other ACTIONs. | NUMBER(20) |
|-----------------------------------|--|--------------|
| action-location-index | The unique value, or set of characters, assigned to represent a specific ACTION-LOCATION for a specific ACTION and a specific LOCATION and to distinguish it from all other ACTIONLOCATIONs for that ACTION and that LOCATION. | NUMBER(20) |
| action-location-accuracy- | The one-dimensional linear distance representing the uncertainty in the estimate of a specific ACTION-LOCATION. | NUMBER(12,3) |
| action-location-bearing- angle | The rotational measurement clockwise from true North to the right side of a horizontal conical section used in defining a specific ACTION-LOCATION. | NUMBER(7,4) |
| reporting-data-id | The unique value, or set of characters, assigned to represent a specific ACTION and to distinguish it from all other ACTIONs. | NUMBER(20) |
| creator-id | A value assigned to the row to identify the organisation which created that row. This is referenced by an application level business rule to an OBJ_ITEM entry with a cat_code = OR and to a corresponding ORG subtype entry. | NUMBER(20) |
| update-seqnr | An absolute sequence number, assigned to represent the validity (in terms of seniority) of a certain data item. | NUMBER(15) |

ActionMaritimeEmployment

The procedure that guides the use of an ACTION-RESOURCE in a maritime environment.

| Wrapper Attribute | Description | JC3IEDM Physical Type |
|--|---|--------------------------|
| action-id | The unique value, or set of characters, assigned to represent a specific ACTION and to distinguish it from all other ACTIONs. | NUMBER(20) |
| action-resource-index | The unique value, or set of characters, assigned to represent a specific ACTION and to distinguish it from all other ACTIONs. | NUMBER(20) |
| action-resource- employment-index | The unique value, or set of characters, assigned to represent a specific ACTION and to distinguish it from all other ACTIONs. | NUMBER(20) |
| action-maritime- employment-coordinated- air- sea-procedure-code | The specific value that represents the type of coordinated procedure that is to be followed in maritime operations with respect to Air Defence. | CHAR(6) |
| action-maritime- employment-number- runs-required-count | An integer value that represents the number of MCM runs required through a minefield to achieve the required clearance level. | NUMBER(3) |
| action-maritime- employment-swept-lane- actuation-widthdimension | The one-dimensional linear measurement representing the swept lane width within which mines will be actuated. | NUMBER(12,3) |
| action-maritime- | The specific value providing lead through instructions for a convoy or | CHAR(6) |

| employment-vessel- transit-instruction-code | vessel to pass through a maritime minefield. | |
|--|---|--------------|
| action-maritime- employment-vessel- transit-recommended- speed-rate | The numeric value that represents the maximum distance per unit time that is recommended for a vessel to traverse a specific maritime minefield. The speed is measured in knots. The specified value must be greater than or equal to 0 (zero). | NUMBER(8,4) |
| action-maritime- employment-vessel- transit-longitudinal- spacing-dimension | The one dimensional linear measurement representing the distance between vessels in order to traverse a specific maritime minefield. The distance is measured in metres. | NUMBER(12,3) |
| action-maritime- employment-group- vessel-transit- longitudinal-spacing- dimension | The one dimensional linear measurement representing the distance between groups of vessels in order to traverse a specific maritime minefield. The distance is measured in nautical miles. | NUMBER(12,3) |
| action-maritime- employment-lead-vessel- name-text | An unformatted character string assigned to name a specific lead vessel in a convoy moving through a maritime minefield. | VARCHAR(50) |
| creator-id | A value assigned to the row to identify the organisation which created that row. This is referenced by an application level business rule to an OBJ_ITEM entry with a cat_code = OR and to a corresponding ORG subtype entry. | NUMBER(20) |
| update-seqnr | An absolute sequence number, assigned to represent the validity (in terms of seniority) of a certain data item. | NUMBER(15) |

ActionObjective

The focus, in terms of an OBJECT-ITEM, OBJECT-TYPE, or ACTION-TASK, in conducting a specific ACTION.

| Wrapper Attribute | Description | JC3IEDM Physical Type |
|---|---|--------------------------|
| action-id | The unique value, or set of characters, assigned to represent a specific ACTION and to distinguish it from all other ACTIONs. | NUMBER(20) |
| action-objective-index | The unique value, or set of characters, assigned to represent a specific ACTION-OBJECTIVE for a specific ACTION and to distinguish it from all other ACTION-OBJECTIVEs for that ACTION. | NUMBER(20) |
| action-objective-category- code | The specific value that represents the class of ACTION- OBJECTIVE with respect to item or type. It serves as a discriminator that partitions ACTION-OBJECTIVE into subtypes. | CHAR(6) |
| action-objective-qualifier- code | The specific value that represents a restriction or other qualification applicable to a specific ACTION-OBJECTIVE for a specific ACTION. | CHAR(6) |
| action-objective- authorising-organisation- id | The unique value, or set of characters, assigned to represent a specific ACTION and to distinguish it from all other ACTIONs. | NUMBER(20) |

| creator-id | A value assigned to the row to identify the organisation which created that row. This is referenced by an application level business rule to an OBJ_ITEM entry with a cat_code = OR and to a corresponding ORG subtype entry. | NUMBER(20) |
|--------------|---|------------|
| update-seqnr | An absolute sequence number, assigned to represent the validity (in terms of seniority) of a certain data item. | NUMBER(15) |

ActionObjectiveItem

A battlespace object (FACILITY, FEATURE, MATERIEL, ORGANISATION or PERSON) which is the focus of a specific ACTION.

| Wrapper Attribute | Description | JC3IEDM Physical Type |
|---|---|--------------------------|
| action-id | The unique value, or set of characters, assigned to represent a specific ACTION and to distinguish it from all other ACTIONs. | NUMBER(20) |
| action-objective-index | The unique value, or set of characters, assigned to represent a specific ACTION and to distinguish it from all other ACTIONs. | NUMBER(20) |
| action-objective-item- category-code | The specific value that represents the class of ACTION-OBJECTIVE-ITEM. It serves as a discriminator that partitions ACTION-OBJECTIVE-ITEM into subtypes. | CHAR(6) |
| action-objective-item- primacy-code | The specific value that represents the relative usage of a specific ACTION-OBJECTIVE-ITEM when more than one instance of ACTION-OBJECTIVE-ITEM is designated for a specific ACTION. | CHAR(6) |
| candidate-target-list-id | The unique value, or set of characters, assigned to represent a specific ACTION and to distinguish it from all other ACTIONs. | NUMBER(20) |
| candidate-target-detail- item-index | The unique value, or set of characters, assigned to represent a specific ACTION and to distinguish it from all other ACTIONs. | NUMBER(20) |
| object-item-id | The unique value, or set of characters, assigned to represent a specific ACTION and to distinguish it from all other ACTIONs. | NUMBER(20) |
| creator-id | A value assigned to the row to identify the organisation which created that row. This is referenced by an application level business rule to an OBJ_ITEM entry with a cat_code = OR and to a corresponding ORG subtype entry. | NUMBER(20) |
| update-seqnr | An absolute sequence number, assigned to represent the validity (in terms of seniority) of a certain data item. | NUMBER(15) |

ActionObjectiveItemMarking

The technique of indicating the position of an ACTION-OBJECTIVE-ITEM at a given time for the benefit of a using ORGANISATION.

| Wrapper Attribute | Description | JC3IEDM Physical Type |
|--|--|--------------------------|
| action-id | The unique value, or set of characters, assigned to represent a specific ACTION and to distinguish it from all other ACTIONs. | NUMBER(20) |
| action-objective-index | The unique value, or set of characters, assigned to represent a specific ACTION and to distinguish it from all other ACTIONs. | NUMBER(20) |
| action-objective-item- marking-index | The unique value, or set of characters, assigned to represent a specific ACTION-OBJECTIVE-ITEM-MARKING for a specific ACTION-OBJECTIVE-ITEM and to distinguish it from all other ACTION-OBJECTIVE-ITEM-MARKINGs for that ACTIONOBJECTIVE-ITEM. | NUMBER(20) |
| action-objective-item- marking-laser-correlation- code-text | The character string assigned to represent the code to be used by both the target designation system and the weapon delivery system. | VARCHAR(4) |
| action-objective-item- marking-method-code | The specific value that represents the method of marking a position. | CHAR(6) |
| action-objective-item- marking-panel-shape- code | The specific value that represents the shape of the marking panel. | CHAR(6) |
| action-objective-item- marking-recognition- signal-colour-code | The specific value that represents the coloration of the marking signal. | CHAR(6) |
| action-objective-item- marking-start-datetime | The character string representing a point in time that designates the start of a specific ACTION-OBJECTIVE-ITEM-MARKING. | CHAR(18) |
| action-objective-item- marking-using- organisation-id | The unique value, or set of characters, assigned to represent a specific ACTION and to distinguish it from all other ACTIONs. | NUMBER(20) |
| creator-id | A value assigned to the row to identify the organisation which created that row. This is referenced by an application level business rule to an OBJ_ITEM entry with a cat_code = OR and to a corresponding ORG subtype entry. | NUMBER(20) |
| update-seqnr | An absolute sequence number, assigned to represent the validity (in terms of seniority) of a certain data item. | NUMBER(15) |

ActionObjectiveTask

The objective of the specific ACTION is the operation identified as the specific ACTION-TASK.

| Wrapper Attribute | Description | JC3IEDM Physical |
|-------------------|--|------------------|
| action-id | The unique value, or set of characters, assigned to represent a specific | NUMBER(20) |

| | ACTION and to distinguish it from all other ACTIONs. | |
|--|--|------------|
| action-objective-index | The unique value, or set of characters, assigned to represent a specific ACTION and to distinguish it from all other ACTIONs. | NUMBER(20) |
| action-objective-task- action-task-id | The unique value, or set of characters, assigned to represent a specific ACTION and to distinguish it from all other ACTIONs. | NUMBER(20) |
| creator-id | A value assigned to the row to identify the organisation which created that row. This is referenced by an application level business rule to an OPL ITEM attraction and the OPL ITEM attraction of the organization of the organiz | NUMBER(20) |
| | OBJ_ITEM entry with a cat_code = OR and to a corresponding ORG subtype entry. | |
| update-seqnr | An absolute sequence number, assigned to represent the validity (in terms of seniority) of a certain data item. | NUMBER(15) |

ActionObjectiveType

A class of battlespace object (FACILITY-TYPE, FEATURE-TYPE, MATERIEL-TYPE, ORGANISATION-TYPE or PERSON-TYPE) which is the focus of a specific ACTION.

| Wrapper Attribute | Description | JC3IEDM Physical Type |
|---|---|--------------------------|
| action-id | The unique value, or set of characters, assigned to represent a specific ACTION and to distinguish it from all other ACTIONs. | NUMBER(20) |
| action-objective-index | The unique value, or set of characters, assigned to represent a specific ACTION and to distinguish it from all other ACTIONs. | NUMBER(20) |
| action-objective-type- category-code | The specific value that represents the class of ACTION-OBJECTIVE-TYPE. It serves as a discriminator that partitions ACTION-OBJECTIVE-TYPE into subtypes. | CHAR(6) |
| action-objective-type- priority-text | The character string assigned to represent the rank of importance of a specific ACTION-OBJECTIVE-TYPE according to the planning authority. | VARCHAR(20) |
| action-objective-type- quantity | The numeric value that represents the aggregated units of a specific ACTION-OBJECTIVE-TYPE. No unit of measure is required. | NUMBER(12,3) |
| candidate-target-list-id | The unique value, or set of characters, assigned to represent a specific ACTION and to distinguish it from all other ACTIONs. | NUMBER(20) |
| candidate-target-detail- type-index | The unique value, or set of characters, assigned to represent a specific ACTION and to distinguish it from all other ACTIONs. | NUMBER(20) |
| object-type-id | The unique value, or set of characters, assigned to represent a specific ACTION and to distinguish it from all other ACTIONs. | NUMBER(20) |
| creator-id | A value assigned to the row to identify the organisation which created that row. This is referenced by an application level business rule to an OBJ_ITEM entry with a cat_code = OR and to a corresponding ORG subtype entry. | NUMBER(20) |
| update-segnr | An absolute sequence number, assigned to represent the validity (in | NUMBER(15) |

| terms of seniority) of a certain data item. | |
|---|--|

ActionObjectiveTypeImageryProduct

The intended characteristics of a specific ACTION-OBJECTIVE-TYPE-IMAGERY-PRODUCT that is an instance of MATERIEL-TYPE.

| Wrapper Attribute | Description | JC3IEDM Physical Type |
|---|---|--------------------------|
| action-id | The unique value, or set of characters, assigned to represent a specific ACTION and to distinguish it from all other ACTIONs. | NUMBER(20) |
| action-objective-index | The unique value, or set of characters, assigned to represent a specific ACTION and to distinguish it from all other ACTIONs. | NUMBER(20) |
| action-objective-type- imagery-product-image- scale-count | The integer value representing the scale of the imagery mapping required. | NUMBER(9) |
| action-objective-type- imagery-product-image- type-code | The specific value that represents the media of transmission and the quality of the photographic product required. | CHAR(6) |
| creator-id | A value assigned to the row to identify the organisation which created that row. This is referenced by an application level business rule to an OBJ_ITEM entry with a cat_code = OR and to a corresponding ORG subtype entry. | NUMBER(20) |
| update-seqnr | An absolute sequence number, assigned to represent the validity (in terms of seniority) of a certain data item. | NUMBER(15) |

ActionReconnaissanceEmployment

The parameters that guide the use of an ACTION-RESOURCE that is employed in a reconnaissance role.

| Wrapper Attribute | Description | JC3IEDM Physical Type |
|---|---|--------------------------|
| action-id | The unique value, or set of characters, assigned to represent a specific ACTION and to distinguish it from all other ACTIONs. | NUMBER(20) |
| action-resource-index | The unique value, or set of characters, assigned to represent a specific ACTION and to distinguish it from all other ACTIONs. | NUMBER(20) |
| action-resource- employment-index | The unique value, or set of characters, assigned to represent a specific ACTION and to distinguish it from all other ACTIONs. | NUMBER(20) |
| action-reconnaissance- employment-image- | The specific value that represents the mode of image coverage required. | CHAR(6) |

| coverage-mode-code | | |
|--|---|------------|
| action-reconnaissance- employment-image-view- qualifier-code | The specific value that represents the recorded media based on the type of imagery the interpreter is viewing. | CHAR(6) |
| action-reconnaissance- employment-type-of- coverage-code | The specific value that represents the type of coverage required. | CHAR(6) |
| creator-id | A value assigned to the row to identify the organisation which created that row. This is referenced by an application level business rule to an OBJ_ITEM entry with a cat_code = OR and to a corresponding ORG subtype entry. | NUMBER(20) |
| update-seqnr | An absolute sequence number, assigned to represent the validity (in terms of seniority) of a certain data item. | NUMBER(15) |

ActionReferenceAssociation

A relationship between a specific ACTION and a specific REFERENCE.

| Wrapper Attribute | Description | JC3IEDM Physical Type |
|--|---|--------------------------|
| action-id | The unique value, or set of characters, assigned to represent a specific ACTION and to distinguish it from all other ACTIONs. | NUMBER(20) |
| reference-id | The unique value, or set of characters, assigned to represent a specific ACTION and to distinguish it from all other ACTIONs. | NUMBER(20) |
| action-reference- association-category- code | The specific value that represents the class of a specific ACTION-REFERENCE-ASSOCIATION. | CHAR(6) |
| action-reference- association-part-text | The character string assigned to represent a specific part of the artefact that applies in a specific ACTION-REFERENCEASSOCIATION. | VARCHAR(50) |
| creator-id | A value assigned to the row to identify the organisation which created that row. This is referenced by an application level business rule to an OBJ_ITEM entry with a cat_code = OR and to a corresponding ORG subtype entry. | NUMBER(20) |
| update-seqnr | An absolute sequence number, assigned to represent the validity (in terms of seniority) of a certain data item. | NUMBER(15) |

ActionRequiredCapability

The specific military quality, specified as a CAPABILITY, required to meet an agreed operational need, specified as an ACTION.

| Wrapper Attribute | Description | JC3IEDM Physical Type |
|---|---|--------------------------|
| action-id | The unique value, or set of characters, assigned to represent a specific ACTION and to distinguish it from all other ACTIONs. | NUMBER(20) |
| capability-id | The unique value, or set of characters, assigned to represent a specific ACTION and to distinguish it from all other ACTIONs. | NUMBER(20) |
| action-required- capability-quantity | The numeric value that represents the aggregated units of a specific CAPABILITY that is needed for a specific ACTION. The unit of measure is defined in the CAPABILITY specification. | NUMBER(1 2,3) |
| creator-id | A value assigned to the row to identify the organisation which created that row. This is referenced by an application level business rule to an OBJ_ITEM entry with a cat_code = OR and to a corresponding ORG subtype entry. | NUMBER(20) |
| update-seqnr | An absolute sequence number, assigned to represent the validity (in terms of seniority) of a certain data item. | NUMBER(15) |

ActionResource

An OBJECT-ITEM or an OBJECT-TYPE that is required, requested, allocated or otherwise used or planned to be used in conducting a specific ACTION.

| Wrapper Attribute | Description | JC3IEDM Physical Type |
|---|---|--------------------------|
| action-id | The unique value, or set of characters, assigned to represent a specific ACTION and to distinguish it from all other ACTIONs. | NUMBER(20) |
| action-resource-index | The unique value, or set of characters, assigned to represent a specific ACTION-RESOURCE for a specific ACTION and to distinguish it from all other ACTION-RESOURCEs for that ACTION. | NUMBER(20) |
| action-resource- category-code | The specific value that represents the class of ACTION- RESOURCE with respect to item or type. It serves as a discriminator that partitions ACTION-RESOURCE into subtypes. | CHAR(6) |
| action-resource- criticality-indicator- code | The specific value that denotes a judgement whether a specific resource (OBJECT-ITEM or OBJECT-TYPE) associated with a specific ACTION is essential for the effective completion of that ACTION. | CHAR(6) |
| action-resource- qualifier-code | The specific value that represents the type of restriction or other qualification applicable to a specific ACTION-RESOURCE for a specific ACTION. | CHAR(6) |
| action-resource- authorising- organisation-id | The unique value, or set of characters, assigned to represent a specific ACTION and to distinguish it from all other ACTIONs. | NUMBER(20) |
| creator-id | A value assigned to the row to identify the organisation which created that row. This is referenced by an application level business rule to an OBJ_ITEM entry with a cat_code = OR and to a corresponding ORG subtype entry. | NUMBER(20) |
| update-seqnr | An absolute sequence number, assigned to represent the validity (in terms of seniority) of a certain data item. | NUMBER(15) |

ActionResourceEmployment

The procedure for using a specific ACTION-RESOURCE with or without dependence upon a specific ACTION- OBJECTIVE.

| Wrapper Attribute | Description | JC3IEDM Physical Type |
|---|---|--------------------------|
| action-resource-index | The unique value, or set of characters, assigned to represent a specific ACTION and to distinguish it from all other ACTIONs. | NUMBER(20) |
| action-resource- employment-index | The unique value, or set of characters, assigned to represent a specific ACTION-RESOURCE-EMPLOYMENT for a specific ACTION-RESOURCE and to distinguish it from all other ACTION-RESOURCE-EMPLOYMENTs for that ACTION-RESOURCE. | NUMBER(20) |
| action-resource- employment-category-code | The specific value that represents the class of ACTION-RESOURCE-EMPLOYMENT. It serves as a discriminator that partitions ACTION-RESOURCE-EMPLOYMENT into subtypes. | CHAR(6) |
| action-resource- employment-azimuth-fire- angle | The rotational measurement clockwise from the line of true North specifying the direction of fire for the ACTION- RESOURCE. | NUMBER(7,4) |
| action-resource- employment-method-of- control-code | The specific value that represents the standard procedure to be used in controlling the employment of a specific ACTIONRESOURCE in support of a specific ACTION. | CHAR(6) |
| action-resource- employment-trajectory-fire- code | The specific value that represents the type of trajectory to be used in firing of a specific ACTION-RESOURCE in support of a specific ACTION. | CHAR(6) |
| action-objective-index | The unique value, or set of characters, assigned to represent a specific ACTION and to distinguish it from all other ACTIONs. | NUMBER(20) |
| creator-id | A value assigned to the row to identify the organisation which created that row. This is referenced by an application level business rule to an OBJ_ITEM entry with a cat_code = OR and to a corresponding ORG subtype entry. | NUMBER(20) |
| update-seqnr | An absolute sequence number, assigned to represent the validity (in terms of seniority) of a certain data item. | NUMBER(15) |
| action-id | The unique value, or set of characters, assigned to represent a specific ACTION and to distinguish it from all other ACTIONs. | NUMBER(20) |

ActionResourceItem

An OBJECT-ITEM (FACILITY, FEATURE, MATERIEL, ORGANISATION, or PERSON) to be used, excluded from use, being used, or having been used, in conducting a specific ACTION.

| Wrapper Attribute | Description | JC3IEDM Physical Type |
|-----------------------|---|--------------------------|
| action-id | The unique value, or set of characters, assigned to represent a specific ACTION and to distinguish it from all other ACTIONs. | NUMBER(20) |
| action-resource-index | The unique value, or set of characters, assigned to represent a specific ACTION and to distinguish it from all other ACTIONs. | NUMBER(20) |
| object-item-id | The unique value, or set of characters, assigned to represent a specific ACTION and to distinguish it from all other ACTIONs. | NUMBER(20) |
| creator-id | A value assigned to the row to identify the organisation which created that row. This is referenced by an application level business rule to an OBJ_ITEM entry with a cat_code = OR and to a corresponding ORG subtype entry. | NUMBER(20) |
| update-seqnr | An absolute sequence number, assigned to represent the validity (in terms of seniority) of a certain data item. | NUMBER(15) |

ActionResourceType

An OBJECT-TYPE (FACILITY-TYPE, FEATURE-TYPE, MATERIEL-TYPE, ORGANISATION-TYPE, or PERSON-TYPE) to be used, excluded from use, being used, or having been used, in conducting a specific ACTION.

| Wrapper Attribute | Description | JC3IEDM Physical Type |
|--|--|--------------------------|
| action-id | The unique value, or set of characters, assigned to represent a specific ACTION and to distinguish it from all other ACTIONs. | NUMBER(20) |
| action-resource-index | The unique value, or set of characters, assigned to represent a specific ACTION and to distinguish it from all other ACTIONs. | NUMBER(20) |
| action-resource-type- quantity | The numeric value that represents the aggregated units of a specific ACTION-RESOURCE-TYPE. No unit of measure is required. | NUMBER(9) |
| action-resource-type- apportionment-ratio | The numeric quotient value that represents a proportion of a specific ACTION-RESOURCE-TYPE devoted to an ACTION. The value must be in the range from 0 to 1. | NUMBER(6,5) |
| object-type-id | The unique value, or set of characters, assigned to represent a specific ACTION and to distinguish it from all other ACTIONs. | NUMBER(20) |
| creator-id | A value assigned to the row to identify the organisation which created that row. This is referenced by an application level business rule to an OBJ ITEM entry with a cat code = OR and to a corresponding ORG | NUMBER(20) |

| | subtype entry. | |
|--------------|---|------------|
| update-seqnr | An absolute sequence number, assigned to represent the validity (in terms of seniority) of a certain data item. | NUMBER(15) |

ActionTask

An ACTION that is being or has been planned and for which the planning details are known.

| Wrapper Attribute | Description | JC3IEDM Physical Type |
|---|---|--------------------------|
| action-task-id | The unique value, or set of characters, assigned to represent a specific ACTION and to distinguish it from all other ACTIONs. | NUMBER(20) |
| action-task-category- code | The specific value that represents the class of ACTION-TASK. It serves as a discriminator that partitions ACTION-TASK into subtypes. | CHAR(6) |
| action-task-activity- code | The specific value that represents the type of activity prescribed by the ACTION-TASK. | CHAR(6) |
| action-task-minimum- duration | The numeric value that represents a quantity of time in milliseconds for the minimum permissible period of effectiveness of a specific ACTION-TASK. | CHAR(19) |
| action-task-estimated- duration | The numeric value that represents a quantity of time in milliseconds for the estimated period of effectiveness of a specific ACTION- TASK. | CHAR(19) |
| action-task-maximum- duration | The numeric value that represents a quantity of time in milliseconds for the maximum permissible period of effectiveness of a specific ACTION-TASK. | CHAR(19) |
| action-task-planned- start-datetime | The character string representing a point in time that designates the occurrence of the planned beginning of the specific ACTION-TASK. | CHAR(18) |
| action-task-start- qualifier-code | The specific value that denotes the role of starting date and time with respect to the period of effectiveness of a specific ACTION-TASK. | CHAR(6) |
| action-task-planned- end-datetime | The character string representing a point in time that designates the occurrence of the planned conclusion of the specific ACTION-TASK. | CHAR(18) |
| action-task-end- qualifier-code | The specific value that denotes the role of ending date and time with respect to the period of effectiveness of a specific ACTION-TASK. | CHAR(6) |
| action-task-priority- code | The specific value that represents the rank of importance of a specific ACTION-TASK in view of the planning organisation. | CHAR(6) |
| action-task-entailed- safety-degree-code | The specific value that represents the degree of safety (or risk) entailed with an ordered operation. | CHAR(6) |
| action-task-overt- covert-code | The specific value that represents the property of an ACTION-TASK to be overt or covert. | CHAR(6) |
| action-task-detail-text | The character string assigned to represent the description of an ACTION- | VARCHAR(255) |

| | TASK's detail. | |
|---|---|------------|
| action-task-timing-day- code | The specific value that represents the notional start of the ACTION in terms of a day with defined operational meaning. | CHAR(6) |
| action-task-timing-hour- code | The specific value that represents the notional start of the ACTION in terms of an hour with defined operational meaning. | CHAR(6) |
| action-task- meteorological-impact- code | The specific value that represents a subjective indication of the effect of weather conditions on a specific operation. | CHAR(6) |
| action-task-operational- level-code | The specific value that represents the operational level of the specific ACTION-TASK. | CHAR(6) |
| candidate-target-list-id | The unique value, or set of characters, assigned to represent a specific ACTION and to distinguish it from all other ACTIONs. | NUMBER(20) |
| organisation-structure- root-organisation-id | The unique value, or set of characters, assigned to represent a specific ACTION and to distinguish it from all other ACTIONs. | NUMBER(20) |
| organisation-structure- index | The unique value, or set of characters, assigned to represent a specific ACTION and to distinguish it from all other ACTIONs. | NUMBER(20) |
| creator-id | A value assigned to the row to identify the organisation which created that row. This is referenced by an application level business rule to an OBJ_ITEM entry with a cat_code = OR and to a corresponding ORG subtype entry. | NUMBER(20) |
| update-seqnr | An absolute sequence number, assigned to represent the validity (in terms of seniority) of a certain data item. | NUMBER(15) |

ActionTaskRuleOfEngagement

The imposition of a specific RULE-OF-ENGAGEMENT on a specific ACTION-TASK.

| Wrapper Attribute | Description | JC3IEDM Physical Type |
|-----------------------|---|--------------------------|
| action-task-id | The unique value, or set of characters, assigned to represent a specific ACTION and to distinguish it from all other ACTIONs. | NUMBER(20) |
| rule-of-engagement-id | The unique value, or set of characters, assigned to represent a specific ACTION and to distinguish it from all other ACTIONs. | NUMBER(20) |
| creator-id | A value assigned to the row to identify the organisation which created that row. This is referenced by an application level business rule to an OBJ_ITEM entry with a cat code = OR and to a corresponding ORG subtype entry. | NUMBER(20) |
| update-seqnr | An absolute sequence number, assigned to represent the validity (in terms of seniority) of a certain data item. | NUMBER(15) |

ActionTaskStatus

The perceived appraisal of the planning and execution progress of a particular ACTION-TASK as determined by the reporting organisation.

| Wrapper Attribute | Description | JC3IEDM Physical Type |
|--|---|--------------------------|
| action-task-id | The unique value, or set of characters, assigned to represent a specific ACTION and to distinguish it from all other ACTIONs. | NUMBER(20) |
| action-task-status- index | The unique value, or set of characters, assigned to represent a specific ACTION-TASK-STATUS for a specific ACTION-TASK and to distinguish it from all other ACTION-TASK-STATUSs for that ACTION-TASK. | NUMBER(20) |
| action-task-status- category-code | The specific value that represents the perceived class of a specific ACTION-TASK at a given time. | CHAR(6) |
| action-task-status- completion-ratio | The numeric quotient value that represents the portion of a whole ACTION-TASK that is estimated to have occurred or been accomplished. The value must be in the range from 0 to 1. | NUMBER(6,5) |
| action-task-status- planning-indicator- code | The specific value that denotes at the reporting time whether an ACTION-TASK is completed in the planning process. | CHAR(6) |
| action-task-status- progress-code | The specific value that represents the perceived appraisal of the progress of a specific ACTION-TASK. | CHAR(6) |
| action-task-status- amend-timing-code | The specific value that denotes request or requirement to modify the timing associated with a specific ACTION-TASK. | CHAR(6) |
| action-task-status- approval-indicator- code | The specific value that denotes at the reporting time whether an ACTION-TASK is approved for execution. | CHAR(6) |
| action-task-status- feint-indicator-code | The specific value that indicates whether the ACTION-TASK is a feint. | CHAR(6) |
| reporting-data-id | The unique value, or set of characters, assigned to represent a specific ACTION and to distinguish it from all other ACTIONs. | NUMBER(20) |
| creator-id | A value assigned to the row to identify the organisation which created that row. This is referenced by an application level business rule to an OBJ_ITEM entry with a cat_code = OR and to a corresponding ORG subtype entry. | NUMBER(20) |
| update-seqnr | An absolute sequence number, assigned to represent the validity (in terms of seniority) of a certain data item. | NUMBER(15) |

ActionTemporalAssociation

The relationship of an ACTION as a subject to another ACTION as an object in order to specify time dependence.

| Wrapper Attribute | Description | JC3IEDM Physical |
|-------------------|-------------|------------------|
| | | Type |

| action-temporal- association-subject- action-id | The unique value, or set of characters, assigned to represent a specific ACTION and to distinguish it from all other ACTIONs. | NUMBER(20) |
|--|--|------------|
| action-temporal- association-object- action-id | The unique value, or set of characters, assigned to represent a specific ACTION and to distinguish it from all other ACTIONs. | NUMBER(20) |
| action-temporal- association-index | The unique value, or set of characters, assigned to represent a specific ACTION-TEMPORAL-ASSOCIATION for a specific subject ACTION and a specific object ACTION and to distinguish it from all other ACTION-TEMPORAL-ASSOCIATIONs for those ACTIONs. | NUMBER(20) |
| action-temporal- association-category- code | The specific value that represents the class of chronological relationship of a subject ACTION to an object ACTION for a specific ACTION-TEMPORAL-ASSOCIATION. | CHAR(6) |
| action-temporal- association-reference- duration | The numeric value that represents a quantity of time in milliseconds that elapses after the start or end of a specific object ACTION that a subject ACTION is referenced to for its execution. | CHAR(19) |
| creator-id | A value assigned to the row to identify the organisation which created that row. This is referenced by an application level business rule to an OBJ_ITEM entry with a cat code = OR and to a corresponding ORG subtype entry. | NUMBER(20) |
| update-seqnr | An absolute sequence number, assigned to represent the validity (in terms of seniority) of a certain data item. | NUMBER(15) |

Address

Precise information on the basis of which a physical or electronic destination may be accessed.

| Wrapper Attribute | Description | JC3IEDM Physical Type |
|-----------------------------|---|--------------------------|
| address-id | The unique value, or set of characters, assigned to represent a specific ADDRESS and to distinguish it from all other ADDRESSs. | NUMBER(20) |
| address-category-code | The specific value that represents the class of ADDRESS. It serves as a discriminator that partitions ADDRESS into subtypes. | CHAR(6) |
| address-place-name- text | The character string assigned to represent the name of the place related to the subject address. | VARCHAR(100) |
| creator-id | A value assigned to the row to identify the organisation which created that row. This is referenced by an application level business rule to an OBJ_ITEM entry with a cat code = OR and to a corresponding ORG subtype entry. | NUMBER(20) |
| update-seqnr | An absolute sequence number, assigned to represent the validity (in terms of seniority) of a certain data item. | NUMBER(15) |

Affiliation

A specification of a country, nationality, ethnic group, functional group, exercise group, or religion to which membership or allegiance may be ascribed.

| Wrapper Attribute | Description | JC3IEDM Physical Type |
|---------------------------|---|--------------------------|
| affiliation-id | The unique value, or set of characters, assigned to represent a specific AFFILIATION and to distinguish it from all other AFFILIATIONs. | NUMBER(20) |
| affiliation-category-code | The specific value that represents the class of AFFILIATION. It serves as a discriminator that partitions AFFILIATION into subtypes. | CHAR(6) |
| creator-id | A value assigned to the row to identify the organisation which created that row. This is referenced by an application level business rule to an OBJ_ITEM entry with a cat code = OR and to a corresponding ORG subtype entry. | NUMBER(20) |
| update-seqnr | An absolute sequence number, assigned to represent the validity (in terms of seniority) of a certain data item. | NUMBER(15) |

AffiliationEthnicGroup

A specification of an ethnic group to which membership or allegiance may be ascribed.

| Wrapper Attribute | Description | JC3IEDM Physical Type |
|---------------------------|---|--------------------------|
| affiliation-id | The unique value, or set of characters, assigned to represent a specific AFFILIATION and to distinguish it from all other AFFILIATIONs. | NUMBER(20) |
| affiliation-ethnic-group- | The specific value that represents an ethnic group in a specific AFFILIATION-ETHNIC-GROUP. | CHAR(6) |
| creator-id | A value assigned to the row to identify the organisation which created that row. This is referenced by an application level business rule to an OBJ_ITEM entry with a cat code = OR and to a corresponding ORG subtype entry. | NUMBER(20) |
| update-seqnr | An absolute sequence number, assigned to represent the validity (in terms of seniority) of a certain data item. | NUMBER(15) |

AffiliationFunctionalGroup

A specification of a functional group characterised by its primary purpose to which membership or allegiance may be ascribed.

| Wrapper Attribute | Description | JC3IEDM Physical Type |
|-------------------|---|--------------------------|
| affiliation-id | The unique value, or set of characters, assigned to represent a specific AFFILIATION and to distinguish it from all other AFFILIATIONs. | NUMBER(20) |

| affiliation-functional- group-code | The specific value that represents the category of functional group. | CHAR(6) |
|--|---|-------------|
| affiliation-functional- group-name-text | The character string assigned to represent a specific AFFILIATION-FUNCTIONAL-GROUP. | VARCHAR(50) |
| creator-id | A value assigned to the row to identify the organisation which created that row. This is referenced by an application level business rule to an OBJ_ITEM entry with a cat code = OR and to a corresponding ORG subtype entry. | NUMBER(20) |
| update-seqnr | An absolute sequence number, assigned to represent the validity (in terms of seniority) of a certain data item. | NUMBER(15) |

AffiliationGeopolitical

A specification of a country or political entity to which membership or allegiance may be ascribed.

| Wrapper Attribute | Description | JC3IEDM Physical Type |
|-----------------------------------|---|--------------------------|
| affiliation-id | The unique value, or set of characters, assigned to represent a specific AFFILIATION and to distinguish it from all other AFFILIATIONs. | NUMBER(20) |
| affiliation-geopolitical- code | The specific value that represents the identification of the independent first-level geographic-political area and its | CHAR(6) |
| | dependencies, areas of quasi-independence, and areas with special unrecognised sovereignty, including outlying and disputed areas. | |
| creator-id | A value assigned to the row to identify the organisation which created that row. This is referenced by an application level business rule to an OBJ_ITEM entry with a cat code = OR and to a corresponding ORG subtype entry. | NUMBER(20) |
| update-seqnr | An absolute sequence number, assigned to represent the validity (in terms of seniority) of a certain data item. | NUMBER(15) |

AffiliationReligion

A specification of a religion to which membership or allegiance may be ascribed.

| Wrapper Attribute | Description | JC3IEDM Physical Type |
|---------------------------|---|--------------------------|
| affiliation-id | The unique value, or set of characters, assigned to represent a specific AFFILIATION and to distinguish it from all other AFFILIATIONs. | NUMBER(20) |
| affiliation-religion-code | The specific value that represents a religion in a specific AFFILIATION-RELIGION. | CHAR(6) |
| creator-id | A value assigned to the row to identify the organisation which created that row. This is referenced by an application level business rule to an OBJ_ITEM entry with a cat_code = OR and to a corresponding ORG subtype entry. | NUMBER(20) |
| update-seqnr | An absolute sequence number, assigned to represent the validity (in terms of seniority) of a certain data item. | NUMBER(15) |

AirRouteSegment

A portion of a route to be flown usually without an intermediate stop, as defined by two consecutive significant points.

| Wrapper Attribute | Description | JC3IEDM Physical Type |
|--|---|--------------------------|
| air-route-segment-id | The unique value, or set of characters, assigned to represent a specific OBJECT-ITEM and to distinguish it from all other OBJECTITEMs. | NUMBER(20) |
| air-route-segment- required-navigation- performance-code | The specific value that represents the required navigation performance when flying routes for which external route navigation aids are not provided. | CHAR(6) |
| air-route-segment-civil- military-code | The specific value that represents the civil/military status of the AIR-ROUTE-SEGMENT. | CHAR(6) |
| air-route-segment- international-route-code | The specific value that represents the domestic/international status of the AIR-ROUTE-SEGMENT. | CHAR(6) |
| air-route-segment- maintained-speed-rate | The numeric value that denotes the speed of movement to be maintained between route points. The unit of measure is kilometres per hour. The specified value must be greater than or equal to 0 (zero). | NUMBER(8,4) |
| air-route-segment- description-text | The character string assigned to represent the description of specific AIR-ROUTE-SEGMENT. | VARCHAR(255) |
| creator-id | A value assigned to the row to identify the organisation which created that row. This is referenced by an application level business rule to an OBJ_ITEM entry with a cat_code = OR and to a corresponding ORG subtype entry. | NUMBER(20) |

| update-seqnr | An absolute sequence number, assigned to represent the validity (in terms | NUMBER(15) |
|--------------|---|------------|
| | of seniority) of a certain data item. | |

Ai rcraftType

An EQUIPMENT-TYPE that is designed to fly.

| Wrapper Attribute | Description | JC3IEDM Physical Type |
|--|--|--------------------------|
| aircraft-type-id | The unique value, or set of characters, assigned to represent a specific OBJECT-TYPE and to distinguish it from all other OBJECTTYPEs. | NUMBER(20) |
| aircraft-type-category- code | The specific value that represents the class of AIRCRAFT-TYPE. | CHAR(6) |
| aircraft-type-airframe- design-code | The specific value that represents the design of the airframe of an AIRCRAFT-TYPE. | CHAR(6) |
| aircraft-type-model- code | The specific value that represents the specific design of an AIRCRAFT-TYPE. | CHAR(6) |
| aircraft-type-manning- code | The specific value that represents whether an aircraft is designed to be manned or unmanned. | CHAR(6) |
| aircraft-type-military- civilian-code | The specific value that represents whether an aircraft is primarily intended for military or civilian use. | CHAR(6) |
| aircraft-type-main- purpose-code | The specific value that represents the main purpose of an AIRCRAFT-TYPE. | CHAR(6) |
| aircraft-type-design- role-code | The specific value that represents the designed role of an AIRCRAFT-TYPE. | CHAR(6) |
| aircraft-type-design- range-code | The specific value that represents the designed range of an AIRCRAFT-TYPE. | CHAR(6) |
| aircraft-type-weather- qualifier-code | The specific value that represents the weather conditions in which an AIRCRAFT-TYPE can perform its mission. | CHAR(6) |
| aircraft-type-training- category-code | The specific value that denotes whether an aircraft can be used for training purposes. | CHAR(6) |
| aircraft-type-load- category-code | The specific value that represents a loading capability of an AIRCRAFT-TYPE. | CHAR(6) |
| aircraft-type-takeoff- and-landing-code | The specific value that represents the takeoff and landing designation of an AIRCRAFT-TYPE. | CHAR(6) |
| aircraft-type-wing- span-dimension | The one-dimensional linear distance representing the spread of the wings of a specific AIRCRAFT-TYPE measured from end to end. | NUMBER(12,3) |
| creator-id | A value assigned to the row to identify the organisation which created that row. This is referenced by an application level business rule to an OBJ ITEM entry with a cat code = OR and to a corresponding ORG | NUMBER(20) |

| | subtype entry. | |
|--------------|---|------------|
| update-seqnr | An absolute sequence number, assigned to represent the validity (in terms of seniority) of a certain data item. | NUMBER(15) |

Airfield

A FACILITY that is an area prepared for the accommodation (including any buildings, installations, or equipment) of landing and take off of aircraft.

| Wrapper Attribute | Description | JC3IEDM Physical Type |
|--|---|--------------------------|
| airfield-id | The unique value, or set of characters, assigned to represent a specific OBJECT-ITEM and to distinguish it from all other OBJECTITEMs. | NUMBER(20) |
| airfield-air-traffic- control-presence- indicator-code | The specific value that indicates whether a specific AIRFIELD provides air traffic control. | CHAR(6) |
| airfield-hangar-area- quantity | The numeric value that represents the total hangar area in a specific AIRFIELD. The unit of measure is square metre. | NUMBER(6) |
| airfield-instrument- landing-system- presence-indicator- code | The specific value that indicates whether a specific AIRFIELD has an instrument landing system. | CHAR(6) |
| airfield-international- civil-aviation- organisation-text | The character string assigned to represent the description the international civil aviation organization (ICAO) identifier commonly used throughout the world for reference to a known aviation facility. | VARCHAR(100) |
| airfield-visual- navigational-aid- indicator-code | The specific value indicating whether or not the airport has a visual navigational aid displaying flashes of white or colored light to indicate the location of an airport. | CHAR(6) |
| creator-id | A value assigned to the row to identify the organisation which created that row. This is referenced by an application level business rule to an OBJ_ITEM entry with a cat_code = OR and to a corresponding ORG subtype entry. | NUMBER(20) |
| update-seqnr | An absolute sequence number, assigned to represent the validity (in terms of seniority) of a certain data item. | NUMBER(15) |

AirfieldStatus

A FACILITY-STATUS that is a record of conditions of a specific AIRFIELD.

| Wrapper Attribute | Description | JC3IEDM Physical Type |
|---|---|--------------------------|
| airfield-status-id | The unique value, or set of characters, assigned to represent a specific OBJECT-ITEM and to distinguish it from all other OBJECTITEMs. | NUMBER(20) |
| object-item-status- index | The unique value, or set of characters, assigned to represent a specific OBJECT-ITEM and to distinguish it from all other OBJECTITEMs. | NUMBER(20) |
| airfield-status-day- operations-code | The specific value that indicates the status of a specific AIRFIELD to only operate during daylight. | CHAR(6) |
| airfield-status-flight- support-category-code | The specific value that indicates the capability of a specific AIRFIELD to function under defined flight rules. | CHAR(6) |
| airfield-status- evaluation-indicator- code | The specific value that indicates that an AIRFIELD has been checked and its characteristics have been verified. | CHAR(6) |
| airfield-status- maximum-nbac- throughput-count | The integer value representing the maximum count of narrow body civilian aircrafts (NBAC) that specific AIRFIELD can process per day. | NUMBER(4) |
| airfield-status- maximum-nbac-park- count | The integer value representing the maximum count of narrow body civilian aircrafts (NBAC) that can be parked at a specific AIRFIELD at one time. | NUMBER(4) |
| airfield-status- maximum-wbac- throughput-count | The integer value representing the maximum count of wide body civilian aircrafts (WBAC) that specific AIRFIELD can process per day. | NUMBER(4) |
| airfield-status- maximum-wbac-park- count | The integer value representing the maximum count of wide body civilian aircrafts (WBAC) that can be parked at a specific AIRFIELD at one time. | NUMBER(4) |
| creator-id | A value assigned to the row to identify the organisation which created that row. This is referenced by an application level business rule to an OBJ_ITEM entry with a cat_code = OR and to a corresponding ORG subtype entry. | NUMBER(20) |
| update-seqnr | An absolute sequence number, assigned to represent the validity (in terms of seniority) of a certain data item. | NUMBER(15) |

AirfieldType

A FACILITY-TYPE that is a class of an area prepared for the accommodation (including any buildings, installations, or equipment) of landing and take off of aircraft.

| Wrapper Attribute | Description | JC3IEDM Physical Type |
|-------------------------------------|---|--------------------------|
| airfield-type-id | The unique value, or set of characters, assigned to represent a specific OBJECT-TYPE and to distinguish it from all other OBJECTTYPEs. | NUMBER(20) |
| airfield-type-use- category-code | The specific value indicating an airport's main use. | CHAR(6) |
| creator-id | A value assigned to the row to identify the organisation which created that row. This is referenced by an application level business rule to an OBJ_ITEM entry with a cat_code = OR and to a corresponding ORG subtype entry. | NUMBER(20) |
| update-seqnr | An absolute sequence number, assigned to represent the validity (in terms of seniority) of a certain data item. | NUMBER(15) |

AirspaceControlMeans

A CONTROL-FEATURE that reserves airspace for specific airspace users, restricts the action of airspace users, controls the actions of specific airspace users, and/or requires airspace users to accomplish specific actions.

| Wrapper Attribute | Description | JC3IEDM Physical Type |
|---|--|--------------------------|
| airspace-control-means-id | The unique value, or set of characters, assigned to represent a specific OBJECT-ITEM and to distinguish it from all other OBJECT-ITEMs. | NUMBER(20) |
| airspace-control-means- transit-instruction-text | The character string assigned to represent the specific transit instructions for a specific airspace. | VARCHAR(100) |
| creator-id | A value assigned to the row to identify the organisation which created that row. This is referenced by an application level business rule to an OBJ_ITEM entry with a cat_code = OR and to a corresponding ORG | NUMBER(20) |
| | subtype entry. | |
| update-seqnr | An absolute sequence number, assigned to represent the validity (in terms of seniority) of a certain data item. | NUMBER(15) |

AmmunitionType

A CONSUMABLE-MATERIEL-TYPE that is a complete device charged with explosives, propellants, pyrotechnics, initiating composition, or nuclear, biological, or chemical material for use in military operations.

| Wrapper Attribute | Description | JC3IEDM Physical Type |
|---|---|--------------------------|
| ammunition-type-id | The unique value, or set of characters, assigned to represent a specific OBJECT-TYPE and to distinguish it from all other OBJECT-TYPEs. | NUMBER(20) |
| ammunition-type- category-code | The specific value that represents the class of AMMUNITION- TYPE. | CHAR(6) |
| ammunition-type-calibre- text | The character string assigned to represent a specific calibre of an AMMUNITION-TYPE. | VARCHAR(15) |
| ammunition-type-mine- maritime-firing-code | The specific value that represents the firing mechanism for a maritime mine. | CHAR(6) |
| ammunition-type- exercise-mine-flare- colour-code | The specific value that represents the colour of the flare released by the exercise mine. | CHAR(6) |
| creator-id | A value assigned to the row to identify the organisation which created that row. This is referenced by an application level business rule to an OBJ_ITEM entry with a cat_code = OR and to a corresponding ORG subtype entry. | NUMBER(20) |
| update-seqnr | An absolute sequence number, assigned to represent the validity (in terms of seniority) of a certain data item. | NUMBER(15) |

Anchorage

A FACILITY that is a place where vessels anchor.

| Wrapper Attribute | Description | JC3IEDM Physical Type |
|--|--|--------------------------|
| anchorage-id | The unique value, or set of characters, assigned to represent a specific OBJECT-ITEM and to distinguish it from all other OBJECT-ITEMs. | NUMBER(20) |
| anchorage-bottom-type- code | The specific value that represents the description of the ground under the water of a lake, river, ocean, or other body of water at a specific ANCHORAGE. | CHAR(6) |
| anchorage-day-limit-net- explosive-quantity | The numeric value that represents the maximum net explosive quantity that can be handled at the ANCHORAGE during the day. The unit of measure is kilogram. | NUMBER(6) |
| anchorage-draught-high- tide-dimension | The one-dimensional linear distance representing the maximum draught of vessel at high tide that the specific ANCHORAGE can accommodate. | NUMBER(12,3) |

| anchorage-draught-low- tide-dimension | The one-dimensional linear distance representing the maximum draught of vessel at low tide that the specific ANCHORAGE can accommodate. | NUMBER(12,3) |
|--|---|--------------|
| anchorage-moorings- type-code | The specific value that represents the class of mooring available at the specific ANCHORAGE. | CHAR(6) |
| anchorage-night-limit-net- explosive-quantity | The numeric value that represents the maximum net explosive quantity that can be handled at the ANCHORAGE during the night. The unit of measure is kilogram. | NUMBER(6) |
| anchorage-prevailing- wind-direction-code | The specific value that represents the direction of the wind that most frequently occurs for the specific ANCHORAGE. | CHAR(6) |
| anchorage-vessel- tonnage-quantity | The numeric value that represents the maximum tonnage of a vessel that can be accommodated at a specific ANCHORAGE. The unit of measure is metric ton. | NUMBER(9) |
| creator-id | A value assigned to the row to identify the organisation which created that row. This is referenced by an application level business rule to an OBJ_ITEM entry with a cat_code = OR and to a corresponding ORG subtype entry. | NUMBER(20) |
| update-seqnr | An absolute sequence number, assigned to represent the validity (in terms of seniority) of a certain data item. | NUMBER(15) |

ApproachDirection

A CONTROL-FEATURE that specifies approach directional details for takeoff and landing.

| Wrapper Attribute | Description | JC3IEDM Physical Type |
|--------------------------------------|--|--------------------------|
| approach-direction-id | The unique value, or set of characters, assigned to represent a specific OBJECT-ITEM and to distinguish it from all other OBJECT-ITEMs. | NUMBER(20) |
| approach-direction- category-code | The specific value that differentiates between left, right and centre parallel runways, Short Takeoff and Landing (STOL) or true as applicable. | CHAR(6) |
| approach-direction-angle- text | The character string assigned to represent a runway in terms of a whole number nearest one-tenth of the magnetic azimuth of the centreline of the runway, measured clockwise from magnetic north (where six degrees is used as the break off point for the next highest number). | VARCHAR(3) |
| creator-id | A value assigned to the row to identify the organisation which created that row. This is referenced by an application level business rule to an OBJ_ITEM entry with a cat_code = OR and to a corresponding ORG subtype entry. | NUMBER(20) |
| update-seqnr | An absolute sequence number, assigned to represent the validity (in terms of seniority) of a certain data item. | NUMBER(15) |

Apron

A FACILITY that is an area intended for parking, loading, unloading and/or servicing.

| Wrapper Attribute | Description | JC3IEDM Physical Type |
|--|---|--------------------------|
| apron-id | The unique value, or set of characters, assigned to represent a specific OBJECT-ITEM and to distinguish it from all other OBJECT-ITEMs. | NUMBER(20) |
| apron-weight-bearing- capacity-quantity | The numeric value that denotes the maximum gravitational force exerted on the surface of a specific APRON. The unit of measure is kilograms per square centimetre. | NUMBER(8,4) |
| creator-id | A value assigned to the row to identify the organisation which created that row. This is referenced by an application level business rule to an OBJ_ITEM entry with a cat_code = OR and to a corresponding ORG subtype entry. | NUMBER(20) |
| update-seqnr | An absolute sequence number, assigned to represent the validity (in terms of seniority) of a certain data item. | NUMBER(15) |

Atmosphere

A METEOROLOGIC-FEATURE that specifies humidity, pressure, and temperature characteristics of Earth's atmosphere.

| Wrapper Attribute | Description | JC3IEDM Physical Type |
|--|---|--------------------------|
| atmosphere-id | The unique value, or set of characters, assigned to represent a specific OBJECT-ITEM and to distinguish it from all other OBJECT-ITEMs. | NUMBER(20) |
| atmosphere-humidity- ratio | The numeric quotient value that represents the proportion of water present in the air to the maximum amount of water (saturation point) possible at a given temperature and pressure. The value must be in the range from 0 to 1. | NUMBER(6,5) |
| atmosphere-inversion- layer-code | The specific value that represents the height of the inversion layer in the atmosphere. The stability class describes the degree of mixing of released material in the atmosphere. | CHAR(6) |
| atmosphere-pressure- quantity | The numeric value that denotes the ambient air in terms of force per unit area. The unit of measure is newtons per square metre. | NUMBER(8,4) |
| atmosphere-pressure- system-category-code | The specific value that represents the class of a pressure system in a particular ATMOSPHERE. | CHAR(6) |
| atmosphere-temperature | The numeric value that indicates the heat of the ambient air for a specific ATMOSPHERE. | NUMBER(5,1) |
| atmosphere-temperature- gradient-code | The specific value that represents heat change with respect to the ground and 100 m in elevation in a certain area. Acts as an indication of vertical air movement between the ground and higher elevations. | CHAR(6) |
| creator-id | A value assigned to the row to identify the organisation which created | NUMBER(20) |

| | that row. This is referenced by an application level business rule to an OBJ_ITEM entry with a cat_code = OR and to a corresponding ORG subtype entry. | |
|--------------|--|------------|
| update-seqnr | An absolute sequence number, assigned to represent the validity (in terms of seniority) of a certain data item. | NUMBER(15) |

Basin

A FACILITY that is an open area of water, usually artificial and enclosed by dock gates lined with wharves, warehouses and berths to enable vessels to load and unload.

| Wrapper Attribute | Description | JC3IEDM Physical Type |
|---------------------------------------|---|--------------------------|
| basin-id | The unique value, or set of characters, assigned to represent a specific OBJECT-ITEM and to distinguish it from all other OBJECTITEMs. | NUMBER(20) |
| basin-deadweight- tonnage-quantity | The numeric value that represents the maximum deadweight tonnage that can be accommodated for a vessel at the specific BASIN. The unit of measure is metric ton. | NUMBER(9) |
| basin-depth-dimension | The one-dimensional linear distance representing the depth of water available at the BASIN at low tide. | NUMBER(12,3) |
| basin-location-text | The character string assigned to represent a statement of the details that relate to the specific BASIN. | VARCHAR(255) |
| creator-id | A value assigned to the row to identify the organisation which created that row. This is referenced by an application level business rule to an OBJ_ITEM entry with a cat_code = OR and to a corresponding ORG subtype entry. | NUMBER(20) |
| update-seqnr | An absolute sequence number, assigned to represent the validity (in terms of seniority) of a certain data item. | NUMBER(15) |

Berth

A FACILITY that is a space or length in the water at a harbour allocated to or reserved for a vessel to dock and moor for loading or unloading.

| Wrapper Attribute | Description | JC3IEDM Physical Type |
|-------------------|--|--------------------------|
| berth-id | The unique value, or set of characters, assigned to represent a specific OBJECT-ITEM and to distinguish it from all other OBJECTITEMs. | NUMBER(20) |
| berth-deadweight- | The numeric value that represents the maximum deadweight tonnage | NUMBER(9) |

| | | ı |
|--|---|--------------|
| tonnage-quantity | that can be accommodated for a vessel at the specific BERTH. The unit of measure is metric ton. | |
| berth-depth-dimension | The one-dimensional linear distance representing the depth of water available at the BERTH at low tide. | NUMBER(12,3) |
| berth-location-text | The character string assigned to represent a statement of the details that relate to the specific BERTH. | VARCHAR(255) |
| berth-major-vessel-class- code | The specific value that represents the class of vessels to be serviced. | CHAR(6) |
| berth-maximum-beam- dimension | The one-dimensional linear distance representing the width athwartships, including all projections, of the largest vessel a specific berth can process. | NUMBER(12,3) |
| berth-maximum-capacity- quantity | The numeric value that represents the maximum tonnage a specific berth can process per day. The unit of measure is Gross Registered Tonnage (GRT). | NUMBER(6) |
| berth-maximum-vessel- count | The integer value representing the maximum number of vessels a specific berth can process at the same time. | NUMBER(2) |
| berth-day-limit-net- explosive-quantity | The numeric value that represents the maximum net explosive quantity that can be handled at the BERTH during the day. The unit of measure is kilogram. | NUMBER(6) |
| berth-night-limit-net- explosive-quantity | The numeric value that represents the maximum net explosive quantity that can be handled at the BERTH during the night. The unit of measure is kilogram. | NUMBER(6) |
| berth-rail-availability- indicator-code | The specific value that represents the availability of railroad transportation capability at a specific berth. | CHAR(6) |
| berth-roll-on-roll-off- indicator-code | The specific value that represents whether or not the berth has roll on/roll off capabilities. | CHAR(6) |
| berth-turnaround-time- duration | The numeric value that represents a quantity of time in milliseconds representing the average units of time for the process of docking, unloading, reloading and undocking a ship for a specific berth. | CHAR(19) |
| creator-id | A value assigned to the row to identify the organisation which created that row. This is referenced by an application level business rule to an OBJ_ITEM entry with a cat_code = OR and to a corresponding ORG subtype entry. | NUMBER(20) |
| update-seqnr | An absolute sequence number, assigned to represent the validity (in terms of seniority) of a certain data item. | NUMBER(15) |

BiologicalMaterielType

A CONSUMABLE-MATERIEL-TYPE that is either a microorganism that causes disease in man, plants, or animals or causes the deterioration of materiel; or a toxin, produced by an animal, plant, or microorganism, which may kill, seriously injure, or incapacitate personnel through its physiological effects.

| Wrapper Attribute | Description | JC3IEDM Physical Type |
|---|---|--------------------------|
| biological-materiel-type-id | The unique value, or set of characters, assigned to represent a specific OBJECT-TYPE and to distinguish it from all other OBJECTTYPEs. | NUMBER(20) |
| biological-materiel-type- category-code | The specific value that represents the class of BIOLOGICAL-MATERIEL-TYPE. | CHAR(6) |
| biological-materiel-type- subcategory-code | The specific value that represents the detailed class of a specific BIOLOGICAL-MATERIEL-TYPE. | CHAR(6) |
| biological-materiel-type- persistency-code | The specific value that represents the temporal variation of the effectiveness of a BIOLOGICAL-MATERIEL-TYPE under determined conditions after its dispersal. | CHAR(6) |
| creator-id | A value assigned to the row to identify the organisation which created that row. This is referenced by an application level business rule to an OBJ_ITEM entry with a cat_code = OR and to a corresponding ORG subtype entry. | NUMBER(20) |
| update-seqnr | An absolute sequence number, assigned to represent the validity (in terms of seniority) of a certain data item. | NUMBER(15) |

Bridge

A FACILITY that is a structure (including overpass and viaduct), fixed or moveable, spanning and/or providing passage over an object.

| Wrapper Attribute | Description | JC3IEDM Physical Type |
|--|---|--------------------------|
| bridge-id | The unique value, or set of characters, assigned to represent a specific OBJECT-ITEM and to distinguish it from all other OBJECTITEMs. | NUMBER(20) |
| bridge-longest-span- length-dimension | The one-dimensional linear distance representing the longest span's length in a specific BRIDGE. | NUMBER(12,3) |
| bridge-span-count | The integer value representing the number of sections that a specific BRIDGE may have. | NUMBER(3) |
| bridge-usage-code | The specific value that represents the usage of a specific BRIDGE. | CHAR(6) |
| creator-id | A value assigned to the row to identify the organisation which created that row. This is referenced by an application level business rule to an OBJ_ITEM entry with a cat_code = OR and to a corresponding ORG subtype entry. | NUMBER(20) |

| update-seqnr | An absolute sequence number, assigned to represent the validity (in | NUMBER(15) |
|--------------|---|------------|
| | terms of seniority) of a certain data item. | |

BridgeType

A FACILITY-TYPE that is a class of structures (including overpasses and viaducts), fixed or moveable, spanning and/or providing passage over an object.

| Wrapper Attribute | Description | JC3IEDM Physical Type |
|----------------------------------|---|--------------------------|
| bridge-type-id | The unique value, or set of characters, assigned to represent a specific OBJECT-TYPE and to distinguish it from all other OBJECTTYPEs. | NUMBER(20) |
| bridge-type-design-type- code | The specific value that represents the design class of BRIDGE- TYPE. | CHAR(6) |
| creator-id | A value assigned to the row to identify the organisation which created that row. This is referenced by an application level business rule to an OBJ_ITEM entry with a cat_code = OR and to a corresponding ORG subtype entry. | NUMBER(20) |
| update-seqnr | An absolute sequence number, assigned to represent the validity (in terms of seniority) of a certain data item. | NUMBER(15) |

CandidateTargetDetail

An element of CANDIDATE-TARGET-LIST.

| Wrapper Attribute | Description | JC3IEDM Physical Type |
|---|--|--------------------------|
| candidate-target-list-id | The unique value, or set of characters, assigned to represent a specific CANDIDATE-TARGET-LIST and to distinguish it from all other CANDIDATE-TARGET-LISTs. | NUMBER(20) |
| candidate-target-detail- index | The unique value, or set of characters, assigned to represent a specific CANDIDATE-TARGET-DETAIL for a specific CANDIDATE-TARGET-LIST and to distinguish it from all other CANDIDATE-TARGET-DETAILs for that CANDIDATE-TARGETLIST. | NUMBER(20) |
| candidate-target-detail- category-code | The specific value that denotes a CANDIDATE-TARGET-DETAIL as being an item or a type. It serves as a discriminator that partitions CANDIDATE-TARGET-DETAIL into subtypes. | CHAR(6) |
| candidate-target-detail- focus-type-code | The specific value that denotes a general class of actions intended by the nominating authority for a specific CANDIDATE-TARGETDETAIL. | CHAR(6) |

| candidate-target-detail- label-text | The character string assigned to represent the identity of a specific CANDIDATE-TARGET-DETAIL in accordance with a specific scheme. | VARCHAR(255) |
|--|---|--------------|
| candidate-target-detail- priority-ordinal | The integer value that indicates the rank of importance of a specific CANDIDATE-TARGET-DETAIL in the view of nominating authority. | NUMBER(6) |
| candidate-target-detail- scheme-code | The specific value that denotes an identification scheme used for recording a CANDIDATE-TARGET-DETAIL. | CHAR(6) |
| creator-id | A value assigned to the row to identify the organisation which created that row. This is referenced by an application level business rule to an OBJ_ITEM entry with a cat_code = OR and to a corresponding ORG subtype entry. | NUMBER(20) |
| update-seqnr | An absolute sequence number, assigned to represent the validity (in terms of seniority) of a certain data item. | NUMBER(15) |

CandidateTargetDetailAssociation

A relationship of a CANDIDATE-TARGET-DETAIL as a subject with another CANDIDATE-TARGET-DETAIL as an object.

| Wrapper Attribute | Description | JC3IEDM Physical |
|---|---|------------------|
| candidate-target-detail- association-subject- candidate-target-list-id | The unique value, or set of characters, assigned to represent a specific CANDIDATE-TARGET-LIST and to distinguish it from all other CANDIDATE-TARGET-LISTs. | NUMBER(20) |
| candidate-target-detail- association-subject- candidate-target-detail- index | The unique value, or set of characters, assigned to represent a specific CANDIDATE-TARGET-LIST and to distinguish it from all other CANDIDATE-TARGET-LISTs. | NUMBER(20) |
| candidate-target-detail- association-object- candidate-target-list-id | The unique value, or set of characters, assigned to represent a specific CANDIDATE-TARGET-LIST and to distinguish it from all other CANDIDATE-TARGET-LISTs. | NUMBER(20) |
| candidate-target-detail- association-object- candidate-target-detail- index | The unique value, or set of characters, assigned to represent a specific CANDIDATE-TARGET-LIST and to distinguish it from all other CANDIDATE-TARGET-LISTs. | NUMBER(20) |
| candidate-target-detail- association-category- code | The specific value that represents the class of CANDIDATE-TARGET-DETAIL-ASSOCIATION. | CHAR(6) |
| creator-id | A value assigned to the row to identify the organisation which created that row. This is referenced by an application level business rule to an OBJ_ITEM entry with a cat_code = OR and to a corresponding ORG subtype entry. | NUMBER(20) |
| update-seqnr | An absolute sequence number, assigned to represent the validity (in terms of seniority) of a certain data item. | NUMBER(15) |

CandidateTargetDetailAuthorisation

The designation by competent authority of an instance of CANDIDATE-TARGET-DETAIL as an approved objective in planning battlespace activities.

| Wrapper Attribute | Description | JC3IEDM Physical Type |
|--|---|--------------------------|
| candidate-target-list-id | The unique value, or set of characters, assigned to represent a specific CANDIDATE-TARGET-LIST and to distinguish it from all other CANDIDATE-TARGET-LISTs. | NUMBER(20) |
| candidate-target-detail- index | The unique value, or set of characters, assigned to represent a specific CANDIDATE-TARGET-LIST and to distinguish it from all other CANDIDATE-TARGET-LISTs. | NUMBER(20) |
| candidate-target-detail- authorisation-index | The unique value, or set of characters, assigned to represent a specific CANDIDATE-TARGET-DETAIL-AUTHORISATION for a specific CANDIDATE-TARGET-DETAIL and to distinguish it from all other CANDIDATE-TARGET-DETAIL-AUTHORISATIONs for that CANDIDATE-TARGET-DETAIL. | NUMBER(20) |
| candidate-target-detail- authorisation-approval- code | The specific value that represents the type of approval that a specific CANDIDATE-TARGET-DETAIL is authorised for further consideration in planning military operations. | CHAR(6) |
| candidate-target-detail- authorisation-priority- ordinal | The integer value that indicates the rank of importance of a specific CANDIDATE-TARGET-DETAIL in the view of authorising authority. | NUMBER(6) |
| reporting-data-id | The unique value, or set of characters, assigned to represent a specific CANDIDATE-TARGET-LIST and to distinguish it from all other CANDIDATE-TARGET-LISTs. | NUMBER(20) |
| creator-id | A value assigned to the row to identify the organisation which created that row. This is referenced by an application level business rule to an OBJ_ITEM entry with a cat_code = OR and to a corresponding ORG subtype entry. | NUMBER(20) |
| update-seqnr | An absolute sequence number, assigned to represent the validity (in terms of seniority) of a certain data item. | NUMBER(15) |

CandidateTargetDetailItem

An instance of CANDIDATE-TARGET-DETAIL that is an OBJECT-ITEM.

| Wrapper Attribute | Description | JC3IEDM Physical Type |
|--|---|--------------------------|
| candidate-target-list-id | The unique value, or set of characters, assigned to represent a specific CANDIDATE-TARGET-LIST and to distinguish it from all other CANDIDATE-TARGET-LISTs. | NUMBER(20) |
| candidate-target-detail- item-index | The unique value, or set of characters, assigned to represent a specific CANDIDATE-TARGET-LIST and to distinguish it from all other CANDIDATE-TARGET-LISTs. | NUMBER(20) |
| object-item-id | The unique value, or set of characters, assigned to represent a specific CANDIDATE-TARGET-LIST and to distinguish it from all other CANDIDATE-TARGET-LISTs. | NUMBER(20) |
| creator-id | A value assigned to the row to identify the organisation which created that row. This is referenced by an application level business rule to an OBJ_ITEM entry with a cat_code = OR and to a corresponding ORG subtype entry. | NUMBER(20) |
| update-seqnr | An absolute sequence number, assigned to represent the validity (in terms of seniority) of a certain data item. | NUMBER(15) |

${\bf Candidate Target Detail Type}$

An instance of CANDIDATE-TARGET-DETAIL that is an OBJECT-TYPE.

| Wrapper Attribute | Description | JC3IEDM Physical Type |
|--|---|--------------------------|
| candidate-target-list-id | The unique value, or set of characters, assigned to represent a specific CANDIDATE-TARGET-LIST and to distinguish it from all other CANDIDATE-TARGET-LISTs. | NUMBER(20) |
| candidate-target-detail- type-index | The unique value, or set of characters, assigned to represent a specific CANDIDATE-TARGET-LIST and to distinguish it from all other CANDIDATE-TARGET-LISTs. | NUMBER(20) |
| object-type-id | The unique value, or set of characters, assigned to represent a specific CANDIDATE-TARGET-LIST and to distinguish it from all other CANDIDATE-TARGET-LISTs. | NUMBER(20) |
| creator-id | A value assigned to the row to identify the organisation which created that row. This is referenced by an application level business rule to an OBJ_ITEM entry with a cat_code = OR and to a corresponding ORG subtype entry. | NUMBER(20) |

| update-seqnr | An absolute sequence number, assigned to represent the validity (in | NUMBER(15) |
|--------------|---|------------|
| | terms of seniority) of a certain data item. | |

Cand idateTargetList

A list of selected battlespace objects or types that have potential value for destruction or exploitation, nominated by competent authority for consideration in planning battlespace activities.

| Wrapper Attribute | Description | JC3IEDM Physical Type |
|-------------------------------------|---|--------------------------|
| candidate-target-list-id | The unique value, or set of characters, assigned to represent a specific CANDIDATE-TARGET-LIST and to distinguish it from all other CANDIDATE-TARGET-LISTs. | NUMBER(20) |
| candidate-target-list- name-text | The character string assigned to represent a specific CANDIDATE-TARGET-LIST. | VARCHAR(80) |
| reporting-data-id | The unique value, or set of characters, assigned to represent a specific REPORTING-DATA and to distinguish it from all other REPORTING-DATAs. | NUMBER(20) |
| creator-id | A value assigned to the row to identify the organisation which created that row. This is referenced by an application level business rule to an OBJ_ITEM entry with a cat_code = OR and to a corresponding ORG subtype entry. | NUMBER(20) |
| update-seqnr | An absolute sequence number, assigned to represent the validity (in terms of seniority) of a certain data item. | NUMBER(15) |

CandidateTargetListAssociation

A relationship of a CANDIDATE-TARGET-LIST as a subject with another CANDIDATE-TARGET-LIST as an object.

| Wrapper Attribute | Description | JC3IEDM Physical Type |
|--|---|--------------------------|
| candidate-target-list- association-subject- candidate-target-list-id | The unique value, or set of characters, assigned to represent a specific CANDIDATE-TARGET-LIST and to distinguish it from all other CANDIDATE-TARGET-LISTs. | NUMBER(20) |
| candidate-target-list- association-object- candidate-target-list-id | The unique value, or set of characters, assigned to represent a specific CANDIDATE-TARGET-LIST and to distinguish it from all other CANDIDATE-TARGET-LISTs. | NUMBER(20) |
| candidate-target-list- association-category- code | The specific value that represents the class of CANDIDATE-TARGET-LIST-ASSOCIATION. | CHAR(6) |
| creator-id | A value assigned to the row to identify the organisation which created that row. This is referenced by an application level business rule to an | NUMBER(20) |

| | OBJ_ITEM entry with a cat_code = OR and to a corresponding ORG subtype entry. | |
|--------------|---|------------|
| update-seqnr | An absolute sequence number, assigned to represent the validity (in terms of seniority) of a certain data item. | NUMBER(15) |

${\bf Candidate Target List Authorisation}$

The designation by competent authority of a CANDIDATE-TARGET-LIST as an approved source of objectives in planning battlespace activities.

| Wrapper Attribute | Description | JC3IEDM Physical Type |
|--|---|--------------------------|
| candidate-target-list-id | The unique value, or set of characters, assigned to represent a specific CANDIDATE-TARGET-LIST and to distinguish it from all other CANDIDATE-TARGET-LISTs. | NUMBER(20) |
| candidate-target-list- authorisation-index | The unique value, or set of characters, assigned to represent a specific CANDIDATE-TARGET-LIST-AUTHORISATION for a specific CANDIDATE-TARGET-LIST and to distinguish it from all other CANDIDATE-TARGET-LIST-AUTHORISATIONs for that CANDIDATE-TARGET-LIST. | NUMBER(20) |
| candidate-target-list- authorisation-indicator- code | The specific value that denotes whether a specific CANDIDATE- TARGET-LIST is authorised further consideration in planning military operations. | CHAR(6) |
| candidate-target-list- authorisation-priority- ordinal | The integer value that indicates the rank of importance of a specific CANDIDATE-TARGET-LIST in the view of authorising authority. | NUMBER(6) |
| reporting-data-id | The unique value, or set of characters, assigned to represent a specific CANDIDATE-TARGET-LIST and to distinguish it from all other CANDIDATE-TARGET-LISTs. | NUMBER(20) |
| creator-id | A value assigned to the row to identify the organisation which created that row. This is referenced by an application level business rule to an OBJ_ITEM entry with a cat_code = OR and to a corresponding ORG subtype entry. | NUMBER(20) |
| update-seqnr | An absolute sequence number, assigned to represent the validity (in terms of seniority) of a certain data item. | NUMBER(15) |

Capability

The potential ability to do work, perform a function or mission, achieve an objective, or provide a service.

| Wrapper Attribute | Description | JC3IEDM Physical Type |
|-------------------------------------|---|--------------------------|
| capability-id | The unique value, or set of characters, assigned to represent a specific CAPABILITY and to distinguish it from all other CAPABILITYs. | NUMBER(20) |
| capability-category-code | The specific value that represents the general class of a CAPABILITY. It serves as a discriminator that partitions CAPABILITY into subtypes. | CHAR(6) |
| capability-day-night-code | The specific value that defines the light conditions that apply to a particular CAPABILITY. | CHAR(6) |
| capability-unit-of- measure-code | The specific value that represents the quantities in terms of which the magnitude of a specific CAPABILITY descriptor is stated. | CHAR(6) |
| creator-id | A value assigned to the row to identify the organisation which created that row. This is referenced by an application level business rule to an OBJ_ITEM entry with a cat_code = OR and to a corresponding ORG subtype entry. | NUMBER(20) |
| update-seqnr | An absolute sequence number, assigned to represent the validity (in terms of seniority) of a certain data item. | NUMBER(15) |

CapabilityReferenceAssociation

A relationship between a specific CAPABILITY and a specific REFERENCE.

| Wrapper Attribute | Description | JC3IEDM Physical Type |
|--|---|--------------------------|
| capability-id | The unique value, or set of characters, assigned to represent a specific CAPABILITY and to distinguish it from all other CAPABILITYs. | NUMBER(20) |
| reference-id | The unique value, or set of characters, assigned to represent a specific CAPABILITY and to distinguish it from all other CAPABILITYs. | NUMBER(20) |
| capability-reference- association-category- code | The specific value that represents the class of a specific CAPABILITY-REFERENCE-ASSOCIATION. | CHAR(6) |
| creator-id | A value assigned to the row to identify the organisation which created that row. This is referenced by an application level business rule to an OBJ_ITEM entry with a cat_code = OR and to a corresponding ORG subtype entry. | NUMBER(20) |
| update-seqnr | An absolute sequence number, assigned to represent the validity (in terms of seniority) of a certain data item. | NUMBER(15) |

CartesianPoint

An ABSOLUTE-POINT that has its position specified in a three-dimensional Earth-centred Cartesian system.

| Wrapper Attribute | Description | JC3IEDM Physical Type |
|--|---|--------------------------|
| cartesian-point-id | The unique value, or set of characters, assigned to represent a specific LOCATION and to distinguish it from all other LOCATIONs. | NUMBER(20) |
| cartesian-point-x- coordinate-dimension | The one-dimensional linear distance representing the X- component of a coordinate which expresses the position of a point in a three-dimensional Cartesian coordinate system that is fixed to the earth, where the X-axis lies in the planes of the Equator and the Greenwich meridian. | NUMBER(12,3) |
| cartesian-point-y- coordinate-dimension | The one-dimensional linear distance representing the Y-component of a coordinate which expresses the position of a point in a three-dimensional Cartesian coordinate system that is fixed to the earth where the Y-axis is perpendicular to both the X- and Z-axes completing the right-handed coordinate system. | NUMBER(12,3) |
| cartesian-point-z- coordinate-dimension | The one-dimensional linear distance representing the Z-component of a coordinate which expresses the position of a point in a three-dimensional Cartesian coordinate system that is fixed to the earth, where the Z-axis coincides with the mean rotation axis of the Earth. | NUMBER(1 2,3) |
| cartesian-point-x- precision-code | The specific value that represents the resolution used for the expression of a value of a Cartesian x-coordinate. | CHAR(6) |
| cartesian-point-y- precision-code | The specific value that represents the resolution used for the expression of a value of a Cartesian y-coordinate. | CHAR(6) |
| cartesian-point-z- precision-code | The specific value that represents the resolution used for the expression of a value of a Cartesian z-coordinate. | CHAR(6) |
| creator-id | A value assigned to the row to identify the organisation which created that row. This is referenced by an application level business rule to an OBJ_ITEM entry with a cat_code = OR and to a corresponding ORG subtype entry. | NUMBER(20) |
| update-seqnr | An absolute sequence number, assigned to represent the validity (in terms of seniority) of a certain data item. | NUMBER(15) |

CbrnEquipmentType

An EQUIPMENT-TYPE that is designed for specialised roles in detecting, decontaminating or reconnoitring CBRN agents.

| Wrapper Attribute | Description | JC3IEDM Physical Type |
|---------------------------------------|---|--------------------------|
| cbrn-equipment-type-id | The unique value, or set of characters, assigned to represent a specific OBJECT-TYPE and to distinguish it from all other OBJECTTYPEs. | NUMBER(20) |
| cbrn-equipment-type- category-code | The specific value that represents the class of CBRN-EQUIPMENT- TYPE. | CHAR(6) |
| creator-id | A value assigned to the row to identify the organisation which created that row. This is referenced by an application level business rule to an OBJ_ITEM entry with a cat_code = OR and to a corresponding ORG subtype entry. | NUMBER(20) |
| update-seqnr | An absolute sequence number, assigned to represent the validity (in terms of seniority) of a certain data item. | NUMBER(15) |

CbrnEvent

An ACTION-EVENT that involves chemical, biological, radiological or nuclear materiel individually or in combination.

| Wrapper Attribute | Description | JC3IEDM Physical Type |
|---|--|--------------------------|
| cbrn-event-id | The unique value, or set of characters, assigned to represent a specific ACTION and to distinguish it from all other ACTIONs. | NUMBER(20) |
| cbrn-event-category-code | The specific value that represents the class of CBRN-EVENT. It serves as a discriminator that partitions CBRN-EVENT into subtypes. | CHAR(6) |
| cbrn-event-subcategory- code | The specific value that represents the detailed class or nature of activity prescribed by CBRN-EVENT. | CHAR(6) |
| cbrn-event-alarm-result- indicator-code | The specific value that denotes whether a detector has indicated the presence of a CBRN-EVENT. | CHAR(6) |
| cbrn-event-confirmation- test-indicator-code | The specific value that denotes whether a test confirms the presence of a CBRN-EVENT. | CHAR(6) |
| cbrn-event-materiel- container-type-code | The specific value that represents the type of container that stores the materiel (agent) involved in a specific CBRN-EVENT and characterised in ATP-45. | CHAR(6) |
| cbrn-event-materiel- container-total-count | The integer value representing the number of [materiel] agent containers involved in a specific CBRN-EVENT and characterised in ATP-45. | NUMBER(4) |
| creator-id | A value assigned to the row to identify the organisation which created that row. This is referenced by an application level business rule to an OBJ ITEM entry with a cat code = OR and to a corresponding ORG | NUMBER(20) |

| | subtype entry. | |
|--------------|---|------------|
| update-seqnr | An absolute sequence number, assigned to represent the validity (in terms of seniority) of a certain data item. | NUMBER(15) |

ChemicalBiologicalEvent

A CBRN-EVENT involving chemical and/or biological materiel.

| Wrapper Attribute | Description | JC3IEDM Physical Type |
|---|---|--------------------------|
| chemical-biological-event- id | The unique value, or set of characters, assigned to represent a specific ACTION and to distinguish it from all other ACTIONs. | NUMBER(20) |
| chemical-biological-event- category-code | The specific value that represents the class of CHEMICAL-BIOLOGICAL-EVENT. | CHAR(6) |
| chemical-biological-event- release-category-code | The specific value that represents the class of release in a CHEMICAL-BIOLOGICAL-EVENT. | CHAR(6) |
| chemical-biological-event- spill-size-code | The specific value that represents the mass or the volume of a materiel spilled in a CHEMICAL-BIOLOGICAL-EVENT that is a release other than attack (ROTA). | CHAR(6) |
| chemical-biological-event- release-height-dimension | The one-dimensional linear distance representing the height above ground level at which the chemical or biological agent is released. Release height is frequently referred to as burst height. | NUMBER(12,3) |
| chemical-biological-event- volume-concentration- quantity | The numeric value that represents the level of chemical or biological contamination per unit volume in air or water. The unit of measure is milligrams per cubic metre (MGM3). | NUMBER(1 4,6) |
| chemical-biological-event- surface-deposition- quantity | The numeric value that represents the level of chemical or biological contamination per unit area on a surface. The unit of measure is milligrams per square metre (MGM2). | NUMBER(1 4,6) |
| chemical-biological-event- atmospheric-particle- concentration-quantity | The numeric value that represents the level of chemical or biological atmospheric contamination The unit of measure is Agent Containing Particles Per Litre (ACPL). | NUMBER(1 4,6) |
| chemical-biological-event- mass-fraction- concentration-quantity | The numeric value that represents the number of parts by weight of a biological or chemical substance per million parts of water. The unit of measure is in Parts per Million (PPM). | NUMBER(14,6) |
| creator-id | A value assigned to the row to identify the organisation which created that row. This is referenced by an application level business rule to an OBJ_ITEM entry with a cat_code = OR and to a corresponding ORG subtype entry. | NUMBER(20) |
| update-seqnr | An absolute sequence number, assigned to represent the validity (in terms of seniority) of a certain data item. | NUMBER(15) |

Chemical MaterielType

A CONSUMABLE-MATERIEL-TYPE that is a substance that is not produced by a living organism, and does not emit radiation but may kill, seriously injure, or incapacitate personnel through its physiological effects or cause the deterioration of materiel.

| Wrapper Attribute | Description | JC3IEDM Physical Type |
|---|---|--------------------------|
| chemical-materiel-type-id | The unique value, or set of characters, assigned to represent a specific OBJECT-TYPE and to distinguish it from all other OBJECTTYPEs. | NUMBER(20) |
| chemical-materiel-type- category-code | The specific value that represents the general class of a specific CHEMICAL-MATERIEL-TYPE. | CHAR(6) |
| chemical-materiel-type- subcategory-code | The specific value that represents the detailed class of a specific CHEMICAL-MATERIEL-TYPE. | CHAR(6) |
| chemical-materiel-type- persistency-code | The specific value that represents the temporal variation of the effectiveness of a CHEMICAL-MATERIEL-TYPE under determined conditions after its dispersal. | CHAR(6) |
| creator-id | A value assigned to the row to identify the organisation which created that row. This is referenced by an application level business rule to an OBJ_ITEM entry with a cat_code = OR and to a corresponding ORG subtype entry. | NUMBER(20) |
| update-seqnr | An absolute sequence number, assigned to represent the validity (in terms of seniority) of a certain data item. | NUMBER(15) |

CivilianPostType

An ORGANISATION-TYPE with a set of duties that are intended to be fulfilled by one person in private sector and nonmilitary government organisations.

| Wrapper Attribute | Description | JC3IEDM Physical Type |
|--------------------------------------|---|--------------------------|
| civilian-post-type-id | The unique value, or set of characters, assigned to represent a specific OBJECT-TYPE and to distinguish it from all other OBJECTTYPEs. | NUMBER(20) |
| civilian-post-type- category-code | The specific value that represents the class of CIVILIAN-POST- TYPE. | CHAR(6) |
| creator-id | A value assigned to the row to identify the organisation which created that row. This is referenced by an application level business rule to an OBJ_ITEM entry with a cat_code = OR and to a corresponding ORG subtype entry. | NUMBER(20) |
| update-seqnr | An absolute sequence number, assigned to represent the validity (in terms of seniority) of a certain data item. | NUMBER(15) |

CloudCover

A METEOROLOGIC-FEATURE that specifies the characteristics of clouds above Earth's surface.

| Wrapper Attribute | Description | JC3IEDM Physical Type |
|--|---|--------------------------|
| cloud-cover-id | The unique value, or set of characters, assigned to represent a specific OBJECT-ITEM and to distinguish it from all other OBJECTITEMs. | NUMBER(20) |
| cloud-cover-category- code | The specific value that represents the prevailing class of a specific CLOUD-COVER. | CHAR(6) |
| cloud-cover-base- dimension | The one-dimensional linear distance representing the elevation of the lowest cloud base for a specific CLOUD-COVER. | NUMBER(12,3) |
| cloud-cover-top- dimension | The one-dimensional linear distance representing the elevation of the highest cloud ceiling for a specific CLOUD-COVER. | NUMBER(12,3) |
| cloud-cover-average- coverage-code | The specific value that represents the average density of a specific CLOUD-COVER as fractional coverage. | CHAR(6) |
| cloud-cover-light- refraction-ratio | The numeric quotient value that represents the velocity of light in a specific CLOUD-COVER as a fraction of the velocity of light in a vacuum, based on cloud height. This represents the inverse of the index of refraction. The value must be in the range from 0 to 1. | NUMBER(7,6) |
| creator-id | A value assigned to the row to identify the organisation which created that row. This is referenced by an application level business rule to an OBJ_ITEM entry with a cat_code = OR and to a corresponding ORG subtype entry. | NUMBER(20) |
| update-seqnr | An absolute sequence number, assigned to represent the validity (in terms of seniority) of a certain data item. | NUMBER(15) |

ComponentHeaderContent

Introductory subject matter intended to identify an element of a plan or order.

| Wrapper Attribute | Description | JC3IEDM Physical Type |
|--|---|--------------------------|
| component-header- content-id | The unique value, or set of characters, assigned to represent a specific COMPONENT-HEADER-CONTENT and to distinguish it from all other COMPONENT-HEADER-CONTENTs. | NUMBER(20) |
| component-header- content- topic-heading-text | The character string assigned to represent a user-defined topic in a specific COMPONENT-HEADER-CONTENT. | VARCHAR(255) |
| security-classification-id | The unique value, or set of characters, assigned to represent a specific SECURITY-CLASSIFICATION and to distinguish it from all other SECURITY-CLASSIFICATIONs. | NUMBER(20) |

| creator-id | A value assigned to the row to identify the organisation which created that row. This is referenced by an application level business rule to an OBJ_ITEM entry with a cat_code = OR and to a corresponding ORG subtype entry. | NUMBER(20) |
|--------------|---|------------|
| update-seqnr | An absolute sequence number, assigned to represent the validity (in terms of seniority) of a certain data item. | NUMBER(15) |

ComponentTextContent

A textual statement of substantive subject matter.

| Wrapper Attribute | Description | JC3IEDM Physical Type |
|------------------------------|---|--------------------------|
| component-text-content- id | The unique value, or set of characters, assigned to represent a specific COMPONENT-TEXT-CONTENT and to distinguish it from all other COMPONENT-TEXT-CONTENTs. | NUMBER(20) |
| component-text-content- text | The character string that is the substantive textual content for a specific COMPONENT-TEXT-CONTENT. | VARCHAR(2000) |
| creator-id | A value assigned to the row to identify the organisation which created that row. This is referenced by an application level business rule to an OBJ_ITEM entry with a cat code = OR and to a corresponding ORG subtype entry. | NUMBER(20) |
| update-seqnr | An absolute sequence number, assigned to represent the validity (in terms of seniority) of a certain data item. | NUMBER(15) |

ConeVolume

A GEOMETRIC-VOLUME whose boundary is swept by a line that has a fixed point and another that moves along the path defined by the border of a specific SURFACE.

| Wrapper Attribute | Description | JC3IEDM Physical Type |
|-------------------------------------|---|--------------------------|
| cone-volume-id | The unique value, or set of characters, assigned to represent a specific LOCATION and to distinguish it from all other LOCATIONs. | NUMBER(20) |
| cone-volume-defining- surface-id | The unique value, or set of characters, assigned to represent a specific LOCATION and to distinguish it from all other LOCATIONs. | NUMBER(20) |
| cone-volume-vertex-point- id | The unique value, or set of characters, assigned to represent a specific LOCATION and to distinguish it from all other LOCATIONs. | NUMBER(20) |
| creator-id | A value assigned to the row to identify the organisation which created that row. This is referenced by an application level business rule to an OBJ_ITEM entry with a cat_code = OR and to a corresponding ORG subtype entry. | NUMBER(20) |

| update-seqnr | An absolute sequence number, assigned to represent the validity (in terms of seniority) of a certain data item. | NUMBER(15) |
|--------------|---|------------|
| | sementy) of a certain data item: | |

ConsumableMaterielType

A MATERIEL-TYPE that is an expendable class of supply.

| Wrapper Attribute | Description | JC3IEDM Physical Type |
|---|--|--------------------------|
| consumable-materiel- type-id | The unique value, or set of characters, assigned to represent a specific OBJECT-TYPE and to distinguish it from all other OBJECTTYPEs. | NUMBER(20) |
| consumable-materiel- type-category-code | The specific value that represents the class of CONSUMABLE-MATERIEL-TYPE. It serves as a discriminator that partitions CONSUMABLE-MATERIEL-TYPE into subtypes. | CHAR(6) |
| consumable-materiel- type-subcategory-code | The specific value that represents the detailed class of a specific CONSUMABLE-MATERIEL-TYPE. | CHAR(6) |
| consumable-materiel- type-hazard-code | The specific value that represents a CONSUMABLE-MATERIEL- TYPE that requires special handling because of environmental or safety reasons. | CHAR(6) |
| consumable-materiel- type-issuing-element- code | The specific value that represents a standard unit in which a specific CONSUMABLE-MATERIEL-TYPE is made available. | CHAR(6) |
| consumable-materiel- type-issuing-count | The integer value representing the aggregated units in which a specific CONSUMABLE-MATERIEL-TYPE is made available. | NUMBER(9) |
| consumable-materiel- type-issuing-unit-of- measure-code | The specific value that represents the unit of measure of which a standard quantity (unit) of a specific CONSUMABLE-MATERIELTYPE is made available. | CHAR(6) |
| consumable-materiel- type-issuing-weight- quantity | The numeric value that represents the gravitational force exerted on an amount of a standard unit of issue for a specific CONSUMABLE-MATERIEL-TYPE when it is prepared for delivery. The unit of measure is kilogram. | NUMBER(12,3) |
| consumable-materiel- type-perishability- indicator-code | The specific value that represents whether a particular CONSUMABLE-MATERIEL-TYPE is liable to decay or spoil. | CHAR(6) |
| consumable-materiel- type-united-nations- number-code | The specific value that represents the United Nations (UN) Numbers that are four-digit numbers used world-wide in international commerce and transportation to identify hazardous chemicals or classes of hazardous materials. | CHAR(6) |
| creator-id | A value assigned to the row to identify the organisation which created that row. This is referenced by an application level business rule to an OBJ_ITEM entry with a cat_code = OR and to a corresponding ORG subtype entry. | NUMBER(20) |
| update-seqnr | An absolute sequence number, assigned to represent the validity (in terms of | NUMBER(15) |

| seniority) of a certain data item. | |
|------------------------------------|--|

Context

A collection of information that provides in its entirety the circumstances, conditions, environment, or perspective for a situation.

| Wrapper Attribute | Description | JC3IEDM Physical Type |
|----------------------------|---|--------------------------|
| context-id | The unique value, or set of characters, assigned to represent a specific CONTEXT and to distinguish it from all other CONTEXTs. | NUMBER(20) |
| context-category-code | The specific value that represents the class of CONTEXT. It serves as a discriminator that partitions CONTEXT into subtypes. | CHAR(6) |
| context-name-text | The character string assigned to represent a specific CONTEXT. | VARCHAR(80) |
| security-classification-id | The unique value, or set of characters, assigned to represent a specific SECURITY-CLASSIFICATION and to distinguish it from all other SECURITY-CLASSIFICATIONs. | NUMBER(20) |
| creator-id | A value assigned to the row to identify the organisation which created that row. This is referenced by an application level business rule to an OBJ_ITEM entry with a cat_code = OR and to a corresponding ORG subtype entry. | NUMBER(20) |
| update-seqnr | An absolute sequence number, assigned to represent the validity (in terms of seniority) of a certain data item. | NUMBER(15) |

ContextAssessment

A record of appraisal by a specific ORGANISATION regarding the information that is referenced by a specific instance of CONTEXT.

| Wrapper Attribute | Description | JC3IEDM Physical Type |
|--|---|--------------------------|
| context-id | The unique value, or set of characters, assigned to represent a specific CONTEXT and to distinguish it from all other CONTEXTs. | NUMBER(20) |
| context-assessment-index | The unique value, or set of characters, assigned to represent a specific CONTEXT-ASSESSMENT for a specific CONTEXT and to distinguish it from all other CONTEXT-ASSESSMENTs for that CONTEXT. | NUMBER(20) |
| context-assessment-text | The character string assigned to represent an appraisal regarding the information that is referenced by a specific instance of CONTEXT. | VARCHAR(2000) |
| context-assessment- limiting-factors-code | The specific value that represents the logistic factors, which are degrading operational capability in a specific CONTEXT- ASSESSMENT. | CHAR(6) |
| reporting-data-id | The unique value, or set of characters, assigned to represent a specific | NUMBER(20) |

| creator-id | CONTEXT and to distinguish it from all other CONTEXTs. A value assigned to the row to identify the organisation which created that row. This is referenced by an application level business rule to an OBJ_ITEM entry with a cat_code = OR and to a corresponding ORG subtype entry. | NUMBER(20) |
|--------------|---|------------|
| update-seqnr | An absolute sequence number, assigned to represent the validity (in terms of seniority) of a certain data item. | NUMBER(15) |

ContextAssociation

A relationship of a CONTEXT as a subject with another CONTEXT as an object.

| Wrapper Attribute | Description | JC3IEDM Physical Type |
|--|---|--------------------------|
| context-association- subject-context-id | The unique value, or set of characters, assigned to represent a specific CONTEXT and to distinguish it from all other CONTEXTs. | NUMBER(20) |
| context-association- object-context-id | The unique value, or set of characters, assigned to represent a specific CONTEXT and to distinguish it from all other CONTEXTs. | NUMBER(20) |
| context-association- category-code | The specific value that represents the type of relationship between the subject CONTEXT and the object CONTEXT in a specific CONTEXT-ASSOCIATION. | CHAR(6) |
| creator-id | A value assigned to the row to identify the organisation which created that row. This is referenced by an application level business rule to an OBJ_ITEM entry with a cat_code = OR and to a corresponding ORG subtype entry. | NUMBER(20) |
| update-seqnr | An absolute sequence number, assigned to represent the validity (in terms of seniority) of a certain data item. | NUMBER(15) |

ContextAssociationStatus

A record of the perceived state of a specific CONTEXT-ASSOCIATION as determined by the establishing organisation.

| Wrapper Attribute | Description | JC3IEDM Physical Type |
|---|---|--------------------------|
| context-association- subject-context-id | The unique value, or set of characters, assigned to represent a specific CONTEXT and to distinguish it from all other CONTEXTs. | NUMBER(20) |
| context-association- object-context-id | The unique value, or set of characters, assigned to represent a specific CONTEXT and to distinguish it from all other CONTEXTs. | NUMBER(20) |
| context-association- status-index | The unique value, or set of characters, assigned to represent a specific CONTEXT-ASSOCIATION-STATUS for a specific CONTEXT-ASSOCIATION and to distinguish it from all other CONTEXT-ASSOCIATION-STATUSs for that CONTEXT-ASSOCIATION. | NUMBER(20) |
| context-association- status-category-code | The specific value that indicates whether a specific CONTEXT-ASSOCIATION-STATUS refers to the beginning or termination of the association. | CHAR(6) |
| context-association- status- effective-datetime | The character string representing a point in time that designates the beginning of the period of effectiveness for a specific CONTEXTASSOCIATION-STATUS. | CHAR(18) |
| context-association- status-establishing- organisation-id | The unique value, or set of characters, assigned to represent a specific CONTEXT and to distinguish it from all other CONTEXTs. | NUMBER(20) |
| creator-id | A value assigned to the row to identify the organisation which created that row. This is referenced by an application level business rule to an OBJ_ITEM entry with a cat_code = OR and to a corresponding ORG subtype entry. | NUMBER(20) |
| update-seqnr | An absolute sequence number, assigned to represent the validity (in terms of seniority) of a certain data item. | NUMBER(15) |

ContextElement

A reference to a specific REPORTING-DATA that is a constituent part of a specific CONTEXT.

| Wrapper Attribute | Description | JC3IEDM Physical Type |
|-----------------------|---|--------------------------|
| context-id | The unique value, or set of characters, assigned to represent a specific CONTEXT and to distinguish it from all other CONTEXTs. | NUMBER(20) |
| context-element-index | The unique value, or set of characters, assigned to represent a specific CONTEXT-ELEMENT for a specific CONTEXT and to distinguish it from all other CONTEXT-ELEMENTs for that CONTEXT. | NUMBER(20) |
| reporting-data-id | The unique value, or set of characters, assigned to represent a specific CONTEXT and to distinguish it from all other CONTEXTs. | NUMBER(20) |
| creator-id | A value assigned to the row to identify the organisation which created that row. This is referenced by an application level business rule to an OBJ_ITEM entry with a cat_code = OR and to a corresponding ORG subtype entry. | NUMBER(20) |
| update-seqnr | An absolute sequence number, assigned to represent the validity (in terms of seniority) of a certain data item. | NUMBER(15) |

ContextElementStatus

A record of the perceived state of a specific CONTEXT-ELEMENT as determined by the establishing organisation.

| Wrapper Attribute | Description | JC3IEDM Physical Type |
|--|---|--------------------------|
| context-id | The unique value, or set of characters, assigned to represent a specific CONTEXT and to distinguish it from all other CONTEXTs. | NUMBER(20) |
| context-element-index | The unique value, or set of characters, assigned to represent a specific CONTEXT and to distinguish it from all other CONTEXTs. | NUMBER(20) |
| context-element-status- index | The unique value, or set of characters, assigned to represent a specific CONTEXT-ELEMENT-STATUS for a specific CONTEXT- ELEMENT and to distinguish it from all other CONTEXT-ELEMENTSTATUSs for that CONTEXT-ELEMENT. | NUMBER(20) |
| context-element-status- category-code | The specific value that indicates whether a specific CONTEXT-ELEMENT-STATUS refers to the addition or removal of the CONTEXT-ELEMENT from the CONTEXT. | CHAR(6) |
| context-element-status- effective-datetime | The character string representing a point in time that designates the beginning of the period of effectiveness for a specific CONTEXTELEMENT-STATUS. | CHAR(18) |
| context-element-status- establishing-organisation- id | The unique value, or set of characters, assigned to represent a specific CONTEXT and to distinguish it from all other CONTEXTs. | NUMBER(20) |

| creator-id | A value assigned to the row to identify the organisation which created that row. This is referenced by an application level business rule to an OBJ_ITEM entry with a cat_code = OR and to a corresponding ORG subtype entry. | NUMBER(20) |
|--------------|---|------------|
| update-seqnr | An absolute sequence number, assigned to represent the validity (in terms of seniority) of a certain data item. | NUMBER(15) |

ContextObjectItemAssociation

A relationship of a CONTEXT as a subject with an OBJECT-ITEM as an object.

| Wrapper Attribute | Description | JC3IEDM Physical Type |
|---|---|--------------------------|
| context-id | The unique value, or set of characters, assigned to represent a specific CONTEXT and to distinguish it from all other CONTEXTs. | NUMBER(20) |
| object-item-id | The unique value, or set of characters, assigned to represent a specific CONTEXT and to distinguish it from all other CONTEXTs. | NUMBER(20) |
| context-object-item- association-category- code | The specific value that represents the type of relationship between a specific CONTEXT and a specific OBJECT-ITEM in a specific CONTEXT-OBJECT-ITEM-ASSOCIATION. | CHAR(6) |
| creator-id | A value assigned to the row to identify the organisation which created that row. This is referenced by an application level business rule to an OBJ_ITEM entry with a cat_code = OR and to a corresponding ORG subtype entry. | NUMBER(20) |
| update-seqnr | An absolute sequence number, assigned to represent the validity (in terms of seniority) of a certain data item. | NUMBER(15) |

ContextObjectItemAssociationStatus

A record of the perceived state of a specific CONTEXT-OBJECT-ITEM-ASSOCIATION as determined by the establishing organisation.

| Wrapper Attribute | Description | JC3IEDM Physical Type |
|---|---|--------------------------|
| context-id | The unique value, or set of characters, assigned to represent a specific CONTEXT and to distinguish it from all other CONTEXTs. | NUMBER(20) |
| object-item-id | The unique value, or set of characters, assigned to represent a specific CONTEXT and to distinguish it from all other CONTEXTs. | NUMBER(20) |
| context-object-item- association-status-index | The unique value, or set of characters, assigned to represent a specific CONTEXT-OBJECT-ITEM-ASSOCIATION-STATUS for a specific CONTEXT-OBJECT-ITEM-ASSOCIATION and to distinguish it from all other CONTEXT-OBJECT-ITEMASSOCIATION-STATUSs for that CONTEXT-OBJECT-ITEMASSOCIATION. | NUMBER(20) |
| context-object-item- association-status- category-code | The specific value that indicates whether a specific CONTEXT-OBJECT-ITEM-ASSOCIATION-STATUS refers to the beginning or termination of the association. | CHAR(6) |
| context-object-item- association-status- effective-datetime | The character string representing a point in time that designates the beginning of the period of effectiveness for a specific CONTEXTOBJECT-ITEM-ASSOCIATION-STATUS. | CHAR(18) |
| context-object-item- association-status- establishing- organisation-id | The unique value, or set of characters, assigned to represent a specific CONTEXT and to distinguish it from all other CONTEXTs. | NUMBER(20) |
| creator-id | A value assigned to the row to identify the organisation which created that row. This is referenced by an application level business rule to an OBJ_ITEM entry with a cat_code = OR and to a corresponding ORG subtype entry. | NUMBER(20) |
| update-seqnr | An absolute sequence number, assigned to represent the validity (in terms of seniority) of a certain data item. | NUMBER(15) |

ContextReportingDataAssociation

A relationship of a CONTEXT as a subject and a REPORTING-DATA as an object.

| Wrapper Attribute | Description | JC3IEDM Physical Type |
|--|---|--------------------------|
| context-id | The unique value, or set of characters, assigned to represent a specific CONTEXT and to distinguish it from all other CONTEXTs. | NUMBER(20) |
| reporting-data-id | The unique value, or set of characters, assigned to represent a specific CONTEXT and to distinguish it from all other CONTEXTs. | NUMBER(20) |
| context-reporting-data- association-category- code | The specific value that represents the type of relation of a specific CONTEXT with a specific REPORTING-DATA. | CHAR(6) |
| creator-id | A value assigned to the row to identify the organisation which created that row. This is referenced by an application level business rule to an OBJ_ITEM entry with a cat_code = OR and to a corresponding ORG subtype entry. | NUMBER(20) |
| update-seqnr | An absolute sequence number, assigned to represent the validity (in terms of seniority) of a certain data item. | NUMBER(15) |

ControlFeature

A non-tangible FEATURE of military interest that is administratively specified, may be represented by a geometric figure, and is associated with the conduct of military operations.

| Wrapper Attribute | Description | JC3IEDM Physical Type |
|-----------------------------------|---|--------------------------|
| control-feature-id | The unique value, or set of characters, assigned to represent a specific OBJECT-ITEM and to distinguish it from all other OBJECTITEMs. | NUMBER(20) |
| control-feature-category- code | The specific value that represents the class of CONTROL- FEATURE. It serves as a discriminator that partitions CONTROL- FEATURE into subtypes. | CHAR(6) |
| creator-id | A value assigned to the row to identify the organisation which created that row. This is referenced by an application level business rule to an OBJ_ITEM entry with a cat_code = OR and to a corresponding ORG subtype entry. | NUMBER(20) |
| update-seqnr | An absolute sequence number, assigned to represent the validity (in terms of seniority) of a certain data item. | NUMBER(15) |

Control FeatureStatus

An OBJECT-ITEM-STATUS that is a record of condition of a specific CONTROL-FEATURE.

| Wrapper Attribute | Description | JC3IEDM Physical Type |
|--|---|--------------------------|
| control-feature-status-id | The unique value, or set of characters, assigned to represent a specific OBJECT-ITEM and to distinguish it from all other OBJECTITEMs. | NUMBER(20) |
| object-item-status-index | The unique value, or set of characters, assigned to represent a specific OBJECT-ITEM and to distinguish it from all other OBJECTITEMs. | NUMBER(20) |
| control-feature-status- investigation-status-code | The specific value that represents the investigation status of the site encompassed by a specific CONTROL-FEATURE. | CHAR(6) |
| control-feature-status- cbrn-threat-level-code | The specific value that represents the assessed CBRN threat level status of a specific CONTROL-FEATURE that defines a given operational area for friendly forces. | CHAR(6) |
| control-feature-status- security-status-code | The specific value that represents the protection status of the site encompassed by a specific CONTROL-FEATURE. | CHAR(6) |
| control-feature-status- usage-status-code | The specific value that represents the usage of a specific CONTROL-FEATURE. | CHAR(6) |
| creator-id | A value assigned to the row to identify the organisation which created that row. This is referenced by an application level business rule to an OBJ_ITEM entry with a cat_code = OR and to a corresponding ORG subtype entry. | NUMBER(20) |
| update-seqnr | An absolute sequence number, assigned to represent the validity (in terms of seniority) of a certain data item. | NUMBER(15) |

ControlFeatureType

A non-tangible FEATURE-TYPE of military interest that may be represented as a geometric figure and is associated with the conduct of military operations.

| Wrapper Attribute | Description | JC3IEDM Physical Type |
|--|---|--------------------------|
| control-feature-type-id | The unique value, or set of characters, assigned to represent a specific OBJECT-TYPE and to distinguish it from all other OBJECTTYPEs. | NUMBER(20) |
| control-feature-type- category-code | The specific value that represents the class of CONTROL-FEATURE-TYPE. It serves as a discriminator that partitions CONTROLFEATURE-TYPE into subtypes. | CHAR(6) |

| creator-id | A value assigned to the row to identify the organisation which created that row. This is referenced by an application level business rule to an OBJ_ITEM entry with a cat_code = OR and to a corresponding ORG subtype entry. | NUMBER(20) |
|--------------|---|------------|
| update-seqnr | An absolute sequence number, assigned to represent the validity (in terms of seniority) of a certain data item. | NUMBER(15) |

Convoy

An ORGANISATION that is a group of vehicles or vessels organised for the purpose of control and orderly movement with or without escort protection.

| Wrapper Attribute | Description | JC3IEDM Physical Type |
|--|---|--------------------------|
| convoy-id | The unique value, or set of characters, assigned to represent a specific OBJECT-ITEM and to distinguish it from all other OBJECT-ITEMs. | NUMBER(20) |
| convoy-day-speed- rate | The numeric value that denotes the maximum distance per unit time that a specific CONVOY is to maintain during daylight operations. The unit of measure is kilometres per hour. The specified value must be greater than or equal to 0 (zero). | NUMBER(8,4) |
| convoy-day-vehicle- gap-dimension | The one-dimensional linear distance representing the distance between vehicles in a particular CONVOY during daylight operations. | NUMBER(12,3) |
| convoy-halt-duration | The numeric value that represents a quantity of time in milliseconds representing the aggregated units of time that a specific CONVOY may remain stationary during operations. | CHAR(19) |
| convoy-night-speed- rate | The numeric value that denotes the maximum distance per unit time that a specific CONVOY is to maintain during operations in darkness. The unit of measure is kilometres per hour. The specified value must be greater than or equal to 0 (zero). | NUMBER(8,4) |
| convoy-night-vehicle- gap-dimension | The one-dimensional linear distance representing the distance between vehicles in a particular CONVOY during operations in darkness. | NUMBER(12,3) |
| convoy-packet-gap- dimension | The one-dimensional linear distance representing the distance between packets in a particular CONVOY. | NUMBER(12,3) |
| convoy-packet-size- count | The integer value that represents the number of vehicles per packet in a particular CONVOY. | NUMBER(9) |
| creator-id | A value assigned to the row to identify the organisation which created that row. This is referenced by an application level business rule to an OBJ_ITEM entry with a cat_code = OR and to a corresponding ORG subtype entry. | NUMBER(20) |
| update-seqnr | An absolute sequence number, assigned to represent the validity (in terms of seniority) of a certain data item. | NUMBER(15) |

CorridorArea

A SURFACE that is defined by its width and a sequence of points.

| Wrapper Attribute | Description | JC3IEDM Physical Type |
|-----------------------------------|---|--------------------------|
| corridor-area-id | The unique value, or set of characters, assigned to represent a specific LOCATION and to distinguish it from all other LOCATIONs. | NUMBER(20) |
| corridor-area-width- dimension | The one-dimensional linear distance representing the horizontal distance measured from side to side for a CORRIDOR-AREA and distributed equally with respect to its centreline. | NUMBER(12,3) |
| corridor-area-centre-line- id | The unique value, or set of characters, assigned to represent a specific LOCATION and to distinguish it from all other LOCATIONs. | NUMBER(20) |
| creator-id | A value assigned to the row to identify the organisation which created that row. This is referenced by an application level business rule to an OBJ_ITEM entry with a cat_code = OR and to a corresponding ORG subtype entry. | NUMBER(20) |
| update-seqnr | An absolute sequence number, assigned to represent the validity (in terms of seniority) of a certain data item. | NUMBER(15) |

DryDock

A FACILITY that provides an enclosure for maintenance, building or repairing ships, from which water can be pumped out.

| Wrapper Attribute | Description | JC3IEDM Physical Type |
|--|---|--------------------------|
| dry-dock-id | The unique value, or set of characters, assigned to represent a specific OBJECT-ITEM and to distinguish it from all other OBJECT-ITEMs. | NUMBER(20) |
| dry-dock-boat-lift-capacity- quantity | The numeric value that represents the maximum tonnage of a boat-lift that can be utilised to remove a vessel from a specific DRY-DOCK. The unit of measure is metric ton. | NUMBER(9) |
| dry-dock-depth-dimension | The one-dimensional linear distance representing the depth of water available at the DRY-DOCK when the dock is full of water. | NUMBER(12,3) |
| dry-dock-location-text | The character string assigned to represent a statement of the details that relate to the specific DRY-DOCK. | VARCHAR(255) |
| dry-dock-marine-railway- size-code | The specific value that represents the bearing capacity of the underwater railway in the DRY-DOCK. | CHAR(6) |
| creator-id | A value assigned to the row to identify the organisation which created that row. This is referenced by an application level business rule to an OBJ_ITEM entry with a cat_code = OR and to a corresponding ORG subtype entry. | NUMBER(20) |
| update-seqnr | An absolute sequence number, assigned to represent the validity (in | NUMBER(15) |

| terms of seniority) of a certain data item. | |
|---|--|

ElectronicAddress

An ADDRESS that is reached by using the specified NETWORK-SERVICE.

| Wrapper Attribute | Description | JC3IEDM Physical Type |
|-------------------------------|--|--------------------------|
| address-id | The unique value, or set of characters, assigned to represent a specific ADDRESS and to distinguish it from all other ADDRESSs. | NUMBER(20) |
| electronic-address-name- text | The character string assigned to represent a specific ELECTRONIC-ADDRESS. | VARCHAR(50) |
| network-id | The unique value, or set of characters, assigned to represent a specific ADDRESS and to distinguish it from all other ADDRESSs. | NUMBER(20) |
| network-service-index | The unique value, or set of characters, assigned to represent a specific ADDRESS and to distinguish it from all other ADDRESSs. | NUMBER(20) |
| creator-id | A value assigned to the row to identify the organisation which created that row. This is referenced by an application level business rule to an OBJ_ITEM entry with a cat_code = OR and to a corresponding ORG | NUMBER(20) |
| update-seqnr | An absolute sequence number, assigned to represent the validity (in terms of seniority) of a certain data item. | NUMBER(15) |

ElectronicEquipmentType

An EQUIPMENT-TYPE that is designed to use electronic processing to realise its primary function.

| Wrapper Attribute | Description | JC3IEDM Physical Type |
|--|---|--------------------------|
| electronic-equipment-type- id | The unique value, or set of characters, assigned to represent a specific OBJECT-TYPE and to distinguish it from all other OBJECT-TYPEs. | NUMBER(20) |
| electronic-equipment-type- category-code | The specific value that represents the class of ELECTRONIC-EQUIPMENT-TYPE. | CHAR(6) |
| electronic-equipment-type- subcategory-code | The specific value that represents the detailed class of ELECTRONIC-EQUIPMENT-TYPE. | CHAR(6) |
| creator-id | A value assigned to the row to identify the organisation which created that row. This is referenced by an application level business rule to an OBJ_ITEM entry with a cat_code = OR and to a corresponding ORG subtype entry. | NUMBER(20) |

| update-seqnr | An absolute sequence number, assigned to represent the validity (in | NUMBER(15) |
|--------------|---|------------|
| | terms of seniority) of a certain data item. | |

Ellipse

A planar SURFACE in the form of an ellipse.

| Wrapper Attribute | Description | JC3IEDM Physical Type |
|--|--|--------------------------|
| ellipse-id | The unique value, or set of characters, assigned to represent a specific LOCATION and to distinguish it from all other LOCATIONs. | NUMBER(20) |
| ellipse-centre-point-id | The unique value, or set of characters, assigned to represent a specific LOCATION and to distinguish it from all other LOCATIONs. | NUMBER(20) |
| ellipse-first-conjugate- diameter-point-id | The unique value, or set of characters, assigned to represent a specific LOCATION and to distinguish it from all other LOCATIONs. | NUMBER(20) |
| ellipse-second-conjugate- diameter-point-id | The unique value, or set of characters, assigned to represent a specific LOCATION and to distinguish it from all other LOCATIONs. | NUMBER(20) |
| creator-id | A value assigned to the row to identify the organisation which created that row. This is referenced by an application level business rule to an OBJ_ITEM entry with a cat_code = OR and to a corresponding ORG | NUMBER(20) |
| update-seqnr | An absolute sequence number, assigned to represent the validity (in terms of seniority) of a certain data item. | NUMBER(15) |

EngineeringCapability

A CAPABILITY, required for planning, of those ORGANISATIONs and PERSONs or ORGANISATION-TYPEs and PERSON-TYPEs that are deemed as having the ability to perform construction or destruction activities.

| Wrapper Attribute | Description | JC3IEDM Physical Type |
|--|--|--------------------------|
| engineering-capability-id | The unique value, or set of characters, assigned to represent a specific CAPABILITY and to distinguish it from all other CAPABILITYs. | NUMBER(20) |
| engineering-capability- category-code | The specific value that represents the class of ENGINEERING-CAPABILITY. | CHAR(6) |
| engineering-capability- descriptor-code | The specific value that represents a specific ENGINEERING-CAPABILITY in terms of a measurable quantity. | CHAR(6) |
| engineering-capability- facility-height-dimension | The one-dimensional linear distance representing the vertical distance, measured from the lowest to the highest reference, of either the FACILITY-TYPE itself (in the case of construction) or the breach in the FACILITY-TYPE (in the case of destruction). | NUMBER(12,3) |
| engineering-capability- facility-length-dimension | The one-dimensional linear distance representing the horizontal distance, measured from end to end and parallel to the central axis, of either the | NUMBER(12,3) |

352

| | FACILITY-TYPE itself (in the case of construction) or the breach in the FACILITY-TYPE (in the case of destruction). | |
|---|---|--------------|
| engineering-capability- facility-width-dimension | The one-dimensional linear distance representing the horizontal distance, measured from side to side and perpendicular to the central axis, of either the FACILITY-TYPE itself (in the case of construction) or the breach in the FACILITY-TYPE (in the case of destruction). | NUMBER(12,3) |
| facility-type-id | The unique value, or set of characters, assigned to represent a specific CAPABILITY and to distinguish it from all other CAPABILITYs. | NUMBER(20) |
| creator-id | A value assigned to the row to identify the organisation which created that row. This is referenced by an application level business rule to an OBJ ITEM entry with a cat code = OR and to a corresponding ORG | NUMBER(20) |
| | subtype entry. | |
| update-seqnr | An absolute sequence number, assigned to represent the validity (in terms of seniority) of a certain data item. | NUMBER(15) |

${\bf Engineering Equipment Type}$

An EQUIPMENT-TYPE that is designed to accomplish engineering functions.

| Wrapper Attribute | Description | JC3IEDM Physical Type |
|--|---|--------------------------|
| engineering-equipment- type-id | The unique value, or set of characters, assigned to represent a specific OBJECT-TYPE and to distinguish it from all other OBJECT-TYPEs. | NUMBER(20) |
| engineering-equipment- type-category-code | The specific value that represents the class of ENGINEERING-EQUIPMENT-TYPE. | CHAR(6) |
| creator-id | A value assigned to the row to identify the organisation which created that row. This is referenced by an application level business rule to an | NUMBER(20) |
| | OBJ_ITEM entry with a cat_code = OR and to a corresponding ORG subtype entry. | |
| update-seqnr | An absolute sequence number, assigned to represent the validity (in terms of seniority) of a certain data item. | NUMBER(15) |

EquipmentType

A MATERIEL-TYPE that is not intended for consumption.

| Wrapper Attribute | Description | JC3IEDM Physical Type |
|---|---|--------------------------|
| equipment-type-id | The unique value, or set of characters, assigned to represent a specific OBJECT-TYPE and to distinguish it from all other OBJECTTYPEs. | NUMBER(20) |
| equipment-type-category- code | The specific value that represents the class of EQUIPMENT-TYPE. It serves as a discriminator that partitions EQUIPMENT-TYPE into subtypes. | CHAR(6) |
| equipment-type-loaded- weight-quantity | The numeric value that represents the weight of a specific EQUIPMENT-TYPE including the normal maximum payload, crew, and personal/organisation equipment as well as the basic issue items. The unit of measure is kilogram. | NUMBER(12,3) |
| equipment-type- unloaded- weight-quantity | The numeric value that represents the weight of a specific EQUIPMENT-TYPE including on-equipment materiel that is an integral part of the equipment when issued. The unit of measure is kilogram. | NUMBER(12,3) |
| equipment-type- maximum-height- dimension | The one-dimensional linear distance representing the maximum distance measured perpendicular to the base plane of the specific EQUIPMENT-TYPE. | NUMBER(12,3) |
| equipment-type- maximum-length- dimension | The one-dimensional linear distance representing the maximum distance measured from end to end and parallel to the central axis of a specific EQUIPMENT-TYPE. | NUMBER(12,3) |
| equipment-type- maximum-width- dimension | The one-dimensional linear distance representing the maximum distance measured from side to side and perpendicular to the central axis of a specific EQUIPMENT-TYPE. | NUMBER(12,3) |
| equipment-type-fuel- capacity-quantity | The numeric value that represents the usable fuel capacity of an EQUIPMENT-TYPE. The unit of measure is litre. | NUMBER(9) |
| creator-id | A value assigned to the row to identify the organisation which created that row. This is referenced by an application level business rule to an OBJ_ITEM entry with a cat_code = OR and to a corresponding ORG subtype entry. | NUMBER(20) |
| update-seqnr | An absolute sequence number, assigned to represent the validity (in terms of seniority) of a certain data item. | NUMBER(15) |

ExecutiveMilitaryOrganisationType

A MILITARY-ORGANISATION-TYPE whose function is to manage and direct the military establishment.

| Wrapper Attribute | Description | JC3IEDM Physical Type |
|--|---|--------------------------|
| executive-military- organisation-type-id | The unique value, or set of characters, assigned to represent a specific OBJECT-TYPE and to distinguish it from all other OBJECTTYPEs. | NUMBER(20) |
| executive-military- organisation-type- category-code | The specific value that represents the class of EXECUTIVE-MILITARY-ORGANISATION-TYPE. | CHAR(6) |
| creator-id | A value assigned to the row to identify the organisation which created that row. This is referenced by an application level business rule to an OBJ_ITEM entry with a cat_code = OR and to a corresponding ORG subtype entry. | NUMBER(20) |
| update-seqnr | An absolute sequence number, assigned to represent the validity (in terms of seniority) of a certain data item. | NUMBER(15) |

Facility

An OBJECT-ITEM that is built, installed or established to serve some particular purpose and is identified by the service it provides rather than by its content.

| Wrapper Attribute | Description | JC3IEDM Physical Type |
|---|--|--------------------------|
| facility-id | The unique value, or set of characters, assigned to represent a specific OBJECT-ITEM and to distinguish it from all other OBJECTITEMs. | NUMBER(20) |
| facility-category-code | The specific value that represents the class of FACILITY. It serves as a discriminator that partitions FACILITY into subtypes. | CHAR(6) |
| facility-primary- construction-material- code | The specific value that represents the major material used in building the specific FACILITY. | CHAR(6) |
| facility-base- identification-code-text | The character string assigned to represent a designation of the common additional reference given to a specific military base/ facility. | VARCHAR(15) |
| facility-height-dimension | The one-dimensional linear distance representing the height of a specific FACILITY. | NUMBER(12,3) |
| facility-length-dimension | The one-dimensional linear distance representing the length of a specific FACILITY. | NUMBER(12,3) |
| facility-width-dimension | The one-dimensional linear distance representing the width of a specific FACILITY. | NUMBER(12,3) |

| facility-major-building- type-id | The unique value, or set of characters, assigned to represent a specific OBJECT-ITEM and to distinguish it from all other OBJECTITEMs. | NUMBER(20) |
|-------------------------------------|--|------------|
| creator-id | A value assigned to the row to identify the organisation which created that row. This is referenced by an application level business rule to an OBJ_ITEM entry with a cat_code = OR and to a corresponding ORG | NUMBER(20) |
| | subtype entry. | |
| update-seqnr | An absolute sequence number, assigned to represent the validity (in terms of seniority) of a certain data item. | NUMBER(15) |

FacilityStatus

An OBJECT-ITEM-STATUS that is a record of condition of a specific FACILITY.

| Wrapper Attribute | Description | JC3IEDM Physical Type |
|---|--|--------------------------|
| facility-status-id | The unique value, or set of characters, assigned to represent a specific OBJECT-ITEM and to distinguish it from all other OBJECTITEMs. | NUMBER(20) |
| object-item-status-index | The unique value, or set of characters, assigned to represent a specific OBJECT-ITEM and to distinguish it from all other OBJECTITEMs. | NUMBER(20) |
| facility-status-category- code | The specific value that represents the class of FACILITY-STATUS. It serves as a discriminator that partitions FACILITY-STATUS into subtypes. | CHAR(6) |
| facility-status-demolition- status-code | The specific value that represents the status of a specific FACILITY destined for demolition. | CHAR(6) |
| facility-status-enemy- activity-condition-code | The specific value that represents the status of enemy activity around or at the FACILITY. | CHAR(6) |
| facility-status-mine- presence-code | The specific value that indicates whether a specific FACILITY contains mines. | CHAR(6) |
| facility-status- occupation-program- indicator-code | The specific value that indicates whether an occupation programme is present at the facility. | CHAR(6) |
| facility-status- operational-status-code | The specific value that represents the operational status of a specific FACILITY. | CHAR(6) |
| facility-status- operational-status- qualifier-code | The specific value that represents the qualification of the operational status of a specific FACILITY. | CHAR(6) |
| facility-status-reserve- indicator-code | The specific value that represents whether a specific FACILITY has been placed in reserve. | CHAR(6) |
| facility-status-security- status-code | The specific value that represents the security status of a specific FACILITY. | CHAR(6) |
| facility-status-usage- status-code | The specific value that represents the usage of a specific FACILITY. | CHAR(6) |
| creator-id | A value assigned to the row to identify the organisation which created | NUMBER(20) |

| | that row. This is referenced by an application level business rule to an OBJ_ITEM entry with a cat_code = OR and to a corresponding ORG subtype entry. | |
|--------------|--|------------|
| update-seqnr | An absolute sequence number, assigned to represent the validity (in terms of seniority) of a certain data item. | NUMBER(15) |

FacilityType

An OBJECT-TYPE that is intended to be built, installed or established to serve some particular purpose and is identified by the service it is intended to provide rather than by its content.

| Wrapper Attribute | Description | JC3IEDM Physical |
|---------------------------------|---|------------------|
| facility-type-id | The unique value, or set of characters, assigned to represent a specific OBJECT-TYPE and to distinguish it from all other OBJECT-TYPEs. | NUMBER(20) |
| facility-type-category- code | The specific value that represents the class of FACILITY-TYPE. It serves as a discriminator that partitions FACILITY-TYPE into subtypes. | CHAR(6) |
| creator-id | A value assigned to the row to identify the organisation which created that row. This is referenced by an application level business rule to an | NUMBER(20) |
| | OBJ_ITEM entry with a cat_code = OR and to a corresponding ORG subtype entry. | |
| update-seqnr | An absolute sequence number, assigned to represent the validity (in terms of seniority) of a certain data item. | NUMBER(15) |

FanArea

A SURFACE that is in the form of a truncated ring sector, lying between and being bounded by the rays emanating from the centre-point of the ring and having a specified central angle.

| Wrapper Attribute | Description | JC3IEDM Physical Type |
|--------------------------------------|--|--------------------------|
| fan-area-id | The unique value, or set of characters, assigned to represent a specific LOCATION and to distinguish it from all other LOCATIONs. | NUMBER(20) |
| fan-area-minimum-range- dimension | The one-dimensional linear distance representing the distance from the vertex to the inner ring of the ring sector used to specify the FAN-AREA. | NUMBER(12,3) |
| fan-area-maximum-range- dimension | The one-dimensional linear distance representing distance from the vertex to the outer ring of the ring sector used to specify the FAN-AREA. | NUMBER(12,3) |
| fan-area-orientation-angle | The rotational measurement clockwise between the line of true north and the left side of the sector for a specific FAN-AREA. | NUMBER(7,4) |
| fan-area-sector-size-angle | The rotational measurement clockwise between the left and right sides of the sector for a specific FAN-AREA. | NUMBER(7,4) |

| fan-area-vertex-point-id | The unique value, or set of characters, assigned to represent a specific LOCATION and to distinguish it from all other LOCATIONs. | NUMBER(20) |
|--------------------------|--|------------|
| creator-id | A value assigned to the row to identify the organisation which created that row. This is referenced by an application level business rule to an OBJ_ITEM entry with a cat_code = OR and to a corresponding | NUMBER(20) |
| | ORG subtype entry. | |
| update-seqnr | An absolute sequence number, assigned to represent the validity (in terms of seniority) of a certain data item. | NUMBER(15) |

Feature

An OBJECT-ITEM that encompasses meteorological, geographic, and control features of military significance.

| Wrapper Attribute | Description | JC3IEDM Physical Type |
|-----------------------|---|--------------------------|
| feature-id | The unique value, or set of characters, assigned to represent a specific OBJECT-ITEM and to distinguish it from all other OBJECT-ITEMs. | NUMBER(20) |
| feature-category-code | The specific value that represents the class of FEATURE. It serves as a discriminator that partitions FEATURE into subtypes. | CHAR(6) |
| creator-id | A value assigned to the row to identify the organisation which created that row. This is referenced by an application level business rule to an OBJ_ITEM entry with a cat_code = OR and to a corresponding ORG subtype entry. | NUMBER(20) |
| update-seqnr | An absolute sequence number, assigned to represent the validity (in terms of seniority) of a certain data item. | NUMBER(15) |

FeatureType

An OBJECT-TYPE that encompasses meteorological, geographic, and control features of military significance.

| Wrapper Attribute | Description | JC3IEDM Physical Type |
|----------------------------|--|--------------------------|
| feature-type-id | The unique value, or set of characters, assigned to represent a specific OBJECT-TYPE and to distinguish it from all other OBJECT-TYPEs. | NUMBER(20) |
| feature-type-category-code | The specific value that represents the class of FEATURE-TYPE. It serves as a discriminator that partitions FEATURE-TYPE into subtypes. | CHAR(6) |
| creator-id | A value assigned to the row to identify the organisation which created that row. This is referenced by an application level business rule to an OBJ_ITEM entry with a cat_code = OR and to a corresponding ORG | NUMBER(20) |
| update-seqnr | An absolute sequence number, assigned to represent the validity (in terms of seniority) of a certain data item. | NUMBER(15) |

FireCapability

A CAPABILITY, required for planning, of those FACILITYs, MATERIELs, ORGANISATIONs and PERSONs, or FACILITY-TYPEs, EQUIPMENT-TYPEs, ORGANISATION-TYPEs and PERSON-TYPEs that are deemed as having the ability to discharge or launch a projectile or missile.

| Wrapper Attribute | Description | JC3IEDM Physical Type |
|--------------------------------------|---|--------------------------|
| fire-capability-id | The unique value, or set of characters, assigned to represent a specific CAPABILITY and to distinguish it from all other CAPABILITYs. | NUMBER(20) |
| fire-capability-category-code | The specific value that represents the class of FIRE-CAPABILITY. | CHAR(6) |
| fire-capability-descriptor- code | The specific value that represents the FIRE-CAPABILITY that is being quantified. | CHAR(6) |
| fire-capability-weapon- type-code | The specific value that represents the general type of weapon that an EQUIPMENT-TYPE is qualified to employ. | CHAR(6) |
| ammunition-type-id | The unique value, or set of characters, assigned to represent a specific CAPABILITY and to distinguish it from all other CAPABILITYs. | NUMBER(20) |
| creator-id | A value assigned to the row to identify the organisation which created that row. This is referenced by an application level business rule to an OBJ_ITEM entry with a cat_code = OR and to a corresponding ORG subtype entry. | NUMBER(20) |

| update-seqnr | An absolute sequence number, assigned to represent the validity (in | NUMBER(15) |
|--------------|---|------------|
| | terms of seniority) of a certain data item. | |

GeographicFeature

A FEATURE describing terrain characteristics to which military significance is attached.

| Wrapper Attribute | Description | JC3IEDM Physical Type |
|--|---|--------------------------|
| geographic-feature-id | The unique value, or set of characters, assigned to represent a specific OBJECT-ITEM and to distinguish it from all other OBJECTITEMs. | NUMBER(20) |
| geographic-feature- bottom-hardness-code | A specific value that represents the subjective indication obtained by a diver of the hardness of the liquid/solid surface interface and is the result of a single arm thrust. | CHAR(6) |
| geographic-feature- bottom-penetration- quantity | The numeric value that represents the depth to which a diver is able to thrust his fist or fingers into the surface of the solid/liquid interface. The unit of measure is metres. | NUMBER(3) |
| geographic-feature-solid- surface-composition-code | The specific value that represents the composition of the surface of the GEOGRAPHIC-FEATURE. | CHAR(6) |
| geographic-feature- surface-category-code | The specific value that represents the type of surface of the GEOGRAPHIC-FEATURE. | CHAR(6) |
| geographic-feature- terrain-code | The specific value that represents a tract of land. | CHAR(6) |
| geographic-feature- vegetation-category-code | The specific value that represents the general vegetation class on a specific GEOGRAPHIC-FEATURE. | CHAR(6) |
| geographic-feature- vegetation-subcategory- code | The specific value that represents the detailed vegetation class on a specific GEOGRAPHIC-FEATURE. | CHAR(6) |
| creator-id | A value assigned to the row to identify the organisation which created that row. This is referenced by an application level business rule to an OBJ_ITEM entry with a cat_code = OR and to a corresponding ORG subtype entry. | NUMBER(20) |
| update-seqnr | An absolute sequence number, assigned to represent the validity (in terms of seniority) of a certain data item. | NUMBER(15) |

GeographicFeatureStatus

An OBJECT-ITEM-STATUS that is a record of condition of a specific GEOGRAPHIC-FEATURE.

| Wrapper Attribute | Description | JC3IEDM Physical |
|--|---|------------------|
| geographic-feature- status-id | The unique value, or set of characters, assigned to represent a specific OBJECT-ITEM and to distinguish it from all other OBJECTITEMs. | NUMBER(20) |
| object-item-status-index | The unique value, or set of characters, assigned to represent a specific OBJECT-ITEM and to distinguish it from all other OBJECTITEMs. | NUMBER(20) |
| geographic-feature- status-category-code | The specific value that represents the class of GEOGRAPHIC-FEATURE-STATUS. It serves as a discriminator that partitions GEOGRAPHIC-FEATURE-STATUS into subtypes. | CHAR(6) |
| geographic-feature- status-mine-presence- code | The specific value that indicates whether a specific GEOGRAPHIC-FEATURE contains mines. | CHAR(6) |
| geographic-feature- status-surface- recirculation-indicator- code | The specific value that indicates whether the surface will recirculate as a result of rotor downwash. | CHAR(6) |
| creator-id | A value assigned to the row to identify the organisation which created that row. This is referenced by an application level business rule to an OBJ_ITEM entry with a cat_code = OR and to a corresponding ORG subtype entry. | NUMBER(20) |
| update-seqnr | An absolute sequence number, assigned to represent the validity (in terms of seniority) of a certain data item. | NUMBER(15) |

GeographicFeatureType

A FEATURE-TYPE that describes terrain characteristics to which military significance is attached.

| Wrapper Attribute | Description | JC3IEDM Physical Type |
|--|---|--------------------------|
| geographic-feature-type- id | The unique value, or set of characters, assigned to represent a specific OBJECT-TYPE and to distinguish it from all other OBJECTTYPEs. | NUMBER(20) |
| geographic-feature-type- category-code | The specific value that represents the class of GEOGRAPHIC-FEATURE-TYPE. | CHAR(6) |
| geographic-feature-type- subcategory-code | The specific value that represents the detailed class of GEOGRAPHIC-FEATURE-TYPE. | CHAR(6) |
| creator-id | A value assigned to the row to identify the organisation which created that row. This is referenced by an application level business rule to an OBJ_ITEM entry with a cat_code = OR and to a corresponding ORG subtype entry. | NUMBER(20) |
| update-seqnr | An absolute sequence number, assigned to represent the validity (in terms of seniority) of a certain data item. | NUMBER(15) |

GeographicPoint

An ABSOLUTE-POINT that has its position specified with respect to the surface of the World Geodetic System 1984 (WGS 84) ellipsoid.

| Wrapper Attribute | Description | JC3IEDM Physical Type |
|---|--|--------------------------|
| geographic-point-id | The unique value, or set of characters, assigned to represent a specific LOCATION and to distinguish it from all other LOCATIONs. | NUMBER(20) |
| geographic-point-latitude- coordinate | The numeric value that represents the angle between the plane of the equator and a line perpendicular to the ellipsoid surface and passing through the GEOGRAPHIC-POINT. | NUMBER(9,6) |
| geographic-point- longitude-coordinate | The numeric value that represents the angle between the initial (zero or Greenwich) meridian and the meridian of the GEOGRAPHIC- POINT measured in the plane of the Equator. | NUMBER(1 0,6) |
| geographic-point-latitude- precision-code | The specific value that represents the resolution used for the expression of a value of a latitude coordinate. | CHAR(6) |
| geographic-point- longitude-precision-code | The specific value that represents the resolution used for the expression of a value of a longitude coordinate. | CHAR(6) |
| creator-id | A value assigned to the row to identify the organisation which created that row. This is referenced by an application level business rule to an | NUMBER(20) |

| | OBJ_ITEM entry with a cat_code = OR and to a corresponding ORG subtype entry. | |
|--------------|---|------------|
| update-seqnr | An absolute sequence number, assigned to represent the validity (in terms of seniority) of a certain data item. | NUMBER(15) |

GeometricVolume

A specific LOCATION that is a three-dimensional bounded space.

| Wrapper Attribute | Description | JC3IEDM Physical Type |
|---|---|--------------------------|
| geometric-volume-id | The unique value, or set of characters, assigned to represent a specific LOCATION and to distinguish it from all other LOCATIONs. | NUMBER(20) |
| geometric-volume- category-code | The specific value that represents the class of GEOMETRIC- VOLUME. It serves as a discriminator that partitions GEOMETRIC- VOLUME into subtypes. | CHAR(6) |
| geometric-volume-lower- vertical-distance-id | The unique value, or set of characters, assigned to represent a specific LOCATION and to distinguish it from all other LOCATIONs. | NUMBER(20) |
| geometric-volume-upper- vertical-distance-id | The unique value, or set of characters, assigned to represent a specific LOCATION and to distinguish it from all other LOCATIONs. | NUMBER(20) |
| creator-id | A value assigned to the row to identify the organisation which created that row. This is referenced by an application level business rule to an OBJ_ITEM entry with a cat_code = OR and to a corresponding ORG subtype entry. | NUMBER(20) |
| update-seqnr | An absolute sequence number, assigned to represent the validity (in terms of seniority) of a certain data item. | NUMBER(15) |

${\bf Government Organisation Type}$

An ORGANISATION-TYPE that controls and administers public policy either under a national or international mandate.

| Wrapper Attribute | Description | JC3IEDM Physical Type |
|---|--|--------------------------|
| government-organisation- type-id | The unique value, or set of characters, assigned to represent a specific OBJECT-TYPE and to distinguish it from all other OBJECTTYPEs. | NUMBER(20) |
| government-organisation- type-category-code | The specific value that represents the class of GOVERNMENT-ORGANISATION-TYPE. It serves as a discriminator that partitions GOVERNMENT-ORGANISATION-TYPE into subtypes. | CHAR(6) |
| government-organisation- type-main-activity-code | The specific value that represents the main activity of a GOVERNMENT-ORGANISATION-TYPE. | CHAR(6) |
| creator-id | A value assigned to the row to identify the organisation which created that row. This is referenced by an application level business rule to an | NUMBER(20) |

| | OBJ_ITEM entry with a cat_code = OR and to a corresponding ORG subtype entry. | |
|--------------|---|------------|
| update-seqnr | An absolute sequence number, assigned to represent the validity (in terms of seniority) of a certain data item. | NUMBER(15) |

GroupCharacteristic

A reference to a set of characteristics that may be used for identifying a distinct collection of objects.

| Wrapper Attribute | Description | JC3IEDM Physical Type |
|---|---|--------------------------|
| group-characteristic-id | The unique value, or set of characters, assigned to represent a specific GROUP-CHARACTERISTIC and to distinguish it from all other GROUP-CHARACTERISTICs. | NUMBER(20) |
| group-characteristic-age- group-code | The specific value that identifies the age group in a specific GROUP-CHARACTERISTIC. | CHAR(6) |
| group-characteristic- malady-code | The specific value that identifies the type of ill health, ailment or disease in a specific GROUP-CHARACTERISTIC. | CHAR(6) |
| group-characteristic- malady-transmissibility- indicator-code | The specific value that identifies whether the type of ill health, ailment or disease in a specific GROUP-CHARACTERISTIC is communicable. | CHAR(6) |
| group-characteristic- gender-code | The specific value that identifies the gender in a specific GROUP-CHARACTERISTIC. | CHAR(6) |
| group-characteristic- language-code | The specific value that identifies the language group in a specific GROUP-CHARACTERISTIC. | CHAR(6) |
| group-characteristic- triage-code | The specific value that identifies the triage classification in a specific GROUP-CHARACTERISTIC. | CHAR(6) |
| creator-id | A value assigned to the row to identify the organisation which created that row. This is referenced by an application level business rule to an OBJ_ITEM entry with a cat_code = OR and to a corresponding ORG subtype entry. | NUMBER(20) |
| update-seqnr | An absolute sequence number, assigned to represent the validity (in terms of seniority) of a certain data item. | NUMBER(15) |

GroupOrganisationType

An ORGANISATION-TYPE that is non-formal in nature and classes together its members due to mutual or common circumstances.

| Wrapper Attribute | Description | JC3IEDM Physical Type |
|---|---|--------------------------|
| group-organisation-type- id | The unique value, or set of characters, assigned to represent a specific OBJECT-TYPE and to distinguish it from all other OBJECTTYPEs. | NUMBER(20) |
| group-organisation-type- category-code | The specific value that represents the class of GROUP-ORGANISATION-TYPE. | CHAR(6) |
| creator-id | A value assigned to the row to identify the organisation which created that row. This is referenced by an application level business rule to an | NUMBER(20) |
| | OBJ_ITEM entry with a cat_code = OR and to a corresponding ORG subtype entry. | |
| update-seqnr | An absolute sequence number, assigned to represent the validity (in terms of seniority) of a certain data item. | NUMBER(15) |

HandlingCapability

A CAPABILITY, required for planning, of those FACILITYs and MATERIELs, or FACILITY-TYPEs and EQUIPMENT-TYPEs that are deemed as having the ability to move materiels (raw materials, scrap, semi-finished, and finished) to, through, and from productive processes; in warehouses and storage; and in receiving and shipping areas.

| Wrapper Attribute | Description | JC3IEDM Physical Type |
|---|---|--------------------------|
| handling-capability-id | The unique value, or set of characters, assigned to represent a specific CAPABILITY and to distinguish it from all other CAPABILITYs. | NUMBER(20) |
| handling-capability-cargo- category-code | The specific value that represents the class of cargo subject to the HANDLING-CAPABILITY. | CHAR(6) |
| handling-capability- descriptor-code | The specific value that represents the HANDLING-CAPABILITY that is being quantified. | CHAR(6) |
| handling-capability- action-code | The specific value that represents the type of a specific HANDLING-CAPABILITY. | CHAR(6) |
| creator-id | A value assigned to the row to identify the organisation which created that row. This is referenced by an application level business rule to an OBJ_ITEM entry with a cat_code = OR and to a corresponding ORG subtype entry. | NUMBER(20) |
| update-seqnr | An absolute sequence number, assigned to represent the validity (in terms of seniority) of a certain data item. | NUMBER(15) |

Harbour

A FACILITY that is a restricted body of water, an anchorage, or other limited coastal water area and its water approaches from which and in which shipping operations are projected or supported.

| Wrapper Attribute | Description | JC3IEDM Physical Type |
|---|--|--------------------------|
| harbour-id | The unique value, or set of characters, assigned to represent a specific OBJECT-ITEM and to distinguish it from all other OBJECTITEMs. | NUMBER(20) |
| harbour-airport-near- indicator-code | The specific value that represents whether an airport is near the HARBOUR. | CHAR(6) |
| harbour-approach- channel- depth-dimension | The one-dimensional linear distance representing the depth maintained by dredging and guaranteed by the harbour authority of the specific HARBOUR. | NUMBER(12,3) |
| harbour-biologically- secure-availability- indicator-code | The specific value that represents whether the HARBOUR is capable of supplying biologically secure facilities, to include quarantine facilities. | CHAR(6) |
| harbour-convoy- marshalling-indicator- code | The specific value that represents whether the HARBOUR is capable of supplying convoy-marshalling facilities. | CHAR(6) |
| harbour-day-limit-net- explosive-quantity | The numeric value that represents the maximum net explosive quantity that can be handled at the HARBOUR during the day. The unit of measure is kilogram. | NUMBER(6) |
| harbour-night-limit-net- explosive-quantity | The numeric value that represents the maximum net explosive quantity that can be handled at the HARBOUR during the night. The unit of measure is kilogram. | NUMBER(6) |
| harbour-degaussing- indicator-code | The specific value that represents whether degaussing facilities are available. | CHAR(6) |
| harbour-dirty-ballast- indicator-code | The specific value that represents whether the port has sufficient facilities for receiving oily or chemically contaminated dirty ballast. | CHAR(6) |
| harbour-entrance- restrictions-ice-indicator- code | The specific value that represents whether ice is a natural factor restricting the entrance of vessels into the port. | CHAR(6) |
| harbour-entrance- restrictions-swell- indicator-code | The specific value that represents whether heavy swell is a natural factor restricting the entrance of vessels into the port. | CHAR(6) |
| harbour-entrance- restrictions-text | The character string assigned to represent the factors other than tide, heavy swell, and ice restricting entrance into the port. | VARCHAR(100) |
| harbour-estimated-time- of-arrival-indicator-code | The specific value that represents whether an estimated time of arrival message is required. | CHAR(6) |
| harbour-fire-fighting- | The specific value that represents the class of fire fighting capability available | CHAR(6) |

| capability-code | at a specific HARBOUR. | |
|---|---|---------------|
| harbour-fire-fighting- indicator-code | The specific value that represents whether the HARBOUR is capable of supplying fire-fighting facilities. | CHAR(6) |
| harbour-first-port-of- entry-indicator-code | The specific value that represents whether the port may be used by a vessel that needs to clear foreign goods and personnel through Customs and Immigration. | CHAR(6) |
| harbour-fresh-water- availability-indicator-code | The specific value that represents whether the HARBOUR is capable of providing fresh water. | CHAR(6) |
| harbour-lash-indicator- code | The specific value that represents whether the HARBOUR can support the Lighter Aboard Ship (LASH) transportation system. | CHAR(6) |
| harbour-lighterage- availability-indicator-code | The specific value that represents the possibility for transferring goods from a ship to a wharf or another ship using a boat, usu. flat-bottomed at a specific maritime port. | CHAR(6) |
| harbour-maximum-vessel- draught-dimension | The one-dimensional linear distance representing the maximum draught of vessel that the specific HARBOUR can accommodate. | NUMBER(1 2,3) |
| harbour-maximum-vessel- length-dimension | The one-dimensional linear distance representing the maximum length of vessel that the specific HARBOUR can accommodate. | NUMBER(1 2,3) |
| harbour-maximum-vessel- width-dimension | The one-dimensional linear distance representing the maximum width of vessel that the specific HARBOUR can accommodate. | NUMBER(1 2,3) |
| harbour-mean-tidal- current-rate | The numeric value that denotes the average velocity of the tidal flow at the specific HARBOUR. The unit of measure is kilometres per hour. The specified value must be greater than or equal to 0 (zero). | NUMBER(7, 1) |
| harbour-passenger- handling-indicator-code | The specific value that represents whether the HARBOUR is capable of handling passengers. | CHAR(6) |
| harbour-persistence-code | The specific value that represents whether the HARBOUR is permanent or temporary. | CHAR(6) |
| harbour-overhead-limits- indicator-code | The specific value that represents whether bridge and/or overhead power cables exist. | CHAR(6) |
| harbour-pilotage- availability-indicator-code | The specific value that represents whether a pilot is available at the port. | CHAR(6) |
| harbour-pilotage- requirement-indicator- code | The specific value that represents whether the HARBOUR requires vessels to have a pilot. | CHAR(6) |
| harbour-prevailing-wind- direction-code | The specific value that represents the direction of the wind that most frequently occurs for the specific HARBOUR. | CHAR(6) |
| harbour-prevailing-wind- maximum-speed-code | The specific value that represents the maximum degree of discrimination or resolution for which the prevailing wind speed is stated. | CHAR(6) |
| harbour-prevailing-wind- maximum-speed-rate | The numeric value that denotes the maximum recorded strength of wind at the specific HARBOUR. The unit of measure is kilometres/ hour. The specified value must be greater than or equal to 0 (zero). | NUMBER(4,1) |
| harbour-refuelling- | The specific value that represents whether the HARBOUR has refuelling | CHAR(6) |

| availability-indicator-code | facilities. | |
|--|---|--------------|
| harbour-refuelling- location-text | The character string assigned to represent a statement of the specific refuelling details that relate to the specific HARBOUR. | VARCHAR(255) |
| harbour-refuelling-type- code | The specific value that represents the refuelling means available at the specific HARBOUR. | CHAR(6) |
| harbour-seasonal-detail- text | The character string assigned to represent a statement of the specific seasonal details that relate to the specific HARBOUR. | VARCHAR(255) |
| harbour-shelter-quality- code | The protection provided from wind, sea, and swell in the area where normal port operations are conducted. | CHAR(6) |
| harbour-tanker-facilities- indicator-code | The specific value that represents the availability of facilities to process tankers at a specific HARBOUR. | CHAR(6) |
| harbour-tidal-mean-neap- range-dimension | The one-dimensional linear distance representing the average range just after the first and third quarters of the moon when there is the least difference between high and low water for a specific HARBOUR. | NUMBER(12,3) |
| harbour-tidal-mean- spring-range-dimension | The one-dimensional linear distance representing the average range just after the new and full moon when there is the greatest difference between high and low water for a specific HARBOUR. | NUMBER(12,3) |
| harbour-tidal-text | The character string assigned to represent a statement of the specific tidal details that relate to the specific HARBOUR. | VARCHAR(255) |
| harbour-transit- accommodation-indicator- code | The specific value that represents whether the HARBOUR is capable of supplying transit accommodation facilities. | CHAR(6) |
| harbour-tug-availability- indicator-code | The specific value that represents the availability of tugs at a specific HARBOUR. | CHAR(6) |
| harbour-turning-area- indicator-code | The specific value that represents whether there is a turning basin or other water area available in a specific HARBOUR. | CHAR(6) |
| harbour-vehicle-handling- type-code | The specific types of facilities available at a specified HARBOUR. | CHAR(6) |
| creator-id | A value assigned to the row to identify the organisation which created that row. This is referenced by an application level business rule to an OBJ_ITEM entry with a cat_code = OR and to a corresponding ORG subtype entry. | NUMBER(20) |
| update-seqnr | An absolute sequence number, assigned to represent the validity (in terms of seniority) of a certain data item. | NUMBER(15) |

HarbourType

A FACILITY-TYPE that is a restricted body of water, an anchorage, or other limited coastal water area and its water approaches from which and in which shipping operations are projected or supported.

| Wrapper Attribute | Description | JC3IEDM Physical Type |
|--------------------------------|---|--------------------------|
| harbour-type-id | The unique value, or set of characters, assigned to represent a specific OBJECT-TYPE and to distinguish it from all other OBJECTTYPEs. | NUMBER(20) |
| harbour-type-category- code | The specific value that represents the class of HARBOUR-TYPE. | CHAR(6) |
| creator-id | A value assigned to the row to identify the organisation which created that row. This is referenced by an application level business rule to an OBJ_ITEM entry with a cat_code = OR and to a corresponding ORG subtype entry. | NUMBER(20) |
| update-seqnr | An absolute sequence number, assigned to represent the validity (in terms of seniority) of a certain data item. | NUMBER(15) |

Holding

The quantity of each specific OBJECT-TYPE that is held by, installed in, or included with a specific OBJECT-ITEM.

| Wrapper Attribute | Description | JC3IEDM Physical Type |
|-------------------------------------|---|--------------------------|
| object-item-id | The unique value, or set of characters, assigned to represent a specific OBJECT-ITEM and to distinguish it from all other OBJECTITEMs. | NUMBER(20) |
| object-type-id | The unique value, or set of characters, assigned to represent a specific OBJECT-ITEM and to distinguish it from all other OBJECTITEMs. | NUMBER(20) |
| holding-index | The unique value, or set of characters, assigned to represent a specific HOLDING for a specific OBJECT-ITEM and a specific OBJECT-TYPE and to distinguish it from all other HOLDINGs for that OBJECT-ITEM and that OBJECT-TYPE. | NUMBER(20) |
| holding-operational- count | The integer value representing the number of specific OBJECT- TYPEs a specific OBJECT-ITEM has available for operations. | NUMBER(9) |
| holding-total-quantity | The numeric value representing the total quantity, to include reserves, of specific OBJECT-TYPEs physically held by a specific OBJECT-ITEM. The unit of measure is derived from the OBJECT-TYPE specification. | NUMBER(9) |
| holding-on-hand-quantity | The numeric value representing the quantity of specific OBJECT- TYPEs physically held on-hand, not including reserves, by a specific OBJECT-ITEM. | NUMBER(9) |
| holding-required-total- quantity | The numeric value representing the total quantity of specific OBJECT-TYPEs required to be held on-hand and in reserve by a specific OBJECT- | NUMBER(9) |

| | ITEM to meet the NATO assigned task in accordance with Force Standards or established mission requirements. | |
|--|---|------------|
| holding-required-on- hand-quantity | The numeric value representing the quantity of specific OBJECT- TYPEs, not including reserves, required to be held on-hand by a specific OBJECT-ITEM in accordance with Force Standards or established mission requirements. | NUMBER(9) |
| holding-required- calculation-method-code | The specific value that represents the required stocks calculation method used for the count of OBJECT-TYPEs in a specific HOLDING. | CHAR(6) |
| reporting-data-id | The unique value, or set of characters, assigned to represent a specific OBJECT-ITEM and to distinguish it from all other OBJECTITEMs. | NUMBER(20) |
| creator-id | A value assigned to the row to identify the organisation which created that row. This is referenced by an application level business rule to an OBJ_ITEM entry with a cat_code = OR and to a corresponding ORG subtype entry. | NUMBER(20) |
| update-seqnr | An absolute sequence number, assigned to represent the validity (in terms of seniority) of a certain data item. | NUMBER(15) |

HoldingTransfer

The specification of the OBJECT-TYPE quantity expected to be added to or subtracted from a specific HOLDING.

| Wrapper Attribute | Description | JC3IEDM Physical Type |
|---|--|--------------------------|
| object-item-id | The unique value, or set of characters, assigned to represent a specific OBJECT-ITEM and to distinguish it from all other OBJECTITEMs. | NUMBER(20) |
| object-type-id | The unique value, or set of characters, assigned to represent a specific OBJECT-ITEM and to distinguish it from all other OBJECTITEMs. | NUMBER(20) |
| holding-index | The unique value, or set of characters, assigned to represent a specific OBJECT-ITEM and to distinguish it from all other OBJECTITEMs. | NUMBER(20) |
| holding-transfer-index | The unique value, or set of characters, assigned to represent a specific HOLDING-TRANSFER for a specific HOLDING and to distinguish it from all other HOLDING-TRANSFERs for that HOLDING. | NUMBER(20) |
| holding-transfer-reason- code | The specific value that characterises the basis for a specific HOLDING-TRANSFER. | CHAR(6) |
| holding-transfer-quantity | The numeric value representing the quantity of specific OBJECT- TYPE involved in a specific HOLDING-TRANSFER. A negative quantity decreases the HOLDING and a positive quantity increases the HOLDING. | NUMBER(9) |
| holding-transfer- corresponding-object- item-id | The unique value, or set of characters, assigned to represent a specific OBJECT-ITEM and to distinguish it from all other OBJECTITEMs. | NUMBER(20) |
| reporting-data-id | The unique value, or set of characters, assigned to represent a specific OBJECT-ITEM and to distinguish it from all other OBJECTITEMs. | NUMBER(20) |
| creator-id | A value assigned to the row to identify the organisation which created that row. This is referenced by an application level business rule to an OBJ ITEM entry with a cat code = OR and to a corresponding ORG | NUMBER(20) |

| | subtype entry. | |
|--------------|---|------------|
| update-seqnr | An absolute sequence number, assigned to represent the validity (in terms of seniority) of a certain data item. | NUMBER(15) |

Icing

A METEOROLOGIC-FEATURE that specifies the accumulation of frozen water on stationary or moving surfaces.

| Wrapper Attribute | Description | JC3IEDM Physical Type |
|-----------------------------------|---|--------------------------|
| icing-id | The unique value, or set of characters, assigned to represent a specific OBJECT-ITEM and to distinguish it from all other OBJECTITEMs. | NUMBER(20) |
| icing-category-code | The specific value that represents the class of a particular ICING. | CHAR(6) |
| icing-severity-qualifier- code | The specific value that represents the severity of a particular ICING. | CHAR(6) |
| creator-id | A value assigned to the row to identify the organisation which created that row. This is referenced by an application level business rule to an OBJ_ITEM entry with a cat_code = OR and to a corresponding ORG subtype entry. | NUMBER(20) |
| update-seqnr | An absolute sequence number, assigned to represent the validity (in terms of seniority) of a certain data item. | NUMBER(15) |

InstrumentLandingSystem

A MATERIEL that provides aircraft with horizontal and vertical guidance just before landing and during landing, and at certain fixed points, indicates the distance to the reference point of landing.

| Wrapper Attribute | Description | JC3IEDM Physical Type |
|--|--|--------------------------|
| instrument-landing- system-id | The unique value, or set of characters, assigned to represent a specific OBJECT-ITEM and to distinguish it from all other OBJECTITEMs. | NUMBER(20) |
| instrument-landing- system-beam-width- dimension | The one-dimensional linear distance representing the extreme horizontal distance measured from side to side and perpendicular to the central axis of the main beam coil of a specific localiser. | NUMBER(12,3) |
| instrument-landing- system-glide-path-angle | The rotational measurement from the horizontal plane to the glide path, where the positive angle is vertically upward. | NUMBER(7,4) |
| instrument-landing- system-magnetic- variation-angle | The rotational measurement of the angular difference between true north and magnetic north. | NUMBER(7,4) |
| instrument-landing- system-slaved-variation- | The rotational measurement of the fixed value of magnetic variation applied to true direction to obtain the magnetic values for radials, courses | NUMBER(7,4) |

| angle | and headings. | |
|---|---|--------------|
| instrument-landing- system-bearing-angle | The rotational measurement clockwise from true North to the localiser used for final approach guidance. | NUMBER(7,4) |
| instrument-landing- system-threshold- crossing-height- dimension | The one-dimensional linear distance representing the height above the landing threshold on a normal glide path. | NUMBER(12,3) |
| instrument-landing- system-localiser- distance-dimension | The one-dimensional linear distance representing the extreme horizontal distance measured perpendicular from the end of the runway to the localiser antenna position. | NUMBER(12,3) |
| instrument-landing- system-distance- measuring-equipment- distance-dimension | The one-dimensional linear distance representing the distance between the distance measuring equipment and the associated landing threshold. | NUMBER(12,3) |
| creator-id | A value assigned to the row to identify the organisation which created that row. This is referenced by an application level business rule to an OBJ_ITEM entry with a cat_code = OR and to a corresponding ORG subtype entry. | NUMBER(20) |
| update-seqnr | An absolute sequence number, assigned to represent the validity (in terms of seniority) of a certain data item. | NUMBER(15) |

Jetty

A FACILITY that is a platform that may be fixed or floating extending from a shore, normally attached to a wharf or the shore, and which allows access to a vessel lying alongside, used to secure, protect and provide landing and docking for vessels.

| Wrapper Attribute | Description | JC3IEDM Physical Type |
|---|--|--------------------------|
| jetty-id | The unique value, or set of characters, assigned to represent a specific OBJECT-ITEM and to distinguish it from all other OBJECTITEMs. | NUMBER(20) |
| jetty-day-limit-net- explosive-quantity | The numeric value that represents the maximum net explosive quantity that can be handled at the JETTY during the day. The unit of measure is kilogram. | NUMBER(6) |
| jetty-maximum- deadweight-tonnage- quantity | The numeric value that represents the maximum deadweight tonnage for a vessel at the specific JETTY. The unit of measure is metric ton. | NUMBER(9) |
| jetty-maximum-draught- dimension | The one-dimensional linear distance representing the maximum draught of vessel that the specific JETTY can accommodate. | NUMBER(12,3) |
| jetty-night-limit-net- explosive-quantity | The numeric value that represents the maximum net explosive quantity that can be handled at the JETTY during the night. The unit of measure is kilogram. | NUMBER(6) |
| jetty-rail-capacity-count | The integer value that represents the maximum number of goods/ freight | NUMBER(6) |

| | cars that the JETTY can accommodate at the same time. | |
|---|---|--------------|
| jetty-rail-served- indicator-code | The specific value that represents whether the JETTY has railway facilities. | CHAR(6) |
| jetty-vessel-maximum- beam-dimension | The one-dimensional linear distance representing the maximum beam or width of vessel that the specific JETTY can accommodate. | NUMBER(12,3) |
| creator-id | A value assigned to the row to identify the organisation which created that row. This is referenced by an application level business rule to an | NUMBER(20) |
| | OBJ_ITEM entry with a cat_code = OR and to a corresponding ORG subtype entry. | |
| update-seqnr | An absolute sequence number, assigned to represent the validity (in terms of seniority) of a certain data item. | NUMBER(15) |

Light

A METEOROLOGIC-FEATURE that specifies the availability of natural illumination by type and time.

| Wrapper Attribute | Description | JC3IEDM Physical Type |
|-----------------------|---|--------------------------|
| light-id | The unique value, or set of characters, assigned to represent a specific OBJECT-ITEM and to distinguish it from all other OBJECTITEMs. | NUMBER(20) |
| light-category-code | The specific value that represents the class of LIGHT. | CHAR(6) |
| light-up-datetime | The character string representing a point in time that designates the time of day that marks the beginning of the period of effectiveness of the specified type of LIGHT. | CHAR(18) |
| light-down-datetime | The character string representing a point in time that designates the time of day that marks the end of the period of effectiveness of the specified type of LIGHT. | CHAR(18) |
| light-moon-phase-code | The specific value that represents the phase of the moon for a specific LIGHT. | CHAR(6) |
| creator-id | A value assigned to the row to identify the organisation which created that row. This is referenced by an application level business rule to an OBJ_ITEM entry with a cat_code = OR and to a corresponding ORG subtype entry. | NUMBER(20) |
| update-seqnr | An absolute sequence number, assigned to represent the validity (in terms of seniority) of a certain data item. | NUMBER(15) |

Line

A LOCATION that is defined by two or more POINTs connected by one-dimensional line segments in an ordered sequence.

| Wrapper Attribute | Description | JC3IEDM Physical Type |
|-------------------|---|--------------------------|
| line-id | The unique value, or set of characters, assigned to represent a specific LOCATION and to distinguish it from all other LOCATIONs. | NUMBER(20) |
| creator-id | A value assigned to the row to identify the organisation which created that row. This is referenced by an application level business rule to an OBJ_ITEM entry with a cat_code = OR and to a corresponding ORG subtype entry. | NUMBER(20) |
| update-seqnr | An absolute sequence number, assigned to represent the validity (in terms of seniority) of a certain data item. | NUMBER(15) |

LinePoint

A specification of one of an ordered sequence of POINTs used to define the specific LINE.

| Wrapper Attribute | Description | JC3IEDM Physical Type |
|---------------------------------|---|--------------------------|
| line-id | The unique value, or set of characters, assigned to represent a specific LOCATION and to distinguish it from all other LOCATIONs. | NUMBER(20) |
| line-point-index | The unique value, or set of characters, assigned to represent a specific LINE-POINT for a specific LINE and to distinguish it from all other LINE-POINTs for that LINE. | NUMBER(20) |
| line-point-sequence- ordinal | The integer value that indicates the relative order of a LINE-POINT among the set of LINE-POINTs associated with a specific LINE. | NUMBER(6) |
| line-point-point-id | The unique value, or set of characters, assigned to represent a specific LOCATION and to distinguish it from all other LOCATIONs. | NUMBER(20) |
| creator-id | A value assigned to the row to identify the organisation which created that row. This is referenced by an application level business rule to an OBJ_ITEM entry with a cat_code = OR and to a corresponding ORG subtype entry. | NUMBER(20) |
| update-seqnr | An absolute sequence number, assigned to represent the validity (in terms of seniority) of a certain data item. | NUMBER(15) |

LiquidBodyStatus

A GEOGRAPHIC-FEATURE-STATUS that is a record of condition of a specific liquid body.

| Wrapper Attribute | Description | JC3IEDM Physical Type |
|---|--|--------------------------|
| liquid-body-status-id | The unique value, or set of characters, assigned to represent a specific OBJECT-ITEM and to distinguish it from all other OBJECTITEMs. | NUMBER(20) |
| object-item-status-index | The unique value, or set of characters, assigned to represent a specific OBJECT-ITEM and to distinguish it from all other OBJECTITEMs. | NUMBER(20) |
| liquid-body-status- bottom-current-rate | The numeric value that denotes the rate of the liquid movement at the bottom surface of the sea. The unit of measure is knots. The specified value must be greater than or equal to 0 (zero). | NUMBER(4, 1) |
| liquid-body-status- thermal-layer-depth- quantity | The numeric value that represents the distance below the liquid surface where the distinct interface between surface waters and cooler waters; regions between warmer upper layer (epilimnion) and the lower cold layer (hypolimnion) of the liquid where temperature declines abruptly (1 degree C or more per meter) with increasing depth. The unit of measure is metres. | NUMBER(4) |
| liquid-body-status-tidal- stream-rate | The numeric value that represents the horizontal water movements due to tidal forcing. The unit of measure is knots. The specified value must be greater than or equal to 0 (zero). | NUMBER(4,1) |
| liquid-body-status- underwater-visibility- quantity | The numeric value that represents the distance at which an object disappears given the ambient light, suspended organic and inorganic particulate measure, dissolved substances, plankton and the waters molecular structure. The unit of measure is metres. | NUMBER(4) |
| creator-id | A value assigned to the row to identify the organisation which created that row. This is referenced by an application level business rule to an OBJ_ITEM entry with a cat_code = OR and to a corresponding ORG subtype entry. | NUMBER(20) |

LiquidSurfaceStatus

A GEOGRAPHIC-FEATURE-STATUS that is a record of condition of a specific liquid surface.

| Wrapper Attribute | Description | JC3IEDM Physical Type |
|--|---|--------------------------|
| liquid-surface-status-id | The unique value, or set of characters, assigned to represent a specific OBJECT-ITEM and to distinguish it from all other OBJECTITEMs. | NUMBER(20) |
| object-item-status- index | The unique value, or set of characters, assigned to represent a specific OBJECT-ITEM and to distinguish it from all other OBJECTITEMs. | NUMBER(20) |
| liquid-surface-status- sea-state-code | The specific value that represents a range of wave heights on a specific liquid surface. | CHAR(6) |
| liquid-surface-status- surface-condition-code | The specific value that represents the physical status of a liquid surface area. | CHAR(6) |
| liquid-surface-status- wave-direction-code | The specific value that represents the direction of waves in a specific liquid surface. | CHAR(6) |
| creator-id | A value assigned to the row to identify the organisation which created that row. This is referenced by an application level business rule to an OBJ_ITEM entry with a cat_code = OR and to a corresponding ORG subtype entry. | NUMBER(20) |
| update-seqnr | An absolute sequence number, assigned to represent the validity (in terms of seniority) of a certain data item. | NUMBER(15) |

Location

A specification of position and geometry with respect to a specified horizontal frame of reference and a vertical distance measured from a specified datum.

| Wrapper Attribute | Description | JC3IEDM Physical Type |
|------------------------|--|--------------------------|
| location-id | The unique value, or set of characters, assigned to represent a specific LOCATION and to distinguish it from all other LOCATIONs. | NUMBER(20) |
| location-category-code | The specific value that represents a class of LOCATION. It serves as a discriminator that partitions LOCATION into subtypes. | CHAR(6) |
| creator-id | A value assigned to the row to identify the organisation which created that row. This is referenced by an application level business rule to an OBJ_ITEM entry with a cat_code = OR and to a corresponding ORG | NUMBER(20) |
| | subtype entry. | |

| update-seqnr | An absolute sequence number, assigned to represent the validity (in terms of | NUMBER(15) |
|--------------|--|------------|
| | seniority) of a certain data item. | |

MaintenanceCapability

A CAPABILITY, required for planning, of those FACILITYS, MATERIELS, ORGANISATIONS and PERSONS or FACILITY-TYPES, EQUIPMENT-TYPES, ORGANISATION-TYPES, and PERSON-TYPES that are deemed as having the ability to provide a range of activities required to restore or maintain operational usage.

| Wrapper Attribute | Description | JC3IEDM Physical Type |
|--|---|--------------------------|
| maintenance- capability-id | The unique value, or set of characters, assigned to represent a specific CAPABILITY and to distinguish it from all other CAPABILITYs. | NUMBER(20) |
| maintenance- capability-category- code | The specific value that represents the class of MAINTENANCE-CAPABILITY. | CHAR(6) |
| maintenance- capability- station-count | The integer value representing the number of operational maintenance stations, fully outfitted with the necessary equipment and maintenance personnel, available for the purpose of repairing and servicing materiel. | NUMBER(4) |
| maintenance- capability-level-code | The specific value that represents the extent of repairs or servicing that can be accomplished. | CHAR(6) |
| creator-id | A value assigned to the row to identify the organisation which created that row. This is referenced by an application level business rule to an OBJ_ITEM entry with a cat_code = OR and to a corresponding ORG subtype entry. | NUMBER(20) |
| update-seqnr | An absolute sequence number, assigned to represent the validity (in terms of seniority) of a certain data item. | NUMBER(15) |

MaritimeEquipmentType

An EQUIPMENT-TYPE that is designed to be used in a maritime environment.

| Wrapper Attribute | Description | JC3IEDM Physical Type |
|---|--|--------------------------|
| maritime-equipment-type- id | The unique value, or set of characters, assigned to represent a specific OBJECT-TYPE and to distinguish it from all other OBJECTTYPEs. | NUMBER(20) |
| maritime-equipment-type- category-code | The specific value that represents the class of MARITIME-EQUIPMENT-TYPE. | CHAR(6) |

| maritime-equipment-type- subcategory-code | The specific value that represents the detailed class of MARITIME-EQUIPMENT-TYPE. | CHAR(6) |
|--|---|------------|
| creator-id | A value assigned to the row to identify the organisation which created that row. This is referenced by an application level business rule to an OBJ_ITEM entry with a cat_code = OR and to a corresponding ORG subtype entry. | NUMBER(20) |
| update-seqnr | An absolute sequence number, assigned to represent the validity (in terms of seniority) of a certain data item. | NUMBER(15) |

Materiel

An OBJECT-ITEM that is equipment, apparatus or supplies of military interest without distinction as to its application for administrative or combat purposes.

| Wrapper Attribute | Description | JC3IEDM Physical Type |
|--|---|--------------------------|
| materiel-id | The unique value, or set of characters, assigned to represent a specific OBJECT-ITEM and to distinguish it from all other OBJECTITEMs. | NUMBER(20) |
| materiel-category-code | The specific value that represents the class of MATERIEL. It serves as a discriminator that partitions MATERIEL into subtypes. | CHAR(6) |
| materiel-serial-number- identification-text | The character string assigned to represent a specific MATERIEL. | VARCHAR(50) |
| materiel-lot-identification- text | The character string assigned to represent a specific production of a specific MATERIEL. | VARCHAR(100) |
| materiel-hull-number-text | The character string assigned to represent the number assigned to a specific vessel, which when associated with a specific hull type or ship type, uniquely identifies that vessel. | VARCHAR(15) |
| materiel-mine-requisition- case-number-text | The character string assigned to represent the book/record keeping number to keep track of individual mines. | VARCHAR(15) |
| creator-id | A value assigned to the row to identify the organisation which created that row. This is referenced by an application level business rule to an OBJ_ITEM entry with a cat_code = OR and to a corresponding ORG subtype entry. | NUMBER(20) |
| update-seqnr | An absolute sequence number, assigned to represent the validity (in terms of seniority) of a certain data item. | NUMBER(15) |

MaterielStatus

An OBJECT-ITEM-STATUS that is a record of condition of a specific MATERIEL.

| Wrapper Attribute | Description | JC3IEDM Physical Type |
|---|---|--------------------------|
| materiel-status-id | The unique value, or set of characters, assigned to represent a specific OBJECT-ITEM and to distinguish it from all other OBJECTITEMs. | NUMBER(20) |
| object-item-status-index | The unique value, or set of characters, assigned to represent a specific OBJECT-ITEM and to distinguish it from all other OBJECTITEMs. | NUMBER(20) |
| materiel-status-category- code | The specific value that represents the class of MATERIEL-STATUS. It serves as a discriminator that partitions MATERIEL-STATUS into subtypes. | CHAR(6) |
| materiel-status-body- colour-code | The specific value that represents the current colour scheme of a specific MATERIEL. | CHAR(6) |
| materiel-status-marking- code | The specific value that represents the type of marking of a specific MATERIEL. | CHAR(6) |
| materiel-status-marking- colour-code | The specific value that represents the colour of the markings of a specific MATERIEL. | CHAR(6) |
| materiel-status- demolition-status-code | The specific value that represents the status of a specific MATERIEL destined for demolition. | CHAR(6) |
| materiel-status-imo- compliant-indicator-code | The specific value that indicates whether a vessel complies with International Maritime Organisation standards. | CHAR(6) |
| materiel-status- operational-status-code | The specific value that represents the operational status of a specific MATERIEL. | CHAR(6) |
| materiel-status- operational-status- qualifier-code | The specific value that represents the qualification of the operational status of a specific MATERIEL. | CHAR(6) |
| materiel-status- operational- status-mode- code | The specific value that represents the firepower or mobility or communications degradation of a specific MATERIEL. | CHAR(6) |
| materiel-status-reserve- indicator-code | The specific value that represents whether a specific MATERIEL has been placed in reserve. | CHAR(6) |
| materiel-status-safety- status-code | The specific value that represents the arming state of a specific MATERIEL that is a weapon or ammunition. | CHAR(6) |
| materiel-status-usage- status-code | The specific value that represents the usage of a specific MATERIEL. | CHAR(6) |
| materiel-status-buoy- malfunction-code | The specific value that represents the type of malfunction of a buoy. | CHAR(6) |
| creator-id | A value assigned to the row to identify the organisation which created that row. This is referenced by an application level business rule to an OBJ_ITEM entry with a cat_code = OR and to a corresponding ORG subtype entry. | NUMBER(20) |
| update-seqnr | An absolute sequence number, assigned to represent the validity (in terms of seniority) of a certain data item. | NUMBER(15) |

MaterielType

An OBJECT-TYPE that represents equipment, apparatus or supplies of military interest without distinction to its application for administrative or combat purposes.

| Wrapper Attribute | Description | JC3IEDM Physical Type |
|--|---|--------------------------|
| materiel-type-id | The unique value, or set of characters, assigned to represent a specific OBJECT-TYPE and to distinguish it from all other OBJECTTYPEs. | NUMBER(20) |
| materiel-type-category- code | The specific value that represents the class of MATERIEL-TYPE. It serves as a discriminator that partitions MATERIEL-TYPE into subtypes. | CHAR(6) |
| materiel-type-reportable- item-text | The character string assigned to represent a specific MATERIEL- TYPE, selected from the Reportable Item Code list issued by NATO. | VARCHAR(6) |
| materiel-type-stock- number-text | The character string assigned to represent a specific MATERIEL- TYPE. | VARCHAR(15) |
| materiel-type-supply- class-code | The specific value that represents the NATO supply class of MATERIEL-TYPE. | CHAR(6) |
| materiel-type-issuing- height-dimension | The one-dimensional linear distance representing the maximum distance measured perpendicular to the base plane of the specific MATERIEL-TYPE when it is prepared for shipment or storage. | NUMBER(12,3) |
| materiel-type-issuing- length-dimension | The one-dimensional linear distance representing the maximum distance measured from end to end and parallel to the central axis of specific MATERIEL-TYPE when it is prepared for shipment or storage. | NUMBER(12,3) |
| materiel-type-issuing- width-dimension | The one-dimensional linear distance representing the maximum distance measured from side to side and perpendicular to the central axis of a specific MATERIEL-TYPE when it is prepared for shipment or storage. | NUMBER(12,3) |
| creator-id | A value assigned to the row to identify the organisation which created that row. This is referenced by an application level business rule to an OBJ_ITEM entry with a cat_code = OR and to a corresponding ORG subtype entry. | NUMBER(20) |
| update-seqnr | An absolute sequence number, assigned to represent the validity (in terms of seniority) of a certain data item. | NUMBER(15) |

MedicalFacilityStatus

A FACILITY-STATUS that is a record of condition of a specific medical facility.

| Wrapper Attribute | Description | JC3IEDM Physical Type |
|--|---|--------------------------|
| medical-facility-status-id | The unique value, or set of characters, assigned to represent a specific OBJECT-ITEM and to distinguish it from all other OBJECTITEMs. | NUMBER(20) |
| object-item-status-index | The unique value, or set of characters, assigned to represent a specific OBJECT-ITEM and to distinguish it from all other OBJECTITEMs. | NUMBER(20) |
| medical-facility-status- surgery-backlog-duration | The numeric value that represents a quantity of time in milliseconds for the estimated period of effectiveness for performing pending surgeries for a specific MEDICAL-FACILITY-STATUS. | CHAR(19) |
| creator-id | A value assigned to the row to identify the organisation which created that row. This is referenced by an application level business rule to an OBJ_ITEM entry with a cat_code = OR and to a corresponding ORG subtype entry. | NUMBER(20) |
| update-seqnr | An absolute sequence number, assigned to represent the validity (in terms of seniority) of a certain data item. | NUMBER(15) |

MedicalFacilityStatusCasualtyBedOccupancy

The count of bed occupancy according to specified source grouping for a specific MEDICAL-FACILITY-STATUS.

| Wrapper Attribute | Description | JC3IEDM Physical Type |
|---|---|--------------------------|
| medical-facility-status-id | The unique value, or set of characters, assigned to represent a specific OBJECT-ITEM and to distinguish it from all other OBJECTITEMs. | NUMBER(20) |
| object-item-status-index | The unique value, or set of characters, assigned to represent a specific OBJECT-ITEM and to distinguish it from all other OBJECTITEMs. | NUMBER(20) |
| medical-facility-status- casualty-bed-occupancy- index | The unique value, or set of characters, assigned to represent a specific MEDICAL-FACILITY-STATUS-CASUALTY-BEDOCCUPANCY for a specific FACILITY and a specific OBJECTITEM-STATUS and to distinguish it from all other instances of MEDICAL-FACILITY-STATUS-CASUALTY-BED-OCCUPANCY for that FACILITY and that OBJECT-ITEM-STATUS. | NUMBER(20) |
| medical-facility-status- casualty-bed-occupancy- group-code | The specific value that represents the categorisation of casualties in a specific MEDICAL-FACILITY-STATUS-CASUALTY-BED-OCCUPANCY. | CHAR(6) |
| medical-facility-status- | The integer value representing the aggregated number of beds that are | NUMBER(6) |

| casualty-bed-occupancy- | occupied by the specified group in a specific MEDICAL- FACILITY-STATUS-CASUALTY-BED-OCCUPANCY. | |
|-------------------------|---|------------|
| creator-id | A value assigned to the row to identify the organisation which created that row. This is referenced by an application level business rule to an OBJ_ITEM entry with a cat_code = OR and to a corresponding ORG subtype entry. | NUMBER(20) |
| update-seqnr | An absolute sequence number, assigned to represent the validity (in terms of seniority) of a certain data item. | NUMBER(15) |

${\bf Medical Facility Status Interval Casual ty Group}$

A MEDICAL-FACILITY-STATUS that specifies the count of deaths and completed surgeries for each of specified groups during the period defined by the effective beginning and ending datetimes stipulated through REPORTING-DATA.

| Wrapper Attribute | Description | JC3IEDM Physical Type |
|---|---|--------------------------|
| medical-facility-status-id | The unique value, or set of characters, assigned to represent a specific OBJECT-ITEM and to distinguish it from all other OBJECTITEMs. | NUMBER(20) |
| object-item-status-index | The unique value, or set of characters, assigned to represent a specific OBJECT-ITEM and to distinguish it from all other OBJECTITEMs. | NUMBER(20) |
| medical-facility-status- interval-casualty-group- index | The unique value, or set of characters, assigned to represent a specific MEDICAL-FACILITY-STATUS-INTERVAL-CASUALTYGROUP for a specific FACILITY and a specific OBJECT-ITEMSTATUS and to distinguish it from all other instances of MEDICALFACILITY-STATUS-INTERVAL-CASUALTY-GROUPs for that FACILITY and that OBJECT-ITEM-STATUS. | NUMBER(20) |
| medical-facility-status- interval-casualty-group- code | The specific value that represents the categorisation of casualties in a specific MEDICAL-FACILITY-STATUS-INTERVALCASUALTY-GROUP. | CHAR(6) |
| medical-facility-status- interval-casualty-group- completed-surgery-count | The integer value representing the number of completed surgeries for casualties in the specified group in a specific MEDICALFACILITY-STATUS-INTERVAL-CASUALTY-GROUP. | NUMBER(6) |
| medical-facility-status- interval-casualty-group- death-count | The integer value representing the number of deceased casualties in the specified group in a specific MEDICAL-FACILITY-STATUSINTERVAL-CASUALTY-GROUP. | NUMBER(6) |
| creator-id | A value assigned to the row to identify the organisation which created that row. This is referenced by an application level business rule to an OBJ_ITEM entry with a cat_code = OR and to a corresponding ORG subtype entry. | NUMBER(20) |
| update-seqnr | An absolute sequence number, assigned to represent the validity (in terms of seniority) of a certain data item. | NUMBER(15) |

MedicalFacilityStatusIntervalCasualtyType

A MEDICAL-FACILITY-STATUS that specifies the count of casualty arrivals and admissions in each of specified groups according to specified medical classification during the period defined by the effective beginning and ending datetimes stipulated through REPORTING-DATA.

| Wrapper Attribute | Description | JC3IEDM Physical Type |
|---|--|--------------------------|
| medical-facility-status-id | The unique value, or set of characters, assigned to represent a specific OBJECT-ITEM and to distinguish it from all other OBJECTITEMs. | NUMBER(20) |
| object-item-status-index | The unique value, or set of characters, assigned to represent a specific OBJECT-ITEM and to distinguish it from all other OBJECTITEMs. | NUMBER(20) |
| medical-facility-status- interval-casualty-type- index | The unique value, or set of characters, assigned to represent a specific MEDICAL-FACILITY-STATUS-INTERVAL-CASUALTYTYPE for a specific FACILITY and a specific OBJECT-ITEMSTATUS and to distinguish it from all other instances of MEDICALFACILITY-STATUS-INTERVAL-CASUALTY-TYPE for that FACILITY and that OBJECT-ITEM-STATUS. | NUMBER(20) |
| medical-facility-status- interval-casualty-type- code | The specific value that represents the categorisation of casualties according to the type of illness or injury in a specific MEDICAL- FACILITY-STATUS-INTERVAL-CASUALTY-TYPE. | CHAR(6) |
| medical-facility-status- interval-casualty-type- arrival-count | The integer value representing the number of new casualties of the specified type in a specific MEDICAL-FACILITY-STATUSINTERVAL-CASUALTY-TYPE. | NUMBER(6) |
| medical-facility-status- interval-casualty-type- admitted-count | The integer value representing the number of admitted casualties of the specified type in a specific MEDICAL-FACILITY-STATUS-INTERVAL-CASUALTY-TYPE. | NUMBER(6) |
| creator-id | A value assigned to the row to identify the organisation which created that row. This is referenced by an application level business rule to an OBJ_ITEM entry with a cat_code = OR and to a corresponding ORG subtype entry. | NUMBER(20) |
| update-seqnr | An absolute sequence number, assigned to represent the validity (in terms of seniority) of a certain data item. | NUMBER(15) |

MedicalFacilityStatusIntervalEvacuation

A MEDICAL-FACILITY-STATUS that specifies the count of casualties evacuated in each of specified groups according to the intended destination during the period defined by the effective beginning and ending datetimes stipulated through REPORTING-DATA.

| Wrapper Attribute | Description | JC3IEDM Physical Type |
|--|---|--------------------------|
| medical-facility-status-id | The unique value, or set of characters, assigned to represent a specific OBJECT-ITEM and to distinguish it from all other OBJECTITEMs. | NUMBER(20) |
| object-item-status-index | The unique value, or set of characters, assigned to represent a specific OBJECT-ITEM and to distinguish it from all other OBJECTITEMs. | NUMBER(20) |
| medical-facility-status- interval-evacuation-index | The unique value, or set of characters, assigned to represent a specific MEDICAL-FACILITY-STATUS-INTERVAL-EVACUATION for a specific FACILITY and a specific OBJECT-ITEM-STATUS and to distinguish it from all other instances of MEDICAL-FACILITY STATUS-INTERVAL-EVACUATION for that FACILITY and that OBJECT-ITEM-STATUS. | NUMBER(20) |
| medical-facility-status- interval-evacuation- destination-code | The specific value that represents the disposition of casualties according to the evacuation destination in a specific MEDICALFACILITY-STATUS-INTERVAL-EVACUATION. | CHAR(6) |
| medical-facility-status- interval-evacuation-count | The integer value representing the number of casualties that have been evacuated to the specified destination in a specific MEDICALFACILITY-STATUS-INTERVAL-EVACUATION. | NUMBER(6) |
| creator-id | A value assigned to the row to identify the organisation which created that row. This is referenced by an application level business rule to an OBJ_ITEM entry with a cat_code = OR and to a corresponding ORG subtype entry. | NUMBER(20) |
| update-seqnr | An absolute sequence number, assigned to represent the validity (in terms of seniority) of a certain data item. | NUMBER(15) |

MedicalFacilityStatusPendingCasualtyEvacuation

The count of pending evacuees in each group according to the intended destination for a specific MEDICAL-FACILITY-STATUS.

| Wrapper Attribute | Description | JC3IEDM Physical Type |
|--|---|--------------------------|
| medical-facility-status-id | The unique value, or set of characters, assigned to represent a specific OBJECT-ITEM and to distinguish it from all other OBJECTITEMs. | NUMBER(20) |
| object-item-status-index | The unique value, or set of characters, assigned to represent a specific OBJECT-ITEM and to distinguish it from all other OBJECTITEMs. | NUMBER(20) |
| medical-facility-status- pending-casualty- evacuation-index | The unique value, or set of characters, assigned to represent a specific MEDICAL-FACILITY-STATUS-PENDING-CASUALTY-EVACUATION for a specific FACILITY and a specific OBJECT-ITEM-STATUS and to distinguish it from all other instances of MEDICAL-FACILITY-STATUS-PENDING-CASUALTY-EVACUATION for that FACILITY and that OBJECT-ITEM-STATUS. | NUMBER(20) |
| medical-facility-status- pending-casualty- evacuation-destination- code | The specific value that represents the destination of casualties awaiting evacuation in a specific MEDICAL-FACILITY-STATUSPENDING-CASUALTY-EVACUATION. | CHAR(6) |
| medical-facility-status- pending-casualty- evacuation-sitting-count | The integer value representing the aggregated number of casualties to be evacuated that are capable of sitting in a specific MEDICAL-FACILITY-STATUS-PENDING-CASUALTYEVACUATION. | NUMBER(6) |
| medical-facility-status- pending-casualty- evacuation-stretcher- count | The integer value representing the aggregated number of casualties that must be evacuated using stretchers in a specific MEDICAL-FACILITY-STATUS-PENDING-CASUALTYEVACUATION. | NUMBER(6) |
| creator-id | A value assigned to the row to identify the organisation which created that row. This is referenced by an application level business rule to an OBJ_ITEM entry with a cat_code = OR and to a corresponding ORG subtype entry. | NUMBER(20) |
| update-seqnr | An absolute sequence number, assigned to represent the validity (in terms of seniority) of a certain data item. | NUMBER(15) |

MedicalFacilityStatusPendingSurgery

The count of pending surgeries according to specified triage grouping for a specific MEDICAL-FACILITY-STATUS

JC3IEDM Physical Wrapper Attribute **Description Type** NUMBER(20) medical-facility-status-id The unique value, or set of characters, assigned to represent a specific OBJECT-ITEM and to distinguish it from all other OBJECT-ITEMs. object-item-status-index The unique value, or set of characters, assigned to represent a specific NUMBER(20) OBJECT-ITEM and to distinguish it from all other OBJECT-ITEMs. NUMBER(20) medical-facility-status-The unique value, or set of characters, assigned to represent a specific pending-surgery-index MEDICAL-FACILITY-STATUS-PENDING-SURGERY for a specific FACILITY and a specific OBJECT-ITEM-STATUS and to distinguish it from all other instances of MEDICAL-FACILITYSTATUS-PENDING-SURGERY for that FACILITY and that OBJECT-ITEM-STATUS. medical-facility-status-The specific value that represents the categorisation of surgery cases CHAR(6) pending-surgery-triageaccording to multilevel triage classification scheme in a specific code MEDICAL-FACILITY-STATUS-PENDING-SURGERY. medical-facility-status-The integer value representing the number of pending surgeries for the NUMBER(6) specified triage category in a specific MEDICAL-FACILITY STATUSpending-surgery-count PENDING-SURGERY. A value assigned to the row to identify the organisation which created creator-id NUMBER(20) that row. This is referenced by an application level business rule to an OBJ ITEM entry with a cat code = OR and to a corresponding ORG subtype entry. update-seqnr An absolute sequence number, assigned to represent the validity (in NUMBER(15) terms of seniority) of a certain data item.

MeteorologicFeature

A FEATURE that describes reported or forecast weather and light conditions.

| Wrapper Attribute | Description | JC3IEDM Physical Type |
|--|--|--------------------------|
| meteorologic-feature-id | The unique value, or set of characters, assigned to represent a specific OBJECT-ITEM and to distinguish it from all other OBJECT-ITEMs. | NUMBER(20) |
| meteorologic-feature- category-code | The specific value that represents the class of METEOROLOGIC-FEATURE. It serves as a discriminator that partitions METEOROLOGIC-FEATURE into subtypes. | CHAR(6) |

| meteorologic-feature- interpretation-code | The specific value that denotes the statistical meaning of a specified METEOROLOGIC-FEATURE. | CHAR(6) |
|--|---|-------------|
| meteorologic-feature- probability-ratio | The numeric quotient value that represents the likelihood that a specific condition will occur for a specific METEOROLOGIC- FEATURE. The value must be in the range from 0 to 1. | NUMBER(6,5) |
| meteorologic-feature- source-code | The specific value that denotes the basis for the estimate of a condition for a specific METEOROLOGIC-FEATURE. | CHAR(6) |
| creator-id | A value assigned to the row to identify the organisation which created that row. This is referenced by an application level business rule to an OBJ_ITEM entry with a cat_code = OR and to a corresponding ORG subtype entry. | NUMBER(20) |
| update-seqnr | An absolute sequence number, assigned to represent the validity (in terms of seniority) of a certain data item. | NUMBER(15) |

MilitaryObstacle

A FACILITY designed to stop, impede, or divert movement of amphibious or ground forces.

| Wrapper Attribute | Description | JC3IEDM Physical Type |
|-------------------------------------|---|--------------------------|
| military-obstacle-id | The unique value, or set of characters, assigned to represent a specific OBJECT-ITEM and to distinguish it from all other OBJECTITEMs. | NUMBER(20) |
| military-obstacle- category-code | The specific value that represents the class of MILITARY- OBSTACLE. It serves as a discriminator that partitions MILITARY- OBSTACLE into subtypes. | CHAR(6) |
| creator-id | A value assigned to the row to identify the organisation which created that row. This is referenced by an application level business rule to an OBJ_ITEM entry with a cat_code = OR and to a corresponding ORG subtype entry. | NUMBER(20) |
| update-seqnr | An absolute sequence number, assigned to represent the validity (in terms of seniority) of a certain data item. | NUMBER(15) |

MilitaryObstacleType

A FACILITY-TYPE that is a class of man-made devices or passive defence works that are designed to stop, impede, or divert movement of amphibious or ground forces.

| Wrapper Attribute | Description | JC3IEDM Physical Type |
|---|---|--------------------------|
| military-obstacle-type-id | The unique value, or set of characters, assigned to represent a specific OBJECT-TYPE and to distinguish it from all other OBJECTTYPEs. | NUMBER(20) |
| military-obstacle-type- category-code | The specific value that represents the class of MILITARY-OBSTACLE-TYPE. | CHAR(6) |
| military-obstacle-type- subcategory-code | The specific value that represents the detailed class of MILITARY-OBSTACLE-TYPE. | CHAR(6) |
| creator-id | A value assigned to the row to identify the organisation which created that row. This is referenced by an application level business rule to an OBJ_ITEM entry with a cat_code = OR and to a corresponding ORG subtype entry. | NUMBER(20) |
| update-seqnr | An absolute sequence number, assigned to represent the validity (in terms of seniority) of a certain data item. | NUMBER(15) |

MilitaryOrganisationType

A GOVERNMENT-ORGANISATION-TYPE that is officially sanctioned and is trained and equipped to exert force.

| Wrapper Attribute | Description | JC3IEDM Physical Type |
|--|---|--------------------------|
| military-organisation-type- id | The unique value, or set of characters, assigned to represent a specific OBJECT-TYPE and to distinguish it from all other OBJECT-TYPEs. | NUMBER(20) |
| military-organisation-type- category-code | The specific value that represents the class of MILITARY-ORGANISATION-TYPE. It serves as a discriminator that partitions MILITARY-ORGANISATION-TYPE into subtypes. | CHAR(6) |
| military-organisation-type- service-code | The specific value that represents a military, paramilitary, irregular force, force or group, capable of functioning as an offensive or defensive combat or support organisation. | CHAR(6) |
| creator-id | A value assigned to the row to identify the organisation which created that row. This is referenced by an application level business rule to an OBJ_ITEM entry with a cat_code = OR and to a corresponding ORG subtype entry. | NUMBER(20) |

| update-seqnr | An absolute sequence number, assigned to represent the validity (in | NUMBER(15) |
|--------------|---|------------|
| | terms of seniority) of a certain data item. | |

MilitaryPostType

A MILITARY-ORGANISATION-TYPE with a set of duties that can be fulfilled by one person.

| Wrapper Attribute | Description | JC3IEDM Physical Type |
|--------------------------------------|---|--------------------------|
| military-post-type-id | The unique value, or set of characters, assigned to represent a specific OBJECT-TYPE and to distinguish it from all other OBJECTTYPEs. | NUMBER(20) |
| military-post-type- category-code | The specific value that represents the type classification of a MILITARY-POST-TYPE. | CHAR(6) |
| military-post-type-rank- code | The specific value that represents a designation for a military or naval grade that establishes the relative position or status of a specific MILITARY-POST-TYPE. | CHAR(6) |
| creator-id | A value assigned to the row to identify the organisation which created that row. This is referenced by an application level business rule to an OBJ_ITEM entry with a cat_code = OR and to a corresponding ORG subtype entry. | NUMBER(20) |
| update-seqnr | An absolute sequence number, assigned to represent the validity (in terms of seniority) of a certain data item. | NUMBER(15) |

MineStatus

A MATERIEL-STATUS that is a record of condition of a specific mine.

| Wrapper Attribute | Description | JC3IEDM Physical Type |
|-----------------------------------|--|--------------------------|
| mine-status-id | The unique value, or set of characters, assigned to represent a specific OBJECT-ITEM and to distinguish it from all other OBJECTITEMs. | NUMBER(20) |
| object-item-status-index | The unique value, or set of characters, assigned to represent a specific OBJECT-ITEM and to distinguish it from all other OBJECTITEMs. | NUMBER(20) |
| mine-status-mine-buried- ratio | The numeric quotient value that represents the percentage of the maritime mine that is buried. The value must be in the range from 0 to 1. | NUMBER(6,5) |
| mine-status-code | The specific value that represents the status of a maritime mine. | CHAR(6) |
| mine-status-air-drop- | The specific value that represent the behaviour of air-delivered mine after | CHAR(6) |

| effect-code | weapon release. | |
|--|---|------------|
| mine-status-maritime- mine-qualifier-code | The specific value that represents the qualification status of a specific maritime mine. | CHAR(6) |
| creator-id | A value assigned to the row to identify the organisation which created that row. This is referenced by an application level business rule to an OBJ_ITEM entry with a cat_code = OR and to a corresponding ORG subtype entry. | NUMBER(20) |
| update-seqnr | An absolute sequence number, assigned to represent the validity (in terms of seniority) of a certain data item. | NUMBER(15) |

Minefield

A MILITARY-OBSTACLE that is an area or volume containing mines.

| Wrapper Attribute | Description | JC3IEDM Physical Type |
|--------------------------------------|---|--------------------------|
| minefield-id | The unique value, or set of characters, assigned to represent a specific OBJECT-ITEM and to distinguish it from all other OBJECTITEMs. | NUMBER(20) |
| minefield-category-code | The specific value that represents the class of MINEFIELD. It serves as a discriminator that partitions MINEFIELD into subtypes. | CHAR(6) |
| minefield-identification- text | The character string assigned to represent the designation of a minefield. | VARCHAR(15) |
| minefield-mine-spacing- dimension | The one-dimensional linear distance representing the distance between the mines emplaced in a specific MINEFIELD. | NUMBER(12,3) |
| minefield-destruction- datetime | The character string representing a point in time that designates the destruction of a specific MINEFIELD. | CHAR(18) |
| creator-id | A value assigned to the row to identify the organisation which created that row. This is referenced by an application level business rule to an OBJ_ITEM entry with a cat_code = OR and to a corresponding ORG subtype entry. | NUMBER(20) |
| update-seqnr | An absolute sequence number, assigned to represent the validity (in terms of seniority) of a certain data item. | NUMBER(15) |

MinefieldLand

A MINEFIELD that is an area of land containing mines.

| Wrapper Attribute | Description | JC3IEDM Physical |
|-------------------|-------------|------------------|
| | | Type |

| minefield-land-id | The unique value, or set of characters, assigned to represent a specific OBJECT-ITEM and to distinguish it from all other OBJECTITEMs. | NUMBER(20) |
|---|---|------------|
| minefield-land-depth- placement-code | The specific value that indicates the placement of mines with respect to the surface. | CHAR(6) |
| minefield-land-function- code | The specific value that represents the intended function of the specific MINEFIELD-LAND. | CHAR(6) |
| minefield-land-pattern- code | The specific value that represents the pattern of a specific MINEFIELD-LAND. | CHAR(6) |
| minefield-land- persistence-code | The specific value that represents the option for terminating the effectiveness of a specific MINEFIELD-LAND. | CHAR(6) |
| minefield-land-stopping- power-code | The specific value that represents the stopping power of a particular MINEFIELD-LAND. | CHAR(6) |
| creator-id | A value assigned to the row to identify the organisation which created that row. This is referenced by an application level business rule to an OBJ_ITEM entry with a cat_code = OR and to a corresponding ORG subtype entry. | NUMBER(20) |
| update-seqnr | An absolute sequence number, assigned to represent the validity (in terms of seniority) of a certain data item. | NUMBER(15) |

MinefieldMaritime

A MINEFIELD that is an area or volume of water containing mines.

| Wrapper Attribute | Description | JC3IEDM Physical Type |
|--|--|--------------------------|
| minefield-maritime-id | The unique value, or set of characters, assigned to represent a specific OBJECT-ITEM and to distinguish it from all other OBJECTITEMs. | NUMBER(20) |
| minefield-maritime-depth- placement-code | The specific value that indicates the intended depth placement of maritime mines. | CHAR(6) |
| minefield-maritime- expected-vessel-transit- count | The integer value representing the expected number of transiting vessels. | NUMBER(6) |
| minefield-maritime- function-code | The specific value that represents the intended function of a specific MINEFIELD-MARITIME. | CHAR(6) |
| minefield-maritime-mmoe- initial-threat-probability- ratio | The numeric quotient value that represents the planned or estimated likelihood that the first target ship to enter the minefield will be a casualty. MMOE stands for Minefield Measurement Of Effectiveness. The value must be in the range from 0 to 1. | NUMBER(6,5) |
| minefield-maritime- detection-probability-ratio | The numeric quotient value that represents the probability that a mine will be located during MCM operations. The value must be in the range from 0 to 1. | NUMBER(6,5) |

| minefield-maritime-life- duration | The numeric value that represents a quantity of time in milliseconds for the estimated life of the MINEFIELD-MARITIME. | CHAR(19) |
|---|---|-------------|
| minefield-maritime-mine- detailed-text | The character string assigned to represent a description of a specific mine. | VARCHAR(50) |
| minefield-maritime-mines- laid-count | The integer value representing the number of maritime mines laid in a specific MINEFIELD-MARITIME. | NUMBER(6) |
| minefield-maritime- bottom-natural- camouflage-code | The specific value that represents the description of the ground of a lake, river, or ocean, or other body of water with respect to the ability to hide mines on the bottom at a specific MINEFIELD- MARITIME. | CHAR(6) |
| minefield-maritime- subfunction-code | The specific value that represents the intended purpose of the MINEFIELD-MARITIME. | CHAR(6) |
| creator-id | A value assigned to the row to identify the organisation which created that row. This is referenced by an application level business rule to an OBJ_ITEM entry with a cat_code = OR and to a corresponding ORG subtype entry. | NUMBER(20) |
| update-seqnr | An absolute sequence number, assigned to represent the validity (in terms of seniority) of a certain data item. | NUMBER(15) |

${\bf Mine field Maritime Casual ty Estimate}$

An estimate of the average number of casualties for a given number of vessel transits through a specific MINEFIELD-MARITIME.

| Wrapper Attribute | Description | JC3IEDM Physical Type |
|--|---|--------------------------|
| minefield-maritime-id | The unique value, or set of characters, assigned to represent a specific OBJECT-ITEM and to distinguish it from all other OBJECTITEMs. | NUMBER(20) |
| minefield-maritime- casualty-estimate-index | The unique value, or set of characters, assigned to represent a specific MINEFIELD-MARITIME-CASUALTY-ESTIMATE for a specific MINEFIELD-MARITIME and to distinguish it from all other MINEFIELD-MARITIME-CASUALTY-ESTIMATEs for that MINEFIELD-MARITIME. | NUMBER(20) |
| minefield-maritime- casualty-estimate- average-count | The integer value representing the planned or estimated number of casualties for a specific MINEFIELD-MARITIME-CASUALTYESTIMATE that would occur as an average in a large number of transit attempts. | NUMBER(6) |
| minefield-maritime- casualty-estimate-given- transit-count | The integer value representing the given number of transits for a specific MINEFIELD-MARITIME-CASUALTY-ESTIMATE. | NUMBER(6) |
| creator-id | A value assigned to the row to identify the organisation which created that row. This is referenced by an application level business rule to an OBJ_ITEM entry with a cat_code = OR and to a corresponding ORG subtype entry. | NUMBER(20) |
| update-seqnr | An absolute sequence number, assigned to represent the validity (in terms | NUMBER(15) |

| of seniority) of a certain data item. | |
|---------------------------------------|--|

MinefieldMaritimeStatus

A FACILITY-STATUS that is a record of condition of a specific MINEFIELD-MARITIME.

| Wrapper Attribute | Description | JC3IEDM Physical Type |
|---|---|--------------------------|
| minefield-maritime- status-id | The unique value, or set of characters, assigned to represent a specific OBJECT-ITEM and to distinguish it from all other OBJECTITEMs. | NUMBER(20) |
| object-item-status-index | The unique value, or set of characters, assigned to represent a specific OBJECT-ITEM and to distinguish it from all other OBJECTITEMs. | NUMBER(20) |
| minefield-maritime- status-code | The specific value that represents the known status of a MINEFIELD-MARITIME. | CHAR(6) |
| minefield-maritime- status-colour-code | The specific value that represents the known status of mined channels of a MINEFIELD-MARITIME. | CHAR(6) |
| minefield-maritime- status-expected-level- mcm-code | The specific values of expected mine countermeasures (MCM) to be employed against a MINEFIELD-MARITIME. | CHAR(6) |
| minefield-maritime- status-mines-detected- quantity | The numeric value representing the number of mines detected in a specific MINEFIELD-MARITIME. | NUMBER(6) |
| minefield-maritime- status-mines-detected- count | The integer value representing the number of mines detected in a specific MINEFIELD-MARITIME at the time of the report. | NUMBER(6) |
| minefield-maritime- status-mine-zone-risk- code | The specific value that represents the known threat (risk) of a MINEFIELD-MARITIME. | CHAR(6) |
| minefield-maritime- status-seeding-code | The specific value that indicates the seeding details for a MINEFIELD-MARITIME. | CHAR(6) |
| minefield-maritime- status-swept-depth- quantity | The numeric value representing the depth below the surface to which minesweeping has taken place. The unit of measure is metres. | NUMBER(12,3) |
| minefield-maritime- status-threat-ratio | The numeric quotient value that represents the current percentage threat to the enemy of a specific MINEFIELD-MARITIME. The value must be in the range from 0 to 1. | NUMBER(6,5) |
| minefield-maritime- status-mine-detection- code | The specific value that represents the status of the means of detection of a mine in a MINEFIELD-MARITIME. | CHAR(6) |

| minefield-maritime- status-mines-count | The integer value representing the number of mines within a specific maritime minefield at the time of the report. | NUMBER(6) |
|---|--|------------|
| creator-id | A value assigned to the row to identify the organisation which created that row. This is referenced by an application level business rule to an OBJ_ITEM entry with a cat_code = OR and to a corresponding ORG | NUMBER(20) |
| update-seqnr | An absolute sequence number, assigned to represent the validity (in terms of seniority) of a certain data item. | NUMBER(15) |

MinefieldMaritimeSustainedThreatMeasureOfEffectiveness

A measure of effectiveness for a specific MINEFIELD-MARITIME in terms of probability of mine function against a transit vessel over a given period of time.

| Wrapper Attribute | Description | JC3IEDM Physical Type |
|--|--|--------------------------|
| minefield-maritime-id | The unique value, or set of characters, assigned to represent a specific OBJECT-ITEM and to distinguish it from all other OBJECTITEMs. | NUMBER(20) |
| minefield-maritime- sustained-threat- measure-of- effectiveness-index | The unique value assigned to represent a specific MINEFIELD-MARITIME-SUSTAINED-THREAT-MEASURE-OF-EFFECTIVENESS for a specific MINEFIELD-MARITIME and to distinguish it from all other MINEFIELD-MARITIME-SUSTAINED-THREAT-MEASURE-OF-EFFECTIVENESSs for that MINEFIELD-MARITIME. | NUMBER(20) |
| minefield-maritime- sustained-threat- measure-of- effectiveness- planned- duration | The numeric value that represents a quantity of time in milliseconds for the planned or estimated duration for a specific MINEFIELDMARITIME-SUSTAINED-THREAT-MEASURE-OFEFFECTIVENESS. | CHAR(19) |
| minefield-maritime- sustained-threat- measure- of- effectiveness-probability- ratio | The numeric quotient value that represents the planned or estimated likelihood of threat over an extended period for a specific MINEFIELD-MARITIME-SUSTAINED-THREAT-MEASURE-OF-EFFECTIVENESS. The value must be in the range from 0 to 1. | NUMBER(6,5) |
| creator-id | A value assigned to the row to identify the organisation which created that row. This is referenced by an application level business rule to an OBJ_ITEM entry with a cat_code = OR and to a corresponding ORG subtype entry. | NUMBER(20) |
| update-seqnr | An absolute sequence number, assigned to represent the validity (in terms of seniority) of a certain data item. | NUMBER(15) |

MiscellaneousEquipmentType

An EQUIPMENT-TYPE whose designed function does not fit in any other defined category.

| Wrapper Attribute | Description | JC3IEDM Physical Type |
|---|---|--------------------------|
| miscellaneous-equipment- type-id | The unique value, or set of characters, assigned to represent a specific OBJECT-TYPE and to distinguish it from all other OBJECTTYPEs. | NUMBER(20) |
| miscellaneous-equipment- type-category-code | The specific value that represents the class of MISCELLANEOUS-EQUIPMENT-TYPE. | CHAR(6) |
| miscellaneous-equipment- type-subcategory-code | The specific value that represents the detailed class of MISCELLANEOUS-EQUIPMENT-TYPE. | CHAR(6) |
| creator-id | A value assigned to the row to identify the organisation which created that row. This is referenced by an application level business rule to an OBJ_ITEM entry with a cat_code = OR and to a corresponding ORG subtype entry. | NUMBER(20) |
| update-seqnr | An absolute sequence number, assigned to represent the validity (in terms of seniority) of a certain data item. | NUMBER(15) |

MobilityCapability

A CAPABILITY, required for planning, of those FACILITYS, MATERIELS, ORGANISATIONS and PERSONS or FACILITY-TYPES, EQUIPMENT-TYPES, ORGANISATION-TYPES, and PERSON-TYPES that are deemed as having the nominal ability to move in space, air, on water, under water, or over a specific type of terrain.

| Wrapper Attribute | Description | JC3IEDM Physical Type |
|---|---|--------------------------|
| mobility-capability-id | The unique value, or set of characters, assigned to represent a specific CAPABILITY and to distinguish it from all other CAPABILITYs. | NUMBER(20) |
| mobility-capability- category-code | The specific value that represents the class of MOBILITY-CAPABILITY. | CHAR(6) |
| mobility-capability- descriptor-code | The specific value that represents the MOBILITY-CAPABILITY that is being quantified. | CHAR(6) |
| mobility-capability- terrain-type-code | The specific value that represents the class of terrain to which a particular MOBILITY-CAPABILITY pertains. | CHAR(6) |
| creator-id | A value assigned to the row to identify the organisation which created that row. This is referenced by an application level business rule to an OBJ_ITEM entry with a cat_code = OR and to a corresponding ORG subtype entry. | NUMBER(20) |
| update-seqnr | An absolute sequence number, assigned to represent the validity (in terms of seniority) of a certain data item. | NUMBER(15) |

Network

A FACILITY that provides bearer services for communication and information services and is composed of one or more links and nodes.

| Wrapper Attribute | Description | JC3IEDM Physical Type |
|-----------------------------------|---|--------------------------|
| network-id | The unique value, or set of characters, assigned to represent a specific OBJECT-ITEM and to distinguish it from all other OBJECTITEMs. | NUMBER(20) |
| network-category-code | The specific value that represents the class of NETWORK. | CHAR(6) |
| network-subcategory- code | The specific value that represents the specific class of NETWORK. | CHAR(6) |
| network-architecture- code | The specific value that represents the architecture of a specific NETWORK. | CHAR(6) |
| network-channel-count | The integer value representing the number of channels that a specific NETWORK can provide. | NUMBER(6) |
| network-maximum- capacity-rate | The numeric value that represents the maximum data rate that a specific NETWORK can process. The unit of measure is kilobits per second (KBS). The specified value must be greater than or equal to 0 (zero). | NUMBER(8,4) |
| network-minimum- capacity-rate | The numeric value that represents the minimum data rate that a specific NETWORK is required to process. The unit of measure is kilobits per second (KBS). The specified value must be greater than or equal to 0 (zero). | NUMBER(8,4) |
| network-means-code | The specific value that represents the physical linkage between the nodes of a specific NETWORK. | CHAR(6) |
| network-set-number- count | The integer value representing the frequency hopping set number parameter for this specific NETWORK. | NUMBER(6) |
| creator-id | A value assigned to the row to identify the organisation which created that row. This is referenced by an application level business rule to an OBJ_ITEM entry with a cat_code = OR and to a corresponding ORG subtype entry. | NUMBER(20) |
| update-seqnr | An absolute sequence number, assigned to represent the validity (in terms of seniority) of a certain data item. | NUMBER(15) |

NetworkCapacity

An identification of the specific capacities of a NETWORK.

| Wrapper Attribute | Description | JC3IEDM Physical Type |
|-------------------|--|--------------------------|
| network-id | The unique value, or set of characters, assigned to represent a specific OBJECT-ITEM and to distinguish it from all other OBJECTITEMs. | NUMBER(20) |

| network-capacity-index | The unique value, or set of characters, assigned to represent a specific NETWORK-CAPACITY for a specific NETWORK and to distinguish it from all other NETWORK-CAPACITYs for that NETWORK. | NUMBER(20) |
|-------------------------------------|---|------------|
| network-capacity- bandwidth-code | The specific value that represents a bandwidth capacity that is supported by a NETWORK. | CHAR(6) |
| network-capacity- protocol-code | The specific value that represents an application-level (OSI model level 3 to 7) protocol governing the information transfer in a NETWORK. | CHAR(6) |
| creator-id | A value assigned to the row to identify the organisation which created that row. This is referenced by an application level business rule to an OBJ_ITEM entry with a cat_code = OR and to a corresponding ORG subtype entry. | NUMBER(20) |
| update-seqnr | An absolute sequence number, assigned to represent the validity (in terms of seniority) of a certain data item. | NUMBER(15) |

NetworkFrequency

The specification of a discrete frequency that is used on a specific NETWORK.

| Wrapper Attribute | Description | JC3IEDM Physical Type |
|---|---|--------------------------|
| network-id | The unique value, or set of characters, assigned to represent a specific OBJECT-ITEM and to distinguish it from all other OBJECTITEMs. | NUMBER(20) |
| network-frequency-index | The unique value, or set of characters, assigned to represent a specific NETWORK-FREQUENCY for a specific NETWORK and to distinguish it from all other NETWORK-FREQUENCYs for that NETWORK. | NUMBER(20) |
| network-frequency-band- code | The specific value that represents the frequency band of a specific NETWORK. | CHAR(6) |
| network-frequency- channel-number-text | The character string assigned to represent the channel number associated with a specific NETWORK-FREQUENCY. | VARCHAR(6) |
| network-frequency- discrete-frequency- quantity | The numeric value that represents the radio frequency that a specific NETWORK may use. The unit of measure is kilohertz. | NUMBER(9) |
| network-frequency-band- lower-frequency-quantity | The numeric value that represents the lowest radio frequency of a specific contiguous band that a NETWORK may use. The unit of measure is kilohertz. | NUMBER(9) |
| network-frequency-band- upper-frequency- quantity | The numeric value that represents the highest radio frequency of a specific contiguous band that a NETWORK may use. The unit of measure is kilohertz. | NUMBER(9) |
| network-frequency- effective-start-datetime | The character string representing a point in time that designates the effective assignment of a specific OBJECT-TYPEESTABLISHMENT to a specific OBJECT-ITEM. | CHAR(18) |

| network-frequency- effective-end-datetime | The character string representing a point in time that designates the end of the authorised period of effectiveness for a specific NETWORK-FREQUENCY. | CHAR(18) |
|--|---|--------------|
| network-frequency- modulation-code | The specific value that represents the modulation of a specific NETWORK. | CHAR(6) |
| network-frequency- purpose-text | The character string assigned to represent the specific purpose of a NETWORK-FREQUENCY. | VARCHAR(255) |
| creator-id | A value assigned to the row to identify the organisation which created that row. This is referenced by an application level business rule to an | NUMBER(20) |
| | OBJ_ITEM entry with a cat_code = OR and to a corresponding ORG subtype entry. | |
| update-seqnr | An absolute sequence number, assigned to represent the validity (in terms of seniority) of a certain data item. | NUMBER(15) |

NetworkService

An identification of the specific type of communications service provided by a specific NETWORK.

| Wrapper Attribute | Description | JC3IEDM Physical Type |
|---|---|--------------------------|
| network-id | The unique value, or set of characters, assigned to represent a specific OBJECT-ITEM and to distinguish it from all other OBJECTITEMs. | NUMBER(20) |
| network-service-index | The unique value, or set of characters, assigned to represent a specific NETWORK-SERVICE for a specific NETWORK and to distinguish it from all other NETWORK-SERVICEs for that NETWORK. | NUMBER(20) |
| network-service-category- code | The specific value that represents a general type of service that a specific NETWORK is intended to provide. | CHAR(6) |
| network-service- subcategory-code | The specific value that represents a detailed type of service that a specific NETWORK is intended to provide. | CHAR(6) |
| network-service- cryptographic-indicator- code | The specific value that represents whether a specific NETWORK-SERVICE is encrypted. | CHAR(6) |
| network-service- cryptographic-plan-short- title-text | The character string assigned to represent a specific cryptographic plan. | VARCHAR(50) |
| network-service- cryptographic-code-short- title-text | The character string assigned to represent a specific cryptographic code. | VARCHAR(50) |
| network-service-iff-mode- code-text | The character string assigned to represent a specific IFF mode code combination. | VARCHAR(50) |

| security-classification-id | The unique value, or set of characters, assigned to represent a specific OBJECT-ITEM and to distinguish it from all other OBJECTITEMs. | NUMBER(20) |
|----------------------------|---|------------|
| creator-id | A value assigned to the row to identify the organisation which created that row. This is referenced by an application level business rule to an OBJ_ITEM entry with a cat_code = OR and to a corresponding ORG subtype entry. | NUMBER(20) |
| update-seqnr | An absolute sequence number, assigned to represent the validity (in terms of seniority) of a certain data item. | NUMBER(15) |

NetworkServiceStatus

A record of the perceived condition of a specific NETWORK-SERVICE as determined by the reporting organisation.

| Wrapper Attribute | Description | JC3IEDM Physical Type |
|---|---|--------------------------|
| network-id | The unique value, or set of characters, assigned to represent a specific OBJECT-ITEM and to distinguish it from all other OBJECTITEMs. | NUMBER(20) |
| network-service-index | The unique value, or set of characters, assigned to represent a specific OBJECT-ITEM and to distinguish it from all other OBJECTITEMs. | NUMBER(20) |
| network-service-status- index | The unique value, or set of characters, assigned to represent a specific NETWORK-SERVICE-STATUS for a specific NETWORK- SERVICE and to distinguish it from all other NETWORK-SERVICESTATUSs for that NETWORK-SERVICE. | NUMBER(20) |
| network-service-status- indicator-code | The specific value that denotes whether the specific NETWORK-SERVICE is active. | CHAR(6) |
| reporting-data-id | The unique value, or set of characters, assigned to represent a specific OBJECT-ITEM and to distinguish it from all other OBJECTITEMs. | NUMBER(20) |
| creator-id | A value assigned to the row to identify the organisation which created that row. This is referenced by an application level business rule to an OBJ_ITEM entry with a cat_code = OR and to a corresponding ORG subtype entry. | NUMBER(20) |
| update-seqnr | An absolute sequence number, assigned to represent the validity (in terms of seniority) of a certain data item. | NUMBER(15) |

NuclearEvent

A RADIOACTIVE-EVENT involving nuclear materiel and/or nuclear detonation.

| NAT. | TD | ICSTEDM DI |
|-------------------|-------------|------------------|
| Wrapper Attribute | Description | JC3IEDM Physical |

| | | Туре |
|---------------------------------|---|------------|
| nuclear-event-id | The unique value, or set of characters, assigned to represent a specific ACTION and to distinguish it from all other ACTIONs. | NUMBER(20) |
| nuclear-event-category- code | The specific value that represents the class of NUCLEAR-EVENT. It serves as a discriminator that partitions NUCLEAR-EVENT into subtypes. | CHAR(6) |
| creator-id | A value assigned to the row to identify the organisation which created that row. This is referenced by an application level business rule to an OBJ_ITEM entry with a cat_code = OR and to a corresponding ORG subtype entry. | NUMBER(20) |
| update-seqnr | An absolute sequence number, assigned to represent the validity (in terms of seniority) of a certain data item. | NUMBER(15) |

NuclearWeaponEvent

A NUCLEAR-EVENT that involves the detonation of a nuclear device.

| Wrapper Attribute | Description | JC3IEDM Physical Type |
|---|---|--------------------------|
| nuclear-weapon-event-id | The unique value, or set of characters, assigned to represent a specific ACTION and to distinguish it from all other ACTIONs. | NUMBER(20) |
| nuclear-weapon-event- flash-to-bang-duration | The numeric value that represents a quantity of time in milliseconds from light being first observed until the sound of the nuclear detonation is heard in a specific NUCLEAR-WEAPON-EVENT. | CHAR(19) |
| nuclear-weapon-event- crater-presence-code | The specific value that represents the presence of a crater. | CHAR(6) |
| nuclear-weapon-event- crater-width-dimension | The one-dimensional linear distance representing the width of a crater caused by the detonation of a nuclear device. | NUMBER(12,3) |
| nuclear-weapon-event- yield-group-code | The specific value that represents the energy released in the detonation of a nuclear weapon, measured in terms of the kilotons or megatons of trinitrotoluene required to produce the same energy release. | CHAR(6) |
| nuclear-weapon-event- yield-quantity | The numeric value that represents the energy release or predicted to be released by the detonation of a nuclear weapon. The unit of measure is kiloton. | NUMBER(4) |
| creator-id | A value assigned to the row to identify the organisation which created that row. This is referenced by an application level business rule to an OBJ_ITEM entry with a cat_code = OR and to a corresponding ORG subtype entry. | NUMBER(20) |
| update-seqnr | An absolute sequence number, assigned to represent the validity (in terms of seniority) of a certain data item. | NUMBER(15) |

ObjectItem

An individually identified object that has military or civilian significance.

| Wrapper Attribute | Description | JC3IEDM Physical Type |
|---------------------------|---|--------------------------|
| object-item-id | The unique value, or set of characters, assigned to represent a specific OBJECT-ITEM and to distinguish it from all other OBJECTITEMs. | NUMBER(20) |
| object-item-category-code | The specific value that represents the class of OBJECT-ITEM. It serves as a discriminator that partitions OBJECT-ITEM into subtypes. | CHAR(6) |
| object-item-name-text | The character string assigned to represent a specific OBJECT- ITEM. | VARCHAR(100) |
| creator-id | A value assigned to the row to identify the organisation which created that row. This is referenced by an application level business rule to an OBJ_ITEM entry with a cat_code = OR and to a corresponding ORG subtype entry. | NUMBER(20) |
| update-seqnr | An absolute sequence number, assigned to represent the validity (in terms of seniority) of a certain data item. | NUMBER(15) |

ObjectItemAddress

An association between an OBJECT-ITEM and an ADDRESS to specify the means by which a FACILITY, ORGANISATION or PERSON can be accessed.

| Wrapper Attribute | Description | JC3IEDM Physical Type |
|--|---|--------------------------|
| object-item-id | The unique value, or set of characters, assigned to represent a specific OBJECT-ITEM and to distinguish it from all other OBJECTITEMs. | NUMBER(20) |
| address-id | The unique value, or set of characters, assigned to represent a specific OBJECT-ITEM and to distinguish it from all other OBJECTITEMs. | NUMBER(20) |
| object-item-address- index | The unique value, or set of characters, assigned to represent a specific OBJECT-ITEM-ADDRESS for a specific OBJECT-ITEM and a specific ADDRESS and to distinguish it from all other OBJECT-ITEM-ADDRESSs for that OBJECT-ITEM and that ADDRESS. | NUMBER(20) |
| object-item-address-call- sign-text | The character string assigned to represent a specific OBJECT-ITEM that uses a specific ADDRESS. | VARCHAR(50) |
| object-item-address- primacy-code | The specific value that represents the priority that a specific ADDRESS has with respect to a specific OBJECT-ITEM. | CHAR(6) |
| object-item-address- | The specific value that denotes whether the OBJECT-ITEM is permitted | CHAR(6) |

| authorisation-indicator- code | by command authority to use a specific ELECTRONIC- ADDRESS. | |
|---|---|------------|
| object-item-address- transmit-receive-code | The specific value that denotes the OBJECT-ITEM usage of an ELECTRONIC-ADDRESS in terms of transmission and reception. | CHAR(6) |
| network-id | The unique value, or set of characters, assigned to represent a specific OBJECT-ITEM and to distinguish it from all other OBJECTITEMs. | NUMBER(20) |
| network-frequency-index | The unique value, or set of characters, assigned to represent a specific OBJECT-ITEM and to distinguish it from all other OBJECTITEMs. | NUMBER(20) |
| reporting-data-id | The unique value, or set of characters, assigned to represent a specific OBJECT-ITEM and to distinguish it from all other OBJECTITEMs. | NUMBER(20) |
| creator-id | A value assigned to the row to identify the organisation which created that row. This is referenced by an application level business rule to an OBJ_ITEM entry with a cat_code = OR and to a corresponding ORG subtype entry. | NUMBER(20) |
| update-seqnr | An absolute sequence number, assigned to represent the validity (in terms of seniority) of a certain data item. | NUMBER(15) |

ObjectItemAffiliation

A relationship between a specific OBJECT-ITEM and a specific AFFILIATION. Note: This entity is intended to record exceptions to affiliations identified in OBJECT-TYPE. Consequently, the native, normal or expected affiliation is identified by associating the item with an appropriate type.

| Wrapper Attribute | Description | JC3IEDM Physical Type |
|-----------------------------------|---|--------------------------|
| object-item-id | The unique value, or set of characters, assigned to represent a specific OBJECT-ITEM and to distinguish it from all other OBJECTITEMs. | NUMBER(20) |
| affiliation-id | The unique value, or set of characters, assigned to represent a specific OBJECT-ITEM and to distinguish it from all other OBJECTITEMs. | NUMBER(20) |
| object-item-affiliation- index | The unique value, or set of characters, assigned to represent a specific OBJECT-ITEM-AFFILIATION for a specific OBJECT-ITEM and a specific AFFILIATION and to distinguish it from all other OBJECT-ITEM-AFFILIATIONs for that OBJECT-ITEM and that AFFILIATION. | NUMBER(20) |
| reporting-data-id | The unique value, or set of characters, assigned to represent a specific OBJECT-ITEM and to distinguish it from all other OBJECTITEMs. | NUMBER(20) |
| creator-id | A value assigned to the row to identify the organisation which created that row. This is referenced by an application level business rule to an OBJ_ITEM entry with a cat_code = OR and to a corresponding ORG subtype entry. | NUMBER(20) |
| update-seqnr | An absolute sequence number, assigned to represent the validity (in terms of seniority) of a certain data item. | NUMBER(15) |

ObjectItemAlias

An additional name for an OBJECT-ITEM.

| Wrapper Attribute | Description | JC3IEDM Physical Type |
|-------------------------------------|---|--------------------------|
| object-item-id | The unique value, or set of characters, assigned to represent a specific OBJECT-ITEM and to distinguish it from all other OBJECTITEMs. | NUMBER(20) |
| object-item-alias-index | The unique value, or set of characters, assigned to represent a specific OBJECT-ITEM-ALIAS for a specific OBJECT-ITEM and to distinguish it from all other OBJECT-ITEM-ALIASs for that OBJECT-ITEM. | NUMBER(20) |
| object-item-alias- category-code | The specific value that represents the class of OBJECT-ITEM- ALIAS. | CHAR(6) |
| object-item-alias-name- text | The character string assigned to represent a specific OBJECT- ITEM. | VARCHAR(50) |
| creator-id | A value assigned to the row to identify the organisation which created that row. This is referenced by an application level business rule to an OBJ_ITEM entry with a cat_code = OR and to a corresponding ORG subtype entry. | NUMBER(20) |
| update-seqnr | An absolute sequence number, assigned to represent the validity (in terms of seniority) of a certain data item. | NUMBER(15) |

ObjectItemAssociation

A relationship of an OBJECT-ITEM as a subject with another OBJECT-ITEM as an object.

| Wrapper Attribute | Description | JC3IEDM Physical Type |
|--|--|--------------------------|
| object-item-association- subject-object-item-id | The unique value, or set of characters, assigned to represent a specific OBJECT-ITEM and to distinguish it from all other OBJECTITEMs. | NUMBER(20) |
| object-item-association- object-object-item-id | The unique value, or set of characters, assigned to represent a specific OBJECT-ITEM and to distinguish it from all other OBJECTITEMs. | NUMBER(20) |
| object-item-association- index | The unique value, or set of characters, assigned to represent a specific OBJECT-ITEM-ASSOCIATION for a subject OBJECT-ITEM and an object OBJECT-ITEM and to distinguish it from all other OBJECT-ITEM-ASSOCIATIONs for those OBJECT-ITEMs. | NUMBER(20) |
| object-item-association- category-code | The specific value that represents the type of relationship between the subject OBJECT-ITEM and the object OBJECT-ITEM in a specific | CHAR(6) |

| | OBJECT-ITEM-ASSOCIATION. | |
|--|---|------------|
| object-item-association- subcategory-code | The specific value that represents the detailed type of relationship between the subject OBJECT-ITEM that is an ORGANISATION and the object OBJECT-ITEM that is an ORGANISATION in a specific OBJECT-ITEM-ASSOCIATION. | CHAR(6) |
| action-task-id | The unique value, or set of characters, assigned to represent a specific OBJECT-ITEM and to distinguish it from all other OBJECTITEMs. | NUMBER(20) |
| creator-id | A value assigned to the row to identify the organisation which created that row. This is referenced by an application level business rule to an OBJ_ITEM entry with a cat_code = OR and to a corresponding ORG subtype entry. | NUMBER(20) |
| update-seqnr | An absolute sequence number, assigned to represent the validity (in terms of seniority) of a certain data item. | NUMBER(15) |

ObjectItemAssociationStatus

A record of the perceived condition of a specific OBJECT-ITEM-ASSOCIATION as determined by the reporting organisation.

| Wrapper Attribute | Description | JC3IEDM Physical Type |
|--|--|--------------------------|
| object-item-association- subject-object-item-id | The unique value, or set of characters, assigned to represent a specific OBJECT-ITEM and to distinguish it from all other OBJECTITEMs. | NUMBER(20) |
| object-item-association- object-object-item-id | The unique value, or set of characters, assigned to represent a specific OBJECT-ITEM and to distinguish it from all other OBJECTITEMs. | NUMBER(20) |
| object-item-association- index | The unique value, or set of characters, assigned to represent a specific OBJECT-ITEM and to distinguish it from all other OBJECTITEMs. | NUMBER(20) |
| object-item-association- status-index | The unique value, or set of characters, assigned to represent a specific OBJECT-ITEM-ASSOCIATION-STATUS for a specific OBJECT-ITEM-ASSOCIATION and to distinguish it from all other OBJECT-ITEM-ASSOCIATION-STATUSs for that OBJECT-ITEMASSOCIATION. | NUMBER(20) |
| object-item-association- status-category-code | The specific value that indicates if the status of a specific OBJECT- ITEM-ASSOCIATION-STATUS refers to the beginning or termination of the association. | CHAR(6) |
| reporting-data-id | The unique value, or set of characters, assigned to represent a specific OBJECT-ITEM and to distinguish it from all other OBJECTITEMs. | NUMBER(20) |
| creator-id | A value assigned to the row to identify the organisation which created that row. This is referenced by an application level business rule to an OBJ_ITEM entry with a cat_code = OR and to a corresponding ORG subtype entry. | NUMBER(20) |
| update-seqnr | An absolute sequence number, assigned to represent the validity (in terms of seniority) of a certain data item. | NUMBER(15) |

ObjectItemCapability

A perceived value of a specific CAPABILITY of an OBJECT-ITEM.

| Wrapper Attribute | Description | JC3IEDM Physical Type |
|---|---|--------------------------|
| object-item-id | The unique value, or set of characters, assigned to represent a specific OBJECT-ITEM and to distinguish it from all other OBJECTITEMs. | NUMBER(20) |
| capability-id | The unique value, or set of characters, assigned to represent a specific OBJECT-ITEM and to distinguish it from all other OBJECTITEMs. | NUMBER(20) |
| object-item-capability- index | The unique value, or set of characters, assigned to represent a specific OBJECT-ITEM-CAPABILITY for a specific OBJECT-ITEM and a specific CAPABILITY and to distinguish it from all other OBJECT-ITEM-CAPABILITYs for that OBJECT-ITEM and that CAPABILITY. | NUMBER(20) |
| object-item-capability- mission-primacy-code | The specific value that represents the priority of the role that a specific capability, restricted to be an OPERATIONAL-CAPABILITY, has for the specific OBJECT-ITEM. | CHAR(6) |
| object-item-capability- quantity | The numeric value that represents the aggregated units of a specific CAPABILITY that is estimated to be attainable for a specific OBJECT-ITEM. The unit of measure is defined in the CAPABILITY specification. | NUMBER(1 2,3) |
| reporting-data-id | The unique value, or set of characters, assigned to represent a specific OBJECT-ITEM and to distinguish it from all other OBJECTITEMs. | NUMBER(20) |
| creator-id | A value assigned to the row to identify the organisation which created that row. This is referenced by an application level business rule to an OBJ_ITEM entry with a cat_code = OR and to a corresponding ORG subtype entry. | NUMBER(20) |
| update-seqnr | An absolute sequence number, assigned to represent the validity (in terms of seniority) of a certain data item. | NUMBER(15) |

ObjectItemGroupAccount

A reference to accounting for a set of groups that are associated with the specific OBJECT-ITEM at the time specified by REPORTING-DATA. The accounting may result from or be affected by a specific ACTION.

| Wrapper Attribute | Description | JC3IEDM Physical Type |
|-------------------------------------|--|--------------------------|
| object-item-id | The unique value, or set of characters, assigned to represent a specific OBJECT-ITEM and to distinguish it from all other OBJECTITEMs. | NUMBER(20) |
| object-item-group- account-index | The unique value, or set of characters, assigned to represent a specific OBJECT-ITEM-GROUP-ACCOUNT for a specific OBJECT-ITEM and to distinguish it from all other OBJECT-ITEMGROUP-ACCOUNTs | NUMBER(20) |

| | for that OBJECT-ITEM. | |
|---|---|-------------|
| object-item-group- account-name-text | The character string assigned to represent a specific OBJECT- ITEM-GROUP-ACCOUNT. | VARCHAR(50) |
| action-id | The unique value, or set of characters, assigned to represent a specific OBJECT-ITEM and to distinguish it from all other OBJECTITEMs. | NUMBER(20) |
| reporting-data-id | The unique value, or set of characters, assigned to represent a specific OBJECT-ITEM and to distinguish it from all other OBJECTITEMs. | NUMBER(20) |
| creator-id | A value assigned to the row to identify the organisation which created that row. This is referenced by an application level business rule to an | NUMBER(20) |
| | OBJ_ITEM entry with a cat_code = OR and to a corresponding ORG subtype entry. | |
| update-seqnr | An absolute sequence number, assigned to represent the validity (in terms of seniority) of a certain data item. | NUMBER(15) |

ObjectItemGroupAccountDetail

The total count and condition of a specific group included in a specific OBJECT-ITEM-GROUP-ACCOUNT. The group is defined as a specific PERSON-TYPE that may also be categorised by a specific GROUP-CHARACTERISTIC.

| Wrapper Attribute | Description | JC3IEDM Physical Type |
|---|---|--------------------------|
| object-item-id | The unique value, or set of characters, assigned to represent a specific OBJECT-ITEM and to distinguish it from all other OBJECTITEMs. | NUMBER(20) |
| object-item-group- account-index | The unique value, or set of characters, assigned to represent a specific OBJECT-ITEM and to distinguish it from all other OBJECTITEMs. | NUMBER(20) |
| object-item-group- account-detail-index | The unique value, or set of characters, assigned to represent a specific OBJECT-ITEM-GROUP-ACCOUNT-DETAIL for a specific OBJECT-ITEM-GROUP-ACCOUNT and to distinguish it from all other OBJECT-ITEM-GROUP-ACCOUNT-DETAILs for that OBJECT-ITEM-GROUP-ACCOUNT. | NUMBER(20) |
| object-item-group- account-detail-count | The integer value representing the aggregated units in a specific OBJECT-ITEM-GROUP-ACCOUNT-DETAIL. | NUMBER(9) |
| object-item-group- account-detail-qualifier- code | The specific value that describes the condition of the group counted in a specific OBJECT-ITEM-GROUP-ACCOUNT-DETAIL. | CHAR(6) |
| group-characteristic-id | The unique value, or set of characters, assigned to represent a specific OBJECT-ITEM and to distinguish it from all other OBJECTITEMs. | NUMBER(20) |
| person-type-id | The unique value, or set of characters, assigned to represent a specific OBJECT-ITEM and to distinguish it from all other OBJECTITEMs. | NUMBER(20) |

| creator-id | A value assigned to the row to identify the organisation which created that row. This is referenced by an application level business rule to an OBJ_ITEM entry with a cat_code = OR and to a corresponding ORG subtype entry. | NUMBER(20) |
|--------------|---|------------|
| update-seqnr | An absolute sequence number, assigned to represent the validity (in terms of seniority) of a certain data item. | NUMBER(15) |

ObjectItemHostilityStatus

A record of the perceived hostility classification of a specific OBJECT-ITEM.

| Wrapper Attribute | Description | JC3IEDM Physical Type |
|--|---|--------------------------|
| object-item-id | The unique value, or set of characters, assigned to represent a specific OBJECT-ITEM and to distinguish it from all other OBJECTITEMs. | NUMBER(20) |
| object-item-hostility- status-index | The unique value, or set of characters, assigned to represent a specific OBJECT-ITEM-HOSTILITY-STATUS for a specific OBJECT-ITEM and to distinguish it from all other OBJECT-ITEMHOSTILITY-STATUSs for that OBJECT-ITEM. | NUMBER(20) |
| object-item-hostility- status-code | The specific value that represents the perceived hostility status of a specific OBJECT-ITEM. | CHAR(6) |
| reporting-data-id | The unique value, or set of characters, assigned to represent a specific OBJECT-ITEM and to distinguish it from all other OBJECTITEMs. | NUMBER(20) |
| creator-id | A value assigned to the row to identify the organisation which created that row. This is referenced by an application level business rule to an OBJ_ITEM entry with a cat_code = OR and to a corresponding ORG subtype entry. | NUMBER(20) |
| update-seqnr | An absolute sequence number, assigned to represent the validity (in terms of seniority) of a certain data item. | NUMBER(15) |

ObjectItemLocation

An association of an OBJECT-ITEM with a LOCATION that enables the geographic position of the OBJECT-ITEM to be specified. The operational meaning of geometry may also be specified.

| Wrapper Attribute | Description | JC3IEDM Physical Type |
|-------------------|--|--------------------------|
| object-item-id | The unique value, or set of characters, assigned to represent a specific OBJECT-ITEM and to distinguish it from all other OBJECTITEMs. | NUMBER(20) |

| <u></u> | |
|--|--|
| The unique value, or set of characters, assigned to represent a specific OBJECT-ITEM and to distinguish it from all other OBJECTITEMs. | NUMBER(20) |
| The unique value, or set of characters, assigned to represent a specific OBJECT-ITEM-LOCATION for a specific OBJECT-ITEM and a specific LOCATION and to distinguish it from all other OBJECT-ITEM-LOCATIONs for that OBJECT-ITEM and that LOCATION. | NUMBER(20) |
| The one-dimensional linear distance representing the uncertainty in terms of probable error range for the vertical axis of a specific OBJECT-ITEM-LOCATION. | NUMBER(12,3) |
| The one-dimensional linear distance representing the uncertainty in the horizontal plane in terms of probable circular error for a specific OBJECT-ITEM-LOCATION. | NUMBER(12,3) |
| The rotational measurement clockwise from the line of true North to the direction of motion in the horizontal plane of a specific OBJECT- ITEM at a specific LOCATION. | NUMBER(7,4) |
| The rotational measurement of a sector that represents the uncertainty range in the estimate of the bearing at a specific OBJECT-ITEM-LOCATION. The sector is bisected by the bearing. | NUMBER(7,4) |
| The specific value that represents the maximum resolution used for the expression of a bearing angle. | CHAR(6) |
| The rotational measurement from the horizontal plane to the direction of motion of a specific OBJECT-ITEM at a specific LOCATION (point or shape), where the positive angle is vertically upward. | NUMBER(7,4) |
| The rotational measurement of a vertical sector that represents the uncertainty range in the estimate of the inclination at a specific OBJECT-ITEM-LOCATION. The sector is bisected by the inclination. | NUMBER(7,4) |
| The specific value that represents the maximum resolution used for the expression of an inclination angle. | CHAR(6) |
| The numeric value that denotes the motion of a specific OBJECT- ITEM at a specific LOCATION in terms of distance per unit time. The unit of measure is kilometres per hour. The specified value must be greater than or | NUMBER(8,4) |
| The numeric value that denotes the uncertainty range in the estimate for the speed at a specific OBJECT-ITEM-LOCATION where the speed estimate falls at the centre of the accuracy range. The unit of measure is kilometres per hour. The specified value must be greater than or equal to 0 (zero). | NUMBER(8,4) |
| The specific value that represents the maximum resolution used for the expression of speed. | CHAR(6) |
| The specific value that represents the meaning of the LOCATION geometry as it pertains to the OBJECT-ITEM. | CHAR(6) |
| The specific value that represents the speed of the object relative to its normal speed. | CHAR(6) |
| The unique value, or set of characters, assigned to represent a specific OBJECT-ITEM and to distinguish it from all other OBJECTITEMs. | NUMBER(20) |
| A value assigned to the row to identify the organisation which created | NUMBER(20) |
| | OBJECT-ITEM and to distinguish it from all other OBJECTITEMs. The unique value, or set of characters, assigned to represent a specific OBJECT-ITEM-LOCATION and to distinguish it from all other OBJECT-ITEM and a specific LOCATIONs and to distinguish it from all other OBJECT-ITEM-LOCATIONs for that OBJECT-ITEM and that LOCATION. The one-dimensional linear distance representing the uncertainty in terms of probable error range for the vertical axis of a specific OBJECT-ITEM-LOCATION. The one-dimensional linear distance representing the uncertainty in the horizontal plane in terms of probable circular error for a specific OBJECT-ITEM-LOCATION. The rotational measurement clockwise from the line of true North to the direction of motion in the horizontal plane of a specific OBJECT-ITEM at a specific LOCATION. The rotational measurement of a sector that represents the uncertainty range in the estimate of the bearing at a specific OBJECT-ITEM-LOCATION. The sector is bisected by the bearing. The specific value that represents the maximum resolution used for the expression of a bearing angle. The rotational measurement from the horizontal plane to the direction of motion of a specific OBJECT-ITEM at a specific LOCATION (point or shape), where the positive angle is vertically upward. The rotational measurement of a vertical sector that represents the uncertainty range in the estimate of the inclination at a specific OBJECT-ITEM-LOCATION. The sector is bisected by the inclination. The specific value that represents the maximum resolution used for the expression of an inclination angle. The numeric value that terpresents the motion of a specific OBJECT-ITEM at a specific LOCATION in terms of distance per unit time. The unit of measure is kilometres per hour. The specified value must be greater than or equal to 0 (zero). The specific value that represents the motion of a specific OBJECT-ITEM at a specific value that represents the meaning of the LOCATION where the speed estimate falls at the centre of the accuracy r |

| | that row. This is referenced by an application level business rule to an OBJ_ITEM entry with a cat_code = OR and to a corresponding ORG subtype entry. | |
|--------------|--|------------|
| update-seqnr | An absolute sequence number, assigned to represent the validity (in terms of seniority) of a certain data item. | NUMBER(15) |

ObjectItemObjectTypeEstablishment

A specification of an OBJECT-TYPE-ESTABLISHMENT that is authorised for a specific OBJECT-ITEM.

| Wrapper Attribute | Description | JC3IEDM Physical Type |
|--|---|--------------------------|
| object-item-id | The unique value, or set of characters, assigned to represent a specific OBJECT-ITEM and to distinguish it from all other OBJECTITEMs. | NUMBER(20) |
| established-object-type-id | The unique value, or set of characters, assigned to represent a specific OBJECT-ITEM and to distinguish it from all other OBJECTITEMs. | NUMBER(20) |
| object-type- establishment-index | The unique value, or set of characters, assigned to represent a specific OBJECT-ITEM and to distinguish it from all other OBJECTITEMs. | NUMBER(20) |
| object-item-object-type- establishment-index | The unique value, or set of characters, assigned to represent a specific OBJECT-ITEM-OBJECT-TYPE-ESTABLISHMENT for a specific OBJECT-ITEM and a specific OBJECT-TYPEESTABLISHMENT and to distinguish it from all other OBJECTITEM-OBJECT-TYPE-ESTABLISHMENTs for that OBJECT-ITEM and that OBJECT-TYPE. | NUMBER(20) |
| object-item-object-type- establishment-effective- datetime | The character string representing a point in time that designates the effective assignment date of a specific OBJECT-TYPEESTABLISHMENT to a specific OBJECT-ITEM. | CHAR(18) |
| creator-id | A value assigned to the row to identify the organisation which created that row. This is referenced by an application level business rule to an OBJ_ITEM entry with a cat_code = OR and to a corresponding ORG subtype entry. | NUMBER(20) |
| update-seqnr | An absolute sequence number, assigned to represent the validity (in terms of seniority) of a certain data item. | NUMBER(15) |

ObjectItemReferenceAssociation

A relationship between a specific OBJECT-ITEM and a specific REFERENCE.

| Wrapper Attribute | Description | JC3IEDM Physical Type |
|-------------------|--|--------------------------|
| object-item-id | The unique value, or set of characters, assigned to represent a specific OBJECT-ITEM and to distinguish it from all other OBJECTITEMs. | NUMBER(20) |

| reference-id | The unique value, or set of characters, assigned to represent a specific OBJECT-ITEM and to distinguish it from all other OBJECTITEMs. | NUMBER(20) |
|---|---|-------------|
| object-item-reference- association-index | The unique value, or set of characters, assigned to represent a specific OBJECT-ITEM-REFERENCE-ASSOCIATION for a specific OBJECT-ITEM and a specific REFERENCE and to distinguish it from all other OBJECT-ITEM-REFERENCE-ASSOCIATIONs for that OBJECT-ITEM and that REFERENCE. | NUMBER(20) |
| object-item-reference- association-category- code | The specific value that represents the class of a specific OBJECT- ITEM-REFERENCE-ASSOCIATION. | CHAR(6) |
| object-item-reference- association-specific-part- text | The character string assigned to represent a specific part of the artefact that applies in a specific OBJECT-ITEM-REFERENCE-ASSOCIATION. | VARCHAR(50) |
| creator-id | A value assigned to the row to identify the organisation which created that row. This is referenced by an application level business rule to an OBJ_ITEM entry with a cat_code = OR and to a corresponding ORG subtype entry. | NUMBER(20) |
| update-seqnr | An absolute sequence number, assigned to represent the validity (in terms of seniority) of a certain data item. | NUMBER(15) |

ObjectItemStatus

A record of the perceived condition of a specific OBJECT-ITEM as determined by the reporting organisation.

| Wrapper Attribute | Description | JC3IEDM Physical Type |
|--|---|--------------------------|
| object-item-id | The unique value, or set of characters, assigned to represent a specific OBJECT-ITEM and to distinguish it from all other OBJECTITEMs. | NUMBER(20) |
| object-item-status-index | The unique value, or set of characters, assigned to represent a specific OBJECT-ITEM-STATUS for a specific OBJECT-ITEM and to distinguish it from all other OBJECT-ITEM-STATUSs for that OBJECT-ITEM. | NUMBER(20) |
| object-item-status- category-code | The specific value that represents the class of OBJECT-ITEM- STATUS. It serves as a discriminator that partitions OBJECT-ITEMSTATUS into subtypes. | CHAR(6) |
| object-item-status-booby- trap- presence-code | The specific value that indicates whether a specific OBJECT-ITEM has been booby-trapped. | CHAR(6) |
| object-item-status- emission-control-code | The specific value that represents the emission control status of a specific OBJECT-ITEM. | CHAR(6) |
| reporting-data-id | The unique value, or set of characters, assigned to represent a specific OBJECT-ITEM and to distinguish it from all other OBJECTITEMs. | NUMBER(20) |
| creator-id | A value assigned to the row to identify the organisation which created that row. This is referenced by an application level business rule to an | NUMBER(20) |

| | OBJ_ITEM entry with a cat_code = OR and to a corresponding ORG subtype entry. | |
|--------------|---|------------|
| update-seqnr | An absolute sequence number, assigned to represent the validity (in terms of seniority) of a certain data item. | NUMBER(15) |

ObjectItemType

A record of the perceived classification of a specific OBJECT-ITEM as a specific OBJECT-TYPE.

| Wrapper Attribute | Description | JC3IEDM Physical |
|------------------------|--|------------------|
| object-item-id | The unique value, or set of characters, assigned to represent a specific OBJECT-ITEM and to distinguish it from all other OBJECTITEMs. | NUMBER(20) |
| object-type-id | The unique value, or set of characters, assigned to represent a specific OBJECT-ITEM and to distinguish it from all other OBJECTITEMs. | NUMBER(20) |
| object-item-type-index | The unique value, or set of characters, assigned to represent a specific OBJECT-ITEM-TYPE for a specific OBJECT-ITEM and a specific OBJECT-TYPE and to distinguish it from all other OBJECTITEM-TYPEs for that OBJECT-ITEM and that OBJECT-TYPE. | NUMBER(20) |
| reporting-data-id | The unique value, or set of characters, assigned to represent a specific OBJECT-ITEM and to distinguish it from all other OBJECTITEMs. | NUMBER(20) |
| creator-id | A value assigned to the row to identify the organisation which created that row. This is referenced by an application level business rule to an OBJ_ITEM entry with a cat_code = OR and to a corresponding ORG subtype entry. | NUMBER(20) |
| update-seqnr | An absolute sequence number, assigned to represent the validity (in terms of seniority) of a certain data item. | NUMBER(15) |

ObjectReference

A RELATIVE-COORDINATE-SYSTEM that has its frame of reference defined by using the position and orientation of a specific OBJECT-ITEM at a given point in time.

| Wrapper Attribute | Description | JC3IEDM Physical Type |
|-------------------------------------|---|--------------------------|
| relative-coordinate- system-id | The unique value, or set of characters, assigned to represent a specific RELATIVE-COORDINATE-SYSTEM and to distinguish it from all other RELATIVE-COORDINATE-SYSTEMs. | NUMBER(20) |
| object-reference-object- item-id | The unique value, or set of characters, assigned to represent a specific RELATIVE-COORDINATE-SYSTEM and to distinguish it from all other RELATIVE-COORDINATE-SYSTEMs. | NUMBER(20) |
| object-reference- location-id | The unique value, or set of characters, assigned to represent a specific RELATIVE-COORDINATE-SYSTEM and to distinguish it from all other RELATIVE-COORDINATE-SYSTEMs. | NUMBER(20) |
| object-reference-object- | The unique value, or set of characters, assigned to represent a specific | NUMBER(20) |

| item-location-index | RELATIVE-COORDINATE-SYSTEM and to distinguish it from all other RELATIVE-COORDINATE-SYSTEMs. | |
|---------------------|---|------------|
| creator-id | A value assigned to the row to identify the organisation which created that row. This is referenced by an application level business rule to an OBJ_ITEM entry with a cat_code = OR and to a corresponding ORG subtype entry. | NUMBER(20) |
| update-seqnr | An absolute sequence number, assigned to represent the validity (in terms of seniority) of a certain data item. | NUMBER(15) |

ObjectType

An individually identified class of objects that has military or civilian significance.

| Wrapper Attribute | Description | JC3IEDM Physical Type |
|--------------------------------------|---|--------------------------|
| object-type-id | The unique value, or set of characters, assigned to represent a specific OBJECT-TYPE and to distinguish it from all other OBJECTTYPEs. | NUMBER(20) |
| object-type-category- code | The specific value that represents the class of OBJECT-TYPE. It serves as a discriminator that partitions OBJECT-TYPE into subtypes. | CHAR(6) |
| object-type-decoy- indicator-code | The specific value that denotes whether a specific OBJECT-TYPE represents an object class acting as a decoy. | CHAR(6) |
| object-type-name-text | The character string assigned to represent a specific OBJECT- TYPE. | VARCHAR(1 00) |
| creator-id | A value assigned to the row to identify the organisation which created that row. This is referenced by an application level business rule to an OBJ_ITEM entry with a cat_code = OR and to a corresponding ORG subtype entry. | NUMBER(20) |
| update-seqnr | An absolute sequence number, assigned to represent the validity (in terms of seniority) of a certain data item. | NUMBER(15) |

ObjectTypeAffiliation

A relationship between a specific OBJECT-TYPE and a specific AFFILIATION that identifies an inherent allegiance.

| Wrapper Attribute | Description | JC3IEDM Physical Type |
|-------------------|--|--------------------------|
| object-type-id | The unique value, or set of characters, assigned to represent a specific OBJECT-TYPE and to distinguish it from all other OBJECTTYPEs. | NUMBER(20) |
| affiliation-id | The unique value, or set of characters, assigned to represent a specific OBJECT-TYPE and to distinguish it from all other OBJECTTYPEs. | NUMBER(20) |

| creator-id | A value assigned to the row to identify the organisation which created that row. This is referenced by an application level business rule to an OBJ_ITEM entry with a cat_code = OR and to a corresponding ORG subtype entry. | NUMBER(20) |
|--------------|---|------------|
| update-seqnr | An absolute sequence number, assigned to represent the validity (in terms of seniority) of a certain data item. | NUMBER(15) |

ObjectTypeCapabilityNorm

The standard value of a specific CAPABILITY of an OBJECT-TYPE.

| Wrapper Attribute | Description | JC3IEDM Physical Type |
|--|--|--------------------------|
| object-type-id | The unique value, or set of characters, assigned to represent a specific OBJECT-TYPE and to distinguish it from all other OBJECTTYPEs. | NUMBER(20) |
| capability-id | The unique value, or set of characters, assigned to represent a specific OBJECT-TYPE and to distinguish it from all other OBJECTTYPEs. | NUMBER(20) |
| object-type-capability- norm-mission-primacy- code | The specific value that represents the priority of the role that a specific capability, restricted to be an OPERATIONAL- CAPABILITY, has for the specific OBJECT-TYPE. | CHAR(6) |
| object-type-capability- norm-quantity | The numeric value that represents the aggregated units of a specific CAPABILITY that is specified in a particular OBJECT-TYPE-CAPABILITY-NORM to be attainable for a specific OBJECT-TYPE. The unit of measure is defined in the CAPABILITY specification. | NUMBER(12,3) |
| creator-id | A value assigned to the row to identify the organisation which created that row. This is referenced by an application level business rule to an OBJ_ITEM entry with a cat_code = OR and to a corresponding ORG subtype entry. | NUMBER(20) |
| update-seqnr | An absolute sequence number, assigned to represent the validity (in terms of seniority) of a certain data item. | NUMBER(15) |

ObjectTypeEstablishment

The authorisation or other form of specification that associates with the established OBJECT-TYPE numbers of specific OBJECT-TYPEs under specified conditions.

| Wrapper Attribute | Description | JC3IEDM Physical Type |
|----------------------------|--|--------------------------|
| established-object-type-id | The unique value, or set of characters, assigned to represent a specific | NUMBER(20) |

| | | l |
|--|---|-------------|
| | OBJECT-TYPE and to distinguish it from all other OBJECTTYPEs. | |
| object-type- establishment-index | The unique value, or set of characters, assigned to represent a specific OBJECT-TYPE-ESTABLISHMENT for a specific OBJECT-TYPE and to distinguish it from all other OBJECT-TYPEESTABLISHMENTs for that OBJECT-TYPE. | NUMBER(20) |
| object-type- establishment- effective- datetime | The character string representing a point in time that designates the beginning date of the period of effectiveness of a specific OBJECTTYPE-ESTABLISHMENT. | CHAR(18) |
| object-type- establishment- category- code | The specific value that represents the class of OBJECT-TYPE-ESTABLISHMENT when the established and detail OBJECT-TYPEs are instances of MATERIEL-TYPE. | CHAR(6) |
| object-type- establishment- environment-condition- code | The specific value that represents the environmental conditions for which a specific OBJECT-TYPE-ESTABLISHMENT is authorised. | CHAR(6) |
| object-type- establishment- name-text | The character string assigned to represent a specific OBJECT- TYPE-ESTABLISHMENT. | VARCHAR(80) |
| object-type- establishment- operational-mode-code | The specific value that represents the operational mode for which a specific OBJECT-TYPE-ESTABLISHMENT is authorised. | CHAR(6) |
| creator-id | A value assigned to the row to identify the organisation which created that row. This is referenced by an application level business rule to an OBJ_ITEM entry with a cat_code = OR and to a corresponding ORG subtype entry. | NUMBER(20) |
| update-seqnr | An absolute sequence number, assigned to represent the validity (in terms of seniority) of a certain data item. | NUMBER(15) |

Object Type E stablishment Object Type Detail

The number of a specific OBJECT-TYPE that is authorised by a specific OBJECT-TYPE-ESTABLISHMENT.

| Wrapper Attribute | Description | JC3IEDM Physical Type |
|--|---|--------------------------|
| established-object-type- id | The unique value, or set of characters, assigned to represent a specific OBJECT-TYPE and to distinguish it from all other OBJECTTYPEs. | NUMBER(20) |
| object-type- establishment-index | The unique value, or set of characters, assigned to represent a specific OBJECT-TYPE and to distinguish it from all other OBJECTTYPEs. | NUMBER(20) |
| object-type- establishment-object- type-detail-index | The unique value, or set of characters, assigned to represent a specific OBJECT-TYPE-ESTABLISHMENT-OBJECT-TYPEDETAIL for a specific established OBJECT-TYPE and to distinguish it from all other OBJECT-TYPE-ESTABLISHMENTOBJECT-TYPE-DETAILs for that OBJECT-TYPE. | NUMBER(20) |

| object-type- establishment-object- type-detail-major-part- indicator-code | The specific value that denotes whether a detail is a 'major part' when the established and detail OBJECT-TYPEs are instances of MATERIEL-TYPE. | CHAR(6) |
|--|---|------------|
| object-type- establishment-object- type-detail-count | The integer value representing the count of the numbers of a specific OBJECT-TYPE authorised to be part of a specific OBJECTTYPE-ESTABLISHMENT-OBJECT-TYPE-DETAIL. | NUMBER(9) |
| object-type- establishment-detail- object-type- establishment-index | The unique value, or set of characters, assigned to represent a specific OBJECT-TYPE and to distinguish it from all other OBJECTTYPEs. | NUMBER(20) |
| creator-id | A value assigned to the row to identify the organisation which created that row. This is referenced by an application level business rule to an OBJ_ITEM entry with a cat_code = OR and to a corresponding ORG subtype entry. | NUMBER(20) |
| update-seqnr | An absolute sequence number, assigned to represent the validity (in terms of seniority) of a certain data item. | NUMBER(15) |
| object-type- establishment- object- type-detail-object- type-id | The unique value, or set of characters, assigned to represent a specific OBJECT-TYPE and to distinguish it from all other OBJECTTYPEs. | NUMBER(20) |

ObjectTypeReferenceAssociation

A relationship between a specific OBJECT-TYPE and a specific REFERENCE.

| Wrapper Attribute | Description | JC3IEDM Physical Type |
|---|---|--------------------------|
| object-type-id | The unique value, or set of characters, assigned to represent a specific OBJECT-TYPE and to distinguish it from all other OBJECTTYPEs. | NUMBER(20) |
| reference-id | The unique value, or set of characters, assigned to represent a specific OBJECT-TYPE and to distinguish it from all other OBJECTTYPEs. | NUMBER(20) |
| object-type-reference- association-category- code | The specific value that represents the class of a specific OBJECT- TYPE-REFERENCE-ASSOCIATION. | CHAR(6) |
| creator-id | A value assigned to the row to identify the organisation which created that row. This is referenced by an application level business rule to an OBJ_ITEM entry with a cat_code = OR and to a corresponding ORG subtype entry. | NUMBER(20) |
| update-seqnr | An absolute sequence number, assigned to represent the validity (in terms of seniority) of a certain data item. | NUMBER(15) |

Operational Capability

A CAPABILITY, required for planning, of those objects and types of objects that are deemed as having the ability, the training and the equipment to perform an operation.

| Wrapper Attribute | Description | JC3IEDM Physical Type |
|---|---|--------------------------|
| operational-capability-id | The unique value, or set of characters, assigned to represent a specific CAPABILITY and to distinguish it from all other CAPABILITYs. | NUMBER(20) |
| operational-capability- category-code | The specific value that identifies a particular OPERATIONAL-CAPABILITY. | CHAR(6) |
| operational-capability- level-code | The specific value that represents the force level at which the specific OPERATIONAL-CAPABILITY is intended to be performed. | CHAR(6) |
| operational-capability- qualifier-code | The specific value that represents the degree to which the specific OPERATIONAL-CAPABILITY can be fulfilled. | CHAR(6) |
| creator-id | A value assigned to the row to identify the organisation which created that row. This is referenced by an application level business rule to an OBJ_ITEM entry with a cat_code = OR and to a corresponding ORG subtype entry. | NUMBER(20) |
| update-seqnr | An absolute sequence number, assigned to represent the validity (in terms of seniority) of a certain data item. | NUMBER(15) |

OperationalInformationGroup

A CONTEXT that encompasses a set of pre-defined operational information.

| Wrapper Attribute | Description | JC3IEDM Physical Type |
|---|--|--------------------------|
| operational-information- group-id | The unique value, or set of characters, assigned to represent a specific CONTEXT and to distinguish it from all other CONTEXTs. | NUMBER(20) |
| operational-information- group-category-code | The specific value that represents the class of OPERATIONAL-INFORMATION-GROUP. | CHAR(6) |
| creator-id | A value assigned to the row to identify the organisation which created that row. This is referenced by an application level business rule to an OBJ_ITEM entry with a cat_code = OR and to a corresponding ORG | NUMBER(20) |
| update-seqnr | An absolute sequence number, assigned to represent the validity (in terms of seniority) of a certain data item. | NUMBER(15) |

OperationalInformationGroupOrganisationAssociation

A relationship of a specific OPERATIONAL-INFORMATION-GROUP with a specific ORGANISATION for specifying the role of the ORGANISATION with respect to the OPERATIONAL-INFORMATION-GROUP.

| Wrapper Attribute | Description | JC3IEDM Physical Type |
|---|--|--------------------------|
| operational-information- group-id | The unique value, or set of characters, assigned to represent a specific CONTEXT and to distinguish it from all other CONTEXTs. | NUMBER(20) |
| organisation-id | The unique value, or set of characters, assigned to represent a specific CONTEXT and to distinguish it from all other CONTEXTs. | NUMBER(20) |
| operational-information- group-organisation- association-index | The unique value, or set of characters, assigned to represent a specific OPERATIONAL-INFORMATION-GROUPORGANISATION-ASSOCIATION for a specific OPERATIONALINFORMATION-GROUP and a specific ORGANISATION and to distinguish it from all other OPERATIONAL-INFORMATIONGROUP-ORGANISATION-ASSOCIATIONs for that OPERATIONAL-INFORMATION-GROUP and that ORGANISATION. | NUMBER(20) |
| operational-information- group-organisation- association-category- code | The specific value that represents the type of relationship between a specific OPERATIONAL-INFORMATION-GROUP and a specific ORGANISATION in a specific OPERATIONAL-INFORMATION-GROUP-ORGANISATION-ASSOCIATION. | CHAR(6) |
| creator-id | A value assigned to the row to identify the organisation which created that row. This is referenced by an application level business rule to an OBJ_ITEM entry with a cat_code = OR and to a corresponding ORG subtype entry. | NUMBER(20) |
| update-seqnr | An absolute sequence number, assigned to represent the validity (in terms of seniority) of a certain data item. | NUMBER(15) |

OperationalInformationGroupOrganisationAssociationStatus

A record of the perceived state of a specific OPERATIONAL-INFORMATION-GROUP-ORGANISATION-ASSOCIATION-STATUS as determined by the establishing organisation.

| Wrapper Attribute | Description | JC3IEDM Physical Type |
|--------------------------------------|---|--------------------------|
| operational-information- group-id | The unique value, or set of characters, assigned to represent a specific CONTEXT and to distinguish it from all other CONTEXTs. | NUMBER(20) |
| organisation-id | The unique value, or set of characters, assigned to represent a specific | NUMBER(20) |

| | | 1 |
|---|--|------------|
| | CONTEXT and to distinguish it from all other CONTEXTs. | |
| operational-information- group-organisation- association-index | The unique value, or set of characters, assigned to represent a specific CONTEXT and to distinguish it from all other CONTEXTs. | NUMBER(20) |
| operational-information- group-organisation- association-status-index | The unique value, or set of characters, assigned to represent a specific OPERATIONAL-INFORMATION-GROUPORGANISATION-ASSOCIATION-STATUS for a specific OPERATIONAL-INFORMATION-GROUP-ORGANISATIONASSOCIATION and to distinguish it from all other OPERATIONAL-INFORMATION-GROUP-ORGANISATION-ASSOCIATION-STATUSS for that OPERATIONAL-INFORMATION-GROUPORGANISATION-ASSOCIATION. | NUMBER(20) |
| operational-information- group-organisation- association-status- category-code | The specific value that indicates whether a specific OPERATIONAL-INFORMATION-GROUP-ORGANISATION-ASSOCIATION-STATUS refers to the beginning or termination of the association. | CHAR(6) |
| operational-information- group-organisation- association-status- effective-datetime | The character string representing a point in time that designates the beginning of the period of effectiveness for a specific OPERATIONAL-INFORMATION-GROUP-ORGANISATIONASSOCIATION-STATUS. | CHAR(18) |
| operational-information- group-organisation- association-status- establishing-organisation- id | The unique value, or set of characters, assigned to represent a specific CONTEXT and to distinguish it from all other CONTEXTs. | NUMBER(20) |
| creator-id | A value assigned to the row to identify the organisation which created that row. This is referenced by an application level business rule to an OBJ_ITEM entry with a cat_code = OR and to a corresponding ORG subtype entry. | NUMBER(20) |
| update-seqnr | An absolute sequence number, assigned to represent the validity (in terms of seniority) of a certain data item. | NUMBER(15) |

Operational Information Group Plan Order Content

The identification of a specific PLAN-ORDER that is included as content in a specific OPERATIONALINFORMATION-GROUP.

| Wrapper Attribute | Description | JC3IEDM Physical Type |
|--|--|--------------------------|
| operational-information- group-id | The unique value, or set of characters, assigned to represent a specific CONTEXT and to distinguish it from all other CONTEXTs. | NUMBER(20) |
| operational-information- group-plan-order-content- index | The unique value, or set of characters, assigned to represent a specific OPERATIONAL-INFORMATION-GROUP-PLAN-ORDERCONTENT for a specific OPERATIONAL-INFORMATION-GROUP and to distinguish it from all other OPERATIONAL-INFORMATIONGROUP- | NUMBER(20) |

| | PLAN-ORDER-CONTENTs for that OPERATIONAL-INFORMATION-GROUP. | |
|--|---|------------|
| operational-information- group-plan-order-content- category-code | The specific value that indicates the beginning or end of the association between a specific OPERATIONAL-INFORMATIONGROUP and a specific PLAN-ORDER. | CHAR(6) |
| operational-information- group-plan-order-content- datetime | The character string representing a point in time for a specific OPERATIONAL-INFORMATION-GROUP-PLAN-ORDER-CONTENT. | CHAR(18) |
| plan-order-id | The unique value, or set of characters, assigned to represent a specific CONTEXT and to distinguish it from all other CONTEXTs. | NUMBER(20) |
| creator-id | A value assigned to the row to identify the organisation which created that row. This is referenced by an application level business rule to an OBJ_ITEM entry with a cat_code = OR and to a corresponding ORG subtype entry. | NUMBER(20) |
| update-seqnr | An absolute sequence number, assigned to represent the validity (in terms of seniority) of a certain data item. | NUMBER(15) |

OrbitArea

A SURFACE that is (a) an open rectangular section defined by its width and the distance between the two specific POINTS, (b) is closed by two half-circles with radii equal to half the width, and is positioned left, centred, or right with respect to the line formed by the defining points.

| Wrapper Attribute | Description | JC3IEDM Physical Type |
|--------------------------------|--|--------------------------|
| orbit-area-id | The unique value, or set of characters, assigned to represent a specific LOCATION and to distinguish it from all other LOCATIONs. | NUMBER(20) |
| orbit-area-alignment-code | The specific value that represents the placement of a specific ORBIT-AREA with respect to its defining reference axis. | CHAR(6) |
| orbit-area-width- dimension | The one-dimensional linear distance representing the horizontal distance measured from side to side for a specific ORBIT-AREA. | NUMBER(12,3) |
| orbit-area-first-point-id | The unique value, or set of characters, assigned to represent a specific LOCATION and to distinguish it from all other LOCATIONs. | NUMBER(20) |
| orbit-area-second-point-id | The unique value, or set of characters, assigned to represent a specific LOCATION and to distinguish it from all other LOCATIONs. | NUMBER(20) |
| creator-id | A value assigned to the row to identify the organisation which created that row. This is referenced by an application level business rule to an OBJ_ITEM entry with a cat_code = OR and to a corresponding ORG | NUMBER(20) |
| update-seqnr | An absolute sequence number, assigned to represent the validity (in terms of seniority) of a certain data item. | NUMBER(15) |

Order

A communication that conveys instructions from a superior to a subordinate.

| Wrapper Attribute | Description | JC3IEDM Physical Type |
|---------------------|--|--------------------------|
| order-id | The unique value, or set of characters, assigned to represent a specific PLAN-ORDER and to distinguish it from all other PLANORDERs. | NUMBER(20) |
| order-category-code | The specific value that represents the type of ORDER. | CHAR(6) |
| creator-id | A value assigned to the row to identify the organisation which created that row. This is referenced by an application level business rule to an OBJ_ITEM entry with a cat_code = OR and to a corresponding ORG | NUMBER(20) |
| update-seqnr | An absolute sequence number, assigned to represent the validity (in terms of seniority) of a certain data item. | NUMBER(15) |

OrderStatus

A record of the condition of a specific ORDER.

| Wrapper Attribute | Description | JC3IEDM Physical Type |
|---------------------------------------|---|--------------------------|
| order-id | The unique value, or set of characters, assigned to represent a specific PLAN-ORDER and to distinguish it from all other PLANORDERs. | NUMBER(20) |
| order-status-index | The unique value, or set of characters, assigned to represent a specific ORDER-STATUS for a specific ORDER and to distinguish it from all other ORDER-STATUSs for that ORDER. | NUMBER(20) |
| order-status-execution- state-code | The specific value assigned to represent the state of execution for a specific ORDER. | CHAR(6) |
| order-status-datetime | The character string representing the point in time for a specific ORDER-STATUS. | CHAR(18) |
| creator-id | A value assigned to the row to identify the organisation which created that row. This is referenced by an application level business rule to an OBJ_ITEM entry with a cat_code = OR and to a corresponding ORG subtype entry. | NUMBER(20) |
| update-seqnr | An absolute sequence number, assigned to represent the validity (in terms of seniority) of a certain data item. | NUMBER(15) |

Organisation

An OBJECT-ITEM that is an administrative or functional structure.

| Wrapper Attribute | Description | JC3IEDM Physical Type |
|--------------------------------|---|--------------------------|
| organisation-id | The unique value, or set of characters, assigned to represent a specific OBJECT-ITEM and to distinguish it from all other OBJECTITEMs. | NUMBER(20) |
| organisation-category- code | The specific value that represents the class of ORGANISATION. It serves as a discriminator that partitions ORGANISATION into subtypes. | CHAR(6) |
| creator-id | A value assigned to the row to identify the organisation which created that row. This is referenced by an application level business rule to an | NUMBER(20) |
| | OBJ_ITEM entry with a cat_code = OR and to a corresponding ORG subtype entry. | |
| update-seqnr | An absolute sequence number, assigned to represent the validity (in terms of seniority) of a certain data item. | NUMBER(15) |

OrganisationActionAssociation

A relationship indicating the role of a specific ORGANISATION with respect to a specific ACTION.

| Wrapper Attribute | Description | JC3IEDM Physical Type |
|--|---|--------------------------|
| organisation-id | The unique value, or set of characters, assigned to represent a specific OBJECT-ITEM and to distinguish it from all other OBJECTITEMs. | NUMBER(20) |
| action-id | The unique value, or set of characters, assigned to represent a specific OBJECT-ITEM and to distinguish it from all other OBJECTITEMs. | NUMBER(20) |
| organisation-action- association-index | The unique value, or set of characters, assigned to represent a specific ORGANISATION-ACTION-ASSOCIATION for a specific ORGANISATION and a specific ACTION and to distinguish it from all other ORGANISATION-ACTION-ASSOCIATIONs for that ORGANISATION and that ACTION. | NUMBER(20) |
| organisation-action- association-category-code | The specific value that represents the type of relationship between a specific ORGANISATION and a specific ACTION for a specific ORGANISATION-ACTION-ASSOCIATION. | CHAR(6) |
| organisation-action- association-effective- datetime | The character string representing a point in time that designates the beginning of the period of effectiveness for a specific ORGANISATION-ACTION-ASSOCIATION. | CHAR(18) |
| organisation-action- | The character string assigned to represent a statement by a specific | VARCHAR(2000) |

| association-intent-text | ORGANISATION outlining the commander's intent or the concept of operations with regard to a specific ACTION. | |
|-------------------------|---|------------|
| creator-id | A value assigned to the row to identify the organisation which created that row. This is referenced by an application level business rule to an OBJ_ITEM entry with a cat_code = OR and to a corresponding ORG subtype entry. | NUMBER(20) |
| update-seqnr | An absolute sequence number, assigned to represent the validity (in terms of seniority) of a certain data item. | NUMBER(15) |

Organisation Action Task Rule Of Engagement Status

The status of the relationship between a specific ORGANISATION and a specific ACTION-TASK-RULE-OFENGAGEMENT with respect to a request for application, a request for cancellation, or an authorisation.

| Wrapper Attribute | Description | JC3IEDM Physical Type |
|---|--|--------------------------|
| action-task-id | The unique value, or set of characters, assigned to represent a specific ACTION and to distinguish it from all other ACTIONs. | NUMBER(20) |
| rule-of-engagement-id | The unique value, or set of characters, assigned to represent a specific ACTION and to distinguish it from all other ACTIONs. | NUMBER(20) |
| organisation-action-task- rule-of-engagement- status- organisation-id | The unique value, or set of characters, assigned to represent a specific ACTION and to distinguish it from all other ACTIONs. | NUMBER(20) |
| organisation-action-task- rule-of-engagement- status- index | The unique value, or set of characters, assigned to represent a specific ORGANISATION-ACTION-TASK-RULE-OFENGAGEMENT-STATUS for a specific ACTION-TASK-RULE-OFENGAGEMENT and to distinguish it from all other ORGANISATION-ACTION-TASK-RULE-OF-ENGAGEMENTSTATUSs for that ACTION-TASK-RULE-OF-ENGAGEMENT. | NUMBER(20) |
| organisation-action-task- rule-of-engagement- status- category-code | The specific value that represents the role a responsible ORGANISATION has with respect to the imposition or removal of a specific ACTION-TASK-RULE-OF-ENGAGEMENT. | CHAR(6) |
| organisation-action-task- rule-of-engagement- status- effective-start- datetime | The character string representing a point in time that designates the beginning of the requested or authorised period of effectiveness for a specific ACTION-TASK-RULE-OF-ENGAGEMENT. | CHAR(18) |
| organisation-action-task- rule-of-engagement- status- effective-end- datetime | The character string representing a point in time that designates the ending of the requested or authorised period of effectiveness for a specific ACTION-TASK-RULE-OF-ENGAGEMENT. | CHAR(18) |
| creator-id | A value assigned to the row to identify the organisation which created that row. This is referenced by an application level business rule to an OBJ ITEM entry with a cat code = OR and to a corresponding ORG | NUMBER(20) |

| | subtype entry. | |
|--------------|---|------------|
| update-seqnr | An absolute sequence number, assigned to represent the validity (in terms of seniority) of a certain data item. | NUMBER(15) |

OrganisationMaterielTypeAssociation

A relationship of an ORGANISATION as a subject with a MATERIEL-TYPE as an object.

| Wrapper Attribute | Description | JC3IEDM Physical Type |
|---|---|--------------------------|
| organisation-id | The unique value, or set of characters, assigned to represent a specific OBJECT-ITEM and to distinguish it from all other OBJECTITEMs. | NUMBER(20) |
| materiel-type-id | The unique value, or set of characters, assigned to represent a specific OBJECT-ITEM and to distinguish it from all other OBJECTITEMs. | NUMBER(20) |
| organisation-materiel- type-association- reportable-type-code | The specific value that represents the class of ORGANISATION-MATERIEL-TYPE-ASSOCIATION. | CHAR(6) |
| organisation-materiel- type-association- reportable-type-text | The character string assigned to represent the Reportable type code for a specific MATERIEL-TYPE, as assigned by a specific ORGANISATION. | VARCHAR(6) |
| organisation-materiel- type-association- reportable-type-datetime | The character string representing a point in time that designates when the Reportable type code referenced by the ORGANISATIONMATERIEL-TYPE-ASSOCIATION is assigned. | CHAR(18) |
| creator-id | A value assigned to the row to identify the organisation which created that row. This is referenced by an application level business rule to an OBJ_ITEM entry with a cat_code = OR and to a corresponding ORG subtype entry. | NUMBER(20) |
| update-seqnr | An absolute sequence number, assigned to represent the validity (in terms of seniority) of a certain data item. | NUMBER(15) |

OrganisationPlanOrderAssociation

A relationship of an ORGANISATION to a PLAN-ORDER specifying the role of the ORGANISATION with respect to the PLAN-ORDER.

| Wrapper Attribute | Description | JC3IEDM Physical Type |
|-------------------|--|--------------------------|
| organisation-id | The unique value, or set of characters, assigned to represent a specific OBJECT-ITEM and to distinguish it from all other OBJECTITEMs. | NUMBER(20) |

| plan-order-id | The unique value, or set of characters, assigned to represent a specific OBJECT-ITEM and to distinguish it from all other OBJECTITEMs. | NUMBER(20) |
|--|---|------------|
| organisation-plan-order- association-index | The unique value, or set of characters, assigned to represent a specific ORGANISATION-PLAN-ORDER-ASSOCIATION for a specific ORGANISATION and a specific PLAN-ORDER and to distinguish it from all other ORGANISATION-PLAN-ORDERASSOCIATIONs for that ORGANISATION and that PLAN- ORDER. | NUMBER(20) |
| organisation-plan-order- association-category- code | The specific value that represents the responsibility of the specific ORGANISATION with respect to the specific PLAN-ORDER. | CHAR(6) |
| creator-id | A value assigned to the row to identify the organisation which created that row. This is referenced by an application level business rule to an OBJ_ITEM entry with a cat_code = OR and to a corresponding ORG subtype entry. | NUMBER(20) |
| update-seqnr | An absolute sequence number, assigned to represent the validity (in terms of seniority) of a certain data item. | NUMBER(15) |

OrganisationPlanOrderAssociationStatus

A record of the perceived state of a specific ORGANISATION-PLAN-ORDER-ASSOCIATION as determined by the establishing organisation.

| Wrapper Attribute | Description | JC3IEDM Physical Type |
|--|---|--------------------------|
| organisation-id | The unique value, or set of characters, assigned to represent a specific OBJECT-ITEM and to distinguish it from all other OBJECTITEMs. | NUMBER(20) |
| plan-order-id | The unique value, or set of characters, assigned to represent a specific OBJECT-ITEM and to distinguish it from all other OBJECTITEMs. | NUMBER(20) |
| organisation-plan-order- association-index | The unique value, or set of characters, assigned to represent a specific OBJECT-ITEM and to distinguish it from all other OBJECTITEMs. | NUMBER(20) |
| organisation-plan-order- association-status-index | The unique value, or set of characters, assigned to represent a specific ORGANISATION-PLAN-ORDER-ASSOCIATION-STATUS for a specific ORGANISATION-PLAN-ORDER-ASSOCIATION and to distinguish it from all other ORGANISATION-PLAN-ORDER-ASSOCIATION-STATUSs for that ORGANISATION-PLAN-ORDER-ASSOCIATION. | NUMBER(20) |
| organisation-plan-order- association-status- category-code | The specific value that indicates whether a specific ORGANISATION-PLAN-ORDER-ASSOCIATION-STATUS refers to the beginning or termination of the association. | CHAR(6) |
| organisation-plan-order- association-status- datetime | The character string representing a point in time when a specific ORGANISATION-PLAN-ORDER-ASSOCIATION-STATUS has been established. | CHAR(18) |

| establishing-organisation- id | The unique value, or set of characters, assigned to represent a specific OBJECT-ITEM and to distinguish it from all other OBJECTITEMs. | NUMBER(20) |
|-------------------------------|---|------------|
| creator-id | A value assigned to the row to identify the organisation which created that row. This is referenced by an application level business rule to an OBJ_ITEM entry with a cat_code = OR and to a corresponding ORG subtype entry. | NUMBER(20) |
| update-seqnr | An absolute sequence number, assigned to represent the validity (in terms of seniority) of a certain data item. | NUMBER(15) |

OrganisationReferenceAssociation

A relationship between a specific ORGANISATION and a specific REFERENCE.

| Wrapper Attribute | Description | JC3IEDM Physical Type |
|---|--|--------------------------|
| organisation-id | The unique value, or set of characters, assigned to represent a specific OBJECT-ITEM and to distinguish it from all other OBJECTITEMs. | NUMBER(20) |
| reference-id | The unique value, or set of characters, assigned to represent a specific OBJECT-ITEM and to distinguish it from all other OBJECTITEMs. | NUMBER(20) |
| organisation-reference- association-index | The unique value, or set of characters, assigned to represent a specific ORGANISATION-REFERENCE-ASSOCIATION for a specific ORGANISATION and a specific REFERENCE and to distinguish it from all other ORGANISATION-REFERENCEASSOCIATIONs for that ORGANISATION and that REFERENCE. | NUMBER(20) |
| organisation-reference- association-category- code | The specific value that represents the class of a specific ORGANISATION-REFERENCE-ASSOCIATION. | CHAR(6) |
| organisation-reference- association-start-datetime | The character string representing a point in time that designates the start of a specific ORGANISATION-REFERENCE-ASSOCIATION. | CHAR(18) |
| creator-id | A value assigned to the row to identify the organisation which created that row. This is referenced by an application level business rule to an OBJ_ITEM entry with a cat_code = OR and to a corresponding ORG subtype entry. | NUMBER(20) |
| update-seqnr | An absolute sequence number, assigned to represent the validity (in terms of seniority) of a certain data item. | NUMBER(15) |

OrganisationStatus

An OBJECT-ITEM-STATUS that is a record of condition of a specific ORGANISATION.

| Wrapper Attribute | Description | JC3IEDM Physical Type |
|---|--|--------------------------|
| organisation-status-id | The unique value, or set of characters, assigned to represent a specific OBJECT-ITEM and to distinguish it from all other OBJECTITEMs. | NUMBER(20) |
| object-item-status-index | The unique value, or set of characters, assigned to represent a specific OBJECT-ITEM and to distinguish it from all other OBJECTITEMs. | NUMBER(20) |
| organisation-status- operational-status-code | The specific value that represents the operational status of a specific ORGANISATION. | CHAR(6) |
| organisation-status- operational-status- qualifier-code | The specific value that represents the qualification of the operational status of a specific ORGANISATION. | CHAR(6) |
| organisation-status- availability-code | The specific value that gives the availability status of an ORGANISATION without regard to readiness. | CHAR(6) |
| organisation-status- command-and-control- role-code | The specific value that represents the role played by a command and control ORGANISATION. | CHAR(6) |
| organisation-status- commitment-status-code | The specific value that gives the commitment status of an ORGANISATION. | CHAR(6) |
| organisation-status-fire- mode-code | The specific value that represents the status of weapons employment constraint for a specific ORGANISATION. | CHAR(6) |
| organisation-status-cbrn- dress-state-code | The specific value that represents the Mission Oriented Protective Posture (MOPP) status defining the NBC (CBRN) dress code of a specific ORGANISATION. | CHAR(6) |
| organisation-status- radiation-dose-quantity | The numeric value that represents the average radiation dose to which the members of an organisation have been exposed. The unit of measure is centiGray (cGy). | NUMBER(6) |
| organisation-status- readiness-code | The specific value that gives the readiness level of an ORGANISATION. | CHAR(6) |
| organisation-status- readiness-duration | The numeric value that represents a quantity of time in milliseconds reflecting the maximum interval in which an ORGANISATION is to respond to an immediate order. | CHAR(19) |
| organisation-status- reinforcement-code | The specific value that represents whether a specific ORGANISATION has additional or detached strength. | CHAR(6) |
| organisation-status- reserve-indicator-code | The specific value that represents whether a specific ORGANISATION has been placed in reserve. | CHAR(6) |
| organisation-status- training-code | The specific value that represents the assessed training status of a specific ORGANISATION. | CHAR(6) |
| organisation-status- usage-status-code | The specific value that represents the usage of a specific ORGANISATION. | CHAR(6) |
| creator-id | A value assigned to the row to identify the organisation which created that row. This is referenced by an application level business rule to an OBJ ITEM entry with a cat_code = OR and to a corresponding ORG | NUMBER(20) |

| | subtype entry. | |
|--------------|---|------------|
| update-seqnr | An absolute sequence number, assigned to represent the validity (in terms of seniority) of a certain data item. | NUMBER(15) |

OrganisationStructure

The hierarchical configuration of a specific root ORGANISATION where the configuration is specified by reference to a set of associations between instances of OBJECT-ITEM.

| Wrapper Attribute | Description | JC3IEDM Physical Type |
|---|---|--------------------------|
| organisation-structure- root-organisation-id | The unique value, or set of characters, assigned to represent a specific OBJECT-ITEM and to distinguish it from all other OBJECTITEMs. | NUMBER(20) |
| organisation-structure- index | The unique value, or set of characters, assigned to represent a specific ORGANISATION-STRUCTURE for a specific ORGANISATION and to distinguish it from all other ORGANISATION-STRUCTURES for that ORGANISATION. | NUMBER(20) |
| organisation-structure- name-text | The character string assigned to represent a specific ORGANISATION-STRUCTURE. | VARCHAR(1 00) |
| reporting-data-id | The unique value, or set of characters, assigned to represent a specific OBJECT-ITEM and to distinguish it from all other OBJECTITEMs. | NUMBER(20) |
| creator-id | A value assigned to the row to identify the organisation which created that row. This is referenced by an application level business rule to an OBJ_ITEM entry with a cat_code = OR and to a corresponding ORG subtype entry. | NUMBER(20) |
| update-seqnr | An absolute sequence number, assigned to represent the validity (in terms of seniority) of a certain data item. | NUMBER(15) |

OrganisationStructureDetail

The identification of a specific OBJECT-ITEM-ASSOCIATION as an element in a specific ORGANISATION-STRUCTURE.

| Wrapper Attribute | Description | JC3IEDM Physical Type |
|---|--|--------------------------|
| organisation-structure- root-organisation-id | The unique value, or set of characters, assigned to represent a specific OBJECT-ITEM and to distinguish it from all other OBJECTITEMs. | NUMBER(20) |
| organisation-structure- index | The unique value, or set of characters, assigned to represent a specific OBJECT-ITEM and to distinguish it from all other OBJECTITEMs. | NUMBER(20) |

| organisation-structure- detail-index | The unique value, or set of characters, assigned to represent a specific ORGANISATION-STRUCTURE-DETAIL for a specific ORGANISATION-STRUCTURE and to distinguish it from all other ORGANISATION-STRUCTURE-DETAILs for that ORGANISATION-STRUCTURE. | NUMBER(20) |
|--|---|------------|
| object-item-association- subject-object-item-id | The unique value, or set of characters, assigned to represent a specific OBJECT-ITEM and to distinguish it from all other OBJECTITEMs. | NUMBER(20) |
| object-item-association- object-object-item-id | The unique value, or set of characters, assigned to represent a specific OBJECT-ITEM and to distinguish it from all other OBJECTITEMs. | NUMBER(20) |
| object-item-association- index | The unique value, or set of characters, assigned to represent a specific OBJECT-ITEM and to distinguish it from all other OBJECTITEMs. | NUMBER(20) |
| creator-id | A value assigned to the row to identify the organisation which created that row. This is referenced by an application level business rule to an OBJ_ITEM entry with a cat_code = OR and to a corresponding ORG subtype entry. | NUMBER(20) |
| update-seqnr | An absolute sequence number, assigned to represent the validity (in terms of seniority) of a certain data item. | NUMBER(15) |

${\bf Organisation Type}$

An OBJECT-TYPE that represents administrative or functional structures.

| Wrapper Attribute | Description | JC3IEDM Physical Type |
|---|---|--------------------------|
| organisation-type-id | The unique value, or set of characters, assigned to represent a specific OBJECT-TYPE and to distinguish it from all other OBJECTTYPEs. | NUMBER(20) |
| organisation-type- category-code | The specific value that represents the class of ORGANISATION- TYPE. It serves as a discriminator that partitions ORGANISATION- TYPE into subtypes. | CHAR(6) |
| organisation-type- command-function- indicator-code | The specific value that denotes whether an ORGANISATION-TYPE has a command function. | CHAR(6) |
| organisation-type- command-and-control- category-code | The specific value that denotes the command and control classification of an ORGANISATION-TYPE. | CHAR(6) |
| organisation-type- description-text | The character string assigned to represent the specific ORGANISATION-TYPE. | VARCHAR(50) |
| creator-id | A value assigned to the row to identify the organisation which created that row. This is referenced by an application level business rule to an OBJ_ITEM entry with a cat_code = OR and to a corresponding ORG subtype entry. | NUMBER(20) |
| update-seqnr | An absolute sequence number, assigned to represent the validity (in terms of seniority) of a certain data item. | NUMBER(15) |

Person

An OBJECT-ITEM that is a human being to whom military or civilian significance is attached.

| Wrapper Attribute | Description | JC3IEDM Physical Type |
|--------------------------------------|---|--------------------------|
| person-id | The unique value, or set of characters, assigned to represent a specific OBJECT-ITEM and to distinguish it from all other OBJECTITEMs. | NUMBER(20) |
| person-birth-datetime | The character string representing a point in time that designates the date when a specific PERSON was born. | CHAR(18) |
| person-blood-type-code | A code which represents the specific blood type of a PERSON. | CHAR(6) |
| person-gender-code | A code that represents the classification of a PERSON based on reproductive physiological traits. | CHAR(6) |
| person-professing- indicator-code | The specific value that represents whether a specific PERSON professes a religious preference. | CHAR(6) |
| creator-id | A value assigned to the row to identify the organisation which created that row. This is referenced by an application level business rule to an OBJ_ITEM entry with a cat_code = OR and to a corresponding ORG subtype entry. | NUMBER(20) |
| update-seqnr | An absolute sequence number, assigned to represent the validity (in terms of seniority) of a certain data item. | NUMBER(15) |

PersonIdentificationDocument

A document used to identify a specific PERSON.

| Wrapper Attribute | Description | JC3IEDM Physical Type |
|--|--|--------------------------|
| person-id | The unique value, or set of characters, assigned to represent a specific OBJECT-ITEM and to distinguish it from all other OBJECTITEMs. | NUMBER(20) |
| person-identification- document-index | The unique value, or set of characters, assigned to represent a specific PERSON-IDENTIFICATION-DOCUMENT for a specific PERSON and to distinguish it from all other PERSONIDENTIFICATION-DOCUMENTs for that PERSON. | NUMBER(20) |
| person-identification- document-code | The specific value that represents the type of document used to identify a specific PERSON. | CHAR(6) |

| person-identification- document-number-text | The character string assigned to represent the identifying number of the specific document used to identify a PERSON. | VARCHAR(50) |
|--|---|-------------|
| creator-id | A value assigned to the row to identify the organisation which created that row. This is referenced by an application level business rule to an OBJ_ITEM entry with a cat_code = OR and to a corresponding ORG subtype entry. | NUMBER(20) |
| update-seqnr | An absolute sequence number, assigned to represent the validity (in terms of seniority) of a certain data item. | NUMBER(15) |

PersonLanguageSkill

A proficiency or ability of a specific PERSON with regard to a specific language.

| Wrapper Attribute | Description | JC3IEDM Physical Type |
|--|---|--------------------------|
| person-id | The unique value, or set of characters, assigned to represent a specific OBJECT-ITEM and to distinguish it from all other OBJECTITEMs. | NUMBER(20) |
| person-language-skill- index | The unique value, or set of characters, assigned to represent a specific PERSON-LANGUAGE-SKILL for a specific PERSON and to distinguish it from all other PERSON-LANGUAGE-SKILLs for that PERSON. | NUMBER(20) |
| person-language-skill- category-code | The specific value that represents the particular language of PERSON-LANGUAGE-SKILL. | CHAR(6) |
| person-language-skill- general-proficiency- code | The specific value that represents the general level of proficiency of a specific PERSON in a specific language skill. | CHAR(6) |
| person-language-skill- listening-proficiency- level-code | The specific value that represents the level of listening comprehension of a specific PERSON in a specific language skill. | CHAR(6) |
| person-language-skill- reading-proficiency- level- code | The specific value that represents the level of reading comprehension of a specific PERSON in a specific language skill. | CHAR(6) |
| person-language-skill- speaking-proficiency- level-code | The specific value that represents the level of speaking proficiency of a specific PERSON in a specific language skill. | CHAR(6) |
| person-language-skill- writing-proficiency- level- code | The specific value that represents the level of writing proficiency of a specific PERSON in a specific language skill. | CHAR(6) |
| creator-id | A value assigned to the row to identify the organisation which created that row. This is referenced by an application level business rule to an OBJ_ITEM entry with a cat_code = OR and to a corresponding ORG subtype entry. | NUMBER(20) |
| update-seqnr | An absolute sequence number, assigned to represent the validity (in terms of seniority) of a certain data item. | NUMBER(15) |

PersonStatus

An OBJECT-ITEM-STATUS that is a record of condition of a specific PERSON.

| Wrapper Attribute | Description | JC3IEDM Physical Type |
|--|---|--------------------------|
| person-status-id | The unique value, or set of characters, assigned to represent a specific OBJECT-ITEM and to distinguish it from all other OBJECTITEMs. | NUMBER(20) |
| object-item-status-index | The unique value, or set of characters, assigned to represent a specific OBJECT-ITEM and to distinguish it from all other OBJECTITEMs. | NUMBER(20) |
| person-status-duty- status-code | The specific value that represents the availability of a specific PERSON for duty at a military or civilian post of employment. | CHAR(6) |
| person-status-physical- status-code | The specific value that represents the general physical status of a specific PERSON. | CHAR(6) |
| person-status-physical- status-qualifier-code | The specific value that qualifies the health conditions of a specific PERSON at a specific point in time. | CHAR(6) |
| person-status-radiation- dose- quantity | The numeric value that represents the total radiation dose to which a person has been exposed. The unit of measure is centiGray (cGy). | NUMBER(6) |
| person-status-reserve- indicator-code | The specific value that represents whether a specific PERSON has been placed in reserve. | CHAR(6) |
| creator-id | A value assigned to the row to identify the organisation which created that row. This is referenced by an application level business rule to an OBJ_ITEM entry with a cat_code = OR and to a corresponding ORG subtype entry. | NUMBER(20) |
| update-seqnr | An absolute sequence number, assigned to represent the validity (in terms of seniority) of a certain data item. | NUMBER(15) |

PersonType

An OBJECT-TYPE that represents human beings about whom information is to be held.

| Wrapper Attribute | Description | JC3IEDM Physical Type |
|----------------------------------|--|--------------------------|
| person-type-id | The unique value, or set of characters, assigned to represent a specific OBJECT-TYPE and to distinguish it from all other OBJECTTYPEs. | NUMBER(20) |
| person-type-category- code | The specific value that represents the class of PERSON-TYPE. | CHAR(6) |
| person-type-subcategory- code | The specific value that represents the detailed class of PERSON- TYPE. | CHAR(6) |
| person-type-rank-code | The specific value that represents a designation for a military, naval, or civil | CHAR(6) |

| | grade that establishes the relative position or status of a specific PERSON-TYPE in an organisation. | |
|--------------|---|------------|
| creator-id | A value assigned to the row to identify the organisation which created that row. This is referenced by an application level business rule to an OBJ_ITEM entry with a cat_code = OR and to a corresponding ORG subtype entry. | NUMBER(20) |
| update-seqnr | An absolute sequence number, assigned to represent the validity (in terms of seniority) of a certain data item. | NUMBER(15) |

PhysicalAddress

An ADDRESS that represents a physical location that is reachable by use of transportation, to include the use of postal services.

| Wrapper Attribute | Description | JC3IEDM Physical Type |
|--|---|--------------------------|
| address-id | The unique value, or set of characters, assigned to represent a specific ADDRESS and to distinguish it from all other ADDRESSs. | NUMBER(20) |
| physical-address- category-code | The specific value that represents the class of the PHYSICAL-ADDRESS. | CHAR(6) |
| physical-address- residence-text | The character string assigned to represent the residence name of the PHYSICAL-ADDRESS. | VARCHAR(50) |
| physical-address-street- text | The character string assigned to represent the street name for a specific PHYSICAL-ADDRESS. | VARCHAR(50) |
| physical-address-street- additional-text | The character string assigned to represent specific additional information such as the house number, the apartment number, rural route number, building number, room number, office or equivalent number to complete the physical address for a specific PHYSICAL- ADDRESS. | VARCHAR(50) |
| physical-address-postal- box-text | The character string assigned to represent a specific post office box of the PHYSICAL-ADDRESS. | VARCHAR(1 5) |
| physical-address- postbox-identifier-text | The character string assigned to represent a specific letter box number of the PHYSICAL-ADDRESS. | VARCHAR(1 5) |
| physical-address-city-text | The character string assigned to represent the city name of the PHYSICAL-ADDRESS. | VARCHAR(50) |
| physical-address- geographic-text | The character string assigned to represent the geographic region of the PHYSICAL-ADDRESS. | VARCHAR(50) |
| physical-address-postal- code-text | The character string assigned to represent the postal code of the PHYSICAL-ADDRESS. | VARCHAR(1 5) |
| creator-id | A value assigned to the row to identify the organisation which created that row. This is referenced by an application level business rule to an OBJ_ITEM entry with a cat_code = OR and to a corresponding ORG subtype entry. | NUMBER(20) |

| update-seqnr | An absolute sequence number, assigned to represent the validity (in | NUMBER(15) |
|--------------|---|------------|
| | terms of seniority) of a certain data item. | |

Plan

A proposal for putting into effect a command decision or project; it represents the preparation for future or anticipated operations.

| Wrapper Attribute | Description | JC3IEDM Physical Type |
|--------------------|---|--------------------------|
| plan-id | The unique value, or set of characters, assigned to represent a specific PLAN-ORDER and to distinguish it from all other PLANORDERs. | NUMBER(20) |
| plan-category-code | The specific value that represents the type of PLAN. | CHAR(6) |
| creator-id | A value assigned to the row to identify the organisation which created that row. This is referenced by an application level business rule to an | NUMBER(20) |
| | OBJ_ITEM entry with a cat_code = OR and to a corresponding ORG subtype entry. | |
| update-seqnr | An absolute sequence number, assigned to represent the validity (in terms of seniority) of a certain data item. | NUMBER(15) |

PlanOrder

A planned or ordered scheme worked out beforehand for the accomplishment of an operational objective.

| Wrapper Attribute | Description | JC3IEDM Physical Type |
|--------------------------|---|-----------------------------|
| plan-order-id | The unique value, or set of characters, assigned to represent a specific PLAN-ORDER and to distinguish it from all other PLANORDERs. | NUMBER(20) |
| plan-order-category-code | The specific value that represents the type of PLAN-ORDER. It serves as a discriminator that partitions PLAN-ORDER into subtypes. | CHAR(6) |
| creator-id | A value assigned to the row to identify the organisation which created that row. This is referenced by an application level business rule to an OBJ_ITEM entry with a cat_code = OR and to a corresponding ORG subtype entry. | NUMBER(20) |
| update-seqnr | An absolute sequence number, assigned to represent the validity (in terms of seniority) of a certain data item. | NUMBER(15) |

PlanOrderAssociation

A relationship of a PLAN-ORDER as a subject with another PLAN-ORDER as an object.

| Wrapper Attribute | Description | JC3IEDM Physical Type |
|--|---|--------------------------|
| plan-order-association- subject-plan-order-id | The unique value, or set of characters, assigned to represent a specific PLAN-ORDER and to distinguish it from all other PLANORDERs. | NUMBER(20) |
| plan-order-association- object-plan-order-id | The unique value, or set of characters, assigned to represent a specific PLAN-ORDER and to distinguish it from all other PLANORDERs. | NUMBER(20) |
| plan-order-association- index | The unique value, or set of characters, assigned to represent a specific PLAN-ORDER-ASSOCIATION for a subject PLAN-ORDER and an object PLAN-ORDER and to distinguish it from all other PLAN-ORDER-ASSOCIATIONs for those PLAN-ORDERs. | NUMBER(20) |
| plan-order-association- category-code | The specific value that represents the type of relationship between a subject PLAN-ORDER and an object PLAN-ORDER in a specific PLAN-ORDER-ASSOCIATION. | CHAR(6) |
| plan-order-association- datetime | The character string representing the point in time when a specific PLAN-ORDER-ASSOCIATION is established. | CHAR(18) |
| creator-id | A value assigned to the row to identify the organisation which created that row. This is referenced by an application level business rule to an OBJ_ITEM entry with a cat_code = OR and to a corresponding ORG subtype entry. | NUMBER(20) |
| update-seqnr | An absolute sequence number, assigned to represent the validity (in terms of seniority) of a certain data item. | NUMBER(15) |

PlanOrderComponent

A structural element of a specific PLAN-ORDER.

| Wrapper Attribute | Description | JC3IEDM Physical Type |
|--------------------------------|---|--------------------------|
| plan-order-id | The unique value, or set of characters, assigned to represent a specific PLAN-ORDER and to distinguish it from all other PLANORDERs. | NUMBER(20) |
| plan-order-component- index | The unique value, or set of characters, assigned to represent a specific PLAN-ORDER-COMPONENT for a specific PLAN-ORDER and to distinguish it from all other PLAN-ORDER-COMPONENTs for that PLAN-ORDER. | NUMBER(20) |
| creator-id | A value assigned to the row to identify the organisation which created that row. This is referenced by an application level business rule to an OBJ_ITEM entry with a cat_code = OR and to a corresponding ORG subtype entry. | NUMBER(20) |

| update-seqnr | An absolute sequence number, assigned to represent the validity (in terms of seniority) of a certain data item. | NUMBER(15) |
|--------------|---|------------|
|--------------|---|------------|

lanOrderComponentContent

The aggregation of substantive subject matter for a specific PLAN-ORDER-COMPONENT.

| Wrapper Attribute | Description | JC3IEDM Physical Type |
|---|---|--------------------------|
| plan-order-id | The unique value, or set of characters, assigned to represent a specific PLAN-ORDER and to distinguish it from all other PLANORDERs. | NUMBER(20) |
| plan-order-component- index | The unique value, or set of characters, assigned to represent a specific PLAN-ORDER and to distinguish it from all other PLANORDERs. | NUMBER(20) |
| plan-order-component- content-index | The unique value, or set of characters, assigned to represent a specific PLAN-ORDER-COMPONENT-CONTENT for a specific PLAN-ORDER-COMPONENT and to distinguish it from all other PLAN-ORDER-COMPONENT-CONTENTs for that PLAN-ORDER-COMPONENT. | NUMBER(20) |
| plan-order-component- content-datetime | The character string representing the point in time when PLAN- ORDER-COMPONENT-CONTENT is defined. | CHAR(18) |
| plan-order-component- content-sequence-ordinal | The sequence number in a specific PLAN-ORDER-COMPONENT-CONTENT that permits the proper ordering of the components of a PLAN-ORDER. | NUMBER(6) |
| component-header- content-id | The unique value, or set of characters, assigned to represent a specific PLAN-ORDER and to distinguish it from all other PLANORDERs. | NUMBER(20) |
| component-text-content- id | The unique value, or set of characters, assigned to represent a specific PLAN-ORDER and to distinguish it from all other PLANORDERs. | NUMBER(20) |
| plan-order-component- content-data-context-id | The unique value, or set of characters, assigned to represent a specific PLAN-ORDER and to distinguish it from all other PLANORDERs. | NUMBER(20) |
| creator-id | A value assigned to the row to identify the organisation which created that row. This is referenced by an application level business rule to an OBJ_ITEM entry with a cat_code = OR and to a corresponding ORG subtype entry. | NUMBER(20) |
| update-seqnr | An absolute sequence number, assigned to represent the validity (in terms of seniority) of a certain data item. | NUMBER(15) |

${\bf Plan Order Component Content Reference}$

The identification of a specific REFERENCE that applies to the given PLAN-ORDER-COMPONENT-CONTENT.

| Wrapper Attribute | Description | JC3IEDM Physical Type |
|--|--|--------------------------|
| plan-order-id | The unique value, or set of characters, assigned to represent a specific PLAN-ORDER and to distinguish it from all other PLANORDERs. | NUMBER(20) |
| plan-order-component- index | The unique value, or set of characters, assigned to represent a specific PLAN-ORDER and to distinguish it from all other PLANORDERs. | NUMBER(20) |
| plan-order-component- content-index | The unique value, or set of characters, assigned to represent a specific PLAN-ORDER and to distinguish it from all other PLANORDERs. | NUMBER(20) |
| plan-order-component- content-reference-index | The unique value, or set of characters, assigned to represent a specific PLAN-ORDER-COMPONENT-CONTENT-REFERENCE for a specific PLAN-ORDER-COMPONENT-CONTENT and to distinguish it from all other PLAN-ORDER-COMPONENTCONTENT-RE FERENCEs for that PLAN-ORDER-COMPONENTCONTENT. | NUMBER(20) |
| plan-order-component- content-reference- category-code | The specific value that represents the reason a specific REFERENCE is associated to a specific PLAN-ORDER-COMPONENT-CONTENT. | CHAR(6) |
| plan-order-component- content-reference- datetime | The character string representing the point in time when a specific REFERENCE is associated with a specific PLAN-ORDER-COMPONENT-CONTENT. | CHAR(18) |
| reference-id | The unique value, or set of characters, assigned to represent a specific PLAN-ORDER and to distinguish it from all other PLANORDERs. | NUMBER(20) |
| creator-id | A value assigned to the row to identify the organisation which created that row. This is referenced by an application level business rule to an OBJ_ITEM entry with a cat_code = OR and to a corresponding ORG subtype entry. | NUMBER(20) |
| update-seqnr | An absolute sequence number, assigned to represent the validity (in terms of seniority) of a certain data item. | NUMBER(15) |

PlanOrderComponentStructure

A relationship of a PLAN-ORDER-COMPONENT as a subject and a PLAN-ORDER-COMPONENT as an object to allow multilayer relationships among elements of the same or different instances of a PLAN-ORDER.

| Wrapper Attribute | Description | JC3IEDM Physical Type |
|--|--|--------------------------|
| plan-order-component- structure-subject-plan- order-id | The unique value, or set of characters, assigned to represent a specific PLAN-ORDER and to distinguish it from all other PLANORDERs. | NUMBER(20) |
| plan-order-component- | The unique value, or set of characters, assigned to represent a specific | NUMBER(20) |

| structure-subject-plan- order-component-index | PLAN-ORDER and to distinguish it from all other PLANORDERs. | |
|--|--|------------|
| plan-order-component- structure-object-plan- order-id | The unique value, or set of characters, assigned to represent a specific PLAN-ORDER and to distinguish it from all other PLANORDERs. | NUMBER(20) |
| plan-order-component- structure-object-plan- order-component-index | The unique value, or set of characters, assigned to represent a specific PLAN-ORDER and to distinguish it from all other PLANORDERs. | NUMBER(20) |
| plan-order-component- structure-index | The unique value, or set of characters, assigned to represent a specific PLAN-ORDER-COMPONENT-STRUCTURE for a specific PLAN-ORDER-COMPONENT and to distinguish it from all other PLAN-ORDER-COMPONENT-STRUCTUREs for that PLANORDER-COMPONENT. | NUMBER(20) |
| plan-order-component- structure-category-code | The specific value that represents the type of relationship between a subject PLAN-ORDER-COMPONENT and an object PLANORDER-COMPONENT in a specific PLAN-ORDERCOMPONENT-STRUCTURE. | CHAR(6) |
| plan-order-component- structure-datetime | The character string representing the point in time when a PLAN- ORDER-COMPONENT-STRUCTURE is defined. | CHAR(18) |
| creator-id | A value assigned to the row to identify the organisation which created that row. This is referenced by an application level business rule to an OBJ_ITEM entry with a cat_code = OR and to a corresponding ORG subtype entry. | NUMBER(20) |
| update-seqnr | An absolute sequence number, assigned to represent the validity (in terms of seniority) of a certain data item. | NUMBER(15) |

PlanOrderDistribution

A record that an ORGANISATION is the intended recipient of a specific PLAN-ORDER.

| Wrapper Attribute | Description | JC3IEDM Physical Type |
|--|---|--------------------------|
| plan-order-id | The unique value, or set of characters, assigned to represent a specific PLAN-ORDER and to distinguish it from all other PLANORDERs. | NUMBER(20) |
| plan-order-distribution- index | The unique value, or set of characters, assigned to represent a specific PLAN-ORDER-DISTRIBUTION for a specific PLAN- ORDER and to distinguish it from all other PLAN-ORDERDISTRIBUTIONs for that PLAN-ORDER. | NUMBER(20) |
| plan-order-distribution- category-code | The specific value assigned to represent the type of PLAN- ORDER-DISTRIBUTION with respect to the reason for its dissemination. | CHAR(6) |
| plan-order-distribution- release-datetime | The character string representing the point in time for the intended release of a specific PLAN-ORDER to a specific ORGANISATION. | CHAR(18) |
| recipient-organisation-id | The unique value, or set of characters, assigned to represent a specific PLAN-ORDER and to distinguish it from all other PLANORDERs. | NUMBER(20) |

| creator-id | A value assigned to the row to identify the organisation which created that row. This is referenced by an application level business rule to an OBJ_ITEM entry with a cat_code = OR and to a corresponding ORG subtype entry. | NUMBER(20) |
|--------------|---|------------|
| update-seqnr | An absolute sequence number, assigned to represent the validity (in terms of seniority) of a certain data item. | NUMBER(15) |

PlanOrderDistributionAcknowledgement

A record that the organisation identified in a specific PLAN-ORDER-DISTRIBUTION has acknowledged the receipt of a specific PLAN-ORDER.

| Wrapper Attribute | Description | JC3IEDM Physical Type |
|--|--|--------------------------|
| plan-order-id | The unique value, or set of characters, assigned to represent a specific PLAN-ORDER and to distinguish it from all other PLANORDERs. | NUMBER(20) |
| plan-order-distribution- index | The unique value, or set of characters, assigned to represent a specific PLAN-ORDER and to distinguish it from all other PLANORDERs. | NUMBER(20) |
| plan-order-distribution- acknowledgement-index | The unique value, or set of characters, assigned to represent a specific PLAN-ORDER-DISTRIBUTION-ACKNOWLEDGEMENT for a specific PLAN-ORDER-DISTRIBUTION and to distinguish it from all other PLAN-ORDER-DISTRIBUTIONACKNOWLEDGEMENTs for that PLAN-ORDER-DISTRIBUTION. | NUMBER(20) |
| plan-order-distribution- acknowledgement-code | The specific value that represents the type of acknowledgement of the distribution for a specific PLAN-ORDER and a specific recipient. | CHAR(6) |
| plan-order-distribution- acknowledgement- datetime | The character string representing the point in time when acknowledgement of a distributed PLAN-ORDER by a recipient occurred. | CHAR(18) |
| creator-id | A value assigned to the row to identify the organisation which created that row. This is referenced by an application level business rule to an OBJ_ITEM entry with a cat_code = OR and to a corresponding ORG subtype entry. | NUMBER(20) |
| update-seqnr | An absolute sequence number, assigned to represent the validity (in terms of seniority) of a certain data item. | NUMBER(15) |

PlanOrderHeaderContent

Introductory subject matter that applies to the entirety of a specific PLAN-ORDER.

| Wrapper Attribute | Description | JC3IEDM Physical Type |
|---|---|--------------------------|
| plan-order-id | The unique value, or set of characters, assigned to represent a specific PLAN-ORDER and to distinguish it from all other PLANORDERs. | NUMBER(20) |
| plan-order-header- content-index | The unique value, or set of characters, assigned to represent a specific PLAN-ORDER-HEADER-CONTENT for a specific PLAN- ORDER and to distinguish it from all other PLAN-ORDER-HEADERCONTENTs for that PLAN-ORDER. | NUMBER(20) |
| plan-order-header- content-name-text | The character string assigned to represent a specific PLAN- ORDER. | VARCHAR(50) |
| plan-order-header- content-nickname-text | The character string assigned to represent an alternative name for a specific PLAN-ORDER. | VARCHAR(50) |
| plan-order-header- content-serial-number- text | The character string assigned to represent a sequential numerical identification of a specific PLAN-ORDER. | VARCHAR(15) |
| plan-order-header- content-sponsor-type-text | The character string assigned to represent the type of force, such as combined, joint, army, navy, marine, air force, or other functional command, to which a specific PLAN-ORDER applies. | VARCHAR(60) |
| plan-order-header- content-time-zone-code | The specific value assigned to represent one of the 24 longitudinal divisions of the Earth's surface in which standard time is kept as it applies to the specific PLAN-ORDER. | CHAR(6) |
| plan-order-header- content-datetime | The character string representing the point in time when the PLAN- ORDER-HEADER-CONTENT is defined. | CHAR(18) |
| plan-order-header- content-message- reference-number-text | The character string assigned for use in acknowledging a specific PLAN-ORDER in the clear. | VARCHAR(15) |
| security-classification-id | The unique value, or set of characters, assigned to represent a specific PLAN-ORDER and to distinguish it from all other PLANORDERs. | NUMBER(20) |
| creator-id | A value assigned to the row to identify the organisation which created that row. This is referenced by an application level business rule to an OBJ_ITEM entry with a cat_code = OR and to a corresponding ORG subtype entry. | NUMBER(20) |
| update-seqnr | An absolute sequence number, assigned to represent the validity (in terms of seniority) of a certain data item. | NUMBER(15) |

PlanStatus

A record of the condition of a specific PLAN.

| Wrapper Attribute | Description | JC3IEDM Physical |
|-------------------|-------------|------------------|
| | | Type |

| plan-id | The unique value, or set of characters, assigned to represent a specific PLAN-ORDER and to distinguish it from all other PLANORDERs. | NUMBER(20) |
|---|---|------------|
| plan-status-index | The unique value, or set of characters, assigned to represent a specific PLAN-STATUS for a specific PLAN and to distinguish it from all other PLAN-STATUSs for that PLAN. | NUMBER(20) |
| plan-status-development- status-code | The specific value assigned to represent the state of preparation for a specific PLAN. | CHAR(6) |
| plan-status-state-code | The specific value assigned to represent the condition for a specific PLAN. | CHAR(6) |
| plan-status-datetime | The character string representing the point in time for a specific PLAN-STATUS. | CHAR(18) |
| creator-id | A value assigned to the row to identify the organisation which created that row. This is referenced by an application level business rule to an OBJ_ITEM entry with a cat_code = OR and to a corresponding ORG subtype entry. | NUMBER(20) |
| update-seqnr | An absolute sequence number, assigned to represent the validity (in terms of seniority) of a certain data item. | NUMBER(15) |

Point

A zero dimensional LOCATION.

| Wrapper Attribute | Description | JC3IEDM Physical Type |
|---------------------|---|--------------------------|
| point-id | The unique value, or set of characters, assigned to represent a specific LOCATION and to distinguish it from all other LOCATIONs. | NUMBER(20) |
| point-category-code | The specific value that represents the class of POINT. It serves as a discriminator that partitions POINT into subtypes. | CHAR(6) |
| creator-id | A value assigned to the row to identify the organisation which created that row. This is referenced by an application level business rule to an OBJ_ITEM entry with a cat_code = OR and to a corresponding ORG subtype entry. | NUMBER(20) |
| update-seqnr | An absolute sequence number, assigned to represent the validity (in terms of seniority) of a certain data item. | NUMBER(15) |

PointReference

A RELATIVE-COORDINATE-SYSTEM that uses three specific POINTs to establish its frame of reference.

| Wrapper Attribute | Description | JC3IEDM Physical Type |
|---------------------------------------|---|--------------------------|
| relative-coordinate- system-id | The unique value, or set of characters, assigned to represent a specific RELATIVE-COORDINATE-SYSTEM and to distinguish it from all other RELATIVE-COORDINATE-SYSTEMs. | NUMBER(20) |
| point-reference-origin- point-id | The unique value, or set of characters, assigned to represent a specific RELATIVE-COORDINATE-SYSTEM and to distinguish it from all other RELATIVE-COORDINATE-SYSTEMs. | NUMBER(20) |
| point-reference-x-vector- point-id | The unique value, or set of characters, assigned to represent a specific RELATIVE-COORDINATE-SYSTEM and to distinguish it from all other RELATIVE-COORDINATE-SYSTEMs. | NUMBER(20) |
| point-reference-y-vector- point-id | The unique value, or set of characters, assigned to represent a specific RELATIVE-COORDINATE-SYSTEM and to distinguish it from all other RELATIVE-COORDINATE-SYSTEMs. | NUMBER(20) |
| creator-id | A value assigned to the row to identify the organisation which created that row. This is referenced by an application level business rule to an OBJ_ITEM entry with a cat_code = OR and to a corresponding ORG subtype entry. | NUMBER(20) |
| update-seqnr | An absolute sequence number, assigned to represent the validity (in terms of seniority) of a certain data item. | NUMBER(15) |

PolyarcArea

A SURFACE that consists of a circular arc and a polygonal segment defined by a specific LINE whose beginning coincides with the initial point of the arc and whose end coincides with the last point of the arc.

| Wrapper Attribute | Description | JC3IEDM Physical Type |
|---------------------------------------|--|--------------------------|
| polyarc-area-id | The unique value, or set of characters, assigned to represent a specific LOCATION and to distinguish it from all other LOCATIONs. | NUMBER(20) |
| polyarc-area-begin- bearing-angle | The rotational measurement clockwise from true North to the left side of a horizontal conical section used in defining a specific POLYARC-AREA. | NUMBER(7,4) |
| polyarc-area-end-bearing- angle | The rotational measurement clockwise from true North to the right side of a horizontal conical section used in defining a specific POLYARC-AREA. | NUMBER(7,4) |
| polyarc-area-arc-radius- dimension | The one-dimensional linear distance representing the distance from the vertex to the ring sector used to define part of a specific POLYARC-AREA. | NUMBER(12,3) |
| polyarc-area-defining-line- id | The unique value, or set of characters, assigned to represent a specific LOCATION and to distinguish it from all other LOCATIONs. | NUMBER(20) |

| polyarc-area-bearing- origin-point-id | The unique value, or set of characters, assigned to represent a specific LOCATION and to distinguish it from all other LOCATIONs. | NUMBER(20) |
|--|---|------------|
| creator-id | A value assigned to the row to identify the organisation which created that row. This is referenced by an application level business rule to an OBJ_ITEM entry with a cat_code = OR and to a corresponding ORG subtype entry. | NUMBER(20) |
| update-seqnr | An absolute sequence number, assigned to represent the validity (in terms of seniority) of a certain data item. | NUMBER(15) |

PolygonArea

A SURFACE that has its boundaries defined by a specific LINE.

| Wrapper Attribute | Description | JC3IEDM Physical Type |
|-----------------------------------|---|--------------------------|
| polygon-area-id | The unique value, or set of characters, assigned to represent a specific LOCATION and to distinguish it from all other LOCATIONs. | NUMBER(20) |
| polygon-area-bounding- line-id | The unique value, or set of characters, assigned to represent a specific LOCATION and to distinguish it from all other LOCATIONs. | NUMBER(20) |
| creator-id | A value assigned to the row to identify the organisation which created that row. This is referenced by an application level business rule to an OBJ_ITEM entry with a cat_code = OR and to a corresponding ORG subtype entry. | NUMBER(20) |
| update-seqnr | An absolute sequence number, assigned to represent the validity (in terms of seniority) of a certain data item. | NUMBER(15) |

Precipitation

A METEOROLOGIC-FEATURE that specifies the type of particulate matter in the Earth's atmosphere and the rate of its descent onto the Earth's surface.

| Wrapper Attribute | Description | JC3IEDM Physical Type |
|---------------------------------|--|--------------------------|
| precipitation-id | The unique value, or set of characters, assigned to represent a specific OBJECT-ITEM and to distinguish it from all other OBJECTITEMs. | NUMBER(20) |
| precipitation-category- code | The specific value that represents the prevailing class of a specific PRECIPITATION. | CHAR(6) |
| precipitation-rate | The numeric value that denotes the amount of PRECIPITATION deposited per unit time. The unit of measure is millimetres per hour. The specified | NUMBER(4,1) |

| creator-id | value must be greater than or equal to 0 (zero). A value assigned to the row to identify the organisation which created that row. This is referenced by an application level business rule to an OBJ_ITEM entry with a cat_code = OR and to a corresponding ORG subtype entry. | NUMBER(20) |
|--------------|---|------------|
| update-seqnr | An absolute sequence number, assigned to represent the validity (in terms of seniority) of a certain data item. | NUMBER(15) |

PrivateSectorOrganisationType

An ORGANISATION-TYPE that is a non-government organisation and is constituted for business, commerce, manufacturing, trade, relief or philanthropy.

| Wrapper Attribute | Description | JC3IEDM Physical Type |
|---|---|--------------------------|
| private-sector- organisation-type-id | The unique value, or set of characters, assigned to represent a specific OBJECT-TYPE and to distinguish it from all other OBJECTTYPEs. | NUMBER(20) |
| private-sector- organisation-type- category-code | The specific value that represents the class of PRIVATE-SECTOR-ORGANISATION-TYPE. | CHAR(6) |
| private-sector- organisation-type-main- activity-code | The specific value that represents the main activity of a PRIVATE-SECTOR-ORGANISATION-TYPE. | CHAR(6) |
| creator-id | A value assigned to the row to identify the organisation which created that row. This is referenced by an application level business rule to an OBJ_ITEM entry with a cat_code = OR and to a corresponding ORG subtype entry. | NUMBER(20) |
| update-seqnr | An absolute sequence number, assigned to represent the validity (in terms of seniority) of a certain data item. | NUMBER(15) |

Quay

A FACILITY that is a solidly constructed platform, usually parallel to the shoreline of navigable water, alongside which a vessel can be docked or berthed and, on which, the vessel can be accessed and cargo can be loaded or unloaded on one side of the vessel only.

| Wrapper Attribute | Description | JC3IEDM Physical Type |
|-------------------|--|--------------------------|
| quay-id | The unique value, or set of characters, assigned to represent a specific OBJECT-ITEM and to distinguish it from all other OBJECTITEMs. | NUMBER(20) |

| quay-container- handling-type-code | The specific value that represents the class of container handling equipment available at a specific QUAY. | CHAR(6) |
|--|---|--------------|
| quay-container- maximum-handling- length-dimension | The one-dimensional linear distance representing the maximum length of a container that can be handled at the QUAY. | NUMBER(12,3) |
| quay-container- maximum-handling- weight-quantity | The numeric value that represents the maximum container weight that can be handled at the QUAY. The unit of measure is kilogram. | NUMBER(9) |
| quay-crane-offloading- lift-quantity | The numeric value that represents the maximum weight that can be handled by a crane at the QUAY. The unit of measure is kilogram. | NUMBER(9) |
| quay-crane-offloading- type-code | The specific value that represents the class of crane offloading equipment available at a specific QUAY. | CHAR(6) |
| quay-day-limit-net- explosive-quantity | The numeric value that represents the maximum net explosive quantity that can be handled at the QUAY during the day. The unit of measure is kilogram. | NUMBER(6) |
| quay-draught-dimension | The one-dimensional linear distance representing the maximum draught of vessel that the specific QUAY can accommodate. | NUMBER(12,3) |
| quay-maximum- deadweight-tonnage- quantity | The numeric value that represents the maximum deadweight tonnage that can be accommodated for a vessel at the specific QUAY. The unit of measure is metric ton. | NUMBER(9) |
| quay-night-limit-net- explosive-quantity | The numeric value that represents the maximum net explosive quantity that can be handled at the QUAY during the night. The unit of measure is kilogram. | NUMBER(6) |
| quay-rail-capacity-count | The integer value representing the maximum number of goods/ freight cars that the QUAY can accommodate at the same time. | NUMBER(9) |
| quay-rail-served- indicator-code | The specific value that represents whether the QUAY has railway facilities. | CHAR(6) |
| quay-storage-code | The specific value that represents the class of storage facilities available at a specific QUAY. | CHAR(6) |
| quay-vessel-maximum- beam-dimension | The one-dimensional linear distance representing the maximum beam or width of vessel that the specific QUAY can accommodate. | NUMBER(12,3) |
| creator-id | A value assigned to the row to identify the organisation which created that row. This is referenced by an application level business rule to an OBJ_ITEM entry with a cat_code = OR and to a corresponding ORG subtype entry. | NUMBER(20) |
| update-seqnr | An absolute sequence number, assigned to represent the validity (in terms of seniority) of a certain data item. | NUMBER(15) |

RadioactiveEvent

A CBRN-EVENT involving radioactive materiel(s).

| Wrapper Attribute | Description | JC3IEDM Physical Type |
|---|---|--------------------------|
| radioactive-event-id | The unique value, or set of characters, assigned to represent a specific ACTION and to distinguish it from all other ACTIONs. | NUMBER(20) |
| radioactive-event- category-code | The specific value that represents the class of RADIOACTIVE- EVENT. It serves as a discriminator that partitions RADIOACTIVE- EVENT into subtypes. | CHAR(6) |
| radioactive-event-dose- quantity | The numeric value that represents the total radiation dose accumulated over the duration of the RADIOACTIVE-EVENT. The unit of measure is centiGray (cGy). | NUMBER(14,6) |
| radioactive-event-dose- rate | The numeric value that denotes the radiation dose rate. The unit of measure is centiGray per Hour (cGy/h). The specified value must be greater than or equal to 0 (zero). | NUMBER(16,7) |
| radioactive-event-dose- rate-trend-code | The specific value that represents the rate of change of the ionising radiation emitted by a radioactive materiel. | CHAR(6) |
| radioactive-event- volume-concentration- quantity | The numeric value that represents the level of radioactive contamination per unit volume in air or water. The unit of measure is Becquerels per cubic metre (BQM3). | NUMBER(14,6) |
| radioactive-event- surface-deposition- quantity | The numeric value that represents the level of radioactive contamination per unit area on a surface. The unit of measure is Becquerels per square metre (BQM2). | NUMBER(14,6) |
| radioactive-event- relative- decay-rate-code | The specific value that represents the rate of decay of fallout relative to the assumed normal value of 1 .2 in the Kaufmann equation. | CHAR(6) |
| creator-id | A value assigned to the row to identify the organisation which created that row. This is referenced by an application level business rule to an OBJ_ITEM entry with a cat_code = OR and to a corresponding ORG subtype entry. | NUMBER(20) |
| update-seqnr | An absolute sequence number, assigned to represent the validity (in terms of seniority) of a certain data item. | NUMBER(15) |

RadioactiveMaterielType

A CONSUMABLE-MATERIEL-TYPE that is a substance which spontaneously emits radiation, and which may kill, seriously injure, or incapacitate personnel through its physiological effects or causes the deterioration of materiel.

| Wrapper Attribute | Description | JC3IEDM Physical Type |
|-----------------------|--|--------------------------|
| radioactive-materiel- | The unique value, or set of characters, assigned to represent a specific | NUMBER(20) |

| type-id | OBJECT-TYPE and to distinguish it from all other OBJECTTYPEs. | |
|--|---|------------|
| radioactive-materiel- type-category-code | The specific value that represents the class of RADIOACTIVE-MATERIEL-TYPE. | CHAR(6) |
| radioactive-materiel- type-primary-radiation- code | The specific value that represents the most intense radiation emitted by a RADIOACTIVE-MATERIEL-TYPE. | CHAR(6) |
| creator-id | A value assigned to the row to identify the organisation which created that row. This is referenced by an application level business rule to an OBJ_ITEM entry with a cat_code = OR and to a corresponding ORG subtype entry. | NUMBER(20) |
| update-seqnr | An absolute sequence number, assigned to represent the validity (in terms of seniority) of a certain data item. | NUMBER(15) |

RadiologicalEvent

A RADIOACTIVE-EVENT involving radioactive materiel(s) but not involving nuclear materiel(s) and/or nuclear detonation.

| Wrapper Attribute | Description | JC3IEDM Physical Type |
|--|---|--------------------------|
| radiological-event-id | The unique value, or set of characters, assigned to represent a specific ACTION and to distinguish it from all other ACTIONs. | NUMBER(20) |
| radiological-event- release-category-code | The specific value that represents the type of discharge for a contaminant release in a radioactive release other than attack (ROTA) event. | CHAR(6) |
| radiological-event- isotope-concentration- ratio | The numeric quotient value that represents the proportion by weight of an isotope in a release. The value must be in the range from 0 to 1. | NUMBER(6,5) |
| creator-id | A value assigned to the row to identify the organisation which created that row. This is referenced by an application level business rule to an OBJ_ITEM entry with a cat_code = OR and to a corresponding ORG subtype entry. | NUMBER(20) |
| update-seqnr | An absolute sequence number, assigned to represent the validity (in terms of seniority) of a certain data item. | NUMBER(15) |

RailcarType

An EQUIPMENT-TYPE that is designed to operate on rail tracks.

| Wrapper Attribute | Description | JC3IEDM Physical Type |
|-----------------------------------|---|--------------------------|
| railcar-type-id | The unique value, or set of characters, assigned to represent a specific OBJECT-TYPE and to distinguish it from all other OBJECTTYPEs. | NUMBER(20) |
| railcar-type-category-code | The specific value that represents the class of RAILCAR-TYPE. | CHAR(6) |
| railcar-type-subcategory- code | The specific value that represents the detailed class of RAILCAR- TYPE. | CHAR(6) |
| railcar-type-gauge- dimension | The one-dimensional linear distance representing the horizontal distance measured from side to side and perpendicular to the central axis of a specific railcar track. | NUMBER(12,3) |
| creator-id | A value assigned to the row to identify the organisation which created that row. This is referenced by an application level business rule to an OBJ_ITEM entry with a cat_code = OR and to a corresponding ORG subtype entry. | NUMBER(20) |
| update-seqnr | An absolute sequence number, assigned to represent the validity (in terms of seniority) of a certain data item. | NUMBER(15) |

Railway

A FACILITY that is a track or set of tracks made of steel rails along which trains run.

| Wrapper Attribute | Description | JC3IEDM Physical Type |
|--|--|--------------------------|
| railway-id | The unique value, or set of characters, assigned to represent a specific OBJECT-ITEM and to distinguish it from all other OBJECTITEMs. | NUMBER(20) |
| railway-track-gauge-code | The specific value that represents the distance between the internal sides of rails on a RAILWAY line. | CHAR(6) |
| railway-track-count | The integer value representing the number of tracks on a RAILWAY line. | NUMBER(4) |
| railway-train-density- count | The integer value representing the maximum number of trains, which can be moved in each direction over a specified section of track in a 24 hour period. | NUMBER(4) |
| railway-block-distance- dimension | The one-dimensional linear distance representing the minimum length of the passing track intervals for single track lines or the safety margin related to the signalling system on double or multiple track lines. | NUMBER(12,3) |
| railway-sleeper-density- dimension | The one-dimensional linear distance representing the average horizontal distance measured from side to side and perpendicular to the central axis of the gap between two RAILWAY sleepers (ties). | NUMBER(12,3) |
| railway-gross-trailing- load-quantity | The numeric value that represents the maximum tonnage that can be moved under optimum conditions. The unit of measure is metric ton. | NUMBER(9) |
| railway-maximum-speed- rate | The numeric value that denotes the maximum speed that it is possible to move on a specific RAILWAY. The unit of measure is kilometres per hour. | NUMBER(4,1) |

| | The specified value must be greater than or equal to 0 (zero). | |
|---|---|------------|
| railway-traction-system- code | The specific value that represents the motive power (engine type) that is supported along a specific RAILWAY. | CHAR(6) |
| railway-signal-system- code | The specific value that represents the type of signal system used for the RAILWAY. | CHAR(6) |
| railway-signal-system- efficiency-code | The specific value that represents the percentage value used to compute the inevitable delays caused by the type of signalling in use on the RAILWAY line. | CHAR(6) |
| creator-id | A value assigned to the row to identify the organisation which created that row. This is referenced by an application level business rule to an OBJ_ITEM entry with a cat_code = OR and to a corresponding ORG subtype entry. | NUMBER(20) |
| update-seqnr | An absolute sequence number, assigned to represent the validity (in terms of seniority) of a certain data item. | NUMBER(15) |

Reference

Identification of a record of information.

| Wrapper Attribute | Description | JC3IEDM Physical Type |
|--------------------------------------|---|--------------------------|
| reference-id | The unique value assigned to represent a specific REFERENCE and to distinguish it from all other REFERENCEs. | NUMBER(20) |
| reference-approval- datetime | The character string representing a point in time that designates the date when the artefact that is cited in a specific REFERENCE was approved. | CHAR(18) |
| reference-content- category-code | The specific value that represents the classification of the general content of the artefact cited in a specific REFERENCE. | CHAR(6) |
| reference-creation- datetime | The character string representing a point in time that designates the creation date for the artefact cited in a specific REFERENCE. | CHAR(18) |
| reference-description-text | The character string assigned to represent a description of the artefact cited in a specific REFERENCE. | VARCHAR(255) |
| reference-electronic- source-text | The character string assigned to represent the electronic source of the artefact cited in a specific REFERENCE. | VARCHAR(50) |
| reference-file-size- quantity | The numeric value that represents the size of an electronic version of the artefact cited in a specific REFERENCE. The unit of measure is kilobyte. | NUMBER(9) |
| reference-format-text | The character string assigned to represent the data format of the artefact cited in a specific REFERENCE. | VARCHAR(50) |
| reference-language-code | The specific value that identifies the language used in the artefact cited in a specific REFERENCE. | CHAR(6) |
| reference-lifecycle-code | The specific value that represents the lifecycle of the artefact cited in a | CHAR(6) |

| | specific REFERENCE. | |
|--|---|-------------|
| reference-medium-type- code | The specific value that represents the type of medium of the artefact cited in a specific REFERENCE. | CHAR(6) |
| reference-originator-text | The character string assigned to represent the identity of the originator of the artefact cited in a specific REFERENCE. | VARCHAR(50) |
| reference-physical-size- text | The character string assigned to represent the size of a physical version of the artefact cited in a specific REFERENCE. | VARCHAR(50) |
| reference-primary- location-text | The character string assigned to represent the identity of the primary physical or electronic location of the artefact cited in a specific REFERENCE. | VARCHAR(50) |
| reference-publication- datetime | The character string representing a point in time that designates the date of publication for the artefact cited in a specific REFERENCE. | CHAR(18) |
| reference-releasability- text | The character string assigned to represent the releasability restrictions for the artefact cited in a specific REFERENCE. | VARCHAR(50) |
| reference-short-title-text | The character string assigned to represent an abbreviated title or name of the artefact cited in a specific REFERENCE. | VARCHAR(50) |
| reference-title-text | The character string assigned to represent the name of the artefact cited in a specific REFERENCE. | VARCHAR(50) |
| reference-transmittal-type- code | The specific value that represents the means by which the artefact cited in a specific REFERENCE is transmitted to the recipient. | CHAR(6) |
| reference-validity-period- begin-datetime | The character string representing a point in time that designates the beginning of the period of validity for the content in the artefact cited in a specific REFERENCE. | CHAR(18) |
| reference-validity-period- end-datetime | The character string representing a point in time that designates the end of the period of validity for the content in the artefact cited in a specific REFERENCE. | CHAR(18) |
| reference-verification- code | The specific value that represents the verification of the artefact cited in a specific REFERENCE. | CHAR(6) |
| reference-version-text | The character string assigned to represent the identification of the version of the artefact cited in a specific REFERENCE. | VARCHAR(50) |
| security-classification-id | The unique value, or set of characters, assigned to represent a specific SECURITY-CLASSIFICATION and to distinguish it from all other SECURITY-CLASSIFICATIONs. | NUMBER(20) |
| creator-id | A value assigned to the row to identify the organisation which created that row. This is referenced by an application level business rule to an OBJ_ITEM entry with a cat_code = OR and to a corresponding ORG subtype entry. | NUMBER(20) |
| update-seqnr | An absolute sequence number, assigned to represent the validity (in terms of seniority) of a certain data item. | NUMBER(15) |

ReferenceAssociation

A relationship of a REFERENCE as a subject with another REFERENCE as an object.

| Wrapper Attribute | Description | JC3IEDM Physical Type |
|--|--|--------------------------|
| reference-association- subject-reference-id | The unique value assigned to represent a specific REFERENCE and to distinguish it from all other REFERENCEs. | NUMBER(20) |
| reference-association- object-reference-id | The unique value assigned to represent a specific REFERENCE and to distinguish it from all other REFERENCEs. | NUMBER(20) |
| reference-association- index | The unique value, or set of characters, assigned to represent a specific REFERENCE-ASSOCIATION for a subject REFERENCE and an object REFERENCE and to distinguish it from all other REFERENCE-ASSOCIATIONs for those REFERENCEs. | NUMBER(20) |
| reference-association- category-code | The specific value that represents the class of relationship between a subject REFERENCE and an object REFERENCE for a specific REFERENCE-ASSOCIATION. | CHAR(6) |
| creator-id | A value assigned to the row to identify the organisation which created that row. This is referenced by an application level business rule to an OBJ_ITEM entry with a cat_code = OR and to a corresponding ORG subtype entry. | NUMBER(20) |
| update-seqnr | An absolute sequence number, assigned to represent the validity (in terms of seniority) of a certain data item. | NUMBER(15) |

RelativeCoordinateSystem

A rectangular frame of reference defined by an origin, x and y axes in the horizontal plane, and a z-axis. The vertical z-axis is normal to the xy-plane with positive direction determined from the right-hand rule when the x-axis is rotated toward the y-axis.

| Wrapper Attribute | Description | JC3IEDM Physical Type |
|--|--|--------------------------|
| relative-coordinate- system-id | The unique value, or set of characters, assigned to represent a specific RELATIVE-COORDINATE-SYSTEM and to distinguish it from all other RELATIVE-COORDINATE-SYSTEMs. | NUMBER(20) |
| relative-coordinate- system-reference- category-code | The specific value that represents the source of the reference for defining the origin and axial directions for a specific RELATIVECOORDINATE-SYSTEM. It serves as a discriminator that partitions RELATIVE-COORDINATE-SYSTEM into subtypes. | CHAR(6) |
| creator-id | A value assigned to the row to identify the organisation which created that row. This is referenced by an application level business rule to an OBJ ITEM entry with a cat code = OR and to a corresponding ORG | NUMBER(20) |

| | subtype entry. | |
|--------------|---|------------|
| update-seqnr | An absolute sequence number, assigned to represent the validity (in terms of seniority) of a certain data item. | NUMBER(15) |

RelativePoint

A POINT whose position is specified with respect to a specific RELATIVE-COORDINATE-SYSTEM.

| Wrapper Attribute | Description | JC3IEDM Physical Type |
|---|---|--------------------------|
| relative-point-id | The unique value, or set of characters, assigned to represent a specific LOCATION and to distinguish it from all other LOCATIONs. | NUMBER(20) |
| relative-point-x- coordinate-dimension | The one-dimensional linear distance representing the displacement of the specific RELATIVE-POINT along the x-axis with respect to a specific RELATIVE-COORDINATE-SYSTEM. | NUMBER(12,3) |
| relative-point-y- coordinate-dimension | The one-dimensional linear distance representing the displacement of the specific RELATIVE-POINT along the y-axis with respect to a specific RELATIVE-COORDINATE-SYSTEM. | NUMBER(12,3) |
| relative-point-z- coordinate-dimension | The one-dimensional linear distance representing the displacement of the specific RELATIVE-POINT along the z-axis with respect to a specific RELATIVE-COORDINATE-SYSTEM. | NUMBER(12,3) |
| relative-point-x-precision- code | The specific value that represents the maximum resolution used for the expression of a value of an x-coordinate. | CHAR(6) |
| relative-point-y-precision- code | The specific value that represents the maximum resolution used for the expression of a value of a y-coordinate. | CHAR(6) |
| relative-point-z-precision- code | The specific value that represents the maximum resolution used for the expression of a value of a z-coordinate. | CHAR(6) |
| relative-coordinate- system-id | The unique value, or set of characters, assigned to represent a specific LOCATION and to distinguish it from all other LOCATIONs. | NUMBER(20) |
| creator-id | A value assigned to the row to identify the organisation which created that row. This is referenced by an application level business rule to an OBJ_ITEM entry with a cat_code = OR and to a corresponding ORG subtype entry. | NUMBER(20) |
| update-seqnr | An absolute sequence number, assigned to represent the validity (in terms of seniority) of a certain data item. | NUMBER(15) |

Reporting Data

The specification of source, quality and timing that applies to reported data.

| Wrapper Attribute | Description | JC3IEDM Physical Type |
|---|---|--------------------------|
| creator-id | A value assigned to the row to identify the organisation which created that row. This is referenced by an application level business rule to an OBJ_ITEM entry with a cat_code = OR and to a corresponding ORG subtype entry. | NUMBER(20) |
| ent-cat-code | The specific value that represents the physical name of the referenced table. | CHAR(6) |
| reference-id | The unique value assigned to represent a specific REFERENCE and to distinguish it from all other REFERENCEs. | NUMBER(20) |
| reporting-data-accuracy- code | The specific value that represents, for intelligence purpose, the general appraisal of the subject matter in graded terms to indicate the extent or degree to which it has been judged to be free from mistake or error or to conform to truth or some recognised standard value. | CHAR(6) |
| reporting-data-category- code | The specific value that represents, for usual operational purposes, the nature of a specific REPORTING-DATA. | CHAR(6) |
| reporting-data-counting- indicator-code | The specific value that denotes whether the data referred to by a specific REPORTING-DATA is based on a count of objects. | CHAR(6) |
| reporting-data-credibility- code | The specific value that represents, for normal operational use, the degree of trustworthiness of the data referenced by a specific REPORTING-DATA. | CHAR(6) |
| reporting-data-id | The unique value, or set of characters, assigned to represent a specific REPORTING-DATA and to distinguish it from all other REPORTING-DATAs. | NUMBER(20) |
| reporting-data-real-data- exercise-use-only-code | The specific value that determines whether a specific REPORTING- DATA refers to real data in an exercise scenario. | CHAR(6) |
| reporting-data-reliability- code | The specific value that represents, for intelligence purpose, the general appraisal of the source in graded terms to indicate the extent to which it has been proven it can be counted on or trusted in to do as expected. | CHAR(6) |
| reporting-data-reporting- datetime | The character string representing a point in time that designates when the data referenced by the REPORTING-DATA is provided. | CHAR(18) |
| reporting-data-reporting- organisation-id | The unique value assigned to represent a specific REFERENCE and to distinguish it from all other REFERENCEs. | NUMBER(20) |
| reporting-data-source- type-code | The specific value that identifies the source type from which intelligence information is obtained and which is referred to by a specific REPORTING-DATA. | CHAR(6) |
| reporting-data-timing- | The specific value that represents the absolute, uncertain or relative | CHAR(6) |

| category-code | timing for a specific REPORTING-DATA. It serves as a discriminator that partitions REPORTING-DATA into subtypes. | |
|---------------|--|------------|
| update-seqnr | An absolute sequence number, assigned to represent the validity (in terms of seniority) of a certain data item. | NUMBER(15) |

ReportingDataAbsoluteTiming

A REPORTING-DATA that specifies effective datetime that is referenced to Universal Time.

| Wrapper Attribute | Description | JC3IEDM Physical Type |
|---|---|--------------------------|
| reporting-data-absolute- timing-reporting-data-id | The unique value, or set of characters, assigned to represent a specific REPORTING-DATA and to distinguish it from all other REPORTING-DATAs. | NUMBER(20) |
| reporting-data-absolute- timing-effective-start- datetime | The character string representing a point in time that designates the beginning of the period of effectiveness for the data referenced by a specific REPORTING-DATA-ABSOLUTE-TIMING. | CHAR(18) |
| reporting-data-absolute- timing-effective-end- datetime | The character string representing a point in time that designates the ending of the period of effectiveness for the data referenced by a specific REPORTING-DATA-ABSOLUTE-TIMING. | CHAR(18) |
| creator-id | A value assigned to the row to identify the organisation which created that row. This is referenced by an application level business rule to an OBJ_ITEM entry with a cat_code = OR and to a corresponding ORG subtype entry. | NUMBER(20) |
| update-seqnr | An absolute sequence number, assigned to represent the validity (in terms of seniority) of a certain data item. | NUMBER(15) |

ReportingDataRelativeTiming

A REPORTING-DATA that specifies effective timing that is referenced to a specific ACTION-TASK.

| Wrapper Attribute | Description | JC3IEDM Physical Type |
|--|---|--------------------------|
| reporting-data-relative- timing-reporting-data-id | The unique value, or set of characters, assigned to represent a specific REPORTING-DATA and to distinguish it from all other REPORTING-DATAs. | NUMBER(20) |
| reporting-data-relative- timing-offset-duration | The numeric value that represents a quantity of time in milliseconds from a given reference for a specific REPORTING-DATARELATIVE- | CHAR(19) |

| | TIMING. | |
|--|--|------------|
| reporting-data-relative- timing-reference-action- | The unique value, or set of characters, assigned to represent a specific REPORTING-DATA and to distinguish it from all other REPORTING- | NUMBER(20) |
| creator-id | DATAs. A value assigned to the row to identify the organisation which created that row. This is referenced by an application level business rule to an OBJ_ITEM entry with a cat_code = OR and to a corresponding ORG | NUMBER(20) |
| update-seqnr | An absolute sequence number, assigned to represent the validity (in terms of seniority) of a certain data item. | NUMBER(15) |

Request

An ACTION-TASK that states a requirement.

| Wrapper Attribute | Description | JC3IEDM Physical Type |
|---|---|--------------------------|
| request-id | The unique value, or set of characters, assigned to represent a specific ACTION and to distinguish it from all other ACTIONs. | NUMBER(20) |
| request-category-code | The specific value that represents the type classification of a specific REQUEST. | CHAR(6) |
| request-immediate- interest-indicator-code | The specific value that indicates whether the information sought in a request is of immediate interest. | CHAR(6) |
| request-latest-answer- datetime | The character string representing a point in time that designates the end of the period of usefulness of the information sought in a specific REQUEST. | CHAR(18) |
| creator-id | A value assigned to the row to identify the organisation which created that row. This is referenced by an application level business rule to an OBJ_ITEM entry with a cat_code = OR and to a corresponding ORG subtype entry. | NUMBER(20) |
| update-seqnr | An absolute sequence number, assigned to represent the validity (in terms of seniority) of a certain data item. | NUMBER(15) |

RequestAnswer

An indication of the nature of a response to a specific REQUEST for information.

| Wrapper Attribute | Description | JC3IEDM Physical Type |
|----------------------------------|---|--------------------------|
| request-id | The unique value, or set of characters, assigned to represent a specific ACTION and to distinguish it from all other ACTIONs. | NUMBER(20) |
| request-answer-index | The unique value, or set of characters, assigned to represent a specific REQUEST-ANSWER for a specific REQUEST and to distinguish it from all other REQUEST-ANSWERs for that REQUEST. | NUMBER(20) |
| request-answer-category- code | The specific value that represents the class of REQUEST-ANSWER. | CHAR(6) |
| reporting-data-id | The unique value, or set of characters, assigned to represent a specific ACTION and to distinguish it from all other ACTIONs. | NUMBER(20) |
| creator-id | A value assigned to the row to identify the organisation which created that row. This is referenced by an application level business rule to an OBJ_ITEM entry with a cat_code = OR and to a corresponding ORG subtype entry. | NUMBER(20) |
| update-seqnr | An absolute sequence number, assigned to represent the validity (in terms of seniority) of a certain data item. | NUMBER(15) |

RequestAnswerElement

A relationship between a specific REQUEST-ANSWER and a specific REPORTING-DATA that provides linkage to amplifying information for a REQUEST-ANSWER.

| Wrapper Attribute | Description | JC3IEDM Physical Type |
|----------------------------------|---|--------------------------|
| request-id | The unique value, or set of characters, assigned to represent a specific ACTION and to distinguish it from all other ACTIONs. | NUMBER(20) |
| request-answer-index | The unique value, or set of characters, assigned to represent a specific ACTION and to distinguish it from all other ACTIONs. | NUMBER(20) |
| comprising-reporting- data-id | The unique value, or set of characters, assigned to represent a specific ACTION and to distinguish it from all other ACTIONs. | NUMBER(20) |
| creator-id | A value assigned to the row to identify the organisation which created that row. This is referenced by an application level business rule to an OBJ_ITEM entry with a cat_code = OR and to a corresponding ORG subtype entry. | NUMBER(20) |
| update-seqnr | An absolute sequence number, assigned to represent the validity (in terms of seniority) of a certain data item. | NUMBER(15) |

Road

A FACILITY that is a path or way with a specially prepared surface.

| Wrapper Attribute | Description | JC3IEDM Physical Type |
|--|--|--------------------------|
| road-id | The unique value, or set of characters, assigned to represent a specific OBJECT-ITEM and to distinguish it from all other OBJECTITEMs. | NUMBER(20) |
| road-category-code | The specific value that represents the type of ROAD. | CHAR(6) |
| road-shoulder-width- code | The specific value that represents the average horizontal distance measured from side to side and perpendicular to the central axis of a specific hard shoulder (lane/area beside a highway for broken- down or not running vehicles). | CHAR(6) |
| road-traffic-density- count | The integer value representing the average number of vehicles that occupy one kilometre of road space, expressed in vehicles per kilometre. | NUMBER(4) |
| road-weather-condition- category-code | The specific value that describes the passability of a ROAD considering the impact of weather on that ROAD. | CHAR(6) |
| road-quality-code | The specific value that represents a subjective rating of the quality of the ROAD. | CHAR(6) |

| creator-id | A value assigned to the row to identify the organisation which created that row. This is referenced by an application level business rule to an OBJ_ITEM entry with a cat_code = OR and to a corresponding ORG subtype entry. | NUMBER(20) |
|--------------|---|------------|
| update-seqnr | An absolute sequence number, assigned to represent the validity (in terms of seniority) of a certain data item. | NUMBER(15) |

Route

A CONTROL-FEATURE that is the prescribed course to be travelled from a specific point of origin to a specific destination.

| Wrapper Attribute | Description | JC3IEDM Physical Type |
|---------------------------------------|---|--------------------------|
| route-id | The unique value, or set of characters, assigned to represent a specific OBJECT-ITEM and to distinguish it from all other OBJECTITEMs. | NUMBER(20) |
| route-direction-usage- code | The specific value that represents the assigned direction for the traffic on the route. | CHAR(6) |
| route-mobility-code | The specific value that indicates the suitability of a specific ROUTE for movement. | CHAR(6) |
| route-mode-of- transportation-code | The specific value that indicates the mode of transportation of a specific ROUTE. | CHAR(6) |
| creator-id | A value assigned to the row to identify the organisation which created that row. This is referenced by an application level business rule to an OBJ_ITEM entry with a cat_code = OR and to a corresponding ORG subtype entry. | NUMBER(20) |
| update-seqnr | An absolute sequence number, assigned to represent the validity (in terms of seniority) of a certain data item. | NUMBER(15) |

RouteSegment

A portion of a route usually without an intermediate stop, as defined by two consecutive significant points.

| Wrapper Attribute | Description | JC3IEDM Physical Type |
|---------------------------------|--|--------------------------|
| route-segment-id | The unique value, or set of characters, assigned to represent a specific OBJECT-ITEM and to distinguish it from all other OBJECTITEMs. | NUMBER(20) |
| route-segment-category- code | The specific value that represents the class of ROUTE-SEGMENT. It serves as a discriminator that partitions ROUTE-SEGMENT into subtypes. | CHAR(6) |

| route-segment-mobility- code | The specific value that indicates the suitability of a specific ROUTE-SEGMENT for movement. | CHAR(6) |
|---|---|------------|
| route-segment-mode-of- transportation-code | The specific value that indicates the mode of transportation of a specific ROUTE-SEGMENT. | CHAR(6) |
| creator-id | A value assigned to the row to identify the organisation which created that row. This is referenced by an application level business rule to an OBJ_ITEM entry with a cat_code = OR and to a corresponding ORG subtype entry. | NUMBER(20) |
| update-seqnr | An absolute sequence number, assigned to represent the validity (in terms of seniority) of a certain data item. | NUMBER(15) |

RouteType

A CONTROL-FEATURE-TYPE that is the prescribed course to be travelled from a point of origin to a destination.

| Wrapper Attribute | Description | JC3IEDM Physical Type |
|--|---|--------------------------|
| route-type-id | The unique value, or set of characters, assigned to represent a specific OBJECT-TYPE and to distinguish it from all other OBJECTTYPEs. | NUMBER(20) |
| route-type-category-code creator-id | The specific value that represents the class of ROUTE-TYPE. A value assigned to the row to identify the organisation which created that row. This is referenced by an application level business rule to an OBJ_ITEM entry with a cat_code = OR and to a corresponding ORG | CHAR(6) NUMBER(20) |
| update-seqnr | An absolute sequence number, assigned to represent the validity (in terms of seniority) of a certain data item. | NUMBER(15) |

RuleOfEngagement

A specification of mandatory guidance for the way a given activity is to be executed.

| Wrapper Attribute | Description | JC3IEDM Physical Type |
|----------------------------------|---|--------------------------|
| rule-of-engagement-id | The unique value, or set of characters, assigned to represent a specific RULE-OF-ENGAGEMENT and to distinguish it from all other RULE-OF-ENGAGEMENTs. | NUMBER(20) |
| rule-of-engagement- name-text | The character string assigned to represent the name of a specific RULE-OF-ENGAGEMENT. | VARCHAR(50) |

| rule-of-engagement- description-text | The character string assigned to describe a specific RULE-OF-ENGAGEMENT. | VARCHAR(255) |
|---|---|--------------|
| owning-organisation-id | The unique value, or set of characters, assigned to represent a specific OBJECT-ITEM and to distinguish it from all other OBJECTITEMs. | NUMBER(20) |
| creator-id | A value assigned to the row to identify the organisation which created that row. This is referenced by an application level business rule to an OBJ_ITEM entry with a cat_code = OR and to a corresponding ORG subtype entry. | NUMBER(20) |
| update-seqnr | An absolute sequence number, assigned to represent the validity (in terms of seniority) of a certain data item. | NUMBER(15) |

Runway

A FACILITY that is a specifically prepared surface along which aircraft take off and land.

| Wrapper Attribute | Description | JC3IEDM Physical Type |
|---|---|--------------------------|
| runway-id | The unique value, or set of characters, assigned to represent a specific OBJECT-ITEM and to distinguish it from all other OBJECTITEMs. | NUMBER(20) |
| runway-lighting- presence- indicator-code | The specific value that indicates whether a specific RUNWAY has runway lighting. | CHAR(6) |
| runway-weight-bearing- capacity-quantity | The numeric value that denotes the maximum pressure that a specific RUNWAY is capable of carrying. The unit of measure is kilograms per square centimetre. | NUMBER(8,4) |
| runway-pavement- classification-number- count | The integer value representing the pavement Classification Number (PCN), which is part of the standard ICAO (International Civil Aviation Organization) method of reporting pavement strength for pavements with bearing strength greater than 5,700 kilograms (12,500 pounds). | NUMBER(9) |
| runway-pavement-type- code | The specific value that represents the type of pavement classification, which is part of the standard ICAO (International Civil Aviation Organization) method of reporting pavement strength for pavements with bearing strength greater than 5,700 kilograms (12,500 pounds). | CHAR(6) |
| runway-pavement- subgrade-category-code | The specific value that represents the pavement subgrade classification, which is part of the standard ICAO (International Civil Aviation Organization) method of reporting pavement strength for pavements with bearing strength greater than 5,700 kilograms (12,500 pounds). | CHAR(6) |
| runway-pavement- maximum-tyre-pressure- code | The specific value that represents the pavement maximum tyre pressure classification, which is part of the standard ICAO (International Civil Aviation Organization) method of reporting pavement strength for pavements with bearing strength greater than 5,700 kilograms (1 2,500 pounds). | CHAR(6) |
| runway-pavement- evaluation-method-code | The specific value that represents the pavement evaluation method classification, which is part of the standard ICAO (International Civil Aviation Organization) method of reporting pavement strength for pavements with bearing strength greater than 5,700 kilograms (12,500) | CHAR(6) |

| | pounds). | |
|--------------|---|------------|
| creator-id | A value assigned to the row to identify the organisation which created that row. This is referenced by an application level business rule to an OBJ_ITEM entry with a cat_code = OR and to a corresponding ORG subtype entry. | NUMBER(20) |
| update-seqnr | An absolute sequence number, assigned to represent the validity (in terms of seniority) of a certain data item. | NUMBER(15) |

RunwayApproachDirectionAssociation

A relationship of a subject RUNWAY with an object APPROACH-DIRECTION.

| Wrapper Attribute | Description | JC3IEDM Physical Type |
|--|---|--------------------------|
| runway-id | The unique value, or set of characters, assigned to represent a specific OBJECT-ITEM and to distinguish it from all other OBJECTITEMs. | NUMBER(20) |
| approach-direction-id | The unique value, or set of characters, assigned to represent a specific OBJECT-ITEM and to distinguish it from all other OBJECTITEMs. | NUMBER(20) |
| runway-approach- direction-association- slope-ratio | The numeric quotient value that represents the incline of the runway seen from the direction of the APPROACH-DIRECTION as proportion of vertical change with respect to the length of the runway. The value must be in the range from09 to +.09. Note: A negative value indicates a downward slope. | NUMBER(6,5) |
| runway-approach- direction-association- landing-distance- dimension | The one-dimensional linear distance representing the length of the runway that is declared available and suitable for the ground run of an aircraft landing. The unit of measurement is feet. | NUMBER(12,3) |
| runway-approach- direction-association- takeoff-distance- dimension | The one-dimensional linear distance representing the length of the available takeoff run plus the length of the overrun, if available, for an aircraft to takeoff. The unit of measurement is feet. | NUMBER(12,3) |
| creator-id | A value assigned to the row to identify the organisation which created that row. This is referenced by an application level business rule to an OBJ_ITEM entry with a cat_code = OR and to a corresponding ORG subtype entry. | NUMBER(20) |
| update-seqnr | An absolute sequence number, assigned to represent the validity (in terms of seniority) of a certain data item. | NUMBER(15) |

SecurityClassification

The security classification applicable to an information resource within the domain of classified security information.

| Wrapper Attribute | Description | JC3IEDM Physical Type |
|---|---|--------------------------|
| security-classification-id | The unique value, or set of characters, assigned to represent a specific SECURITY-CLASSIFICATION and to distinguish it from all other SECURITY-CLASSIFICATIONs. | NUMBER(20) |
| security-classification- level-code | The specific value that represents the security classification level for the information resource. | CHAR(6) |
| security-classification- policy-text | The character string assigned to represent the organisation that defines the rules relating to the security handling for the information resource. | VARCHAR(100) |
| security-classification- caveat-text | The character string assigned to represent, for the information resource, an indication of an additional specific sensitivity, a dissemination control, or an informal marking. | VARCHAR(100) |
| creator-id | A value assigned to the row to identify the organisation which created that row. This is referenced by an application level business rule to an OBJ_ITEM entry with a cat_code = OR and to a corresponding ORG subtype entry. | NUMBER(20) |
| update-seqnr | An absolute sequence number, assigned to represent the validity (in terms of seniority) of a certain data item. | NUMBER(15) |

Slipway

A FACILITY that provides a sloping surface or inclined structure leading down to the water.

| Wrapper Attribute | Description | JC3IEDM Physical Type |
|------------------------|---|--------------------------|
| slipway-id | The unique value, or set of characters, assigned to represent a specific OBJECT-ITEM and to distinguish it from all other OBJECTITEMs. | NUMBER(20) |
| slipway-gradient-angle | The rotational measurement of a gradient, measured between the top of the slipway to the surface of the water, for a specific SLIPWAY. | NUMBER(7,4) |
| slipway-location-text | The character string assigned to represent a statement of the details that relate to the specific SLIPWAY. | VARCHAR(255) |
| creator-id | A value assigned to the row to identify the organisation which created that row. This is referenced by an application level business rule to an OBJ_ITEM entry with a cat_code = OR and to a corresponding ORG subtype entry. | NUMBER(20) |
| update-seqnr | An absolute sequence number, assigned to represent the validity (in terms of seniority) of a certain data item. | NUMBER(15) |

SolidSurfaceStatus

A GEOGRAPHIC-FEATURE-STATUS that is a record of condition of a specific solid surface.

| Wrapper Attribute | Description | JC3IEDM Physical Type |
|--|---|--------------------------|
| solid-surface-status-id | The unique value, or set of characters, assigned to represent a specific OBJECT-ITEM and to distinguish it from all other OBJECTITEMs. | NUMBER(20) |
| object-item-status-index | The unique value, or set of characters, assigned to represent a specific OBJECT-ITEM and to distinguish it from all other OBJECTITEMs. | NUMBER(20) |
| solid-surface-status-code | The specific value that represents the status of a specific solid surface. | CHAR(6) |
| solid-surface-status- demolition-status-code | The specific value that represents the status of an object destined for demolition. | CHAR(6) |
| solid-surface-status- surface-condition-code | The specific value that represents the physical status of a solid surface area. | CHAR(6) |
| solid-surface-status- surface-firmness-code | The specific value that represents the firmness of a surface area, in terms of its ability to support land vehicles or helicopters. | CHAR(6) |
| solid-surface-status- vegetation-category-code | The specific value that represents the general vegetation class of a specific SOLID-SURFACE-STATUS. | CHAR(6) |
| solid-surface-status- vegetation-subcategory- code | The specific value that represents the detailed vegetation class of a specific SOLID-SURFACE-STATUS. | CHAR(6) |
| creator-id | A value assigned to the row to identify the organisation which created that row. This is referenced by an application level business rule to an OBJ_ITEM entry with a cat_code = OR and to a corresponding ORG subtype entry. | NUMBER(20) |
| update-seqnr | An absolute sequence number, assigned to represent the validity (in terms of seniority) of a certain data item. | NUMBER(15) |

SphereVolume

A GEOMETRIC-VOLUME that has its horizontal boundaries defined by the spherical surface determined by the radius and the specified POINT.

| Wrapper Attribute | Description | JC3IEDM Physical Type |
|------------------------------------|---|--------------------------|
| sphere-volume-id | The unique value, or set of characters, assigned to represent a specific LOCATION and to distinguish it from all other LOCATIONs. | NUMBER(20) |
| sphere-volume-radius- dimension | The one-dimensional linear distance representing the radius from the centre that defines the surface for a specific SPHERE- VOLUME. | NUMBER(12,3) |
| sphere-volume-centre- point-id | The unique value, or set of characters, assigned to represent a specific LOCATION and to distinguish it from all other LOCATIONs. | NUMBER(20) |
| creator-id | A value assigned to the row to identify the organisation which created that row. This is referenced by an application level business rule to an OBJ_ITEM entry with a cat_code = OR and to a corresponding ORG subtype entry. | NUMBER(20) |
| update-seqnr | An absolute sequence number, assigned to represent the validity (in terms of seniority) of a certain data item. | NUMBER(15) |

StorageCapability

A CAPABILITY, required for planning, of those FACILITYs and MATERIELs or EQUIPMENT-TYPEs and FACILITYTYPEs that are deemed as having the ability to hold a specific OBJECT-TYPE.

| Wrapper Attribute | Description | JC3IEDM Physical Type |
|--|---|--------------------------|
| storage-capability-id | The unique value, or set of characters, assigned to represent a specific CAPABILITY and to distinguish it from all other CAPABILITYs. | NUMBER(20) |
| storage-capability-cargo- category-code | The specific value that represents the class of cargo subject to the STORAGE-CAPABILITY. | CHAR(6) |
| storage-capability- descriptor-code | The specific value that represents the STORAGE-CAPABILITY that is being quantified. | CHAR(6) |
| storage-capability- condition-code | The specific value that represents the type of storage condition. | CHAR(6) |
| object-type-id | The unique value, or set of characters, assigned to represent a specific CAPABILITY and to distinguish it from all other CAPABILITYs. | NUMBER(20) |

| creator-id | A value assigned to the row to identify the organisation which created that row. This is referenced by an application level business rule to an | NUMBER(20) |
|--------------|---|------------|
| | OBJ_ITEM entry with a cat_code = OR and to a corresponding ORG subtype entry. | |
| update-seqnr | An absolute sequence number, assigned to represent the validity (in terms of seniority) of a certain data item. | NUMBER(15) |

SubsurfaceVesselType

A vessel principally designed to operate under the water surface.

| Wrapper Attribute | Description | JC3IEDM Physical Type |
|--|---|--------------------------|
| subsurface-vessel-type-id | The unique value, or set of characters, assigned to represent a specific OBJECT-TYPE and to distinguish it from all other OBJECTTYPEs. | NUMBER(20) |
| subsurface-vessel-type- category-code | The specific value that represents the class of subsurface vessel. | CHAR(6) |
| subsurface-vessel-type- dived-displacement- quantity | The numeric value that represents the volume of water that is moved by the subsurface vessel when it is entirely below the surface. The unit of measure is ton. | NUMBER(9) |
| subsurface-vessel-type- speed-cavitation-quantity | The numeric value that represents the speed at which the subsurface vessel will form bubbles or a vacuum in the water. The unit of measure is knots. | NUMBER(3) |
| subsurface-vessel-type- torpedo-loading-gear- indicator-code | The specific value that indicates whether a subsurface vessel has torpedo loading rails and lifting bands. | CHAR(6) |
| creator-id | A value assigned to the row to identify the organisation which created that row. This is referenced by an application level business rule to an OBJ_ITEM entry with a cat_code = OR and to a corresponding ORG subtype entry. | NUMBER(20) |
| update-seqnr | An absolute sequence number, assigned to represent the validity (in terms of seniority) of a certain data item. | NUMBER(15) |

SupportCapability

A CAPABILITY, required for planning, of those FACILITYS, MATERIELs and ORGANISATIONS or FACILITYTYPES, EQUIPMENT-TYPES and ORGANISATION-TYPES that are deemed as having the ability to provide supplies or services.

| Wrapper Attribute | Description | JC3IEDM Physical Type |
|--|---|--------------------------|
| support-capability-id | The unique value, or set of characters, assigned to represent a specific CAPABILITY and to distinguish it from all other CAPABILITYs. | NUMBER(20) |
| support-capability- category-code | The specific value that represents the class of SUPPORT-CAPABILITY. | CHAR(6) |
| support-capability- descriptor-code | The specific value that represents the SUPPORT-CAPABILITY that is being quantified. | CHAR(6) |
| creator-id | A value assigned to the row to identify the organisation which created that row. This is referenced by an application level business rule to an OBJ_ITEM entry with a cat_code = OR and to a corresponding ORG subtype entry. | NUMBER(20) |
| update-seqnr | An absolute sequence number, assigned to represent the validity (in terms of seniority) of a certain data item. | NUMBER(15) |

Surface

A two-dimensional LOCATION.

| Wrapper Attribute | Description | JC3IEDM Physical Type |
|-----------------------|---|--------------------------|
| surface-id | The unique value, or set of characters, assigned to represent a specific LOCATION and to distinguish it from all other LOCATIONs. | NUMBER(20) |
| surface-category-code | The specific value that represents the class of SURFACE. It serves as a discriminator that partitions SURFACE into subtypes. | CHAR(6) |
| creator-id | A value assigned to the row to identify the organisation which created that row. This is referenced by an application level business rule to an OBJ_ITEM entry with a cat_code = OR and to a corresponding ORG subtype entry. | NUMBER(20) |
| update-seqnr | An absolute sequence number, assigned to represent the validity (in terms of seniority) of a certain data item. | NUMBER(15) |

SurfaceVesselType

A vessel principally designed to operate on the water surface.

| Wrapper Attribute | Description | JC3IEDM Physical Type |
|--|---|--------------------------|
| surface-vessel-type-id | The unique value, or set of characters, assigned to represent a specific OBJECT-TYPE and to distinguish it from all other OBJECTTYPEs. | NUMBER(20) |
| surface-vessel-type- category-code | The specific value that represents the class of surface vessel. | CHAR(6) |
| surface-vessel-type- displacement-quantity | The numeric value that represents the maximum volume of water moved by the vessel when it is fully loaded. The unit of measure is cubic metre. | NUMBER(9) |
| surface-vessel-type- maximum-deck-load- quantity | The numeric value that represents the Ship's maximum allowable deck load. The unit of measure is kilogram. | NUMBER(9) |
| creator-id | A value assigned to the row to identify the organisation which created that row. This is referenced by an application level business rule to an OBJ_ITEM entry with a cat_code = OR and to a corresponding ORG subtype entry. | NUMBER(20) |
| update-seqnr | An absolute sequence number, assigned to represent the validity (in terms of seniority) of a certain data item. | NUMBER(15) |

SurfaceVolume

A GEOMETRIC-VOLUME that has its horizontal boundaries defined by a specific SURFACE.

| Wrapper Attribute | Description | JC3IEDM Physical Type |
|--|---|--------------------------|
| surface-volume-id | The unique value, or set of characters, assigned to represent a specific LOCATION and to distinguish it from all other LOCATIONs. | NUMBER(20) |
| surface-volume-defining- surface-id | The unique value, or set of characters, assigned to represent a specific LOCATION and to distinguish it from all other LOCATIONs. | NUMBER(20) |
| creator-id | A value assigned to the row to identify the organisation which created that row. This is referenced by an application level business rule to an OBJ_ITEM entry with a cat_code = OR and to a corresponding ORG subtype entry. | NUMBER(20) |
| update-seqnr | An absolute sequence number, assigned to represent the validity (in terms of seniority) of a certain data item. | NUMBER(15) |

SurveillanceCapability

A CAPABILITY, required for planning, of those FACILITYS, MATERIELS, ORGANISATIONS and PERSONS or FACILITY-TYPES, EQUIPMENT-TYPES, ORGANISATION-TYPES and PERSON-TYPES that are deemed as having the nominal ability to observe aerospace, surface or subsurface areas, places, persons, or things, by visual, aural, electronic, photographic or other means.

| Wrapper Attribute | Description | JC3IEDM Physical Type |
|---|---|--------------------------|
| surveillance-capability-id | The unique value, or set of characters, assigned to represent a specific CAPABILITY and to distinguish it from all other CAPABILITYs. | NUMBER(20) |
| surveillance-capability- category-code | The specific value that represents the class of SURVEILLANCE-CAPABILITY. | CHAR(6) |
| surveillance-capability- descriptor-code | The specific value that represents the SURVEILLANCE-CAPABILITY that is being quantified. | CHAR(6) |
| creator-id | A value assigned to the row to identify the organisation which created that row. This is referenced by an application level business rule to an OBJ_ITEM entry with a cat_code = OR and to a corresponding ORG subtype entry. | NUMBER(20) |
| update-seqnr | An absolute sequence number, assigned to represent the validity (in terms of seniority) of a certain data item. | NUMBER(15) |

Target

An ACTION-OBJECTIVE-ITEM that is subject to capture, destruction or intelligence operations.

| Wrapper Attribute | Description | JC3IEDM Physical Type |
|--------------------------------------|--|--------------------------|
| action-id | The unique value, or set of characters, assigned to represent a specific ACTION and to distinguish it from all other ACTIONs. | NUMBER(20) |
| action-objective-index | The unique value, or set of characters, assigned to represent a specific ACTION and to distinguish it from all other ACTIONs. | NUMBER(20) |
| target-engagement- authority-code | The specific value that represents the type of employment authorised for a specific TARGET. | CHAR(6) |
| target-identifier-text | The character string assigned to represent the common additional reference assigned to the target by an organisation. | VARCHAR(15) |
| target-persistence- duration | The numeric value that represents a quantity of time in milliseconds that a specific TARGET is expected to remain available as a target. | CHAR(19) |

| target-description-text | The character string assigned to represent the common additional reference assigned to the TARGET. | VARCHAR(20) |
|-------------------------|---|-------------|
| creator-id | A value assigned to the row to identify the organisation which created that row. This is referenced by an application level business rule to an OBJ_ITEM entry with a cat_code = OR and to a corresponding ORG subtype entry. | NUMBER(20) |
| update-seqnr | An absolute sequence number, assigned to represent the validity (in terms of seniority) of a certain data item. | NUMBER(15) |

TargetPersonnelProtection

An assessment of the general protective posture of personnel with respect to first and second volleys for the specific TARGET.

| Wrapper Attribute | Description | JC3IEDM Physical Type |
|---|---|--------------------------|
| action-id | The unique value, or set of characters, assigned to represent a specific ACTION and to distinguish it from all other ACTIONs. | NUMBER(20) |
| action-objective-index | The unique value, or set of characters, assigned to represent a specific ACTION and to distinguish it from all other ACTIONs. | NUMBER(20) |
| target-personnel- protection-category-code | The specific value that denotes the protective posture of personnel for the specific TARGET. | CHAR(6) |
| reporting-data-id | The unique value, or set of characters, assigned to represent a specific ACTION and to distinguish it from all other ACTIONs. | NUMBER(20) |
| creator-id | A value assigned to the row to identify the organisation which created that row. This is referenced by an application level business rule to an OBJ_ITEM entry with a cat_code = OR and to a corresponding ORG subtype entry. | NUMBER(20) |
| update-seqnr | An absolute sequence number, assigned to represent the validity (in terms of seniority) of a certain data item. | NUMBER(15) |

TaskFormationType

A MILITARY-ORGANISATION-TYPE that is constituted on a temporary or semi-permanent basis for the purpose of carrying out a specific operation, mission or task.

| Wrapper Attribute | Description | JC3IEDM Physical Type |
|---------------------------------------|---|--------------------------|
| task-formation-type-id | The unique value, or set of characters, assigned to represent a specific OBJECT-TYPE and to distinguish it from all other OBJECT-TYPEs. | NUMBER(20) |
| task-formation-type-category- code | The specific value that represents the class of TASK-FORMATION-TYPE. | CHAR(6) |
| creator-id | A value assigned to the row to identify the organisation which created that row. This is referenced by an application level business rule to an | NUMBER(20) |
| | OBJ_ITEM entry with a cat_code = OR and to a corresponding ORG subtype entry. | |
| update-seqnr | An absolute sequence number, assigned to represent the validity (in terms of seniority) of a certain data item. | NUMBER(15) |

TrackArea

A SURFACE that is a rectangular section with its length defined by the two specific POINTs and its width by the sum of the widths to the left and right of the connecting line between the two points.

| Wrapper Attribute | Description | JC3IEDM Physical Type |
|--------------------------------------|--|--------------------------|
| track-area-id | The unique value, or set of characters, assigned to represent a specific LOCATION and to distinguish it from all other LOCATIONs. | NUMBER(20) |
| track-area-left-width- dimension | The one-dimensional linear distance representing the horizontal distance to the left measured orthogonally to the reference axis for a specific TRACK-AREA. | NUMBER(12,3) |
| track-area-right-width- dimension | The one-dimensional linear distance representing the horizontal distance to the right measured orthogonally to the reference axis for a specific TRACK-AREA. | NUMBER(12,3) |
| track-area-begin-point-id | The unique value, or set of characters, assigned to represent a specific LOCATION and to distinguish it from all other LOCATIONs. | NUMBER(20) |
| track-area-end-point-id | The unique value, or set of characters, assigned to represent a specific LOCATION and to distinguish it from all other LOCATIONs. | NUMBER(20) |
| creator-id | A value assigned to the row to identify the organisation which created | NUMBER(20) |

| | that row. This is referenced by an application level business rule to an OBJ_ITEM entry with a cat_code = OR and to a corresponding ORG subtype entry. | |
|--------------|--|------------|
| update-seqnr | An absolute sequence number, assigned to represent the validity (in terms of seniority) of a certain data item. | NUMBER(15) |

TransmissionCapability

A CAPABILITY, required for planning, of those MATERIELs or MATERIEL-TYPEs that are deemed as having the ability to generate, receive or affect signals in the electromagnetic spectrum.

| Wrapper Attribute | Description | JC3IEDM Physical Type |
|---|--|--------------------------|
| transmission-capability-id | The unique value, or set of characters, assigned to represent a specific CAPABILITY and to distinguish it from all other CAPABILITYs. | NUMBER(20) |
| transmission-capability- category-code | The specific value that represents the class of TRANSMISSION-CAPABILITY. | CHAR(6) |
| transmission-capability- descriptor-code | The specific value that represents the TRANSMISSION-CAPABILITY that is being quantified. | CHAR(6) |
| electronic-equipment-type-id | The unique value, or set of characters, assigned to represent a specific CAPABILITY and to distinguish it from all other CAPABILITYs. | NUMBER(20) |
| creator-id | A value assigned to the row to identify the organisation which created that row. This is referenced by an application level business rule to an OBJ_ITEM entry with a cat_code = OR and to a corresponding | NUMBER(20) |
| update-seqnr | ORG subtype entry. An absolute sequence number, assigned to represent the validity (in terms of seniority) of a certain data item. | NUMBER(15) |

Unit

A military ORGANISATION whose structure is prescribed by competent authority.

| Wrapper Attribute | Description | JC3IEDM Physical Type |
|---------------------------------------|---|--------------------------|
| unit-id | The unique value, or set of characters, assigned to represent a specific OBJECT-ITEM and to distinguish it from all other OBJECT-ITEMs. | NUMBER(20) |
| unit-formal-abbreviated- name-text | The character string specifying the common formal abbreviation used to designate a specific UNIT. | VARCHAR(100) |
| unit-identification-text | The character string assigned to represent a unit's identification. | VARCHAR(15) |

| creator-id | A value assigned to the row to identify the organisation which created that row. This is referenced by an application level business rule to an OBJ_ITEM entry with a cat_code = OR and to a corresponding ORG subtype entry. | NUMBER(20) |
|--------------|---|------------|
| update-seqnr | An absolute sequence number, assigned to represent the validity (in terms of seniority) of a certain data item. | NUMBER(15) |

UnitType

A MILITARY-ORGANISATION-TYPE whose structure is prescribed by competent authority.

| Wrapper Attribute | Description | JC3IEDM Physical Type |
|--|---|--------------------------|
| unit-type-id | The unique value, or set of characters, assigned to represent a specific OBJECT-TYPE and to distinguish it from all other OBJECTTYPEs. | NUMBER(20) |
| unit-type-category-code | The specific value that represents the class of UNIT-TYPE. | CHAR(6) |
| unit-type-arm-category- code | The specific value that represents the designation of a military branch for a particular UNIT-TYPE. | CHAR(6) |
| unit-type-arm- specialisation-code | The specific value that qualifies the functional specialisation of a particular UNIT-TYPE. | CHAR(6) |
| unit-type-supplementary- specialisation-code | The specific value that supplements the designation of a particular UNIT-TYPE. | CHAR(6) |
| unit-type-general-mobility- code | The specific value that represents the general mobility of a unit, seen as a whole. | CHAR(6) |
| unit-type-qualifier-code | The specific value that conveys additional information on the specified UNIT-TYPE. | CHAR(6) |
| unit-type-size-code | The specific value that represents the relative size of the commonly accepted configuration of military formations. | CHAR(6) |
| unit-type-principal- equipment-type-id | The unique value, or set of characters, assigned to represent a specific OBJECT-TYPE and to distinguish it from all other OBJECTTYPEs. | NUMBER(20) |
| unit-type-supported- military-organisation-type- id | The unique value, or set of characters, assigned to represent a specific OBJECT-TYPE and to distinguish it from all other OBJECT-TYPEs. | NUMBER(20) |
| creator-id | A value assigned to the row to identify the organisation which created that row. This is referenced by an application level business rule to an OBJ_ITEM entry with a cat_code = OR and to a corresponding ORG subtype entry. | NUMBER(20) |
| update-seqnr | An absolute sequence number, assigned to represent the validity (in terms of seniority) of a certain data item. | NUMBER(15) |

UxoStatus

A MATERIEL-STATUS that is a record of the condition of an explosive ordnance that has been primed, fused, armed, or otherwise prepared for action, and which has been fired, dropped, launched, placed in such a manner, as to constitute a hazard to operation, and remains unexploded either by malfunction or for any other cause.

| Wrapper Attribute | Description | JC3IEDM Physical Type |
|---------------------------|---|--------------------------|
| uxo-status-id | The unique value, or set of characters, assigned to represent a specific OBJECT-ITEM and to distinguish it from all other OBJECTITEMs. | NUMBER(20) |
| object-item-status-index | The unique value, or set of characters, assigned to represent a specific OBJECT-ITEM and to distinguish it from all other OBJECTITEMs. | NUMBER(20) |
| uxo-status-exposure-code | The specific value that represents the visual status of a specific Unexploded Explosive Ordnance. | CHAR(6) |
| uxo-status-qualifier-code | The specific value that represents the qualification status of a specific Unexploded Explosive Ordnance. | CHAR(6) |
| creator-id | A value assigned to the row to identify the organisation which created that row. This is referenced by an application level business rule to an OBJ_ITEM entry with a cat_code = OR and to a corresponding ORG subtype entry. | NUMBER(20) |
| update-seqnr | An absolute sequence number, assigned to represent the validity (in terms of seniority) of a certain data item. | NUMBER(15) |

VehicleType

An EQUIPMENT-TYPE that is designed to operate on land routes (other than rail) with a primary role of transporting personnel, equipment or supplies.

| Wrapper Attribute | Description | JC3IEDM Physical Type |
|--------------------------------|--|--------------------------|
| vehicle-type-id | The unique value, or set of characters, assigned to represent a specific OBJECT-TYPE and to distinguish it from all other OBJECTTYPEs. | NUMBER(20) |
| vehicle-type-category- code | The specific value that represents the class of VEHICLE-TYPE. | CHAR(6) |
| creator-id | A value assigned to the row to identify the organisation which created that row. This is referenced by an application level business rule to an OBJ ITEM entry with a cat code = OR and to a corresponding ORG | NUMBER(20) |

| | subtype entry. | |
|--------------|---|------------|
| update-seqnr | An absolute sequence number, assigned to represent the validity (in terms of seniority) of a certain data item. | NUMBER(15) |

VerticalDistance

A specification of the altitude or height of a point or a level as measured with respect to a specified reference datum in the direction normal to the plane that is tangent to the WGS84 ellipsoid of revolution.

| Wrapper Attribute | Description | JC3IEDM Physical Type |
|--------------------------------------|---|--------------------------|
| vertical-distance-id | The unique value, or set of characters, assigned to represent a specific VERTICAL-DISTANCE and to distinguish it from all other VERTICAL-DISTANCEs. | NUMBER(20) |
| vertical-distance- reference-code | The specific value that represents the reference system for a specific VERTICAL-DISTANCE. | CHAR(6) |
| vertical-distance- dimension | The one-dimensional linear distance representing the distance with respect to the specified vertical datum. | NUMBER(12,3) |
| vertical-distance- precision-code | The specific value that denotes the precision of specifying a VERTICAL-DISTANCE. | CHAR(6) |
| vertical-distance-datum- text | The character string assigned to represent a specific vertical reference datum. | VARCHAR(50) |
| creator-id | A value assigned to the row to identify the organisation which created that row. This is referenced by an application level business rule to an OBJ_ITEM entry with a cat_code = OR and to a corresponding ORG subtype entry. | NUMBER(20) |
| update-seqnr | An absolute sequence number, assigned to represent the validity (in terms of seniority) of a certain data item. | NUMBER(15) |

VesselType

An EQUIPMENT-TYPE that is designed to operate on or under the water surface.

| Wrapper Attribute | Description | JC3IEDM Physical Type |
|-------------------|--|--------------------------|
| vessel-type-id | The unique value, or set of characters, assigned to represent a specific | NUMBER(20) |

| | OBJECT-TYPE and to distinguish it from all other OBJECTTYPEs. | |
|--|--|---------------|
| vessel-type-category-code | The specific value that represents the class of VESSEL-TYPE. It serves as a discriminator that partitions VESSEL-TYPE into subtypes. | |
| vessel-type-magnetic- degaussing-code-number- quantity | The numeric value that represents the peak vertical component of the magnetic field under a ship on the worst heading and at certain depth. The unit of measure is microtesla. | |
| vessel-type-prismatic- coefficient-ratio | The numeric quotient value that represents a ratio of the volume displaced by the hull in relation to the volume of a prism or cylinder of cross section equal to the greatest cross-section of the submerged part of the hull and of length equal to the ships length between perpendiculars. The value must be in the range from 0 to 1. | NUMBER(6,5) |
| vessel-type-dead-weight- quantity | The numeric value that represents the carrying capacity of a ship. Dead weight is the difference between the Full displacement (Gross weight) and the Light displacement (Net weight). The unit of measure is metric ton. | NUMBER(6) |
| vessel-type-draught- dimension | The numeric value of the distance from the Deep Water Line (DWL) to the lowest permanent projection on the hull of a vessel type including sonar domes, propellers, rudders, or other projections. | NUMBER(1 2,3) |
| vessel-type-gross- registered-tonnage- quantity | The numeric value that represents a ship's internal cubic capacity or freight-carrying capacity. The unit of measure is Gross Registered Tonnage (GRT). A unit of Gross Registered Tonnage is equal to 2.83 cubic metres. | |
| vessel-type-height-above- the- waterline-dimension | The one-dimensional linear distance representing the distance from the waterline to the topmost point of an unloaded vessel. | |
| vessel-type-propeller- count | The integer value representing the number of propellers on the ship. | NUMBER(2) |
| vessel-type-propulsion- type-code | The specific value that represents the type of power used to move the vessel. CHAR(6) | |
| vessel-type-operational- displacement-quantity | The numeric value that represents the weight or volume of water moved by the vessel on the surface of the water. The unit of measure is metric ton. | NUMBER(9) |
| vessel-type-maximum- speed-rate | The numeric value of the maximum speed that a vessel type can maintain for one hour or less with a clean hull immediately out of dry docking or refit. The speed is measured in knots. The specified value must be greater than or equal to 0 (zero). | |
| vessel-type-acoustic- merit-index-quantity | The numeric value that indicates the total acoustic level. NUMBER(6) | |
| creator-id | A value assigned to the row to identify the organisation which created that row. This is referenced by an application level business rule to an OBJ_ITEM entry with a cat_code = OR and to a corresponding ORG subtype entry. | |
| update-seqnr | An absolute sequence number, assigned to represent the validity (in terms of seniority) of a certain data item. | NUMBER(15) |

Visibility

A METEOROLOGIC-FEATURE that specifies the distance at which an object illuminated by light in the visual spectrum can be detected.

| Wrapper Attribute | Description | JC3IEDM Physical Type |
|----------------------------|---|--------------------------|
| visibility-id | The unique value, or set of characters, assigned to represent a specific OBJECT-ITEM and to distinguish it from all other OBJECTITEMs. | NUMBER(20) |
| visibility-category-code | The specific value that represents the class of obscurant that governs a particular VISIBILITY. | CHAR(6) |
| visibility-direction-code | The specific value that represents the direction for which a specific VISIBILITY is valid. | CHAR(6) |
| visibility-range-dimension | The one-dimensional linear distance representing the distance which can be surveyed using visual observation for a specific VISIBILITY. | NUMBER(12,3) |
| creator-id | A value assigned to the row to identify the organisation which created that row. This is referenced by an application level business rule to an OBJ_ITEM entry with a cat_code = OR and to a corresponding ORG subtype entry. | NUMBER(20) |
| update-seqnr | An absolute sequence number, assigned to represent the validity (in terms of seniority) of a certain data item. | NUMBER(15) |

WeaponType

An EQUIPMENT-TYPE of any kind used in warfare or combat to attack and overcome an enemy.

| Wrapper Attribute | Description | JC3IEDM Physical Type |
|--|---|--------------------------|
| weapon-type-id | The unique value, or set of characters, assigned to represent a specific OBJECT-TYPE and to distinguish it from all other OBJECTTYPEs. | NUMBER(20) |
| weapon-type-category- code | The specific value that represents the class of WEAPON-TYPE. | CHAR(6) |
| weapon-type- subcategory-code | The specific value that represents the detailed class of WEAPON-TYPE. | CHAR(6) |
| weapon-type-calibre-text | The character string assigned to represent a specific calibre of a WEAPON-TYPE. | VARCHAR(1 5) |
| weapon-type-fire- guidance-indicator-code | The specific value that indicates whether a specific WEAPON-TYPE provides fire guidance. | CHAR(6) |
| creator-id | A value assigned to the row to identify the organisation which created that row. This is referenced by an application level business rule to an | NUMBER(20) |

| | OBJ_ITEM entry with a cat_code = OR and to a corresponding ORG subtype entry. | |
|--------------|---|------------|
| update-seqnr | An absolute sequence number, assigned to represent the validity (in terms of seniority) of a certain data item. | NUMBER(15) |

Wind

A METEOROLOGIC-FEATURE that specifies the velocity and directional characteristics of atmospheric movement.

| Wrapper Attribute | Description | JC3IEDM Physical Type |
|---|---|--------------------------|
| wind-id | The unique value, or set of characters, assigned to represent a specific OBJECT-ITEM and to distinguish it from all other OBJECTITEMs. | NUMBER(20) |
| wind-category-code | The specific value that represents the class of WIND. | CHAR(6) |
| wind-air-stability- category-code | The specific value used to indicate the class of air stability. | CHAR(6) |
| wind-altitude-layer-code | The specific value used to indicate the class of the altitude for a specific set of reported wind data. | CHAR(6) |
| wind-direction-angle | The rotational measurement clockwise between the line of true North and the direction from which a specific WIND originates. | NUMBER(7,4) |
| wind-effective-downwind- direction-angle | The rotational measurement of the mean downwind direction at ground level in the hazard area towards which the cloud travels. | NUMBER(7,4) |
| wind-speed-rate | The numeric value that denotes the distance per unit time of a specific WIND. The unit of measure is kilometres per hour. The specified value must be greater than or equal to 0 (zero). | NUMBER(8,4) |
| wind-nuclear-yield- qualifier-code | The specific value used to identify predicted wind values associated with nuclear fallout prediction for a specific Nuclear yield group. | CHAR(6) |
| creator-id | A value assigned to the row to identify the organisation which created that row. This is referenced by an application level business rule to an OBJ_ITEM entry with a cat_code = OR and to a corresponding ORG subtype entry. | NUMBER(20) |
| update-seqnr | An absolute sequence number, assigned to represent the validity (in terms of seniority) of a certain data item. | NUMBER(15) |

Annex C: Transactionals and OCL

(normative)

Note: the oclConstructionSequences provided in this annex intended to be informational in nature and not intended to executable in their current form. It is up to a developer to determine if it is benefitial to include these sequences into the formal expression of function.

C.1 Action

C.1.1 Action_Context

The Action_Context Transactional Artifact captures information that associates an individual action with a defined context. Frequently the context will specify the conditions that must precede the action or those that should follow as a result of it.

oclConstructionSequence

Context Action_Context

let step1 ReadPlan 1 = Tuple{sourceAttr = self.ActionContext.action-id, targetAttr = self.Action.action-id}

let step1ReadSeq = Sequence{ step1ReadPlan1}

let step1 = Tuple{source = self.ActionContext, target = self.Action, multiplicity = 1, rdSeq = step1 ReadSeq}

 $let \ step 2 Read Plan \ 1 = Tuple \{source Attr = self. Action Context_id, \ target Attr = self. Context_Specification.context-id\}$

let step2ReadSeq = Sequence{ step2ReadPlan1}

let step2 = Tuple{source = self.ActionContext, target = self.Context_Specification, multiplicity = 1, rdSeq = step2ReadSeq}

let constructionSequence = Sequence{self.ActionContext, step 1, step2}

Enclosing Transactional: Action Context

| Connector | Subtented (Enclosed) Element | Constraints and Tagged Values |
|-------------------------|------------------------------|--------------------------------|
| Name: Type: Aggregation | Action («Wrapper») | Navigation Constraints: Tagged |

| | | Values: |
|-------------------------|---|--|
| Name: Type: Aggregation | Context_Specification («Transactional») | Navigation Constraints: Tagged |
| | | Values: |
| Name: Identifier | ActionContext («Wrapper») | Navigation Constraints: |
| WatchPoint | | Tagged Values: |
| Type: Aggregation | | isIdentifier = True; isWatchPoint = True |

C.1.2 Action_Context_Status

The Action _Context _Status Transactional Artifact captures information regarding the status of the association between an individual action and a defined context as perceived by the establishing organization. The status is used to indicate the beginning and termination times of the association.

oclConstructionSequence

Context Action_Context_Status

let step1ReadPlan1 = Tuple{sourceAttr = self.ActionContextStatus.action-context-status-establishing-organisation-id, targetAttr = self.Organisation.organisation.id}

let step1ReadSeq = Sequence{ step1ReadPlan1}

let step1 = Tuple{source = self.ActionContextStatus, target = self.Organisation, multiplicity = 1, rdSeq = step1 ReadSeq}

 $let \ step 2 Read Plan \ 1 = Tuple \{source Attr = self. Action Context Status. action-id, \ target Attr = self. Action _Context. action-id \}$

let step2ReadPlan2 = Tuple{sourceAttr = self.ActionContextStatus.context-id, targetAttr = self.Action Context.context-id}

let step2ReadPlan3 = Tuple{sourceAttr = self.ActionContextStatus.action-context-index, targetAttr = self.Action_Context.action-context-index}

let step2ReadSeq = Sequence{ step2ReadPlan1, step2ReadPlan2, step2ReadPlan3}

let step2 = Tuple{source = self.ActionContextStatus, target = self.Action Context, multiplicity = 1, rdSeq = step2ReadSeq}

let constructionSequence = Sequence{self.ActionContextStatus, step 1, step2}

Enclosing Transactional: Action Context Status

| Connector | Subtented (Enclosed) Element | Constraints and Tagged Values |
|---|-------------------------------------|--|
| Name: Type: Aggregation | Action_Context («Transactional») | Navigation Constraints: Tagged Values: |
| Name: WatchPoint Identifier Type: Aggregation | ActionContextStatus («Wrapper») | Navigation Constraints: Tagged Values: isIdentifier = True; isWatch Point = True |
| Name: Type: Aggregation | Organisation (Wrapper») | Navigation Constraints: Tagged Values: |
| Name: Type: Aggregation | Organisation_Item (Transactional ») | Navigation Constraints: Tagged Values: |

C.1.3 Action_Effect

The Action _Effect Transactional Artifact captures information that specifies the perceived effects of an individual action (planned or realized) against a specified battle-space object or its class (i.e., Object_Items and Object_Types). The domain values include terms such as: captured, destroyed, neutralized, etc. The transactional encloses the Action_Effect_Item and Action_Effect_Type Transactional Artifacts that further refine the effects of the action in terms of objects and types against which the action had an effect (not necessarily the objectives of the action).

oclConstructionSequence

Context Action Effect

let step1 ReadPlan 1 = Tuple{sourceAttr = self.ActionEffect.action-id, targetAttr = self.Action Effect Item.action-id}

let step2ReadPlan2 = Tuple{sourceAttr = self.ActionEffect.action-effect-index, targetAttr = self.Action_Effect_Type.action-effect-index}

let step1ReadSeq = Sequence{ step1ReadPlan1, step1ReadPlan2}

let step1 = Tuple{source = self.ActionEffect, target = self.Action_Effect_Item, multiplicity = 1, rdSeq = step1 ReadSeq}

let step2ReadPlan 1 = Tuple{sourceAttr = self.ActionEffect.action-id, targetAttr = self.Action_Effect_Type.action-id}

let step2ReadPlan2 = Tuple{sourceAttr = self.ActionEffect.action-effect-index, targetAttr = self.Action_Effect_Type.action-effect-index}

let step2ReadSeq = Sequence{ step2ReadPlan1, step2ReadPlan2}

let step2 = Tuple{source = self.ActionEffect, target = self.Action_Effect_Type, multiplicity = 1, rdSeq = step2ReadSeq}

let constructionSequence = Sequence{self.ActionEffect, step 1, step2}

Enclosing Transactional: Action_Effect

| Connector | Subtented (Enclosed) Element | Constraints and Tagged Values |
|---|---|---|
| Name: Type: Aggregation | Action_Effect_Type («Transactional») | Navigation Constraints: Action Effect_Discriminator_Action_Effect_Type: inv: self.ActionEffect.action-effect-categorycode='AETYPE' |
| Name: Type: Aggregation | Action_Effect_Item («Transactional») | Tagged Values: Navigation Constraints: Action Effect_Discriminator_Action_Effect_Item: inv: self.ActionEffect.action-effect-categorycode='AEITEM' |
| | | Tagged Values: |
| Name: Identifier Watch Point Type: Aggregation | ActionEffect («Wrapper») | Navigation Constraints: Tagged Values: |

| | ialdantifian Turraria\A/atab Daint Turra |
|--|--|
| | l isldentitier = True: isWatchPoint = True |
| | |

C.1.4 Action_Effect_Item

The Action _Effect Transactional Artifact captures information that specifies the perceived effects of an individual action (planned or realized) against a specified battle-space object or its class (i.e., Object_Items and Object_Types). The domain values include terms such as: captured, destroyed, neutralized, etc. The effects of the action may relate to objects that were not necessarily the objectives of the action.

oclConstructionSequence

Context Action Effect Item

let step1ReadPlan1 = Tuple{sourceAttr = self.ActionEffectItem.object-item-id, targetAttr = self.ObjectItem.object-item-id}

let step1ReadSeq = Sequence{ step1ReadPlan1}

let step1 = Tuple{source = self.ActionEffectItem, target = self.ObjectItem, multiplicity = 1, rdSeq = step1ReadSeq}

let step2ReadPlan 1 = Tuple{sourceAttr = self.ActionEffectItem.action-id, targetAttr = self.ActionEffect.action-id}

let step2ReadPlan2 = Tuple{sourceAttr = self.ActionEffectItem.action-effect-index, targetAttr = self.ActionEffect.action-effect-index}

let step2ReadSeq = Sequence{ step2ReadPlan1, step2ReadPlan2}

let step2 = Tuple{source = self.ActionEffectItem, target = self.ActionEffect, multiplicity = 1, rdSeq = step2ReadSeq}

let step3ReadPlan 1 = Tuple{sourceAttr = self.ActionEffect.reporting-data-id, targetAttr = self.Absolute_Reporting_Data.reporting-data-id}

let step3ReadSeq = Sequence{ step3ReadPlan1}

let step3 = Tuple{source = self.ActionEffect, target = self.Absolute Reporting Data, multiplicity = 1, rdSeq = step3ReadSeq}

let step4ReadPlan1 = Tuple{sourceAttr = self.ActionEffect.action-id, targetAttr = self.Action.action-id}

let step4ReadSeq = Sequence{ step4ReadPlan1}

let step4 = Tuple{source = self.ActionEffect, target = self.Action, multiplicity = 1, rdSeq = step4ReadSeq}

let constructionSequence = Sequence{self.ActionEffectItem, step1, step2, step3, step4}

Enclosing Transactional: Action Effect Item

| Connector | Subtented (Enclosed) Element | Constraints and Tagged Values |
|-------------------------|---------------------------------|--|
| Name: Type: Aggregation | Action Effect («Wrapper») | Navigation Constraints: Action EffectItem_Enforced_Action Effect: inv: self.ActionEffect.action-effect-categorycode='AEITEM' |
| | | Tagged Values: |
| Name: Type: Aggregation | Action («Wrapper») | Navigation Constraints: Tagged Values: |
| Name: | ObjectType («Wrapper») | Navigation Constraints: |

| Type: Aggregation | | Tagged Values: |
|------------------------------------|---|---|
| Name: Type: Aggregation | ActionEffectType («Wrapper») | Navigation Constraints: Tagged Values: |
| Name: Identifier Type: Aggregation | ActionEffectItem («Wrapper») | Navigation Constraints: Tagged Values: isIdentifier = True |
| Name: Type: Aggregation | ObjectItem («Wrapper») | Navigation Constraints: Tagged Values: |
| Name: Type: Aggregation | Absolute_Reporting_Data («Transactional») | Navigation Constraints: Tagged Values: |

C.1 .5 Action_Effect_Type

The Action _Effect _Type Transactional Artifact captures information regarding the action effects of a specific action in accomplishing its aims in terms of a specific type of battle-space object.

oclConstructionSequence

Context Action Effect Type

let step1ReadSeq = Sequence{ step1ReadPlan1}
let step1 = Tuple{source = self.ActionEffectType, target = self.ObjectType, multiplicity = 1, rdSeq = step1ReadSeq}
let step2ReadPlan 1 = Tuple{sourceAttr = self.ActionEffectType.action-id, targetAttr = self.ActionEffect.action-id}
let step2ReadPlan2 = Tuple{sourceAttr = self.ActionEffectType.action-effect-index, targetAttr = self.ActionEffect.action-effect-index}
let step2ReadSeq = Sequence{ step2ReadPlan1, step2ReadPlan2}
let step2 = Tuple{source = self.ActionEffectType, target = self.ActionEffect, multiplicity = 1, rdSeq = step2ReadSeq}
let step3ReadPlan 1 = Tuple{sourceAttr = self.ActionEffect.reporting-data-id, targetAttr = self.Absolute_Reporting_Data.reporting-

let step1 ReadPlan 1 = Tuple{sourceAttr = self.ActionEffectType.object-type-id, targetAttr = self.ObjectType.object-type-id}

let step3ReadSeq = Sequence{ step3ReadPlan1}

data-absolute-timing-reporting-data-id}

let step3 = Tuple{source = self.ActionEffect, target = self.Absolute Reporting Data, multiplicity = 1, rdSeq = step3ReadSeq}

 $let\ step 4 Read Plan 1 = Tuple \{source Attr = self. Action Effect. action-id,\ target Attr = self. Action. action-id\}$

let step4ReadSeq = Sequence{ step4ReadPlan1}

let step4 = Tuple{source = self.ActionEffect, target = self.Action, multiplicity = 1, rdSeq = step4ReadSeq}

let constructionSequence = Sequence{self.ActionEffectType, step1, step2, step3, step4}

Enclosing Transactional: Action Effect Type

| Connector | Subtented (Enclosed) Element | Constraints and Tagged Values |
|-------------------------|---|--|
| Name: Identifier | Action EffectType | Navigation Constraints: |
| Type: Aggregation | (Wrapper») | Tagged Values: isIdentifier = True |
| Name: Type: Aggregation | ObjectType («Wrapper») | Navigation Constraints: Tagged Values: |
| Name: Type: Aggregation | Absolute_Reporting_Data («Transactional») | Navigation Constraints: Tagged Values: |
| Name: | Action Effect | Navigation Constraints: |
| Type: Aggregation | («Wrapper») | Action EffectType_Enforced_Action Effect: |
| | | inv: self.Action Effect.action-effect-category-code='AETYPE' |
| | | Tagged Values: |

| Name: | Action («Wrapper») | Navigation Constraints: Tagged Values: |
|-------------------|--------------------|--|
| Type: Aggregation | | |

486

C.1.6 ActionEvent_CBRN

The ActionEvent _CBRN Transactional Artifact captures information regarding action events that involve chemical, biological, radiological, or nuclear materiel individually or in combination.

oclConstructionSequence

Context ActionEvent_CBRN

let step1 ReadPlan 1 = Tuple{sourceAttr = self.CbrnEvent.cbrn-event-id, targetAttr = self.ActionEvent.action-event-id} let step1ReadSeq = Sequence{ step1ReadPlan1} let step1 = Tuple{source = self.CbrnEvent, target = self.ActionEvent, multiplicity = 1, rdSeq = step1ReadSeq} let step2ReadPlan 1 = Tuple{sourceAttr = self.ActionEvent.action-event-id, targetAttr = self.Action.action-id} let step2ReadSeq = Sequence{ step2ReadPlan1} let step2 = Tuple{source = self.ActionEvent, target = self.Action, multiplicity = 1, rdSeq = step2ReadSeq} let constructionSequence = Sequence{self.CbrnEvent, step1, step2}

Enclosing Transactional: ActionEvent_CBRN

| Connector | Subtented (Enclosed) Element | Constraints and Tagged Values |
|-------------------|--------------------------------|---|
| Name: | Action («Wrapper») | Navigation Constraints: |
| Type: Aggregation | | Action Event_Enforced_Action: |
| | | inv: self.Action.action-category-code='ACTEV' |
| | | Tagged Values: |
| Name: Identifier | CbrnEvent («Wrapper») | Navigation Constraints: |
| Type: Aggregation | | Tagged Values: |
| | | isIdentifier = True |
| Name: | ActionEvent («Wrapper») | Navigation Constraints: |
| Type: Aggregation | | Cbrn Event_Enforced_Action Event: |
| | | inv:self.Action Event.action-event-category-code='CBRN' |
| | | Tagged Values: |
| Name: | ActionEvent_ChemicalBiological | Navigation Constraints: |
| Type: Aggregation | («Transactional») | CbrnEvent_Discriminator_ActionEvent_ChemicalBiological: |
| | | inv:self.CbrnEvent.cbrn-event-category-code='CHMBIO' |
| | | Tagged Values: |
| Name: | ActionEvent_Radioactive | Navigation Constraints: |
| Type: Aggregation | (Transactional ») | Cbrn Event_Discriminator_Action Event_Radioactive: |
| | | inv: self.Cbrn Event.cbrn-event-category-code='RADCTV' |
| | | Tagged Values: |

C.1.7 ActionEvent_ChemicalBiological

The ActionEvent _ChemicalBiological Transactional Artifact captures information regarding CBRN action events that involve chemical or biological materiel.

oclConstructionSequence

Context ActionEvent ChemicalBiological

```
let step1ReadPlan1 = Tuple{sourceAttr = self.ChemicalBiologicalEvent.chemical-biological-event-id, targetAttr = self.CbrnEvent.cbrn-event-id}
let step1ReadSeq = Sequence{ step1ReadPlan1}
let step1 = Tuple{source = self.ChemicalBiologicalEvent, target = self.CbrnEvent, multiplicity = 1, rdSeq = step1 ReadSeq}
let step2ReadPlan1 = Tuple{sourceAttr = self.CbrnEvent.cbrn-event-id, targetAttr = self.ActionEvent.action-event-id}
let step2ReadSeq = Sequence{ step2ReadPlan1}
let step2 = Tuple{source = self.CbrnEvent, target = self.ActionEvent, multiplicity = 1, rdSeq = step2ReadSeq}
let step3ReadPlan 1 = Tuple{sourceAttr = self.ActionEvent.action-event-id, targetAttr = self.Action.action-id}
let step3ReadSeq = Sequence{ step3ReadPlan1}
let step3 = Tuple{source = self.ActionEvent, target = self.Action, multiplicity = 1, rdSeq = step3ReadSeq}
let constructionSequence = Sequence{self.ChemicalBiologicalEvent, step1, step2, step3}
```

Enclosing Transactional: ActionEvent ChemicalBiological

| Connector | Subtented (Enclosed) Element | Constraints and Tagged Values |
|-------------------|---------------------------------|--|
| Name: Identifier | Chemica IBiologica I Event | Navigation Constraints: |
| Type: Aggregation | («Wrapper») | Tagged Values: isIdentifier = True |
| Name: | CbrnEvent («Wrapper») | Navigation Constraints: |
| Type: Aggregation | | Chemica IBiologica Event_Enforced_Cbrn Event: |
| | | inv: self.CbrnEvent.cbrn-event-category-code='CHMBIO' |
| | | Tagged Values: |
| Name: | ActionEvent («Wrapper») | Navigation Constraints: |
| Type: Aggregation | | Cbrn Event_Enforced_Action Event: |
| | | inv: self.Action Event.action-event-category-code='CBRN' |
| | | Tagged Values: |
| Name: | Action («Wrapper») | Navigation Constraints: |
| Type: Aggregation | | Action Event_Enforced_Action: |

| inv: self.Action .action-category-code='ACTEV' |
|--|
| Tagged Values: |

C.1.8 ActionEvent_Composite

The ActionEvent _Composite Transactional Artifact captures information regarding events (a subtype of action) that simply occur (often unforeseen) and need to be captured because they are of military significance. The event may be political, economic, environmental, or a disaster of some type, but the events of primary military interest are those that involve the use of chemical, biological, radiological or nuclear material individually or in combination.

oclConstructionSequence

Context ActionEvent_Composite

let step1ReadPlan 1 = Tuple{sourceAttr = self.ActionEvent.action-event-id, targetAttr = self.Action.action-id}
let step1ReadSeq = Sequence{ step1ReadPlan1}
let step1 = Tuple{source = self.ActionEvent, target = self.Action, multiplicity = 1, rdSeq = step1 ReadSeq}
let step2ReadPlan 1 = Tuple{sourceAttr = self.ActionEvent.action-event-id, targetAttr = self.ActionEvent_CBRN.cbrn-event-id}
let step2ReadSeq = Sequence{ step2ReadPlan1}
let step2 = Tuple{source = self.ActionEvent, target = self.ActionEvent_CBRN, multiplicity = 0.. 1, rdSeq = step2ReadSeq}
let constructionSequence = Sequence{self.ActionEvent, step1, step2}

Enclosing Transactional: ActionEvent Composite

| Connector | Subtented (Enclosed) Element | Constraints and Tagged Values |
|-----------------------------------|------------------------------------|--|
| Name: Type: Aggregation | NuclearEvent («Wrapper») | Navigation Constraints: Tagged Values: |
| Name: Type: Aggregation | CbrnEvent («Wrapper») | Navigation Constraints: Tagged Values: |
| Name: Type: Aggregation | NuclearWeapon Event («Wrapper») | Navigation Constraints: Tagged Values: |
| Name: Type: Aggregation | RadioactiveEvent («Wrapper») | Navigation Constraints: Tagged Values: |
| Name: Identifer Type: Aggregation | ActionEvent («Wrapper») | Navigation Constraints: Tagged Values: |

| | | isldentifier = True |
|----------------------------|--|---|
| Name: Type: Aggregation | Radiologica lEvent («Wrapper») | Navigation Constraints: Tagged Values: |
| Name: Type: Aggregation | Action («Wrapper») | Navigation Constraints: ActionEvent_Enforced_Action: inv: self.Action .action-category-code='ACTEV' Tagged Values: |
| Name: Type: Aggregation | ChemicalBiologicalEvent («Wrapper») | Navigation Constraints: Tagged Values: |
| Name: Type: Aggregation | ActionEvent_N uclear («Transactional») | Navigation Constraints: Tagged Values: |
| Name: Type: Aggregation | ActionEvent_Radioactive («Transactional») | Navigation Constraints: Tagged Values: |
| Name: Type: Aggregation | ActionEvent_NuclearWeapon («Transactional») | Navigation Constraints: Tagged Values: |
| Name: Type: Aggregation | ActionEvent_Radiological («Transactional») | Navigation Constraints: Tagged Values: |
| Name: Type: Aggregation | ActionEvent_ChemicalBiological («Transactional») | Navigation Constraints: Tagged Values: |
| Name: Type: Aggregation | ActionEvent_CBRN («Transactional») | Navigation Constraints: ActionEvent_Discriminator_ActionEvent_CBRN: inv: self.ActionEvent.action-event-category-code='CBRN' |
| | | Tagged Values: |

C.1.9 ActionEvent_Detail

The ActionEvent _Detail Transactional Artifact captures supplemental information about an action event. The transactional encloses both the ActionEvent_Composite Transactional Artifact to relate the details of the action event to the event itself, and the Absolute_Reporting_Data Transactional Artifact in which information about the details is captured.

oclConstructionSequence

Context ActionEvent Detail

With Wrapper attribute names:

let step1ReadPlan1 = Tuple{sourceAttr = self.ActionEventDetail.action-event-id, targetAttr = self.ActionEvent_Composite.action-event-id} let step1ReadSeq = Sequence{ step1ReadPlan1}

let step1 = Tuple{source = self.ActionEventDetail, target = self.ActionEvent_Composite, multiplicity = 1, rdSeq = step1 ReadSeq}

 $=\!self. Absolute_Reporting_Data.reporting-data-absolute-timing-reporting-data-id\}$

let step2ReadSeq = Sequence{ step2ReadPlan1}

let step2 = Tuple{source = self.ActionEventDetail, target = self.Absolute_Reporting_Data, multiplicity = 1, rdSeq = step2ReadSeq}

let constructionSequence = Sequence{self.ActionEventDetail, step1, step2}

Enclosing Transactional: ActionEvent Detail

| Connector | Subtented (Enclosed) Element | Constraints and Tagged Values |
|------------------------------|---|--|
| Name: Identifier Watch Point | Action EventDetail («Wrapper») | Navigation Constraints: |
| Type: Aggregation | | Tagged Values: |
| Type: Aggregation | | IsWatchPoint = True; isIdentifier = True |
| Name: Type: Aggregation | Action Event_Composite («Transactional») | Navigation Constraints: |
| 71- 00-01-1 | | Tagged Values: |
| Name: Type: Aggregation | Absolute_Reporting_Data («Transactional») | Navigation Constraints: |
| | | Tagged Values: |

C.1.10 ActionEvent_Nuclear

The ActionEvent _Nuclear Transactional Artifact captures information regarding radioactive action events that involve nuclear material or nuclear detonation.

oclConstructionSequence

Context ActionEvent Nuclear

let step1ReadPlan1 = Tuple{sourceAttr = self.NuclearEvent.nuclear-event-id, targetAttr = self.RadioactiveEvent.radioactive-event-id}
let step1ReadSeq = Sequence{ step1ReadPlan1}
let step1 = Tuple{source = self.NuclearEvent, target = self.RadioactiveEvent, multiplicity = 1, rdSeq = step1ReadSeq}
let step2ReadPlan 1 = Tuple{sourceAttr = self.RadioactiveEvent.radioactive-event-id, targetAttr = self.CbrnEvent.cbrn-event-id}
let step2ReadSeq = Sequence{ step2ReadPlan1}
let step2 = Tuple{source = self.RadioactiveEvent, target = self.CbrnEvent, multiplicity = 1, rdSeq = step2ReadSeq}
let step3ReadPlan 1 = Tuple{sourceAttr = self.CbrnEvent.cbrn-event-id, targetAttr = self.ActionEvent.action-event-id}
let step3ReadSeq = Sequence{ step3ReadPlan1}
let step3 = Tuple{source = self.CbrnEvent, target = self.ActionEvent, multiplicity = 1, rdSeq = step3ReadSeq}
let step4ReadPlan 1 = Tuple{sourceAttr = self.ActionEvent.action-event-id, targetAttr = self.Action.action-id}
let step4ReadSeq = Sequence{ step4ReadPlan1}
let step4 = Tuple{source = self.ActionEvent, target = self.Action, multiplicity = 1, rdSeq = step4ReadSeq}
let constructionSequence = Sequence{self.NuclearEvent, step1, step2, step3, step4}

Enclosing Transactional: ActionEvent Nuclear

| Connector | Subtented (Enclosed) Element | Constraints and Tagged Values |
|----------------------------|---------------------------------|--|
| Name: Type: Aggregation | Action («Wrapper») | Navigation Constraints: Action Event_Enforced_Action: inv: self.Action.action-category-code='ACTEV' |
| Name: Type: Aggregation | ActionEvent («Wrapper») | Tagged Values: Navigation Constraints: Cbrn Event_Enforced_Action Event: inv: self.Action Event.action-event-category-code='CBRN' |
| Name: | CbrnEvent («Wrapper») | Tagged Values: Navigation Constraints: |

| Type: Aggregation | | RadioactiveEvent_Enforced_Cbrn Event: inv: self.CbrnEvent.cbrn-event-category-code='RADCTV' |
|-------------------------------------|------------------------------|--|
| | | Tagged Values: |
| Name: Type: Aggregation | RadioactiveEvent («Wrapper») | Navigation Constraints: NuclearEvent_Enforced_RadioactiveEvent: inv: self.RadioactiveEvent.radioactive-event-category- code='NUCEVT' |
| | | Tagged Values: |
| Name: Identifier Type: Aggregation | NuclearEvent («Wrapper») | Navigation Constraints: Tagged Values: isldentifier = True |

C.1.11 ActionEvent_NuclearWeapon

The ActionEvent _NuclearWeapon Transactional Artifact captures information regarding nuclear action events that involve the detonation of a nuclear device.

oclConstructionSequence

Context ActionEvent_NuclearWeapon

```
let step1ReadPlan1 = Tuple{sourceAttr = self.NuclearWeaponEvent.nuclear-weapon-event-id, targetAttr = self.NuclearEvent.nuclear-event-id}
let step1ReadSeq = Sequence{ step1ReadPlan1}
let step1 = Tuple{source = self.NuclearWeaponEvent, target = self.NuclearEvent, multiplicity = 1, rdSeq = step1ReadSeq}
let step 2 Read Plan 1 = Tuple \{ source Attr = self. Nuclear Event. nuclear - event-id, target Attr = self. Radioactive Event. radioactive - event-id \}
let step2ReadSeq = Sequence{ step2ReadPlan1}
let step2 = Tuple{source = self.NuclearEvent, target = self.RadioactiveEvent, multiplicity = 1, rdSeq = step2ReadSeq}
let step3ReadPlan 1 = Tuple{sourceAttr = self.RadioactiveEvent.radioactive-event-id, targetAttr = self.CbrnEvent.cbrn-event-id}
let step3ReadSeq = Sequence{ step3ReadPlan1}
let step3 = Tuple{source = self.RadioactiveEvent, target = self.CbrnEvent, multiplicity = 1, rdSeg = step3ReadSeg}
let step4ReadPlan 1 = Tuple{sourceAttr = self.CbrnEvent.cbrn-event-id, targetAttr = self.ActionEvent.action-event-id}
let step4ReadSeq = Sequence{ step4ReadPlan1}
let step4 = Tuple{source = self.CbrnEvent, target = self.ActionEvent, multiplicity = 1, rdSeq = step4ReadSeq}
let step5ReadPlan 1 = Tuple{sourceAttr = self.ActionEvent.action-event-id, targetAttr = self.Action.action-id}
let step5ReadSeg = Sequence{ step5ReadPlan1}
let step5 = Tuple{source = self.ActionEvent, target = self.Action, multiplicity = 1, rdSeq = step5ReadSeq}
let constructionSequence = Sequence{self.NuclearWeaponEvent, step1, step2, step3, step4, step5}
```

Enclosing Transactional: ActionEvent NuclearWeapon

| Connector | Subtented (Enclosed) Element | Constraints and Tagged Values |
|----------------------------|------------------------------|--|
| Name: Type: Aggregation | ActionEvent («Wrapper») | Navigation Constraints: Cbrn Event_Enforced_Action Event: inv: self.Action Event.action-event-category-code='CBRN' |
| | | Tagged Values: |
| Name: | RadioactiveEvent («Wrapper») | Navigation Constraints: NuclearEvent Enforced RadioactiveEvent: |

| | inv: self.RadioactiveEvent.radioactive-event-categorycode='NUCEVT' |
|--------------------------|--|
| | Tagged Values: |
| Action («Wrapper») | Navigation Constraints: Action Event_Enforced_Action: inv: self.Action.action-category-code='ACTEV' |
| | Tagged Values: Navigation Constraints: |
| NudearWeapon Event | reavigation constraints. |
| («Wrapper») | Tagged Values: |
| | isldentifier = True |
| NuclearEvent («Wrapper») | Navigation Constraints: |
| | NuclearWeaponEvent_Enforced_NuclearEvent: |
| | inv: self.NuclearEvent. Nuclear-event-category-code='N UCWEP' |
| | Tagged Values: |
| ChrnEvent («Wranner») | Navigation Constraints: |
| Cornevent («wrapper») | RadioactiveEvent_Enforced_Cbrn Event: |
| | inv: self.CbrnEvent.cbrn-event-category-code='RADCTV' |
| | Tagged Values: |
| | NudearWeapon Event («Wrapper») |

C. 1.12 ActionEvent Rad ioactive

The ActionEvent _Radioactive Transactional Artifact captures information regarding CBRN action events that involve radioactive materiels.

oclConstructionSequence

Context ActionEvent Radioactive

let step1ReadSeq = Sequence{ step1ReadPlan1}
let step1 = Tuple{source = self.RadioactiveEvent, target = self.ActionEvent_Nuclear, multiplicity = 1, rdSeq = step1 ReadSeq}
let step2ReadPlan 1 = Tuple{sourceAttr = self.RadioactiveEvent.radioactive-event-id, targetAttr = self.ActionEvent_Radiological.radiological-event-id}
let step2ReadSeq = Sequence{ step2ReadPlan1}
let step2 = Tuple{source = self.RadioactiveEvent, target = self.ActionEvent_Radiological, multiplicity = 1, rdSeq = step2ReadSeq}
let step3ReadPlan 1 = Tuple{sourceAttr = self.RadioactiveEvent.radioactive-event-id, targetAttr = self.CbrnEvent.cbrn-event-id}
let step3ReadSeq = Sequence{ step3ReadPlan1}

let step1 ReadPlan 1 = Tuple{sourceAttr = self.RadioactiveEvent.radioactive-event-id, targetAttr = self.ActionEvent Nuclear.nuclear-event-id}

let step3 = Tuple{source = self.RadioactiveEvent, target = self.CbrnEvent, multiplicity = 1, rdSeq = step3ReadSeq}
let step4ReadPlan 1 = Tuple{sourceAttr = self.CbrnEvent.cbrn-event-id, targetAttr = self.ActionEvent.action-event-id}
let step4ReadSeq = Sequence{ step4ReadPlan1}

 $let\ step 4 = Tuple \{ source = self. CbrnEvent,\ target = self. ActionEvent,\ multiplicity = 1,\ rdSeq = step 4ReadSeq \}$

 $let step 5 Read Plan \ 1 = Tuple \{ source Attr = self. Action Event. action-event-id, \ target Attr = self. Action. action-id \} \\$

let step5ReadSeq = Sequence{ step5ReadPlan1}

let step5 = Tuple{source = self.ActionEvent, target = self.Action, multiplicity = 1, rdSeq = step5ReadSeq}

let constructionSequence = Sequence{self.RadioactiveEvent, step1, step2, step3, step4, step5}

Enclosing Transactional: ActionEvent Radioactive

| Connector | Subtented (Enclosed) Element | Constraints and Tagged Values |
|------------------------------------|---------------------------------|--|
| Name: Identifier Type: Aggregation | RadioactiveEvent («Wrapper») | Navigation Constraints: Tagged Values: isldentifier = True |
| Name: | CbrnEvent («Wrapper») | Navigation Constraints: RadioactiveEvent_Enforced_Cbrn Event: |

| Type: Aggregation | | inv: self.CbrnEvent.cbrn-event-category-code='RADCTV' |
|--------------------------|---------------------------|---|
| | | Tagged Values: |
| Name: | Action Event («Wrapper») | Navigation Constraints: |
| Type: Aggregation | , , , | Cbrn Event_Enforced_Action Event: |
| Type: Aggregation | | inv: self.Action Event.action-event-category-code='CBRN' |
| | | Tagged Values: |
| Name: | Action («Wrapper») | Navigation Constraints: |
| | Action (« wrapper») | Action Event_Enforced_Action: |
| Type: Aggregation | | inv: self.Action.action-category-code='ACTEV' |
| | | Tagged Values: |
| Name: | Action Event_Radiological | Navigation Constraints: |
| Type: Aggregation | («Transactional») | RadioactiveEvent_Discriminator_Action Event_Radiologica I: |
| Type. Aggregation | , | inv: self.RadioactiveEvent.radioactive-event-category- |
| | | code='RADEVT' |
| | | Tagged Values: |
| Name: | Action Event_Nuclear | Navigation Constraints: |
| | («Transactional») | RadioactiveEvent_Discri minator_Action Event_Nuclear: inv: |
| Type: Aggregation | ("Transactional") | self.RadioactiveEvent.radioactive-event-categorycode='NUCEVT' |
| l | | Tagged Values: |

C.1.13 ActionEvent_Radiological

The ActionEvent _Radiological Transactional Artifact captures information regarding radioactive action events that involve radioactive materiels but do not involve nuclear materiel or nuclear detonation.

oclConstructionSequence

Context ActionEvent Radiological

let step1ReadPlan1 = Tuple{sourceAttr = self.RadiologicalEvent.radiological-event-id, targetAttr = self.RadioactiveEvent.radioactive-event-id}
let step1ReadSeq = Sequence{ step1ReadPlan1}
let step1 = Tuple{source = self.RadiologicalEvent, target = self.RadioactiveEvent, multiplicity = 1, rdSeq = step1 ReadSeq}
let step2ReadPlan 1 = Tuple{sourceAttr = self.RadioactiveEvent.radioactive-event-id, targetAttr = self.CbrnEvent.cbrn-event-id}
let step2ReadSeq = Sequence{ step2ReadPlan1}
let step2 = Tuple{source = self.RadioactiveEvent, target = self.CbrnEvent, multiplicity = 1, rdSeq = step2ReadSeq}
let step3ReadPlan 1 = Tuple{sourceAttr = self.CbrnEvent.cbrn-event-id, targetAttr = self.ActionEvent.action-event-id}
let step3ReadSeq = Sequence{ step3ReadPlan1}
let step3 = Tuple{source = self.CbrnEvent, target = self.ActionEvent, multiplicity = 1, rdSeq = step3ReadSeq}
let step4ReadPlan 1 = Tuple{sourceAttr = self.ActionEvent.action-event-id, targetAttr = self.Action.action-id}
let step4ReadSeq = Sequence{ step4ReadPlan1}
let step4 = Tuple{source = self.ActionEvent, target = self.Action, multiplicity = 1, rdSeq = step4ReadSeq}
let constructionSequence = Sequence{self.RadiologicalEvent, step1, step2, step3, step4}

Enclosing Transactional: ActionEvent Radiological

| Connector | Subtented | Constraints and Tagged Values |
|-------------------|-----------------------|--|
| | (Enclosed) Element | |
| Name: | CbrnEvent («Wrapper») | Navigation Constraints: |
| Type: Aggregation | | RadioactiveEvent_Enforced_CbrnEvent: |
| | | inv: self.CbrnEvent.cbrn-event-category-code='RADCTV' |
| | | Tagged Values: |
| Name: | RadioactiveEvent | Navigation Constraints: |
| Type: Aggregation | («Wrapper») | RadiologicalEvent_Enforced_RadioactiveEvent: |
| | | inv: self. RadioactiveEvent.radioactive-event-category-code='RADEVT' |
| | | Tagged Values: |
| Name: | Action («Wrapper») | Navigation Constraints: |
| Type: Aggregation | | ActionEvent_Enforced_Action: |
| | | inv: self.Action.action-category-code='ACTEV' |
| | | Tagged Values: |

| Name: | ActionEvent | Navigation Constraints: |
|------------------|-------------------|---|
| Type: | («Wrapper») | Cbrn Event_Enforced_Action Event: |
| Aggregation | | inv: self.ActionEvent.action-event-category-code='CBRN' |
| | | Tagged Values: |
| Name: Identifier | RadiologicalEvent | Navigation Constraints: |
| Type: | («Wrapper») | Tagged Values: |
| Aggregation | | isIdentifier = True |

C.1.14 ActionEvent_Status

The ActionEvent _Status Transactional Artifact captures the perceived appraisal of the actual progress of a specific action event as determined by the reporting organization. The transactional encloses both the ActionEvent_Composite Transactional Artifact to relate the status of the action event to the event itself, and the Absolute_Reporting_Data Transactional Artifact in which information about the estimate is captured.

oclConstructionSequence

Context ActionEvent Status

let step1 ReadPlan 1 = Tuple{sourceAttr = self.ActionEventStatus.action-event-id, targetAttr = self.ActionEvent_Composite.action-event-id} let step1ReadSeq = Sequence{ step1ReadPlan1}

let step1 = Tuple{source = self.ActionEventStatus, target = self.ActionEvent_Composite, multiplicity = 1, rdSeq = step 1 ReadSeq} let step2ReadPlan 1 = Tuple{sourceAttr = self.ActionEventStatus.reporting-data-id, targetAttr = self.Absolute_Reporting_Data.reporting-data-absolute-timing-reporting-data-id}

let step2ReadSeq = Sequence{ step2ReadPlan1}

let step2 = Tuple{source = self.ActionEventStatus, target = self.Absolute_Reporting_Data, multiplicity = 1, rdSeq = step2ReadSeq} let constructionSequence = Sequence{self.ActionEventStatus, step1, step2}

Enclosing Transactional: ActionEvent Status

| Connector | Subtented (Enclosed) Element | Constraints and Tagged Values |
|---|--|---|
| Name: Identifier WatchPoint Type: Aggregation | ActionEventStatus («Wrapper») | Navigation Constraints: Tagged Values: IsWatchPoint = True; isIdentifier = True |
| Name: Type: Aggregation | ActionEvent_Composite («Transactional») | Navigation Constraints: Tagged Values: |
| Name: Type: Aggregation | Absolute_Reporting_Data («Transactional») | Navigation Constraints: Tagged Values: |

C.1.15 Action_Functional_Assoc

The Action _Functional _Association Transactional Artifact captures information regarding the functional association (dependency) between a pair of individual actions. These provide a means to create more complex sets or hierarchies of activities, such as those represented by an operational plan or order. Examples of functional associations include: is a prerequisite for, is an alternative to, is the cause of, etc.

oclConstructionSequence

Context Action_Functional_Assoc

let step1ReadPlan1 = Tuple{sourceAttr = self.ActionFunctionalAssociation.action-functional-association-subject-action-id, targetAttr = self.Action.action-id}

let step1ReadSeq = Sequence{ step1ReadPlan1}

let step1 = Tuple{source = self.ActionFunctionalAssociation, target = self.Action, multiplicity = 2, rdSeq = step1ReadSeq}

let step2ReadPlan1 = Tuple{sourceAttr = self.ActionFunctionalAssociation.action-functional-association-object-action-id, targetAttr = self.Action.action-id}

let step2ReadSeq = Sequence{ step2ReadPlan1}

let step2 = Tuple{source = self.ActionFunctionalAssociation, target = self.Action, multiplicity = 2, rdSeq = step2ReadSeq}

let constructionSequence = Sequence{self.ActionFunctionalAssociation, step1, step2}

Enclosing Transactional: Action Functional Assoc

| Connector | Subtented (Enclosed) Element | Constraints and Tagged Values |
|---|--|---|
| Name: Type: Aggregation | Action («Wrappen») | Navigation Constraints: Tagged Values: |
| Name: Identifier WatchPoint Type: Aggregation | ActionFunctionalAssociation («Wrappen») | Navigation Constraints: Tagged Values: isIdentifier = True; isWatchPoint = True |

C.1.16 Action_Location

The Action_Location Transactional Artifact captures information that associates an individual action with a location, enabling the geographic position of the action to be specified, independently of the positions of the resources or objectives (both Object_Items) involved in the action. The Action_Location Transactional Artifact encloses the Absolute Reporting Data Transactional Artifact in which information about the association is captured.

let step1ReadPlan1 = Tuple{sourceAttr = self.ActionLocation.location-id, targetAttr = self.Location.location-id}

oclConstructionSequence

Context Action Location

let step1ReadSeq = Sequence{ step1ReadPlan1}
let step1 = Tuple{source = self.ActionLocation, target = self.Location, multiplicity = 1, rdSeq = step1ReadSeq}
let step2ReadPlan 1 = Tuple{sourceAttr = self.ActionLocation.action-id, targetAttr = self.Action.action-id}
let step2ReadSeq = Sequence{ step2ReadPlan1}

let step2 = Tuple{source = self.ActionLocation, target = self.Action, multiplicity = 1, rdSeq = step2ReadSeq}

let step3ReadPlan 1 = Tuple{sourceAttr = self.ActionLocation.reporting-data-id, targetAttr = self.Absolute_Reporting_Data.reporting-data-absolute-timing-reporting-data-id}

let step3 = Tuple{source = self.ActionLocation, target = self.Absolute_Reporting_Data, multiplicity = 1, rdSeq = step3ReadSeq} let constructionSequence = Sequence{self.ActionLocation, step1, step2, step3}

Enclosing Transactional: Action Location

Enclosed artifacts are presented in the following table along with any contraints governing their inclusion in the aggregation or mashaling of data through the transaction:

| Connector | Subtented (Enclosed) Element | Constraints and Tagged Values |
|--|---|---|
| Name: Identifier Watch point Type: Aggregation | ActionLocation («Wrapper») | Navigation Constraints: Tagged Values: is Watch Point = TrueisIdentifier = True |
| Name: Type: Aggregation | Action («Wrapper») | Navigation Constraints: Tagged Values: |
| Name: Type: Aggregation | Location («Wrapper») | Navigation Constraints: Tagged Values: |
| Name: Type: Aggregation | Absolute_Reporting_Data («Transactional») | Navigation Constraints: Tagged Values: |

504

C.1.17 Action_Objective

The Action_Objective Transactional Artifact captures information that specifies the focus of an individual action (planned or realized) in terms of the involved Object_Items, Object_Types, or Action_Tasks. Each of these subtypes of ActionObjective is enclosed and defined in a separate Transactional Artifact. As well, the Action_Objective Transactional Artifact encloses the Organisational_Item Transactional Artifact that captures information pertaining to the organization that authorized the execution of the action.

oclConstructionSequence Context Action_Objective

```
let step1ReadPlan1 = Tuple{sourceAttr = self.ActionObjective.action-id, targetAttr = self.Action.action-id}
let step1ReadSeq = Sequence{ step1ReadPlan1}
let step1 = Tuple{source = self.ActionObjective, target = self.Action, multiplicity = 1, rdSeq = step1 ReadSeq}
let step2ReadPlan1 = Tuple{sourceAttr = self.ActionObjective.action-id, targetAttr = self.Action Objective Type.action-id}
let step2ReadPlan2 = Tuple{sourceAttr = self.ActionObjective.action-objective-index, targetAttr = self.Action Objective Type.action-
objective-index}
let step2ReadSeq = Sequence{ step2ReadPlan1, step2ReadPlan2}
let step2 = Tuple{source = self.ActionObjective, target = self.Action Objective Type, multiplicity = 1, rdSeq = step2ReadSeq}
let step3ReadPlan1 = Tuple{sourceAttr = self.ActionObjective.action-id, targetAttr = self.Action Objective Task.action-id}
let step3ReadPlan2 = Tuple{sourceAttr = self.ActionObjective.action-objective-index, targetAttr = self.Action Objective Task.action-
objective-index}
let step3ReadSeg = Sequence{ step3ReadPlan1, step3ReadPlan2}
let step3 = Tuple{source = self.ActionObjective, target = self.Action Objective Task, multiplicity = 1, rdSeq = step3ReadSeq}
let step4ReadPlan1 = Tuple{sourceAttr = self.ActionObjective.action-id, targetAttr = self.Action Objective Item.action-id}
let step4ReadPlan2 = Tuple{sourceAttr = self.ActionObjective.action-objective-index, targetAttr = self.Action Objective Item.action-
objective-index}
let step4ReadSeq = Sequence{ step4ReadPlan1, step4ReadPlan2}
let step4 = Tuple{source = self.ActionObjective, target = self.Action_Objective_Item, multiplicity = 1, rdSeq = step4ReadSeq}
let step 5 Read Plan 1 = Tuple \{ source Attr = self. Action Objective. action-objective-authorising-organisation-id, target Attr = self. Action Objective action-objective action-objective action objective act
self.Organisation_Item.organisation-id}
let step5ReadSeq = Sequence{ step5ReadPlan1}
let constructionSequence = Sequence{self.ActionObjective, step1, step2, step3, step4, step5}
```

Enclosing Transactional: Action Objective

| Connector | Subtented (Enclosed) | Constraints and Tagged Values |
|-----------|----------------------|-------------------------------|
| | Element | |

| Name: Type: Aggregation | Action_Objective_Type («Transactional») | Navigation Constraints: ActionObjective_Discriminator_Action_Objective_Type: inv: self.ActionObjective.action-objective-category-code='OT' Tagged Values: |
|--|--|---|
| Name: Type: Aggregation | Organisation_Item («Transactional») | Navigation Constraints: Tagged Values: |
| Name: Type: Aggregation | Action («Wrapper») | Navigation Constraints: Tagged Values: |
| Name: Type: Aggregation | ActionObjectiveTask («Wrapper») | Navigation Constraints: Tagged Values: |
| Name: Identifier Watch Point Type: Aggregation | ActionObjective («Wrapper») | Navigation Constraints: Tagged Values: isIdentifier = True; isWatchPoint = True |
| Name: Type: Aggregation | Action_Objective_Task («Transactional») | Navigation Constraints: ActionObjective_Discriminator_Action_Objective_Task: inv: self.ActionObjective.action-objective-category- code='OTASK' |
| Name: Type: Aggregation | Action_Objective_Item («Transactional») | Tagged Values: Navigation Constraints: ActionObjective_Discriminator_Action_Objective_Item: inv: self.ActionObjective.action-objective-category-code='Ol' Tagged Values: |
| Name: Type: Aggregation | ActionObjectiveTypeI mageryP rod uct («Wrapper») | Navigation Constraints: Tagged Values: |
| Name: Type: Aggregation | ActionObjectiveItem («Wrapper») | Navigation Constraints: Tagged Values: |
| Name: Type: Aggregation | ObjectType («Wrapper») | Navigation Constraints: Tagged Values: |
| Name: Type: Aggregation | ActionObjectiveType («Wrapper») | Navigation Constraints: |

| | | Tagged Values: |
|----------------------------|------------------------|-------------------------|
| Name: Type: Aggregation | ObjectItem («Wrapper») | Navigation Constraints: |
| | | Tagged Values: |

C.1.18 Action_Objective_Item

The Action_Objective _Item Transactional Artifact is a support transactional for Action_Objective and captures information about a specific Target - a subtype of battle-space object (an Object_Item) that is the focus of an individual action (planned or realized). The information captured also includes the method by which the target was/is to be located (e.g. Flare, Laser, Radio Beacon, etc.) at a given time for the benefit of the using organization. Consequently, this Transactional Artifact encloses the Organisational_Item Transactional Artifact in order to capture the information pertaining to the using organization.

oclConstructionSequence

```
Context Action_Objective_Item
```

```
let step1ReadPlan1 = Tuple{sourceAttr = self.ActionObjectiveItem.object-item-id, targetAttr = self.ObjectItem.object-item-id}
let step1ReadSeq = Sequence{ step1ReadPlan1}
let step1 = Tuple{source = self.ActionObjectiveItem, target = self.ObjectItem, multiplicity = 1, rdSeq = step1ReadSeq}
let step2ReadPlan1 = Tuple{sourceAttr = self.ActionObjectiveItem.action-id, targetAttr = self.ActionObjective.action-id}
let step2ReadPlan2 = Tuple{sourceAttr = self.ActionObjectiveItem.action-objective-index, targetAttr = self.ActionObjective.action-
objective-index}
let step2ReadSeg = Sequence{ step2ReadPlan1, step2ReadPlan2}
let step2 = Tuple{source = self.ActionObjectiveItem, target = self.ActionObjective, multiplicity = 1, rdSeq = step2ReadSeq}
let step3ReadPlan 1 = Tuple{sourceAttr = self.ActionObjectiveItem.action-id, targetAttr = self.Target.action-id}
let step3ReadPlan2 = Tuple{sourceAttr = self.ActionObjectiveItem.action-objective-index, targetAttr = self.Target.action-objective-
index}
let step3ReadSeq = Sequence{ step3ReadPlan1, step3ReadPlan2}
let step3 = Tuple{source = self.ActionObjectiveItem, target = self.Target, multiplicity = 1, rdSeq = step3ReadSeq}
let step 4 Read Plan 1 = Tuple \{source Attr = self. Target. action-id, target Attr = self. Action\_Objective\_Item\_Target\_Personnel\_Protection. action-id, target Attr = self. Target Personnel\_Protection. action-id, target Personnel\_Protection. Ac
id}
let step4ReadPlan2 = Tuple{sourceAttr = self.Target.action-objective-index, targetAttr =
self.Action Objective Item Target Personnel Protection.action-objective-index}
let step4ReadSeq = Sequence{ step4ReadPlan1, step4ReadPlan2}
let step4 = Tuple{source = self.Target, target = self.Action Objective Item Target Personnel Protection, multiplicity = 0..*, rdSeq =
step4ReadSeq}
let step5ReadPlan1 = Tuple{sourceAttr = self.ActionObjectiveItem.action-id, targetAttr = self.Action_Objective_Item_Marking.action-id}
let step5ReadPlan2 = Tuple{sourceAttr = self.ActionObjectiveItem.action-objective-index, targetAttr =
self.Action_Objective_Item_Marking.action-objective-index}
let step5ReadSeq = Sequence{ step5ReadPlan1, step5ReadPlan2}
let step5 = Tuple{source = self.ActionObjectiveItem, target = self.Action Objective Item Marking, multiplicity = 0..*, rdSeq =
step5ReadSeq}
let constructionSequence = Sequence{self.ActionObjectiveItem, step1, step2, step3, step4, step5}
```

Enclosed artifacts are presented in the following table along with any contraints governing their inclusion in the aggregation or mashaling of data through the transaction:

| Connector | Subtented (Enclosed) Element | Constraints and Tagged Values |
|------------------------------------|---|---|
| Name: Type: Aggregation | ObjectItem («Wrapper») | Navigation Constraints: Tagged Values: |
| Name: Type: Aggregation | Target («Wrapper») | Navigation Constraints: ActionObjectiveItem_Discriminator_Target: inv: self.ActionObjectiveItem .action-objective-itemcategory- code='TARGET' Tagged Values: |
| Name: Type: Aggregation | TargetPerson nel Protection («Wrapper») | Navigation Constraints: Tagged Values: |
| Name: Identifier Type: Aggregation | ActionObjectiveItem («Wrapper») | Navigation Constraints: Tagged Values: isIdentifier = True |
| Name: Type: Aggregation | Absolute_Reporting_Data («Transactional») | Navigation Constraints: Tagged Values: |
| Name: Type: Aggregation | Action_Objective_Item_Marking («Transactional») | Navigation Constraints: Tagged Values: |
| Name: Type: Aggregation | Action_Objective_Item_Target_P erson nel_Protection («Transactional») | Navigation Constraints: Tagged Values: |
| Name: Type: Aggregation | ActionObjective («Wrapper») | Navigation Constraints: ActionObjectiveItem_Enforced_ActionObjective: inv: self.ActionObjective.action-objective-category-code='Ol' |
| | | Tagged Values: |

C.1 .19 Action_Objective_Item_Marking

The Action Objective Item Marking Transactional Artifact is a support transactional for Action Objective and captures information about a specific Target - a subtype of battle-space object (an Object_Item) that is the focus of an individual

action (planned or realized). The information captured also includes the method by which the target was/is to be located (e.g. Flare, Laser, Radio Beacon, etc.) at a given time for the benefit of the using organization. Consequently, this Transactional Artifact encloses the Organisational_Item Transactional Artifact in order to capture the information pertaining to the using organization.

oclConstructionSequence

Context Action_Objective_Item_Marking

let step1ReadPlan1 = Tuple{sourceAttr = self.ActionObjectiveItemMarking.action-objective-item-marking-using-organisation-id, targetAttr = self.Organisation.organisation-id}

let step1ReadSeg = Sequence{ step1ReadPlan1}

let step1 = Tuple{source = self.ActionObjectiveItemMarking, target = self.Organisation, multiplicity = 1, rdSeq = step 1 ReadSeq} let constructionSequence = Sequence{self.ActionObjectiveItemMarking, step1}

Enclosing Transactional: Action Objective Item Marking

Enclosed artifacts are presented in the following table along with any contraints governing their inclusion in the aggregation or mashaling of data through the transaction:

| Connector | Subtented (Enclosed) Element | Constraints and Tagged Values |
|-------------------|---------------------------------|-------------------------------|
| Name: Identifier | ActionObjectiveItem Marking | Navigation Constraints: |
| Type: Aggregation | («Wrapper») | |
| | | Tagged Values: |
| | | isIdentifier = True |
| Name: | Organisation («Wrapper») | Navigation Constraints: |
| Type: Aggregation | | Tagged Values: |

C. 1.20 Action_Objective_Item_Target_Personnel_Protection

The Action_Objective_Item_Target_Personnel_Protection Transactional Artifact is a support transactional for Action_Objective and captures information about the general protective posture with regard to the first and second volleys for a specific target and any changes in the state of this posture between these volleys. The protective posture refers to the states such as standing, prone, dug-in, and under cover.

oclConstructionSequence

Context Action_Objective_Item_Target_Personnel_Protection

 $let\ step 1 ReadPlan 1 = Tuple \{ source Attr = self. TargetPersonnel Protection. reporting-data-id, target Attr = self. Absolute_Reporting_Data. reporting-data-absolute-timing-reporting-data-id \}$

let step1ReadSeq = Sequence{ step1ReadPlan1}

let step1 = Tuple{source = self.TargetPersonnelProtection, target = self.Absolute_Reporting_Data, multiplicity = 1, rdSeq = step 1 ReadSeq}

let constructionSequence = Sequence{self.TargetPersonnelProtection, step1}

Enclosing Transactional: Action_Objective_Item_Target_Personnel_Protection

Enclosed artifacts are presented in the following table along with any contraints governing their inclusion in the aggregation or mashaling of data through the transaction:

| Connector | Subtented (Enclosed) Element | Constraints and Tagged Values |
|-------------------------------------|---|-------------------------------|
| Name: Identifier Type: Aggregation | TargetPerson nel Protection («Wrapper») | Navigation Constraints: |
| | | Tagged Values: |
| | | isldentifier = True |
| Name: Type: Aggregation | Absolute_Reporting_Data («Transactional») | Navigation Constraints: |
| Type. Aggregation | , | Tagged Values: |

C.1.21 Action_Objective_Task

The Action_Objective _Task Transactional Artifact is a support transactional for Action_Objective and captures information about the operation of a specific ActionTask that accomplishes the objective of the specific action.

oclConstructionSequence

Context Action_Objective_Task

let step1 ReadPlan 1 = Tuple{sourceAttr = self.ActionObjectiveTask.action-objective-task-action-task-id, targetAttr = self.ActionTask_Composite.action-task-id}

let step1ReadSeq = Sequence{ step1ReadPlan1}

let step1 = Tuple{source = self.ActionObjectiveTask, target = self.ActionTask_Composite, multiplicity = 1, rdSeq = step 1 ReadSeq}

let step2ReadPlan 1 = Tuple{sourceAttr = self.ActionObjectiveTask.action-id, targetAttr = self.ActionObjective.action-id}

let step2ReadPlan2 = Tuple{sourceAttr = self.ActionObjectiveTask.action-objective-index, targetAttr = self.ActionObjective.action-objective-index}

let step2ReadSeq = Sequence{ step2ReadPlan1, step2ReadPlan2}

let step2 = Tuple{source = self.ActionObjectiveTask, target = self.ActionObjective, multiplicity = 1, rdSeq = step2ReadSeq}

Enclosing Transactional: Action_Objective_Task

| Connector | Subtented (Enclosed) Element | Constraints and Tagged Values |
|------------------------------------|--|---|
| Name: Type: Aggregation | ActionTask_Composite («Transactional») | Navigation Constraints: Tagged Values: |
| Name: Identifier Type: Aggregation | ActionObjectiveTask («Wrapper») | Navigation Constraints: Tagged Values: isIdentifier = True |
| Name: Type: Aggregation | ActionObjective («Wrapper») | Navigation Constraints: ActionObjectiveTask_Enforced_ActionObjective: inv: self.ActionObjective.action-objective-category-code='OTASK' Tagged Values: |

C.1.22 Action_Objective_Type

The Action_Objective _Type Transactional Artifact is a support transactional for Action_Objective and captures information about the primary type of Target (e.g. armored fighting vehicles) that is the focus of an individual action (planned or realized). The transactional also captures details of the imagery products (e.g., scale) that were/will be obtained from the reconnaissance operations involving these targets.

oclConstructionSequence

Context Action Objective Type

```
let step1 ReadPlan1 = Tuple{sourceAttr = self.ActionObjectiveType.object-type-id, targetAttr = self.ObjectType.object-type-id}
let step1ReadSeq = Sequence{ step1ReadPlan1}
let step1 = Tuple{source = self.ActionObjectiveType, target = self.ObjectType, multiplicity = 1, rdSeq = step1 ReadSeq}
let step2ReadPlan 1 = Tuple{sourceAttr = self.ActionObjectiveType.action-id, targetAttr =
self.ActionObjectiveTypeImageryProduct.action-id}
let step2ReadPlan2 = Tuple{sourceAttr = self.ActionObjectiveType.action-objective-index, targetAttr =
self.ActionObjectiveTypeImageryProduct.action-objective-index}
let step2ReadSeg = Sequence{ step2ReadPlan1, step2ReadPlan2}
let step2 = Tuple{source = self.ActionObjectiveType, target = self.ActionObjectiveTypeImageryProduct, multiplicity = 1,
rdSeq = step2ReadSeq}
let step3ReadPlan 1 = Tuple{sourceAttr = self.ActionObjectiveType.action-id, targetAttr = self.ActionObjective.action-id}
let step3ReadPlan2 = Tuple{sourceAttr = self.ActionObjectiveType.action-objective-index, targetAttr = self.ActionObjective.action-
objective-index}
let step3ReadSeg = Seguence{ step3ReadPlan1, step3ReadPlan2}
let step3 = Tuple{source = self.ActionObjectiveType, target = self.ActionObjective, multiplicity = 1, rdSeq = step3ReadSeq}
let step4ReadPlan 1 = Tuple{sourceAttr = self.ActionObjectiveType.candidate-target-list-id, targetAttr =
self.CandidateTargetDetailType.candidate-target-list-id}
let step4ReadPlan2 = Tuple{sourceAttr = self.ActionObjectiveType.candidate-target-detail-type-index, targetAttr =
self.CandidateTargetDetailType.candidate-target-detail-type-index}
let step4ReadSeq = Sequence{ step4ReadPlan1, step4ReadPlan2}
let step4 = Tuple{source = self.ActionObjectiveType, target = self.CandidateTargetDetailType, multiplicity = 0..1, rdSeq = step4ReadSeq}
let constructionSequence = Sequence{self.ActionObjectiveType, step1, step2, step3, step4}
```

Enclosing Transactional: Action_Objective_Type

| Connector | Subtented (Enclosed) | Constraints and Tagged Values |
|-----------|----------------------|-------------------------------|

| | Element | |
|------------------------------------|--|--|
| Name: Type: Aggregation | ActionObjectiveTypeI magery Product («Wrapper») | Navigation Constraints: ActionObjectiveType_Discriminator_ActionObjectiveTypeI magery Product: inv: self.ActionObjectiveType.action-objective-type-category- code='AOTIMG' |
| | | Tagged Values: |
| Name: Type: Aggregation | ObjectType («Wrapper») | Navigation Constraints: Tagged Values: |
| Name: Identifier Type: Aggregation | ActionObjectiveType («Wrapper») | Navigation Constraints: Tagged Values: isldentifier = True |
| Name: Type: Aggregation | CandidateTargetDetailType («Wrapper») | Navigation Constraints: Tagged Values: |
| Name: Type: Aggregation | ActionObjective («Wrapper») | Navigation Constraints: ActionObjectiveType_Enforced_ActionObjective: inv: self.ActionObjective.action-objective-category-code='OT' Tagged Values: |

C.1.23 Action_Reference_Assoc

The Action _Reference _Assoc Transactional Artifact captures information regarding the nature of the relationship between a specific action and a specific reference. For example, the action may be changed, defined, directed, etc. by different references. Because the reference information may have a security classification, this information is also included in this transactional.

oclConstructionSequence

Context Action_Reference_Assoc

 $let\ step 1 Read Plan 1 = Tuple \{source Attr = self. Action Reference Association. reference-id,\ target Attr = self. Reference. reference-id \}$

let step1ReadSeq = Sequence{ step1ReadPlan1}

let step1 = Tuple{source = self.ActionReferenceAssociation, target = self.Reference, multiplicity = 1, rdSeq = step 1 ReadSeq}

let step2ReadPlan1 = Tuple{sourceAttr = self.Reference.security-classification-id, targetAttr = self.SecurityClassification.security-classification-id}

let step2ReadSeq = Sequence{ step2ReadPlan1}

let step2 = Tuple{source = self.Reference, target = self.SecurityClassification, multiplicity = 0. .1, rdSeq = step2ReadSeq}

 $let step 3 Read Plan \ 1 = Tuple \{source Attr = self. Action. Reference Association. action-id, target Attr = self. Action. action-id \}$

let step3ReadSeq = Sequence{ step3ReadPlan1}

let step3 = Tuple{source = self.ActionReferenceAssociation, target = self.Action, multiplicity = 1, rdSeq = step3ReadSeq} let constructionSequence = Sequence{self.ActionReferenceAssociation, step 1, step2, step3}

Enclosing Transactional: Action Reference Assoc

Enclosed artifacts are presented in the following table along with any contraints governing their inclusion in the aggregation or mashaling of data through the transaction:

| Connector | Subtented (Enclosed) Element | Constraints and Tagged Values |
|------------------------------------|---|--|
| Name: | Reference («Wrapper») | Navigation Constraints: |
| Type: Aggregation | | Tagged Values: |
| Name: Type: Aggregation | Secu rityClassification («Wrapper») | Navigation Constraints: Tagged Values: |
| Name: Type: Aggregation | Action («Wrapper») | Navigation Constraints: Tagged Values: |
| Name: Identifier Type: Aggregation | Action ReferenceAssociation («Wrapper») | Navigation Constraints: |
| | | Tagged Values: isIdentifier = True; isWatchPoint = True |

C.1 .24 Action_Required_Capability

The Action _Required _Capability Transactional Artifact captures information regarding the capability required of a resource for a specific action. The set of possible capabilities is specified in the support Transactional Artifact Capability_Composite, which is consequently, enclosed in this transactional Artifact.

oclConstructionSequence

Context Action_Required_Capability

 $let step 1 Read Plan 1 = Tuple \{source Attr = self. Action Required Capability. action-id, target Attr = self. Action. action-id\} \\$

let step1ReadSeq = Sequence{ step1ReadPlan1}

let step1 = Tuple{source = self.ActionRequiredCapability, target = self.Action, multiplicity = 1, rdSeq = step1ReadSeq}

 $let step 2 Read Plan 1 = Tuple \{source Attr = self. Action Required Capability. capability-id, target Attr = self. Capability_Composite. capability-id\}$

let step2ReadSeq = Sequence{ step2ReadPlan1}

let step2 = Tuple{source = self.ActionRequiredCapability, target = self.Capability_Composite, multiplicity = 1, rdSeq = step2ReadSeq}

let constructionSequence = Sequence{self.ActionRequiredCapability, step1, step2}

Enclosing Transactional: Action_Required_Capability

| Connector | Subtented (Enclosed) Element | Constraints and Tagged Values |
|-------------------|---------------------------------|--|
| Name: | Action (Wrapper») | Navigation Constraints: |
| Type: Aggregation | | Tagged Values: |
| Name: Identifier | ActionRequiredCapability | Navigation Constraints: |
| WatchPoint | (Wrapper») | Tagged Values: |
| Type: Aggregation | | isIdentifier = True; isWatchPoint = True |
| Name: | Capability_Composite | Navigation Constraints: |
| Type: Aggregation | («Transactional») | Tagged Values: |

C.1.25 Action_Resource

The Action _Resource Transactional Artifact captures information regarding the resources (Object_Items or Object_Types) that have been specified as things executing, things being used in or allocated to, or things whose use is qualified in some way in carrying out a specific action. This transactional encloses the Organisation_Item Transactional Artifact in order to capture the information pertaining to the organization that authorized the use of the resource in the action.

oclConstructionSequence

Context Action Resource

 $let\ step 1\ ReadPlan\ 1 = Tuple \{ source Attr = self. Action Resource . action-id,\ target Attr = self. Action _Resource _ Item. action-id \}$

let step1 ReadPlan2 = Tuple{sourceAttr = self.ActionResource.action-resource-index, targetAttr = self.Action_Resource_Item.action-resource-index}

let step1ReadSeq = Sequence{ step1ReadPlan1, step1ReadPlan2}

let step1 = Tuple{source = self.ActionResource, target = self.Action_Resource_Item, multiplicity = 1, rdSeq = step 1 ReadSeq}

let step2ReadPlan 1 = Tuple{sourceAttr = self.ActionResource.action-id, targetAttr = self.Action Resource Type.action-id}

let step2ReadPlan2 = Tuple{sourceAttr = self.ActionResource.action-resource-index, targetAttr = self.Action_Resource_Type.action-resource-index}

let step2ReadSeq = Sequence{ step2ReadPlan1, step2ReadPlan2}

let step2 = Tuple{source = self.ActionResource, target = self.Action Resource Type, multiplicity = 1, rdSeq = step2ReadSeq}

let constructionSequence = Sequence{self.ActionResource, step1, step2}

Enclosing Transactional: Action Resource

| Connector | Subtented (Enclosed) Element | Constraints and Tagged Values |
|-------------------|---------------------------------|--|
| Name: | Action ResourceType («Wrapper») | Navigation Constraints: |
| Type: Aggregation | | Tagged Values: |
| Name: | Action («Wrapper») | Navigation Constraints: |
| Type: Aggregation | | Tagged Values: |
| Name: | Action ResourceItem («Wrapper») | No institut Constraints. |
| Type: Aggregation | | Navigation Constraints: Tagged Values: |
| Name: | ObjectItem («Wrapper») | |
| Type: Aggregation | | Navigation Constraints: Tagged Values: |

| Name: | Organisation_Item («Transactional») | Navigation Constraints: |
|-----------------------------|-------------------------------------|---|
| Type: Aggregation | | Tagged Values: |
| Name: Identifier WatchPoint | Action Resource («Wrapper») | Navigation Constraints: |
| | | Tagged Values: |
| Type: Aggregation | | isIdentifier = True; isWatchPoint = True |
| Name: | ObjectType («Wrapper») | Navigation Constraints: |
| Type: Aggregation | | Tagged Values: |
| Name: | Action_Resource_Type | Navigation Constraints: |
| Type: Aggregation | («Transactional») | Action Resource_Discriminator_Action_Resource_ |
| | | Type: |
| | | inv: self.Action Resource.action-Resourcecategory-code=' |
| | | Tagged Values: |
| Name: | Action_Resource_Item | Navigation Constraints: |
| Type: Aggregation | («Transactional») | Action Resource_Discriminator_Action_Resource_I tem: |
| | | inv: self.Action Resource.action-Resourcecategory- code='RI' |
| | | Tagged Values: |

C.1.26 Action_Resource_Employment

The Action _Resource _Employment Transactional Artifact captures information regarding the procedure for using a specific resource (Object_Items or Object_Types) for a specific action, with or without dependence on a specific action-objective. The transactional encloses both the Action _Resource Transactional Artifact to capture details of the resource, and the Action Objective Transactional Artifact to capture the details of the target.

oclConstructionSequence

Context Action_Resource_Employment

 $let\ step1ReadPlan1 = Tuple \{ sourceAttr = self. ActionResourceEmployment.action-id,\ targetAttr = self. Action_Resource_Employment_Maritime.action-id \}$

 $let step1ReadPlan2 = Tuple \{ sourceAttr = self. ActionResourceEmployment.action-resource-index, targetAttr = self. ActionResource_Employment_Maritime.action-resource-index \}$

```
let step1ReadSeg = Seguence{ step1ReadPlan1, step1ReadPlan2, step1ReadPlan3}
let step1 = Tuple{source = self.ActionResourceEmployment, target = self.Action Resource Employment Maritime, multiplicity = 1, rdSeq
= step1 ReadSeq}
let step2ReadPlan1 = Tuple{sourceAttr = self.ActionResourceEmployment.action-id, targetAttr =
self.Action Resource Employment Aircraft.action-id}
let step2ReadPlan2 = Tuple{sourceAttr = self.ActionResourceEmployment.action-resource-index, targetAttr =
self.Action_Resource_Employment_Aircraft.action-resource-index}
let step 2 Read Plan 3 = Tuple \{ source Attr = self. Action Resource Employment. action-resource-employment-index, target Attr = self. Action Resource Employment. Action Resource Employment Plan Science (Self-Action Resource Employment) and the self-Action Resource Employment (Self-Action Resource Employment) and the self-Action Resource Em
self.Action_Resource_Employment_Aircraft.action-resource-employment-index}
let step2ReadSeq = Sequence{ step2ReadPlan1, step2ReadPlan2, step2ReadPlan3}
let step2 = Tuple{source = self.ActionResourceEmployment, target = self.Action Resource Employment Aircraft, multiplicity = 1, rdSeq =
step2ReadSeq}
let step3ReadPlan1 = Tuple{sourceAttr = self.ActionResourceEmployment.action-id, targetAttr =
self.Action_Resource_Employment_Electronic_Warfare.action-id}
let step 3 Read Plan 2 = Tuple \{source Attr = self. Action Resource Employment. action-resource-index, target Attr = self. Action Resource Employment action-resource-index, target Attr = self. Action Resource-index attra= se
self.Action_Resource_Employment_Electronic_Warfare.action-resource-index}
let step3ReadPlan3 = Tuple{sourceAttr = self.ActionResourceEmployment.action-resource-employment-index, targetAttr =
self.Action Resource Employment Electronic Warfare.action-resource-employment-index}
let step3ReadSeg = Seguence{ step3ReadPlan1, step3ReadPlan2, step3ReadPlan3}
let step3 = Tuple{source = self.ActionResourceEmployment, target = self.Action Resource Employment Electronic Warfare,
multiplicity = 1, rdSeq = step3ReadSeq}
let step4ReadPlan1 = Tuple{sourceAttr = self.ActionResourceEmployment.action-id, targetAttr =
self.Action_Resource_Employment_Reconnaissance.action-id}
let step4ReadPlan2 = Tuple{sourceAttr = self.ActionResourceEmployment.action-resource-index, targetAttr =
self.Action Resource Employment Reconnaissance.action-resource-index}
let step4ReadPlan3 = Tuple{sourceAttr = self.ActionResourceEmployment.action-resource-employment-index, targetAttr =
self.Action Resource Employment Reconnaissance.action-resource-employment-index}
let step4ReadSeq = Sequence{ step4ReadPlan1, step4ReadPlan2, step4ReadPlan3}
let step4 = Tuple{source = self.ActionResourceEmployment, target =
self.Action Resource Employment Reconnaissance, multiplicity = 1, rdSeq = step4ReadSeq}
let constructionSequence = Sequence{self.ActionResourceEmployment, step1, step2, step3, step4}
```

Enclosing Transactional: Action Resource Employment

| Connector | Subtented (Enclosed) Element | Constraints and Tagged Values |
|-------------------------|---------------------------------------|-------------------------------|
| Name: Type: Aggregation | ActionAi rcraftEmployment («Wrapper») | Navigation Constraints: |
| 71 00 1011 | | Tagged Values: |

| Name: Type: Aggregation | Action_Resource («Transactional») | Navigation Constraints: |
|-----------------------------|---|---|
| | | Tagged Values: |
| Name: | Action ElectronicWa rfa reEmployment («Wrapper») | Navigation Constraints: |
| Type: Aggregation | ("Trapper") | Tagged Values: |
| Name: Identifier WatchPoint | Action ResourceEmployment («Wrapper») | Navigation Constraints: |
| | («wrupper») | Tagged Values: |
| Type: Aggregation | | isIdentifier = True; isWatchPoint = True |
| Name: | Action Recon naissa nceEmployment («Wrapper») | Navigation Constraints: |
| Type: Aggregation | (| Tagged Values: |
| Name: Type: Aggregation | Action Ma riti meEmployment («Wrapper») | Navigation Constraints: |
| | | Tagged Values: |
| Name: | Action_Objective («Transactional») | Navigation Constraints: |
| Type: Aggregation | | Tagged Values: |
| Name: | Action_Resource_Em ployment_Recon naissance («Transactional») | Navigation Constraints: ActionResourceEmployment_Discriminator_Action_Reso |
| Type: Aggregation | , | urce_Employment_Recon naissa nce: |
| | | inv: self.ActionResourceEmployment.action- |
| | | Resource-employment-category-code='RECEMP' |
| | | Tagged Values: |
| | | Navigation Constraints: |
| Name: Type: Aggregation | Action_Resource_Employment_Ma riti me («Transactional») | ActionResourceEmployment_Discriminator_Action_Reso urce_Employment_Ma ritime: |
| | | inv: self.ActionResourceEmployment.actionResource- employment-category-code='MAREMP' |
| | | Tagged Values: |
| Name: | Action_Resource_Em ployment_Ai rcraf | Navigation Constraints: |
| Type: Aggregation | t («Transactional») | ActionResourceEmployment_Discriminator_Action_Reso |
| · Apc. USBI CBation | · | urce_Employment_Ai rcraft: |
| | | inv: self.ActionResourceEmployment.action- |
| | | Resource-employment-category-code='AIREMP' |
| | | Tagged Values: |
| Name: | Action_Resource_Em ployment_Electr | Navigation Constraints: |

| Type: Aggregation | onic_Wa rfa re («Transactional») | ActionResourceEmployment_Discriminator_Action_Resource_Employment_Electronic_Wa rfa re: inv: self.ActionResourceEmployment.action- |
|-------------------|----------------------------------|--|
| | | Resource-employment-category-code='ELCEMP' Tagged Values: |

C.1.27 Action_Resource_Employment_Aircraft

The Action _Resource _Employment _Aircraft Transactional Artifact captures information regarding the procedure that guides the use of an action-resource that is capable of atmospheric flight.

oclConstructionSequence

Context Action_Resource_Employment_Aircraft

 $let\ step 1 Read Plan 1 = Tuple \{source Attr = self. Action Aircraft Employment. action-id,\ target Attr = self. Action Resource Employment. action-id\}$

let step1 ReadPlan2 = Tuple{sourceAttr = self.ActionAircraftEmployment.action-resource-index, targetAttr = self.ActionResourceEmployment.action-resource-index}

let step1 ReadPlan3 = Tuple{sourceAttr = self.ActionAircraftEmployment.action-resource-employment-index, targetAttr = self.ActionResourceEmployment.action-resource-employment-index}

let step1ReadSeq = Sequence{ step1ReadPlan1, step1ReadPlan2, step1ReadPlan3}

let step1 = Tuple{source = self.ActionAircraftEmployment, target = self.ActionResourceEmployment, multiplicity = 1, rdSeq = step 1 ReadSeq}

 $let step 2 Read Plan 1 = Tuple \{source Attr = self. Action Resource Employment. action-id, target Attr = self. Action Resource. action-id\} \\$

let step2ReadPlan2 = Tuple{sourceAttr = self.ActionResourceEmployment.action-resource-index, targetAttr = self.ActionResource.action-resource-index}

let step2ReadSeq = Sequence{ step2ReadPlan1, step2ReadPlan2}

let step2 = Tuple{source = self.ActionResourceEmployment, target = self.ActionResource, multiplicity = 1, rdSeq = step2ReadSeq}

let step3ReadPlan1 = Tuple{sourceAttr = self.ActionResourceEmployment.action-id, targetAttr = self.ActionObjective.action-id}

let step3ReadPlan2 = Tuple{sourceAttr = self.ActionResourceEmployment.action-objective-index, targetAttr = self.ActionObjective.action-objective-index}

let step3ReadSeg = Sequence{ step3ReadPlan1, step3ReadPlan2}

let step3 = Tuple{source = self.ActionResourceEmployment, target = self.ActionObjective, multiplicity = 1, rdSeq = step3ReadSeq}

let constructionSequence = Sequence{self.ActionAircraftEmployment, step1, step2, step3}

Enclosing Transactional: Action Resource Employment Aircraft

| Connector | Subtented (Enclosed) Element | Constraints and Tagged Values |
|------------------------------------|---|---|
| Name: Type: Aggregation | ActionObjective («Wrapper») | Navigation Constraints: Tagged Values: |
| Name: Identifier Type: Aggregation | ActionAircraftEmployment («Wrapper») | Navigation Constraints: Tagged Values: isIdentifier = True |
| Name: Type: Aggregation | ActionResource («Wrapper») | Navigation Constraints: Tagged Values: |
| Name: Type: Aggregation | Action ResourceEmployment («Wrapper») | Navigation Constraints: ActionAircraftEmployment_Enforced_ActionResourceEmployment: inv: self.Action ResourceEm ployment.action-Resourceemployment- category-code='AIREMP' Tagged Values: |

C.1.28 Action_Resource_Employment_Electronic_Warfare

The Action _Resource _Employment _Electronic _Warfare Transactional Artifact captures information regarding the technique used by an action-resource for Electronic Warfare by electronic or mechanical means.

oclConstructionSequence

Context Action_Resource_Employment_Electronic_Warfare

let step1ReadPlan1 = Tuple{sourceAttr = self.ActionElectronicWarfareEmployment.action-id, targetAttr
=self.ActionResourceEmployment.action-id}

 $let step 1 Read Plan 2 = Tuple \{ source Attr = self. Action Electronic Warfare Employment. action-resource-index, target Attr = self. Action Resource Employment. action-resource-index \}$

 $let step 1 Read Plan 3 = Tuple \{ source Attr = self. Action Electronic Warfare Employment. action-resource-employment-index, target Attr = self. Action Resource Employment. action-resource-employment-index \}$

let step1ReadSeq = Sequence{ step1ReadPlan1, step1ReadPlan2, step1ReadPlan3}

let step1 = Tuple{source = self.ActionElectronicWarfareEmployment, target = self.ActionResourceEmployment, multiplicity = 1, rdSeq = step1ReadSeq}

let step2ReadPlan1 = Tuple{sourceAttr = self.ActionResourceEmployment.action-id, targetAttr = self.ActionResource.action-id}

let step2ReadPlan2 = Tuple{sourceAttr = self.ActionResourceEmployment.action-resource-index, targetAttr =
self.ActionResource.action-resource-index}

let step2ReadSeq = Sequence{ step2ReadPlan1, step2ReadPlan2}

let step2 = Tuple{source = self.ActionResourceEmployment, target = self.ActionResource, multiplicity = 1, rdSeq = step2ReadSeq}

 $let step 3 Read Plan 1 = Tuple \{source Attr = self. Action Resource Employment. action-id, target Attr = self. Action Objective. action-id \} \\$

let step3ReadPlan2 = Tuple{sourceAttr = self.ActionResourceEmployment.action-objective-index, targetAttr = self.ActionObjective.action-objective-index}

let step3ReadSeq = Sequence{ step3ReadPlan1, step3ReadPlan2}

let step3 = Tuple{source = self.ActionResourceEmployment, target = self.ActionObjective, multiplicity = 1, rdSeq = step3ReadSeq}

let constructionSequence = Sequence{self.ActionElectronicWarfareEmployment, step1, step2, step3}

Enclosing Transactional: Action Re source Employment Electronic Warfare

| Connector | Subtented (Enclosed) Element | Constraints and Tagged Values |
|------------------------------------|--|--|
| Name: Type: Aggregation | ActionObjective («Wrapper») | Navigation Constraints: Tagged Values: |
| Name: Type: Aggregation | ActionResource («Wrapper») | Navigation Constraints: Tagged Values: |
| Name: Type: Aggregation | ActionResourceEmployment («Wrapper») | Navigation Constraints: ActionElectronicWarfareEmployment_Enforced_ActionResource Employment: inv: self.ActionResourceEmployment.actionresourceemployment-category-code='ELCEMP' Tagged Values: |
| Name: Identifier Type: Aggregation | Action ElectronicWa rfa re Employment («Wrapper») | Navigation Constraints: Tagged Values: isldentifier = True |

C.1.29 Action_Resource_Employment_Maritime

The Action _Resource _Employment _Maritime Transactional Artifact captures information regarding the procedure that guides the use of an action-resource in a maritime environment.

oclConstructionSequence

Context Action_Resource_Employment_Maritime

 $let step 1 Read Plan 1 = Tuple \{source Attr = self. Action Maritime Employment. action-id, target Attr = self. Action Resource Employment. action-id \}$

let step1ReadPlan2 = Tuple{sourceAttr = self.ActionMaritimeEmployment.action-resource-index, targetAttr = self.ActionResourceEmployment.action-resource-index}

 $let step 1 Read Plan 3 = Tuple \{ source Attr = self. Action Maritime Employment. action-resource-employment-index, target Attr = self. Action Resource Employment. action-resource-employment-index \}$

let step1ReadSeq = Sequence{ step1ReadPlan1, step1ReadPlan2, step1ReadPlan3}

let step1 = Tuple{source = self.ActionMaritimeEmployment, target = self.ActionResourceEmployment, multiplicity = 1, rdSeq = step 1 ReadSeq}

 $let step 2 Read Plan 1 = Tuple \{source Attr = self. Action Resource Employment. action-id, target Attr = self. Action Resource. action-id \} \\$

let step2ReadPlan2 = Tuple{sourceAttr = self.ActionResourceEmployment.action-resource-index, targetAttr =
self.ActionResource.action-resource-index}

let step2ReadSeg = Sequence{ step2ReadPlan1, step2ReadPlan2}

let step2 = Tuple{source = self.ActionResourceEmployment, target = self.ActionResource, multiplicity = 1, rdSeq = step2ReadSeq}

let step3ReadPlan1 = Tuple{sourceAttr = self.ActionResourceEmployment.action-id, targetAttr = self.ActionObjective.action-id}

let step3ReadPlan2 = Tuple{sourceAttr = self.ActionResourceEmployment.action-objective-index, targetAttr = self.ActionObjective.action-objective-index}

let step3ReadSeq = Sequence{ step3ReadPlan1, step3ReadPlan2}

let step3 = Tuple{source = self.ActionResourceEmployment, target = self.ActionObjective, multiplicity = 1, rdSeq = step3ReadSeq}

let constructionSequence = Sequence{self.ActionMaritimeEmployment, step1, step2, step3}

Enclosing Transactional: Action Resource Employment Maritime

| Connector | Subtented (Enclosed) Element | Constraints and Tagged Values |
|-------------------|------------------------------|---|
| Name: Identifier | ActionMaritimeEmployment | Navigation Constraints: |
| Type: Aggregation | («Wrapper») | Tagged Values: |
| | | isIdentifier = True |
| Name: | Action ResourceEmployment | Navigation Constraints: |
| Type: Aggregation | («Wrapper») | Action Ma ritimeEmployment_Enforced_Action Resource |
| | | Employment: |

| | | inv: self.Action ResourceEm ployment.action-Resourceemployment- category-code='MAREMP' |
|-------------------|-----------------|---|
| | | Tagged Values: |
| Name: | ActionObjective | Navigation Constraints: |
| Type: Aggregation | («Wrapper») | Navigation Constraints. |
| | Tagged Values: | |
| Name: | Action Resource | Navigation Constraints |
| Type: Aggregation | («Wrapper») | Navigation Constraints: |
| 71- 30/ 50/ 50/ | | Tagged Values: |

C.1.30 Action_Resource_Employment_Reconnaissance

The Action _Resource _Employment _Reconnaissance Transactional Artifact captures information regarding the parameters that guide the use of an action-resource that is employed in a reconnaissance role.

oclConstructionSequence

Context Action_Resource_Employment_Reconnaissance

let step1ReadPlan1 = Tuple{sourceAttr = self.ActionReconnaissanceEmployment.action-id, targetAttr = self.ActionResourceEmployment.action-id}

let step1ReadPlan2 = Tuple{sourceAttr = self.ActionReconnaissanceEmployment.action-resource-index, targetAttr = self.ActionResourceEmployment.action-resource-index}

 $let step 1 Read Plan 3 = Tuple \{ source Attr = self. Action Reconnaissance Employment. action-resource-employment-index, target Attr = self. Action Resource Employment. action-resource-employment-index \}$

let step1ReadSeq = Sequence{ step1ReadPlan1, step1ReadPlan2, step1ReadPlan3}

let step1 = Tuple{source = self.ActionReconnaissanceEmployment, target = self.ActionResourceEmployment, multiplicity = 1, rdSeq = step 1 ReadSeq}

 $let\ step 2 Read Plan 1 = Tuple \{source Attr = self. Action Resource Employment. action-id,\ target Attr = self. Action Resource. action-id\}$

let step2ReadPlan2 = Tuple{sourceAttr = self.ActionResourceEmployment.action-resource-index, targetAttr =
self.ActionResource.action-resource-index}

let step2ReadSeq = Sequence{ step2ReadPlan1, step2ReadPlan2}

let step2 = Tuple{source = self.ActionResourceEmployment, target = self.ActionResource, multiplicity = 1, rdSeq = step2ReadSeq}

let step3ReadPlan1 = Tuple{sourceAttr = self.ActionResourceEmployment.action-id, targetAttr = self.ActionObjective.action-id}

let step3ReadPlan2 = Tuple{sourceAttr = self.ActionResourceEmployment.action-objective-index, targetAttr = self.ActionObjective.action-objective-index}

let step3ReadSeq = Sequence{ step3ReadPlan1, step3ReadPlan2}

 $let step 3 = Tuple \{ source = self. Action Resource Employment, target = self. Action Objective, multiplicity = 1, rdSeq = step 3 ReadSeq \} \\$

let constructionSequence = Sequence{self.ActionReconnaissanceEmployment, step1, step2, step3}

Enclosing Transactional: Action Resource Employment Reconnaissance

| Connector | Subtented (Enclosed) Element | Constraints and Tagged Values |
|-------------------|---------------------------------|--|
| Name: | ActionResourceEmploymen | Navigation Constraints: |
| Type: Aggregation | t («Wrapper») | ActionRecon naissa nceEmployment_Enforced_Action ResourceEmployment: |
| | | inv: self.Action ResourceEmployment.action-Resource- employment-category-code='RECEM P' |
| | | Tagged Values: |
| Name: Identifier | ActionReconnaissance | Navigation Constraints: |
| Type: Aggregation | Employment («Wrapper») | Tagged Values: isIdentifier = True |
| Name: | ActionObjective («Wrapper») | Navigation Constraints: |
| Type: Aggregation | | Tagged Values: |
| Name: | ActionResource («Wrapper») | Navigation Constraints: |
| Type: Aggregation | | Tagged Values: |

C.1.31 Action_Resource_Item

The Action _Resource _Item Transactional Artifact captures information regarding the resources (Object_Items) that have been specified as things executing, things being used in or allocated to, or things whose use is qualified in some way in the conduct of a specific action.

oclConstructionSequence

Context Action_Resource_Item

let step1ReadPlan1 = Tuple{sourceAttr = self.ActionResourceItem.object-item-id, targetAttr = self.ObjectItem.object-item-id}

let step1ReadSeq = Sequence{ step1ReadPlan1}

let step1 = Tuple{source = self.ActionResourceItem, target = self.ObjectItem, multiplicity = 1, rdSeq = step1ReadSeq}

 $let \ step 2 Read Plan \ 1 = Tuple \{source Attr = self. Action Resource Item. action-id, \ target Attr = self. Action Resource. action-id \}$

let step2ReadPlan2 = Tuple{sourceAttr = self.ActionResourceItem.action-resource-index, targetAttr = self.ActionResource.action-resource-index}

let step2ReadSeq = Sequence{ step2ReadPlan1, step2ReadPlan2}

let step2 = Tuple{source = self.ActionResource|tem, target = self.ActionResource, multiplicity = 1, rdSeq = step2ReadSeq}

let step3ReadPlan 1 = Tuple{sourceAttr = self.ActionResource.action-id, targetAttr = self.Action.action-id}

let step3ReadSeq = Sequence{ step3ReadPlan1}

let step3 = Tuple{source = self.ActionResource, target = self.Action, multiplicity = 1, rdSeq = step3ReadSeq}

let step4ReadSeq = Sequence{ step4ReadPlan1}

let step4 = Tuple{source = self.ActionResource, target = self.Organisation_Item, multiplicity = 0.. 1, rdSeq = step4ReadSeq} let constructionSequence = Sequence{self.ActionResourceItem, step1, step2, step3, step4}

Enclosing Transactional: Action Resource Item

Enclosed artifacts are presented in the following table along with any contraints governing their inclusion in the aggregation or mashaling of data through the transaction:

| Connector | Subtented (Enclosed) Element | Constraints and Tagged Values |
|------------------------------------|-------------------------------------|---|
| Name: Type: Aggregation | Action Resource («Wrapper») | Navigation Constraints: Action ResourceItem_Enforced_Action Resource: inv: self.ActionResource.action-Resource-categorycode='RI' |
| | | Tagged Values: |
| Name: Type: Aggregation | Organisation_Item («Transactional») | Navigation Constraints: |
| Name: | ObjectItem («Wrapper») | Tagged Values: Navigation Constraints: |
| Type: Aggregation | | Tagged Values: |
| Name: Identifier Type: Aggregation | Action ResourceItem («Wrapper») | Navigation Constraints: Tagged Values: isldentifier = True |
| Name: Type: Aggregation | Action («Wrapper») | Navigation Constraints: Tagged Values: |

C.1.32 Action_Resource_Type

The Action_Resource_Type Transactional Artifact captures information regarding the resources (Object_Types) that have been specified as things executing, things being used in or allocated to, or things whose use is qualified in some way in the conduct of a specific action.

${\bf ocl Construction Sequence}$

Context Action_Resource_Type

 $let\ step 1\ ReadPlan\ 1 = Tuple \{ source Attr = self. Action Resource Type.object-type-id,\ target Attr = self. Object Type.object-type-id \}$

let step1ReadSeq = Sequence{ step1ReadPlan1}

let step1 = Tuple{source = self.ActionResourceType, target = self.ObjectType, multiplicity = 1, rdSeq = step1ReadSeq}

 $let \ step 2 Read Plan \ 1 = Tuple \{source Attr = self. Action Resource Type. action-id, \ target Attr = self. Action Resource. action-id \}$

let step2ReadPlan2 = Tuple{sourceAttr = self.ActionResourceType.action-resource-index, targetAttr = self.ActionResource.action-resource-index}

let step2ReadSeq = Sequence{ step2ReadPlan1, step2ReadPlan2}

let step2 = Tuple{source = self.ActionResourceType, target = self.ActionResource, multiplicity = 1, rdSeq = step2ReadSeq}

let step3ReadPlan 1 = Tuple{sourceAttr = self.ActionResource.action-id, targetAttr = self.Action.action-id}

let step3ReadSeq = Sequence{ step3ReadPlan1}

let step3 = Tuple{source = self.ActionResource, target = self.Action, multiplicity = 1, rdSeq = step3ReadSeq}

let step4ReadSeg = Seguence{ step4ReadPlan1}

let step4 = Tuple{source = self.ActionResource, target = self.Organisation_Item, multiplicity = 0..1, rdSeq = step4ReadSeq}

let constructionSequence = Sequence{self.ActionResourceType, step 1, step2, step3, step4}

Enclosing Transactional: Action Resource Type

Enclosed artifacts are presented in the following table along with any contraints governing their inclusion in the aggregation or mashaling of data through the transaction:

| Connector | Subtented (Enclosed) Element | Constraints and Tagged Values |
|------------------------------------|------------------------------------|--|
| Name: Type: Aggregation | ObjectType («Wrapper») | Navigation Constraints: Tagged Values: |
| Name: Identifier Type: Aggregation | Action ResourceType («Wrapper») | Navigation Constraints: Tagged Values: isIdentifier = True |
| Name: Type: Aggregation | Action Resource («Wrapper») | Navigation Constraints: Action ResourceType_Enforced_Action Resource: inv: self.Action Resource.action-Resource-category-code=' RT' Tagged Values: |
| Name: Type: Aggregation | Action («Wrapper») | Navigation Constraints: Tagged Values: |

528

| Name: | Organisation_Item («Transactional») | Navigation Constraints: |
|--------------------------|-------------------------------------|-------------------------|
| Type: Aggregation | , | Tagged Values: |

C.1.33 ActionTask_Composite

The ActionTask _Composite Transactional Artifact captures the planning details of a specific action or activity (planned or realized), such as those typically found in plans, orders and requests. A request is a type of ActionTask normally related to the collection of reconnaissance and surveillance information and forms part of this transactional, as does the CandidateTargetList that contains the objective of the activity. The transactional encloses the Organisational_Structure Transactional Artifact to capture information about the structure of the organization or task force established to conduct the specific action or activity.

oclConstructionSequence

```
Context ActionTask Composite
```

```
let step1 ReadPlan 1 = Tuple{sourceAttr = self.ActionTask.action-task-id, targetAttr = self.Action.action-id}
let step1ReadSeq = Sequence{ step1ReadPlan1}
let step1 = Tuple{source = self.ActionTask, target = self.Action, multiplicity = 1, rdSeq = step1ReadSeq}
let step2ReadPlan 1 = Tuple{sourceAttr = self.ActionTask.action-task-id, targetAttr = self.Request.request-id}
let step2ReadSeg = Sequence{ step2ReadPlan1}
let step2 = Tuple{source = self.ActionTask, target = self.Request, multiplicity = 1, rdSeq = step2ReadSeq}
let step3ReadPlan 1 = Tuple{sourceAttr = self.ActionTask.candidate-target-list-id, targetAttr = self.CandidateTargetList.candidate-
target-list-id}
let step3ReadSeq = Sequence{ step3ReadPlan1}
let step3 = Tuple{source = self.ActionTask, target = self.CandidateTargetList, multiplicity = 0. .1, rdSeq = step3ReadSeq}
let step4ReadPlan 1 = Tuple{sourceAttr = self.ActionTask.organisation-structure-root-organisation-id, targetAttr =
self.Organisation Structure.organisation-structure-root-organisation-id}
let step4ReadPlan2 = Tuple{sourceAttr = self.ActionTask.organisation-structure-index, targetAttr = self.Organisation_structure.organisation-
structure-index}
let step4ReadSeg = Sequence{ step4ReadPlan1, step4ReadPlan2}
let step4 = Tuple{source = self.ActionTask, target = self.Organisation Structure, multiplicity = 0.. 1, rdSeq =
step4ReadSeq}
let constructionSequence = Sequence{self.ActionTask, step 1, step2, step3, step4}
```

Enclosing Transactional: ActionTask Composite

| Connector | Subtented (Enclosed) Element | Constraints and Tagged Values |
|--|---|--|
| Name: Type: Aggregation | Action («Wrapper») | Navigation Constraints: ActionTask_Enforced_Action: inv: self.Action.action-category-code='ACTTA' |
| Name: Type: Aggregation | Request («Wrapper») | Tagged Values: Navigation Constraints: ActionTask_Discriminator_Req uest: inv: self.ActionTask.action-task-category-code=' RQT' |
| Name: Identifier Watch Point Type: Aggregation | ActionTask («Wrapper») | Tagged Values: Navigation Constraints: Tagged Values: isIdentifier = True; isWatchPoint = True |
| Name: Type: Aggregation | CandidateTargetList («Wrapper») | Navigation Constraints: Tagged Values: |
| Name: Type: Aggregation | Organisation_Structure («Transactional») | Navigation Constraints: Tagged Values: |
| Name: Type: Aggregation | Candidate_Target_List («Transactional») | Navigation Constraints: Tagged Values: |

C.1.34 ActionTask_ROE

The ActionTask _ROE Transactional Artifact captures the engagement rules (mandatory guidance specified) that apply to the execution of a specific action or activity. The rules are authorized by an authorizing organization, which is also included in the transactional.

oclConstructionSequence

Context ActionTask_ROE

let step1ReadPlan1 = Tuple{sourceAttr = self.ActionTaskRuleOfEngagement.rule-of-engagement-id, targetAttr = self.RuleOfEngagement.rule-of-engagement-id}

let step1ReadSeg = Sequence{ step1ReadPlan1}

let step1 = Tuple{source = self.ActionTaskRuleOfEngagement, target = self.RuleOfEngagement, multiplicity = 1, rdSeq = step 1 ReadSeq} let step2ReadPlan1 = Tuple{sourceAttr = self.RuleOfEngagement.owning-organisation-id, targetAttr = self.Organisation.organisation-id}

let step2ReadSeq = Sequence{ step2ReadPlan1}

let step2 = Tuple{source = self.RuleOfEngagement, target = self.Organisation, multiplicity = 0. .1, rdSeq = step2ReadSeq}

let step3ReadPlan1 = Tuple{sourceAttr = self.ActionTaskRuleOfEngagement.action-task-id, targetAttr = self.ActionTask.action-task-id}

let step3ReadSeq = Sequence{ step3ReadPlan1}

let step3 = Tuple{source = self.ActionTaskRuleOfEngagement, target = self.ActionTask, multiplicity = 1, rdSeq = step3ReadSeq}

let constructionSequence = Sequence{self.ActionTaskRuleOfEngagement, step1, step2, step3}

Enclosing Transactional: ActionTask ROE

| Connector | Subtented (Enclosed) Element | Constraints and Tagged Values |
|-------------------|------------------------------|--|
| Name: | RuleOfEngagement («Wrapper») | Navigation Constraints: |
| Type: Aggregation | | Tagged Values: |
| Name: | ActionTask («Wrapper») | Navigation Constraints: |
| Type: Aggregation | | Tagged Values: |
| Name: | Organisation («Wrapper») | Navigation Constraints: |
| Type: Aggregation | | Tagged Values: |
| Name: Identifier | ActionTaskRuleOfEngagement | Navigation Constraints: |
| WatchPoint | («Wrapper») | Tagged Values: |
| Type: Aggregation | | isIdentifier = True; isWatchPoint = True |

| Name: | Organisation_Item («Transactional») | Navigation Constraints: |
|-------------------|--|-------------------------|
| Type: Aggregation | | Tagged Values: |
| Name: | ActionTask_Composite («Transactional») | Navigation Constraints: |
| Type: Aggregation | | Tagged Values: |

C.1.35 ActionTask_Status

The ActionTask _Status Transactional Artifact captures the perceived appraisal of the planning and execution progress of a specific action task as determined by the reporting organization. The transactional encloses both the ActionTask _Composite Transactional Artifact to relate the status of the action task to the action itself, and the Absolute Reporting Data Transactional Artifact in which information about the progress estimate is captured.

oclConstructionSequence

Context ActionTask_Status

 $let step 1 \ ReadPlan \ 1 = Tuple \{source Attr = self. Action Task Status. action-task-id, target Attr = self. Action Task_Composite. action-task-id\}$

let step1ReadSeq = Sequence{ step1ReadPlan1}

let step1 = Tuple{source = self.ActionTaskStatus, target = self.ActionTask_Composite, multiplicity = 1, rdSeq = step 1 ReadSeq}

let step2ReadPlan 1 = Tuple{sourceAttr = self.ActionTaskStatus.reporting-data-id, targetAttr

=self.Absolute Reporting Data.reporting-data-absolute-timing-reporting-data-id}

let step2ReadSeq = Sequence{ step2ReadPlan1}

let step2 = Tuple{source = self.ActionTaskStatus, target = self.Absolute_Reporting_Data, multiplicity = 1, rdSeq = step2ReadSeq}

let constructionSequence = Sequence{self.ActionTaskStatus, step1, step2}

Enclosing Transactional: ActionTask Status

| Connector | Subtented (Enclosed) Element | Constraints and Tagged Values |
|--|---|---|
| Name: Type: Aggregation | ActionTask_Composite («Transactional») | Navigation Constraints: Tagged Values: |
| Name: Identifier Watch Point Type: Aggregation | ActionTaskStatus (Wrapper») | Navigation Constraints: Tagged Values: IsWatchPoint = True; isIdentifier = True |
| Name: Type: Aggregation | Absolute_Reporting_Data («Transactional») | Navigation Constraints: Tagged Values: |

C.1.36 Action_Temporal_Assoc

The Action _Temporal _Association Transactional Artifact captures information regarding the temporal association (dependency) between a pair of individual actions. These provide a means to create more complex sets or sequences of activities, such as those represented by an operational plan or order. Examples of temporal associations include: starts after end of, starts after start of, ends after start of, etc.

oclConstructionSequence

Context Action_Temporal_Assoc

let step1 ReadPlan 1 = Tuple{sourceAttr = self.ActionTemporalAssociation.action-temporal-association-subject-action-id, targetAttr = self.Action.action-id}

let step1ReadSeq = Sequence{ step1ReadPlan1}

let step1 = Tuple{source = self.ActionTemporalAssociation, target = self.Action, multiplicity = 1, rdSeq = step1 ReadSeq}

let step2ReadPlan 1 = Tuple{sourceAttr = self.ActionTemporalAssociation.action-temporal-association-object-action-id, targetAttr = self.Action.action-id}

let step2ReadSeq = Sequence{ step2ReadPlan1}

let step2 = Tuple{source = self.ActionTemporalAssociation, target = self.Action, multiplicity = 1, rdSeq = step2ReadSeq}

let constructionSequence = Sequence{self.ActionTemporalAssociation, step1, step2}

Enclosing Transactional: Action_Temporal_Assoc

| Connector | Subtented (Enclosed) Element | Constraints and Tagged Values |
|--|--|---|
| Name: Type: Aggregation | Action («Wrapper») | Navigation Constraints: Tagged Values: |
| Name: Identifier Watch Point Type: Aggregation | ActionTempora lAssociation («Wrapper») | Navigation Constraints: Tagged Values: isIdentifier = True; isWatchPoint = True |

C.1.37 Associated Target Detail

The Associated _Target _Detail Transactional Artifact captures the minimum acceptable information to allow two instances of TargetDetail to be assigned as linked elements in a specialized relationship. Associated_Target_Detail is a support transactional of Transactional Artifact Candidate Target Detail As soc.

oclConstructionSequence

```
Context Associated_Target_Detail
```

```
let step1ReadPlan1 = Tuple{sourceAttr = self.CandidateTargetDetail.candidate-target-list-id, targetAttr = self.CandidateTargetList.candidate-target-list-id}
let step1ReadSeq = Sequence{ step1ReadPlan1}
let step1 = Tuple{source = self.CandidateTargetDetail, target = self.CandidateTargetList, multiplicity = 1, rdSeq = step1ReadSeq}
let step2ReadPlan1 = Tuple{sourceAttr = self.CandidateTargetList.reporting-data-id, targetAttr = self.Absolute_Reporting_Data.reporting-data-absolute-timing-reporting-data-id}
let step2ReadSeq = Sequence{ step2ReadPlan1}
let step2 = Tuple{source = self.CandidateTargetList, target = self.Absolute_Reporting_Data, multiplicity = 1, rdSeq = step2ReadSeq}
let constructionSequence = Sequence{self.CandidateTargetDetail, step1, step2}
```

Enclosing Transactional: Associated_Target_Detail

| Connector | Subtented (Enclosed) Element | Constraints and Tagged Values |
|-------------------------|---|-------------------------------|
| Name: | CandidateTargetList («Wrapper») | Navigation Constraints: |
| Type: Aggregation | | Tagged Values: |
| Name: Type: Aggregation | Absolute_Reporting_Data («Transactional») | Navigation Constraints: |
| - 1 Per 1 981 e8 action | | Tagged Values: |
| Name: Identifier | CandidateTargetDetail («Wrapper») | Navigation Constraints: |
| Type: Aggregation | | Tagged Values: |
| | | isIdentifier = True |

C.1.38 Candidate_Target_Detail

The Candidate_Target_Detail Transactional Artifact captures information about an individual element on a CandidateTargetList (i.e. a Target). The information captured about the Target includes its specification as a unique Object_Item or Object_Type, the general class of actions intended by the nominating organization to be conducted against it, and the priority for doing so. This transactional encloses the Candidate_Target_Detail_Authorisation Transactional Artifact in order to capture the information pertaining to the organization(s) that designated the objective (target) as approved in planning battle-space activities.

oclConstructionSequence

Context Candidate_Target_Detail

 $let step1ReadPlan1 = Tuple \\ sourceAttr = self. Candidate TargetDetail. candidate-target-list-id, targetAttr = self. Candidate_TargetDetail_Item. candidate-target-list-id\\ \\$

let step1ReadPlan2 = Tuple{sourceAttr = self.CandidateTargetDetail.candidate-target-detail-index, targetAttr = self.Candidate Target Detail Item.candidate-target-detail-item-index}

let step1ReadSeq = Sequence{ step1ReadPlan1, step1ReadPlan2}

let step1 = Tuple{source = self.CandidateTargetDetail, target = self.Candidate_Target_Detail_Item, multiplicity = 1, rdSeq = step 1
ReadSea}

let step2ReadPlan 1 = Tuple{sourceAttr = self.CandidateTargetDetail.candidate-target-list-id, targetAttr = self.Candidate Target Detail Type.candidate-target-list-id}

let step2ReadPlan2 = Tuple{sourceAttr = self.CandidateTargetDetail.candidate-target-detail-index, targetAttr
=self.Candidate_Target_Detail_Type.candidate-target-detail-type-index}

let step2ReadSeq = Sequence{ step2ReadPlan1, step2ReadPlan2}

let step2 = Tuple{source = self.CandidateTargetDetail, target = self.Candidate_Target_Detail_Type, multiplicity = 1, rdSeq = step2ReadSeq}

let constructionSequence = Sequence{self.CandidateTargetDetail, step1, step2}

Enclosing Transactional: Candidate Target Detail

| Connector | Subtented (Enclosed) Element | Constraints and Tagged Values |
|-------------------------|------------------------------|------------------------------------|
| Name: Identifier | CandidateTargetDetail | Navigation Constraints: |
| Type: Aggregation | («Wrapper») | Tagged Values: isIdentifier = True |
| Name: Type: Aggregation | ObjectItem («Wrapper») | Navigation Constraints: |

| Name: | ObjectType («Wrapper») | Tagged Values: |
|----------------------------|--|---|
| Type: Aggregation | Objectiype («Wiuppei») | Navigation Constraints: Tagged Values: |
| Name: Type: Aggregation | Candidate_Target_Detail_ Item («Transactional») | Navigation Constraints: CandidateTargetDetail_Discriminator_Candidate_Target_Detail_Item: inv: self.CandidateTargetDetail .Candidate-Target-Detailcategory- code='CTDITM' Tagged Values: |
| Name: Type: Aggregation | Candidate_Target_Detail_ Type («Transactional») | Navigation Constraints: CandidateTargetDetail_Discriminator_Candidate_Target_Detail_Type: inv: self.CandidateTargetDetail.Candidate-Target-Detailcategory- code='CTDTYP' Tagged Values: |
| Name: Type: Aggregation | Candidate_Target_Detail_ Authorisation («Transactional») | Navigation Constraints: Tagged Values: |

C.1.39 Candidate_Target_Detail_Assoc

The Candidate _Target _Detail _Assoc Transactional Artifact captures information about the relationship between a pair of elements of a CandidateTargetList (i.e., a pair of Targets). The information captured specifies the nature of the relationship; for example the two targets might be co-located.

oclConstructionSequence

Context Candidate_Target_Detail_Assoc

let step1 ReadPlan 1 = Tuple{sourceAttr = self.Candidate-TargetDetailAssociation.candidate-target-detail-association-subject-candidate-target-list-id, targetAttr = self.CandidateTargetDetail.candidate-target-list-id}

let step1ReadPlan2 = Tuple{sourceAttr = self.CandidateTargetDetailAssociation.candidate-target-detail-association-subject-candidate-targetdetail-index, targetAttr = self.CandidateTargetDetail.candidate-target-detail-index}

let step1ReadSeq = Sequence{ step1ReadPlan1, step1ReadPlan2}

let step1 = Tuple{source = self.CandidateTargetDetailAssociation, target = self.CandidateTargetDetail, multiplicity = 2, rdSeq = step 1 ReadSeq}

 $let step 2 Read Plan 1 = Tuple \{ source Attr = self. Candidate Target Detail Association. candidate - target - detail-association-object-candidate - target - list-id, target Attr = self. Candidate Target Detail. candidate - target - list-id \}$

 $let step 2 Read Plan 2 = Tuple \{ source Attr = self. Candidate Target Detail Association. candidate - target - detail-association - object - candidate - target - detail-index, target Attr = self. Candidate - target Detail. candidate - target - detail-index \}$

let step2ReadSeq = Sequence{ step2ReadPlan1, step2ReadPlan2}

let step2 = Tuple{source = self.CandidateTargetDetailAssociation, target = self.CandidateTargetDetail, multiplicity = 2, rdSeq = step2ReadSeq}

 $let\ construction Sequence = Sequence \{ self. Candidate Target Detail Association,\ step 1,\ step 2 \}$

Enclosing Transactional: Candidate Target Detail Assoc

| Connector | Subtented (Enclosed) Element | Constraints and Tagged Values |
|------------------------------|--------------------------------------|--|
| Name: Identifier Watch Point | CandidateTargetDetailAssociation | Navigation Constraints: |
| Type: Aggregation | («Wrapper») | Tagged Values: |
| | | isIdentifier = True; isWatchPoint = True |
| Name: Type: Aggregation | CandidateTargetDetail («Wrapper») | Navigation Constraints: |
| 71 00 -0 | | Tagged Values: |

| Name: Type: Aggregation | Candidate_Target_Detail («Transactional») | Navigation Constraints: Tagged Values: |
|-------------------------|--|--|
| Name: Type: Aggregation | Candidate_Target_List («Transactional») | Navigation Constraints: Tagged Values: |
| Name: Type: Aggregation | CandidateTargetList («Wrapper») | Navigation Constraints: Tagged Values: |
| Name: Type: Aggregation | Absolute_Reporting_Data («Transactional») | Navigation Constraints: Tagged Values: |
| Name: Type: Aggregation | Associated_Target_Detail («Transactional») | Navigation Constraints: Tagged Values: |

C.1.40 Candidate_Target_Detail_Authorisation

The Candidate _Target _Detail _Authorisation Transactional Artifact captures information about the designation by a competent authority of an instance of a Candidate_Target_Detail (i.e., a Target) as an approved objective in battle-space planning activities. Multiple instances of authorization may be recorded where there are different views of the desired outcome. This transactional encloses the Absolute_Reporting_Data Transactional Artifact in which information about the authorisation is captured.

oclConstructionSequence

Context Candidate_Target_Detail_Authorisation

let step1 ReadPlan 1 = Tuple{sourceAttr = self.CandidateTargetDetailAuthorisation.reporting-data-id, targetAttr = self.Absolute Reporting Data.reporting-data-absolute-timing-reporting-data-id}

let step1ReadSeq = Sequence{ step1ReadPlan1}

let step1 = Tuple{source = self.CandidateTargetDetailAuthorisation, target = self.Absolute_Reporting_Data, multiplicity = 1, rdSeq = step 1 ReadSeq}

let step2ReadPlan 1 = Tuple{sourceAttr = self.CandidateTargetDetailAuthorisation.candidate-target-list-id, targetAttr = self.CandidateTargetDetail.candidate-target-list-id}

let step2ReadPlan2 = Tuple{sourceAttr = self.CandidateTargetDetailAuthorisation.candidate-target-detail-index, targetAttr = self.CandidateTargetDetail.candidate-target-detail-index}

let step2ReadSeq = Sequence{ step2ReadPlan1, step2ReadPlan2}

let step2 = Tuple{source = self.CandidateTargetDetailAuthorisation, target = self.CandidateTargetDetail, multiplicity = 1, rdSeq = step2ReadSeq}

let constructionSequence = Sequence{self.CandidateTargetDetailAuthorisation, step1, step2}

Enclosing Transactional: Candidate Target Detail Authorisation

| Connector | Subtented (Enclosed) Element | Constraints and Tagged Values |
|-------------------------|---|--|
| Name: Identifier | CandidateTargetDetailAuthorisation | Navigation Constraints: |
| WatchPoint | («Wrapper») | |
| Tuna. Aggregation | | Tagged Values: |
| Type: Aggregation | | isIdentifier = True; isWatchPoint = True |
| Name: Type: Aggregation | Absolute_Reporting_Data («Transactional») | Navigation Constraints: |
| 1 ypc: //bb/cbation | | Tagged Values: |
| Name: Type: Aggregation | CandidateTargetDetail («Wrapper») | Navigation Constraints: |

C.1.41 Candidate_Target_Detail_Item

The Candidate_Target_Detail_Item Transactional Artifact captures information about an instance of a Candidate Target Detail (i.e., a Target) that is an object-item, enabling the specific instance to be identified as such.

oclConstructionSequence

Context Candidate_Target_Detail_Item

let step1ReadPlan1 = Tuple{sourceAttr = self.CandidateTargetDetailItem.object-item-id, targetAttr = self.ObjectItem.object-item-id} let step1ReadSeq = Sequence{ step1ReadPlan1}

let step1 = Tuple{source = self.CandidateTargetDetailItem, target = self.ObjectItem, multiplicity = 1, rdSeq = step 1 ReadSeq}

let step2ReadPlan 1 = Tuple{sourceAttr = self.CandidateTargetDetailItem.candidate-target-list-id, targetAttr = self.CandidateTargetDetail.candidate-target-list-id}

 $let step 2 Read Plan 2 = Tuple \{ source Attr = self. Candidate Target Detail Item. candidate - target - detail-item-index, target Attr = self. Candidate - target Detail. candidate - target - detail-index \}$

let step2ReadSeq = Sequence{ step2ReadPlan1, step2ReadPlan2}

let step2 = Tuple{source = self.CandidateTargetDetailItem, target = self.CandidateTargetDetail, multiplicity = 1, rdSeq = step2ReadSeq}

let constructionSequence = Sequence{self.CandidateTargetDetailItem, step1, step2}

Enclosing Transactional: Candidate Target Detail Item

| Connector | Subtented (Enclosed) Element | Constraints and Tagged Values |
|----------------------------|--------------------------------------|---|
| Name: Type: Aggregation | CandidateTargetDetail («Wrapper») | Navigation Constraints: CandidateTargetDetailItem_Enforced_CandidateTargetDetail: inv: self.CandidateTargetDetail.candidate-Target-detailcategory- code='CTDITM' |
| Name: Identifier | CandidateTargetDetailItem | Tagged Values: Navigation Constraints: |
| Type: Aggregation | («Wrapper») | Tagged Values: isIdentifier = True |
| Name: Type: Aggregation | ObjectItem («Wrapper») | Navigation Constraints: Tagged Values: |

C.1.42 Candidate_Target_Detail_Type

The Candidate _Target _Detail _Type Transactional Artifact captures information about an instance of a Candidate _Target _Detail (i.e., a Target) that is an object-type, enabling the specific instance to be identified as such.

oclConstructionSequence

Context Candidate Target Detail Type

let step1ReadPlan1 = Tuple{sourceAttr = self.CandidateTargetDetailType.object-type-id, targetAttr = self.ObjectType.object-type-id} let step1ReadSeq = Sequence{ step1ReadPlan1}

let step1 = Tuple{source = self.CandidateTargetDetailType, target = self.ObjectType, multiplicity = 1, rdSeq = step 1 ReadSeq}

let step2ReadPlan 1 = Tuple{sourceAttr = self.CandidateTargetDetailType.candidate-target-list-id, targetAttr = self.CandidateTargetDetail.candidate-target-list-id}

 $let step 2 Read Plan 2 = Tuple \{ source Attr = self. Candidate Target Detail Type. candidate - target - detail - type - index, target Attr = self. Candidate - target Detail - candidate - target - detail - index \}$

let step2ReadSeq = Sequence{ step2ReadPlan1, step2ReadPlan2}

let step2 = Tuple{source = self.CandidateTargetDetailType, target = self.CandidateTargetDetail, multiplicity = 1, rdSeq = step2ReadSeq} let constructionSequence = Sequence{self.CandidateTargetDetailType, step1, step2}

Enclosing Transactional: Candidate_Target_Detail_Type

| Connector | Subtented (Enclosed) Element | Constraints and Tagged Values |
|------------------------------------|--|--|
| Name: Type: Aggregation | CandidateTargetDetail («Wrapper») | Navigation Constraints: CandidateTargetDetailType_Enforced_CandidateTargetDetail: inv: self.CandidateTargetDetail.Candidate-Target-Detail-category- code='CTDTYP' |
| | | Tagged Values: |
| Name: Identifier Type: Aggregation | CandidateTargetDetailType («Wrapper») | Navigation Constraints: Tagged Values: |
| | | isIdentifier = True |
| Name: Type: Aggregation | ObjectType («Wrapper») | Navigation Constraints: Tagged Values: |

C.1.43 Candidate_Target_List

The Candidate_Target_List Transactional Artifact captures information about the set of battle-space objects or types that have potential value for destruction or exploitation (i.e., potential targets) nominated by competent authority for consideration in battle-space planning activities. The transactional enclosed three supporting Transactional Artifacts. The first is Candidate_Target_Detail (normally there are multiple instances of this), each of which captures information about an individual element (i.e. the potential target) on the list. The second is Absolute_Reporting_Data in which information about the list creation is captured, and the third is Candidate_Target_List_Authorisation, which captures information about the approval(s) of the list as a source of objectives in battle-space planning activities.

oclConstructionSequence

Context Candidate_Target_List

let step1ReadPlan1 = Tuple{sourceAttr = self.CandidateTargetList.candidate-target-list-id, targetAttr
=self.Candidate_Target_Detail.candidate-target-list-id}

let step1ReadSeq = Sequence{ step1ReadPlan1}

let step1 = Tuple{source = self.CandidateTargetList, target = self.Candidate Target Detail, multiplicity = 1 ..*, rdSeq = step 1 ReadSeq}

let step2ReadPlan1 = Tuple{sourceAttr = self.CandidateTargetList.reporting-data-id, targetAttr = self.Absolute_Reporting_Data.reporting-data-absolute-timing-reporting-data-id}

let step2ReadSeg = Sequence{ step2ReadPlan1}

let step2 = Tuple{source = self.CandidateTargetList, target = self.Absolute_Reporting_Data, multiplicity = 1, rdSeq = step2ReadSeq}

let constructionSequence = Sequence{self.CandidateTargetList, step1, step2}

Enclosing Transactional: Candidate Target List

| Connector | Subtented (Enclosed) Element | Constraints and Tagged Values |
|---|---|---|
| Name: Type: Aggregation | Candidate_Target_Detail («Transactional») | Navigation Constraints: Tagged Values: |
| Name: Type: Aggregation | Candidate_Target_List_Authorisation («Transactional») | Navigation Constraints: Tagged Values: |
| Name: Identifier Watch Point Type: Aggregation | CandidateTargetList («Wrapper») | Navigation Constraints: Tagged Values: isWatchPoint = True; isIdentifier = True |
| Name: Type: Aggregation | Absolute_Reporting_Data («Transactional») | Navigation Constraints: |

| | Tagged Values: |
|--|----------------|

C.1.44 Cand idate_Target_List_Assoc

The Candidate _Target _List _Assoc Transactional Artifact captures information about the relationship between a pair of CandidateTargetList. The information captured specifies the nature of the relationship; for example one of the lists might incorporate parts of or replace the other.

oclConstructionSequence

Context Candidate_Target_List_Assoc

let step1 ReadPlan 1 = Tuple{sourceAttr = self.CandidateTargetListAssociation.candidate-target-list-association-object-candidate-target-list-id, targetAttr = self.CandidateTargetList.candidate-target-list-id}

let step1ReadSeq = Sequence{ step1ReadPlan1}

let step1 = Tuple{source = self.CandidateTargetListAssociation, target = self.CandidateTargetList, multiplicity = 2, rdSeq = step 1
ReadSeq}

 $let step 2 Read Plan \ 1 = Tuple \{source Attr = self. Candidate Target List Association. candidate - target - list-association - subject-candidate - target - list-id, target Attr = self. Candidate - target - list-id\}$

let step2ReadSeq = Sequence{ step2ReadPlan1}

let step2 = Tuple{source = self.CandidateTargetListAssociation, target = self.CandidateTargetList, multiplicity = 2, rdSeq = step2ReadSeq} let constructionSequence = Sequence{self.CandidateTargetListAssociation, step1, step2}

Enclosing Transactional: Candidate Target List Assoc

| Connector | Subtented (Enclosed) Element | Constraints and Tagged Values |
|------------------------------|------------------------------------|--|
| Name: Type: Aggregation | CandidateTargetList («Wrapper») | Navigation Constraints: |
| | | Tagged Values: |
| Name: Identifier Watch Point | CandidateTargetListAssociation | Navigation Constraints: |
| Type: Aggregation | («Wrapper») | Tagged Values: |
| | | isIdentifier = True; isWatchPoint = True |
| Name: | Candidate_Target_List | Navigation Constraints: |
| Type: Aggregation | («Transactional») | Tagged Values: |
| | | |

C.1.45 Cand idate_Target_List_Authorisation

The Candidate_Target_List_Authorisation Transactional Artifact captures information about the designation by a competent authority of a CandidateTargetList as an approved source of objectives in battle-space planning activities. Multiple instances of authorization may be recorded where there are different views of the functional needs among the authorizers. This transactional encloses the Absolute_Reporting_Data Transactional Artifact in which information about the authorisation is captured.

oclConstructionSequence

Context Candidate_Target_List_Authorisation

let step1ReadPlan1 = Tuple{sourceAttr = self.CandidateTargetListAuthorisation.reporting-data-id, targetAttr = self.Absolute_Reporting_Data.reporting-data-absolute-timing-reporting-data-id}

let step1ReadSeq = Sequence{ step1ReadPlan1}

let step1 = Tuple{source = self.CandidateTargetListAuthorisation, target = self.Absolute_Reporting_Data, multiplicity = 1, rdSeq = step 1 ReadSeq}

let step2ReadPlan1 = Tuple{sourceAttr = self.CandidateTargetListAuthorisation.candidate-target-list-id, targetAttr = self.CandidateTargetList.candidate-target-list-id}

let step2ReadSeg = Sequence{ step2ReadPlan1}

let step2 = Tuple{source = self.CandidateTargetListAuthorisation, target = self.CandidateTargetList, multiplicity = 1, rdSeq = step2ReadSeq}

let constructionSequence = Sequence{self.CandidateTargetListAuthorisation, step1, step2}

Enclosing Transactional: Candidate Target List Authorisation

| Connector | Subtented (Enclosed) Element | Constraints and Tagged Values |
|------------------------------|-------------------------------------|--|
| Name: Identifier Watch Point | CandidateTargetListAuthorisation | Navigation Constraints: |
| Type: Aggregation | («Wrapper») | Tagged Values: |
| | | isIdentifier = True; isWatchPoint = True |
| Name: | Absolute_Reporting_Data | Navigation Constraints: |
| Type: Aggregation | («Transactional») | Tagged Values: |
| Name: | Candidate Target List | |
| Type: Aggregation | («Transactional») | Navigation Constraints: Tagged Values: |

| Name: | CandidateTargetList («Wrapper») | Navigation Constraints: |
|-------------------|---------------------------------|-------------------------|
| Type: Aggregation | | Tagged Values: |

C.1.46 Request_Answer

The Request _Answer Transactional Artifact captures information about the nature of a response to a specific Request. Because the answer to a Request may consist of a number of items of dynamic data each of which is linked to a Reporting Data instance, an associative entity is included to identify the items that constitute a response. This transactional also encloses two instances of the Absolute_Reporting_Data Transactional Artifact in which information about both the Request_Answer report and the cited dynamic data reports are captured.

oclConstructionSequence

Context Request_Answer

 $let\ step 1 ReadPlan 1 = Tuple \{source Attr = self. Request Answer. request-id, target Attr = self. Request Answer Element. request-id \}$

 $let step 1 Read Plan 2 = Tuple \{ source Attr = self. Request Answer. request-answer-index, target Attr = self. Request Answer Element. request-answer-index \}$

let step1ReadSeq = Sequence{ step1ReadPlan1, step1ReadPlan2}

let step1 = Tuple{source = self.RequestAnswer, target = self.RequestAnswerElement, multiplicity = 1, rdSeq = step 1 ReadSeq}

let step2ReadPlan1 = Tuple{sourceAttr = self.RequestAnswerElement.comprising-reporting-data-id, targetAttr = self.Absolute_Reporting_Data.reporting-data-absolute-timing-reporting-data-id}

let step2ReadSeg = Sequence{ step2ReadPlan1}

let step2 = Tuple{source = self.RequestAnswerElement, target = self.Absolute Reporting Data, multiplicity = 2, rdSeq = step2ReadSeq}

let step3ReadPlan 1 = Tuple{sourceAttr = self.RequestAnswer.request-id, targetAttr = self.Request.request-id}

let step3ReadSeq = Sequence{ step3ReadPlan1}

let step3 = Tuple{source = self.RequestAnswer, target = self.Request, multiplicity = 1, rdSeq = step3ReadSeq}

let step4ReadPlan 1 = Tuple{sourceAttr = self.Request.request-id, targetAttr = self.ActionTask_Composite.action-task-id} let step4ReadSeq = Sequence{ step4ReadPlan1}

let step4 = Tuple{source = self.Request, target = self.ActionTask_Composite, multiplicity = 1, rdSeq = step4ReadSeq}

let step5ReadPlan 1 = Tuple{sourceAttr = self.RequestAnswer.reporting-data-id, targetAttr = self.Absolute_Reporting_Data.reporting-data-absolute-timing-reporting-data-id}

let step5ReadSeq = Sequence{ step5ReadPlan1}

let step5 = Tuple{source = self.RequestAnswer, target = self.Absolute Reporting Data, multiplicity = 2, rdSeq = step5ReadSeq}

let constructionSequence = Sequence{self.RequestAnswer, step 1, step2, step3, step4, step5}

Enclosing Transactional: Request Answer

| Connector | Subtented (Enclosed) Element | Constraints and Tagged Values |
|---|---|---|
| Name: Identifier Watch Point Type: Aggregation | Req uestAnswer («Wrapper») | Navigation Constraints: Tagged Values: isIdentifier = True; isWatchPoint = True |
| Name: Type: Aggregation | Request («Wrapper») | Navigation Constraints: ActionTask_Composite_Enforced_Req uest: inv: self.ActionTask.action-task-category-code='RQT' Tagged Values: |
| Name: Type: Aggregation | Req uestAnswerElement («Wrapper») | Navigation Constraints: Tagged Values: |
| Name: Type: Aggregation | ActionTask_Composite («Transactional») | Navigation Constraints: Tagged Values: |
| Name: Type: Aggregation | Absolute_Reporting_Data («Transactional») | Navigation Constraints: Tagged Values: |

C.2 Capability

C.2.1 Capability_Composite

The Capability_Composite Transactional Artifact captures information about generic capabilities (the potential ability to do work, perform a function or mission, achieve an objective or provide a service) that can be ascribed to the types of objects in the battle-space.

```
oclConstructionSequence
Context Capability_Composite
let step1ReadPlan1 = Tuple{sourceAttr = self.Capability.capability-id, targetAttr = self.HandlingCapability.handling-capability-id}
let step1ReadSeg = Sequence{ step1ReadPlan1}
let step1 = Tuple{source = self.Capability, target = self.HandlingCapability, multiplicity = 1, rdSeq = step1ReadSeq}
let step2ReadPlan1 = Tuple{sourceAttr = self.Capability.capability-id, targetAttr = self.SupportCapability.support-capability-id}
let step2ReadSeq = Sequence{ step2ReadPlan1}
let step2 = Tuple{source = self.Capability, target = self.SupportCapability, multiplicity = 1, rdSeq = step2ReadSeq}
let step3ReadPlan1 = Tuple{sourceAttr = self.Capability.capability-id, targetAttr = self.FireCapability.fire-capability-id}
let step3ReadSeg = Seguence{ step3ReadPlan1}
let step3 = Tuple{source = self.Capability, target = self.FireCapability, multiplicity = 1, rdSeq = step3ReadSeq}
let step4ReadPlan1 = Tuple{sourceAttr = self.FireCapability.ammunition-type-id, targetAttr = self.AmmunitionType.ammunition-type-id}
let step4ReadSeq = Sequence{ step4ReadPlan1}
let step4 = Tuple{source = self.FireCapability, target = self.AmmunitionType, multiplicity = 0.. 1, rdSeq = step4ReadSeq}
let step 5 Read Plan 1 = Tuple \{ source Attr = self. Ammunition Type. ammunition - type-id, target Attr = self. Consumable Materiel Type. consumable - type - id, target Attr = self. Consumable - type - id, target Attr = self. Consumable - type - id, target Attr = self. Consumable - type - id, target Attr = self. Consumable - type - id, target Attr = self. Consumable - type - id, target Attr = self. Consumable - type - id, target Attr = self. Consumable - type - id, target Attr = self. Consumable - type - id, target Attr = self. Consumable - type - id, target Attr = self. Consumable - type - id, target Attr = self. Consumable - type - id, target Attr = self. Consumable - type - id, target Attr = self. Consumable - type - id, target Attr = self. Consumable - type - id, target Attr = self. Consumable - type - id, target Attr = self. Consumable - type - id, target Attr = self. Consumable - type - id, target Attr = self. Consumable - type - id, target Attr = self. Consumable - type - id, target Attr = self. Consumable - type - id, target Attr = self. Consumable - type - id, target Attr = self. Consumable - type - id, target Attr = self. Consumable - type - id, target Attr = self. Consumable - type - id, target Attr = self. Consumable - type - id, target Attr = self. Consumable - type - id, target Attr = self. Consumable - type - id, target Attr = self. Consumable - type - id, target - id, 
materiel-type-id}
let step5ReadSeq = Sequence{ step5ReadPlan1}
let step5 = Tuple{source = self.AmmunitionType, target = self.ConsumableMaterielType, multiplicity = 0. .1, rdSeq = step5ReadSeq}
let step6ReadPlan1 = Tuple{sourceAttr = self.ConsumableMaterielType.consumable-materiel-type-id, targetAttr =
self.MaterielType.materiel-type-id}
let step6ReadSeq = Sequence{ step6ReadPlan1}
let step6 = Tuple{source = self.ConsumableMaterielType, target = self.MaterielType, multiplicity = 0..1, rdSeq = step6ReadSeq}
let step7ReadPlan1 = Tuple{sourceAttr = self.MaterielType.materiel-type-id, targetAttr = self.EquipmentType.equipment-type-id}
let step7ReadSeq = Sequence{ step7ReadPlan1}
let step7 = Tuple{source = self.MaterielType, target = self.EquipmentType, multiplicity = 0.. 1, rdSeq = step7ReadSeq}
let step8ReadPlan1 = Tuple{sourceAttr = self.EquipmentType.equipment-type-id, targetAttr = self.ElectronicEquipmentType.electronic-
equipment-type-id}
let step8ReadSeq = Sequence{ step8ReadPlan1}
let step8 = Tuple{source = self.EquipmentType, target = self.ElectronicEquipmentType, multiplicity = 0.. 1, rdSeq = step8ReadSeq}
let step9ReadPlan1 = Tuple{sourceAttr = self.ElectronicEquipmentType.electronic-equipment-type-id, targetAttr =
self.TransmissionCapability.electronic-equipment-type-id}
let step9ReadSeq = Sequence{ step9ReadPlan1}
let step9 = Tuple{source = self.ElectronicEquipmentType, target = self.TransmissionCapability, multiplicity = 1, rdSeq = step9ReadSeq}
```

```
let step10ReadPlan 1 = Tuple{sourceAttr = self.MaterielType.materiel-type-id, targetAttr = self.ObjectType.object-type-id}
let step10ReadSeq = Sequence{ step10ReadPlan1}
let step10 = Tuple{source = self.MaterielType, target = self.ObjectType, multiplicity = 0..1, rdSeq = step10ReadSeq}
let step11ReadPlan1 = Tuple{sourceAttr = self.ObjectType.object-type-id, targetAttr = self.StorageCapability.object-type-id}
let step 11 ReadSeq = Sequence{ step 11 Read Plan 1}
let step1 1 = Tuple{source = self.ObjectType, target = self.StorageCapability, multiplicity = 1, rdSeq = step1 1 ReadSeq}
let step1 2ReadPlan 1 = Tuple{sourceAttr = self.ObjectType.object-type-id, targetAttr = self.FacilityType.facility-type-id}
let step12ReadSeg = Sequence{ step12ReadPlan1}
let step12 = Tuple{source = self.ObjectType, target = self.FacilityType, multiplicity = 0..1, rdSeq = step12ReadSeq}
let step13ReadPlan 1 = Tuple{sourceAttr = self.FacilityType.facility-type-id, targetAttr = self.EngineeringCapability.facility-type-id}
let step13ReadSeq = Sequence{ step13ReadPlan1}
let step13 = Tuple{source = self.FacilityType, target = self.EngineeringCapability, multiplicity = 1, rdSeq = step 1 3ReadSeq}
let step14ReadPlan1 = Tuple{sourceAttr = self.Capability.capability.id, targetAttr = self.EngineeringCapability.engineering-capability-
id}
let step14ReadSeq = Sequence{ step14ReadPlan1}
let step14 = Tuple{source = self.Capability, target = self.EngineeringCapability, multiplicity = 1, rdSeq = step14ReadSeq}
let step15ReadPlan1 = Tuple{sourceAttr = self.Capability.capability-id, targetAttr = self.StorageCapability.storage-capability-id}
let step15ReadSeg = Seguence{ step15ReadPlan1}
let step15 = Tuple{source = self.Capability, target = self.StorageCapability, multiplicity = 1, rdSeq = step15ReadSeq}
let step16ReadPlan1 = Tuple{sourceAttr = self.Capability.capability-id, targetAttr = self.OperationalCapability.operational-capability-
id}
let step16ReadSeq = Sequence{ step16ReadPlan1}
let step16 = Tuple{source = self.Capability, target = self.OperationalCapability, multiplicity = 1, rdSeq = step16ReadSeq}
let step17ReadPlan1 = Tuple{sourceAttr = self.Capability.capability-id, targetAttr = self.TransmissionCapability.transmission-capability-
id}
let step17ReadSeq = Sequence{ step17ReadPlan1}
let step17 = Tuple{source = self.Capability, target = self.TransmissionCapability, multiplicity = 1, rdSeq = step17ReadSeq}
let step18ReadPlan1 = Tuple{sourceAttr = self.Capability.capability-id, targetAttr = self.MobilityCapability.mobility-capability-id}
let step18ReadSeg = Sequence{ step18ReadPlan1}
let step18 = Tuple{source = self.Capability, target = self.MobilityCapability, multiplicity = 1, rdSeq = step18ReadSeq}
let step19ReadPlan1 = Tuple{sourceAttr = self.Capability.capability-id, targetAttr = self.MaintenanceCapability.maintenance-
capability-id}
let step19ReadSeq = Sequence{ step19ReadPlan1}
let step19 = Tuple{source = self.Capability, target = self.MaintenanceCapability, multiplicity = 1, rdSeq = step19ReadSeq}
let step20ReadPlan1 = Tuple{sourceAttr = self.Capability.capability-id, targetAttr = self.SurveillanceCapability.surveillance-capability-id, targetAttr = self.SurveillanceCapability.surveillanceCapability.surveillanceCapability-id, targetAttr = self.SurveillanceCapability.surveillanceCapability.surveillanceCapability.surveillanceCapability.surveillanceCapability.surveillanceCapability.surveillanceCapability.surveillanceCapability.surveillanceCapability.surveillanceCapability.surveillanceCapability.surveillanceCapability.surveillanceCapability.surveillanceCapability.surveillanceCapability.surveillanceCapability.surveillanceCapability.surveillanceCapability.surveillanceCapability.surveillanceCapability.surveillanceCapability.surveillanceCapability.surveillanceCapability.surveillanceCapability.surveillanceCapability.surveillanceCapability.surveillanceCapability.surveillanceCapability.surveillanceCapability.surveillanceCapability.surveillanceCapability.surveillanceCapability.surveillanceCapability.surveillanceCapability.surveillanceCapability.surveillanceCapability.surveillanceCapability.surveillanceCapability.surveillanceCapability.surveillanceCapability.surveillanceCapability.surveillanceCapability.surveillanceCapability.surveillanceCapability.surveillanceCapability.surveillanceCapability.surveillanceCapability.surveillanceCapability.surveillanceCapability.surveillanceCapability.surveillanceCapability.surveillanceCapability.surveillanceCapability.surveillanceCapability.surveillanceCapability.surveillanceCapability.surveillanceCapability.surveillanceCapability.surveillanceCapability.surveillanceCapability.surveillanceCapability.surveillanceCapability.surveillanceCapability.surveillanceCapability.surveillanceCapability.surveillanceCapability.surveillanceCapability.surveillanceCapability.surveillanceCapability.surveillanceCapability.surveillanceCapability.surveillanceCapability.surveillanceCapability.surveillanceCapability.surveillanceCapability.surveillanceCapability.surveillanceCapability.surveillanceCapability.su
let step20ReadSeq = Sequence{ step20ReadPlan1}
let step20 = Tuple{source = self.Capability, target = self.SurveillanceCapability, multiplicity = 1, rdSeq = step20ReadSeq}
let constructionSequence = Sequence{self.Capability, step1, step2, step3, step4, step5, step6, step7, step8, step9, step10, step11,
step12, step13, step14, step15, step16, step17, step18, step19, step20}
```

Enclosing Transactional: Capability_Composite

| Connector | Subtented (Enclosed) Element | Constraints and Tagged Values |
|----------------------------|---|--|
| Name: Type: Aggregation | FacilityType («Wrapper») | Navigation Constraints: Tagged Values: |
| Name: Type: Aggregation | MaterielType («Wrapper») | Navigation Constraints: Tagged Values: |
| Name: Type: Aggregation | Tra nsmissionCapability («Wrapper») | Navigation Constraints: Capability_Discriminator_TransmissionCapability: inv: self.Capability.capability-category-code='TRANSM' Tagged Values: |
| Name: Type: Aggregation | Mobi lityCapability («Wrapper») | Navigation Constraints: Capability_Discriminator_MobilityCapability: inv: self.Capability.capability-category-code='MOBL' Tagged Values: |
| Name: Type: Aggregation | SurveillanceCapability («Wrapper») | Navigation Constraints: Capability_Discriminator_SurveillanceCapability: inv: self.Capability.capability-category-code='SU RV' Tagged Values: |
| Name: Type: Aggregation | Amm unitionType («Wrapper») | Navigation Constraints: Tagged Values: |
| Name: Type: Aggregation | ElectronicEq uipmentType («Wrapper») | Navigation Constraints: Tagged Values: |
| Name: Type: Aggregation | Consu ma bleMaterielType («Wrapper») | Navigation Constraints: Tagged Values: |
| Name: Type: Aggregation | Mai ntena nceCapability («Wrapper») | Navigation Constraints: Capability_Discriminator_MaintenanceCapability: |

| | | inv: self.Capability.capability-category-code='MAIN' |
|---------------------------------------|--|---|
| | | Tagged Values: |
| Name: Type: Aggregation | Engineeri ngCapability («Wrapper») | Navigation Constraints: Capability_Discriminator_EngineeringCapability: inv: self.Capability.capability-category-code='ENG I' Tagged Values: |
| Name: Type: Aggregation | Fi reCapability («Wrapper») | Navigation Constraints: Capability_Discriminator_Fi reCapa bility: inv: self.Capability.capability-category-code='FIRE' Tagged Values: |
| Name: Type: Aggregation | Su pportCapability («Wrapper») | Navigation Constraints: Capability_Discriminator_SupportCapability: inv: self.Capability.capability-category-code='SUPPRT' Tagged Values: |
| Name: Type: Aggregation | StorageCapability («Wrapper») | Navigation Constraints: Capability_Discriminator_StorageCapability: inv: self.Capability.capability-category-code='STOR' |
| Name: Type: Aggregation | HandlingCapability (Wrapper») | Tagged Values: Navigation Constraints: Capability_Discriminator_HandlingCapability: inv: self.Capability.capability-category-code='H N DLNG' Tagged Values: |
| Name: Type: Aggregation | Operationa lCapability (Wra ppe r») | Navigation Constraints: Capability_Discriminator_Operationa Capability: inv: self.Capability.capability-category-code='OPERAT' Tagged Values: |
| Name: Type: Aggregation | Eq uipmentType (Wrap per») | Navigation Constraints: Tagged Values: |
| Name: Identifier Type: Aggregation | Capability («Wrapper») | Navigation Constraints: Tagged Values: isIdentifier = True |

| Name: Type: Aggregation | ObjectType («Wrapper») | Navigation Constraints: Tagged Values: |
|-------------------------|--|--|
| Name: Type: Aggregation | StorageCapability_Type (Transactional ») | Navigation Constraints: Capability_Discriminator_StorageCapability_Type: inv: |
| | | self.Capabi <u>lity.ca</u> pability-category-code='STOR' Tagged Values: |
| Name: | Tra nsmissionCapa bi lity_Type | Navigation Constraints: |
| Type: Aggregation | (Transactional ») | Capability_Discriminator_Tra nsmissionCapability_Type: |
| | | inv: self.Capability.capability-category-code='TRANSM' |
| | | Tagged Values: |
| Name: | FireCapability_Type | Navigation Constraints: |
| Type: Aggregation | (Transactional ») | Capability_Discriminator_Fi reCapability_Type: |
| | | inv: self.Capability.capability-category-code='FIRE' |
| | | Tagged Values: |
| Name: | Engi neeringCapability_Type | Navigation Constraints: |
| Type: Aggregation | (Transactional ») | Capability_Discriminator_Engineeri ngCapability_Type: inv: self.Capability.capability-category-code='ENGI' |
| | | Tagged Values: |

C.2.2 Capability_Reference_Assoc

The Capability_Reference_Assoc Transactional Artifact captures information about the nature of the association between a specific capability and a specific reference. The domain values are: is amplified by, is defined in, and is described by. Because the reference information may have a security classification, this information is also included in this transactional.

oclConstructionSequence

Context Capability Reference Assoc

let step1ReadPlan1 = Tuple{sourceAttr = self.CapabilityReferenceAssociation.reference-id, targetAttr = self.Reference.reference-id}
let step1ReadSeq = Sequence{ step1ReadPlan1}
let step1 = Tuple{source = self.CapabilityReferenceAssociation, target = self.Reference, multiplicity = 1, rdSeq = step1 ReadSeq}
let step2ReadPlan1 = Tuple{sourceAttr = self.Reference.security-classification-id, targetAttr = self.SecurityClassification.security-classification-id}
let step2ReadSeq = Sequence{ step2ReadPlan1}
let step2 = Tuple{source = self.Reference, target = self.SecurityClassification, multiplicity = 0. .1, rdSeq = step2ReadSeq}
let step3ReadPlan1 = Tuple{sourceAttr = self.CapabilityReferenceAssociation.capability-id, targetAttr = self.Capability.capability-id}
let step3ReadSeq = Sequence{ step3ReadPlan1}
let step3 = Tuple{source = self.CapabilityReferenceAssociation, target = self.Capability, multiplicity = 1, rdSeq = step3ReadSeq}
let constructionSequence = Sequence{self.CapabilityReferenceAssociation, step1, step2, step3}

Enclosing Transactional: Capability Reference Assoc

| Connector | Subtented (Enclosed) Element | Constraints and Tagged Values |
|-------------------------|------------------------------------|--|
| Name: Type: Aggregation | Reference («Wrapper») | Navigation Constraints: Tagged Values: |
| Name: Type: Aggregation | SecurityClassification («Wrapper») | Navigation Constraints: Tagged Values: |
| Name: Type: Aggregation | Capability («Wrapper») | Navigation Constraints: Tagged Values: |

| Name: Identifier | CapabilityReferenceAssociation | Navigation Constraints: |
|-------------------|--------------------------------|--|
| WatchPoint | («Wrapper») | Tagged Values: |
| Type: Aggregation | | isIdentifier = True; isWatchPoint = True |

C.2.3 EngineeringCapability_Type

The EngineeringCapability _Type Transactional Artifact captures information about engineering capabilities that can be ascribed to the types of objects in the operational space. EngineeringCapability_Type is a support transactional to CapabilityComposite.

oclConstructionSequence

Context EngineeringCapability_Type

```
let step1ReadPlan1 = Tuple{sourceAttr = self.EngineeringCapability.facility-type-id, targetAttr = self.FacilityType.facility-type-id}
let step1ReadSeq = Sequence{ step1ReadPlan1}
let step1 = Tuple{source = self.EngineeringCapability, target = self.FacilityType, multiplicity = 1, rdSeq = step1ReadSeq}
let step2ReadPlan1 = Tuple{sourceAttr = self.FacilityType.facility-type-id, targetAttr = self.ObjectType.object-type-id}
let step2ReadSeq = Sequence{ step2ReadPlan1}
let step2 = Tuple{source = self.FacilityType, target = self.ObjectType, multiplicity = 1, rdSeq = step2ReadSeq}
let step3ReadPlan1 = Tuple{sourceAttr = self.EngineeringCapability.engineering-capability-id, targetAttr = self.Capability.capability-id}
let step3ReadSeq = Sequence{ step3ReadPlan1}
let step3 = Tuple{source = self.EngineeringCapability, target = self.Capability, multiplicity = 1, rdSeq = step3ReadSeq}
let constructionSequence = Sequence{self.EngineeringCapability, step1, step2, step3}
```

Enclosing Transactional: Engineering Capability_Type

| Connector | Subtented (Enclosed) Element | Constraints and Tagged Values |
|-------------------------|------------------------------|---|
| Name: Identifier | EngineeringCapability | Navigation Constraints: |
| Type: Aggregation | («Wrapper») | Tagged Values: isIdentifier = True |
| Name: Type: Aggregation | FacilityType («Wrapper») | Navigation Constraints: Tagged Values: |
| Name: Type: Aggregation | ObjectType («Wrapper») | Navigation Constraints: FacilityType_Enforced_ObjectType: inv: self.ObjectType.object-type-category-code='FA' |
| | | Tagged Values: |

| Name: | Capability («Wrapper») | Navigation Constraints: |
|-------------------|------------------------|--|
| Type: Aggregation | | Engineeri ngCapability_Enforced_Capability: inv: self.Capability.capability-category-code='ENGI' |
| | | Tagged Values: |

C.2.4 FireCapability_Type

The FireCapability_Type Transactional Artifact captures information about fire capabilities that can be ascribed to the types of objects in the operational space. EngineeringCapability Type is a support transactional to CapabilityComposite.

oclConstructionSequence

```
Context FireCapability Type
```

```
let step1ReadPlan1 = Tuple{sourceAttr = self.FireCapability.ammunition-type-id, targetAttr =
self.AmmunitionType.ammunition-type-id}
let step1ReadSeq = Sequence{ step1ReadPlan1}
let step1 = Tuple{source = self.FireCapability, target = self.AmmunitionType, multiplicity = 1, rdSeq = step1ReadSeq}
let step2ReadPlan1 = Tuple{sourceAttr = self.AmmunitionType.ammunition-type-id, targetAttr =
self.ConsumableMaterielType.consumable-materiel-type-id}
let step2ReadSeq = Sequence{ step2ReadPlan1}
let step2 = Tuple{source = self.AmmunitionType, target = self.ConsumableMaterielType, multiplicity = 1, rdSeq =
step2ReadSeq}
let step3ReadPlan1 = Tuple{sourceAttr = self.ConsumableMaterielType.consumable-materiel-type-id, targetAttr =
self.MaterielType.materiel-type-id}
let step3ReadSeq = Sequence{ step3ReadPlan1}
let step3 = Tuple{source = self.ConsumableMaterielType, target = self.MaterielType, multiplicity = 1, rdSeq =
step3ReadSeq}
let step4ReadPlan1 = Tuple{sourceAttr = self.MaterielType.materiel-type-id, targetAttr = self.ObjectType.object-type-id}
let step4ReadSeg = Sequence{ step4ReadPlan1}
let step4 = Tuple{source = self.MaterielType, target = self.ObjectType, multiplicity = 1, rdSeq = step4ReadSeq}
let step5ReadPlan1 = Tuple{sourceAttr = self.FireCapability.fire-capability-id, targetAttr = self.Capability.capability-id}
let step5ReadSeq = Sequence{ step5ReadPlan1}
let step5 = Tuple{source = self.FireCapability, target = self.Capability, multiplicity = 1, rdSeq = step5ReadSeq}
let constructionSequence = Sequence{self.FireCapability, step1, step2, step3, step4, step5}
```

Enclosing Transactional: FireCapability_Type

| Connector | Subtented (Enclosed) Element | Constraints and Tagged Values |
|-----------|------------------------------|-------------------------------|
| Name: | MaterielType | Navigation Constraints: |

| Type: Aggregation | («Wrapper») | Consuma bleMaterielType_Enforced_MaterielType: inv: self.MaterielType.materiel-type-category-code='CM' |
|------------------------------------|--------------------------------------|---|
| | | Tagged Values: |
| Name: Type: Aggregation | Consu ma bleMaterielType («Wrapper») | Navigation Constraints: Amm unitionType_Enforced_ComsumableMaterialType: inv: self.ConsumableMaterielType.consumable-materiel-typecategory- code='AMMO' |
| | | Tagged Values: |
| Name: Type: Aggregation | ObjectType («Wrapper») | Navigation Constraints: MaterielType_Enforced_ObjectType: inv: self.ObjectType.object-type-category-code='MA' Tagged Values: |
| Name: Type: Aggregation | Capability («Wrapper») | Navigation Constraints: Fi reCapability_Enforced_Capa bi lity: inv: self.Capability.capa bility-category-code=' FIRE' Tagged Values: |
| Name: Identifier Type: Aggregation | Fi reCapability («Wrapper») | Navigation Constraints: Tagged Values: isIdentifier = True |
| Name: Type: Aggregation | Am mUnitionType («Wrapper») | Navigation Constraints: Tagged Values: |

C.2.5 StorageCapability_Type

The StorageCapability _Type Transactional Artifact captures information about storage capabilities that can be ascribed to the types of objects in the operational space. StorageCapability Type is a support transactional to CapabilityComposite.

oclConstructionSequence

Context StorageCapability Type

```
let step1ReadPlan1 = Tuple{sourceAttr = self.StorageCapability.object-type-id, targetAttr = self.ObjectType.object-type-id}
let step1ReadSeq = Sequence{ step1ReadPlan1}
let step1 = Tuple{source = self.StorageCapability, target = self.ObjectType, multiplicity = 1, rdSeq = step1ReadSeq}
let step2ReadPlan1 = Tuple{sourceAttr = self.StorageCapability.storage-capability-id, targetAttr = self.Capability.capability-id}
let step2ReadSeq = Sequence{ step2ReadPlan1}
let step2 = Tuple{source = self.StorageCapability, target = self.Capability, multiplicity = 1, rdSeq = step2ReadSeq}
let constructionSequence = Sequence{self.StorageCapability, step1, step2}
```

Enclosing Transactional: Storage Capability Type

Enclosed artifacts are presented in the following table along with any contraints governing their inclusion in the aggregation or mashaling of data through the transaction:

| Connector | Subtented (Enclosed) Element | Constraints and Tagged Values |
|----------------------------|---------------------------------|--|
| Name: Type: Aggregation | ObjectType («Wrapper») | Navigation Constraints: Tagged Values: |
| Name: Type: Aggregation | Capability («Wrapper») | Navigation Constraints: StorageCapability_Enforced_Capability: inv: self.Ca pabi lity.capability-category-code='STOR' |
| | | Tagged Values: |
| Name: Identifier | StorageCapability | Navigation Constraints: |
| Type: Aggregation | («Wrapper») | Tagged Values: isldentifier = True |

C.2.6 TransmissionCapability_Type

The TransmissionCapability _Type Transactional Artifact captures information about storage capabilities that can be ascribed to the types of objects in the operational space. TransmissionCapability_Type is a support transactional to CapabilityComposite.

oclConstructionSequence

Context TransmissionCapability_Type

let step1ReadPlan1 = Tuple{sourceAttr = self.TransmissionCapability.electronic-equipment-type-id, targetAttr = self.ElectronicEquipmentType.electronic-equipment-type-id}

let step1ReadSeq = Sequence{ step1ReadPlan1}

let step1 = Tuple{source = self.TransmissionCapability, target = self.ElectronicEquipmentType, multiplicity = 1, rdSeq =
step1ReadSeq}

let step2ReadPlan1 = Tuple{sourceAttr = self.ElectronicEquipmentType.electronic-equipment-type-id, targetAttr =
self.EquipmentType.equipment-type-id}

let step2ReadSeq = Sequence{ step2ReadPlan1}

let step2 = Tuple{source = self.ElectronicEquipmentType, target = self.EquipmentType, multiplicity = 1, rdSeq =
step2ReadSeq}

let step3ReadPlan1 = Tuple{sourceAttr = self.EquipmentType.equipment-type-id, targetAttr =
self.MaterielType.materiel-type-id}

let step3ReadSeq = Sequence{ step3ReadPlan1}

let step3 = Tuple{source = self.EquipmentType, target = self.MaterielType, multiplicity = 1, rdSeq = step3ReadSeq}

let step4ReadPlan1 = Tuple{sourceAttr = self.MaterielType.materiel-type-id, targetAttr = self.ObjectType.object-type-id}

let step4ReadSeq = Sequence{ step4ReadPlan1}

let step4 = Tuple{source = self.MaterielType, target = self.ObjectType, multiplicity = 1, rdSeq = step4ReadSeq}

let step5ReadPlan1 = Tuple{sourceAttr = self.TransmissionCapability.transmission-capability-id, targetAttr = self.Capability.capability-id}

let step5ReadSeq = Sequence{ step5ReadPlan1}

let step5 = Tuple{source = self.TransmissionCapability, target = self.Capability, multiplicity = 1, rdSeq = step5ReadSeq}

let constructionSequence = Sequence{self.TransmissionCapability, step1, step2, step3, step4, step5}

Enclosing Transactional: TransmissionCapability_Type

| Connector | Subtented (Enclosed) Element | Constraints and Tagged Values |
|-------------------|---------------------------------|---|
| Name: | ObjectType | Navigation Constraints: |
| Type: Aggregation | («Wrapper») | MaterielType_Enforced_ObjectType: |
| | | inv: self.ObjectType.object-type-category-code='MA' |

| | | Tagged Values: Navigation Constraints: | |
|--------------------------|------------------------|--|--|
| Name: | MaterielType | | |
| Type: Aggregation | («Wrapper») | EquipmentType_Enforced_MaterielType: | |
| | | inv: self.MaterielType.materiel-type-category-code='EQ' | |
| | | Tagged Values: | |
| Name: | EquipmentType | Navigation Constraints: | |
| | («Wrapper») | EquipmentType_Enforced_ElectronicEquipmentType: inv: | |
| Type: Aggregation | («Wrapper») | self.EquipmentType.EquipmentType-type-categorycode='ELCTRN' | |
| | | Tagged Values: | |
| Name: | ElectronicEqui | Navigation Constraints: | |
| Type: Aggregation | pmentType | | |
| | («Wrapper») | Tagged Values: | |
| Name: | Capability («Wrapper») | Navigation Constraints: | |
| Type: Aggregation | | TransmissionCapability_Enforced_Capability: | |
| Type. Aggregation | | inv: self.Capa <u>bility.ca</u> pa bility-category-code='TRANSM' | |
| | | Tagged Values: | |
| Name: Identifier | Tra | Navigation Constraints: | |
| Type: Aggregation | nsmissionCapability | | |
| | («Wrapper») | Tagged Values: | |
| | | isIdentifier = True | |

C.3 Context

C.3.1 Context_Assessment

The Context_Assessment Transactional Artifact captures information about the appraisal by a specific organization regarding the information that is referenced by a specific context. This transactional encloses the Absolute Reporting Data Transactional Artifact in which information about the assessment is captured.

oclConstructionSequence

Context Context_Assessment

let step1 ReadPlan1 = Tuple{sourceAttr = self.ContextAssessment.reporting-data-id, targetAttr = self.Absolute_Reporting_Data.reporting-data-absolute-timing-reporting-data-id}

let step1ReadSeq = Sequence{ step1ReadPlan1}

let step1 = Tuple{source = self.ContextAssessment, target = self.Absolute_Reporting_Data, multiplicity = 1, rdSeq = step 1 ReadSeq} let constructionSequence = Sequence{self.ContextAssessment, step 1}

Enclosing Transactional: Context Assessment

| Connector | Subtented (Enclosed) Element | Constraints and Tagged Values |
|--|---|--|
| Name: Identifier Watch Point Type: Aggregation | ContextAssessment (Wrapper») | Navigation Constraints: Tagged Values: |
| | | isIdentifier = True; isWatchPoint = True |
| Name: Type: Aggregation | Absolute_Reporting_Data («Transactional») | Navigation Constraints: Tagged Values: |
| Name: Type: Aggregation | Context_Item («Transactional») | Navigation Constraints: Tagged Values: |

C.3.2 Context_Context_Assoc_Status

The Context _Context _Assoc _Status Transactional Artifact captures information about the perceived state of a context association as determined by the establishing organization. The domain values for a relationship between a pair of contexts are: is next after, is part of, is sub-context of, supersedes, and supplements.

oclConstructionSequence

Context Context Context Assoc Status

let step1ReadPlan1 = Tuple{sourceAttr = self.ContextAssociationStatus.context-association-status-establishing-organisation-id, targetAttr = self.Organisation.organisation-id}

let step1ReadSeq = Sequence{ step1ReadPlan1}

let step1 = Tuple{source = self.ContextAssociationStatus, target = self.Organisation, multiplicity = 1, rdSeq = step 1 ReadSeq}

let step2ReadPlan 1 = Tuple{sourceAttr = self.ContextAssociationStatus.context-association-subject-context-id, targetAttr = self.ContextAssociation.context-association-subject-context-id}

let step2ReadPlan2 = Tuple{sourceAttr = self.ContextAssociationStatus.context-association-object-context-id, targetAttr = self.ContextAssociation.context-association-object-context-id}

let step2ReadSeq = Sequence{ step2ReadPlan1, step2ReadPlan2}

let step2 = Tuple{source = self.ContextAssociationStatus, target = self.ContextAssociation, multiplicity = 1, rdSeq = step2ReadSeq}

let step3ReadPlan 1 = Tuple{sourceAttr = self.ContextAssociation.context-association-subject-context-id, targetAttr = self.Context.context-id}

let step3ReadSeq = Sequence{ step3ReadPlan1}

let step3 = Tuple{source = self.ContextAssociation, target = self.Context, multiplicity = 2, rdSeq = step3ReadSeq}

let step4ReadPlan 1 = Tuple{sourceAttr = self.ContextAssociation.context-association-object-context-id, targetAttr = self.Context.context-id}

let step4ReadSeq = Sequence{ step4ReadPlan1}

let step4 = Tuple{source = self.ContextAssociation, target = self.Context, multiplicity = 2, rdSeq = step4ReadSeq}

let constructionSequence = Sequence{self.ContextAssociationStatus, step 1, step2, step3, step4}

Enclosing Transactional: Context_Context_Assoc_Status

| Connector | Subtented (Enclosed) Element | Constraints and Tagged Values |
|-------------------|------------------------------|-------------------------------|
| Name: | Organisation («Wrapper») | Navigation Constraints: |
| Type: Aggregation | | Tagged Values: |

| Name: Type: Aggregation | Context («Wrapper») | Navigation Constraints: Tagged Values: |
|--|---|---|
| Name: Identifier Watch Point Type: Aggregation | ContextAssociationStatus («Wrapper») | Navigation Constraints: Tagged Values: IsWatchPoint = True; isIdentifier = True |
| Name: Type: Aggregation | ContextAssociation («Wrapper») | Navigation Constraints: Tagged Values: |
| Name: Type: Aggregation | Organisation_Item («Transactional») | Navigation Constraints: Tagged Values: |
| Name: Type: Aggregation | Context_Item («Transactional») | Navigation Constraints: Tagged Values: |

C.3.3 Context_Element

The Context_Element Transactional Artifact captures information about data that are to be associated with an instance of a context. A context is built primarily through indirect reference to information via Reporting Data; in fact, an instance of context is essentially a collection or Reporting Data instances. This transactional encloses two support transactionals; Context Element Reporting Data Item and Context Element Status that together define the context element.

oclConstructionSequence

Context Context Element

```
let step1ReadPlan1 = Tuple{sourceAttr = self.ContextElement.context-id, targetAttr = self.Context.context-id}
let step1ReadSeq = Sequence{ step1ReadPlan1}
let step1 = Tuple{source = self.ContextElement, target = self.Context, multiplicity = 1, rdSeq = step1 ReadSeq}
let step2ReadPlan1 = Tuple{sourceAttr = self.ContextElement.context-id, targetAttr = self.Context_Element_Status.context-id}
let step2ReadPlan2 = Tuple{sourceAttr = self.ContextElement.context-element-index, targetAttr = self.Context_Element_Status.context-element-index}
let step2ReadSeq = Sequence{ step2ReadPlan1, step2ReadPlan2}
let step2 = Tuple{source = self.ContextElement, target = self.Context_Element_Status, multiplicity = 1. .*, rdSeq = step2ReadSeq}
let step3ReadPlan1 = Tuple{sourceAttr = self.ContextElement.reporting-data-id, targetAttr = self.Context_Element_Reporting_Data_Item.reporting-data-id}
let step3ReadSeq = Sequence{ step3ReadPlan1}
let step3 = Tuple{source = self.ContextElement, target = self.Context_Element_Reporting_Data_Item, multiplicity = 1, rdSeq = step3ReadSeq}
let constructionSequence = Sequence{self.ContextElement, step1, step2, step3}
```

Enclosing Transactional: Context_Element

| Connector | Subtented (Enclosed) Element | Constraints and Tagged Values |
|-----------------------------|------------------------------|--|
| Name: Identifier WatchPoint | ContextElement («Wrapper») | Navigation Constraints: |
| Type: Aggregation | | Tagged Values: |
| | | isIdentifier = Trueis Watch Point = True |
| Name: | Absolute_Reporting_Data | |
| Type: Aggregation | («Transactional») | Navigation Constraints: |
| 71 35 5 | | Tagged Values: |
| Name: | Context («Wrapper») | |
| Type: Aggregation | constant in spiror , | Navigation Constraints: |
| Type. Aggregation | | Tagged Values: |

| Name: Type: Aggregation | Context_Element_Reporting_Data_Item («Transactional») | Navigation Constraints: Tagged Values: |
|----------------------------|---|--|
| Name: Type: Aggregation | Context_Element_Status («Transactional») | Navigation Constraints: Tagged Values: |
| Name: Type: Aggregation | Context_Item («Transactional») | Navigation Constraints: Tagged Values: |

C.3.4 Context_Element_Reporting_Data_Item

The Context _Element _Reporting _Data _Item is a support transactional used in the Context_Element Transactional Artifact. It captures information about the instances of Reporting Data that together comprise a specific context. This information includes the reporting organization and any references associated with the Reporting Data.

oclConstructionSequence

Context Context_Element_Reporting_Data_Item

 $let step1ReadPlan1 = Tuple \{ sourceAttr = self. ReportingData.reporting-data-reporting-organisation-id, targetAttr = self. Organisation.organisation-id \}$

let step1ReadSeq = Sequence{ step1ReadPlan1}

let step1 = Tuple{source = self.ReportingData, target = self.Organisation, multiplicity = 1, rdSeq = step1 ReadSeq}

 $let\ step 2 Read Plan\ 1 = Tuple \{source Attr = self. Reporting Data. reference-id,\ target Attr = self. Reference-reference-id\}$

let step2ReadSeq = Sequence{ step2ReadPlan1}

let step2 = Tuple{source = self.ReportingData, target = self.Reference, multiplicity = 0.. 1, rdSeq = step2ReadSeq}

let constructionSequence = Sequence{self.ReportingData, step1, step2}

Enclosing Transactional: Context_Element_Reporting_Data_Item

| Connector | Subtented (Enclosed) Element | Constraints and Tagged Values |
|-------------------------------------|--|--|
| Name: Type: Aggregation | Reference («Wrapper») | Navigation Constraints: Tagged Values: |
| Name: Identifier Type: Aggregation | Reporti ngData («Wrapper») | Navigation Constraints: Tagged Values: isIdentifier = True |
| Name: Type: Aggregation | Organisation («Wrapper») | Navigation Constraints: Tagged Values: |
| Name: Type: Aggregation | Organisation_Item («Transactional») | Navigation Constraints: Tagged Values: |

C.3.5 Context_Element_Status

The Context_Element_Status Transactional Artifact is a support transactional used in the Context_Element Transactional Artifact. It captures information about the status of instances of Reporting Data (together these comprise a specific context), so that those that apply can be determined. This transactional encloses the Organisation_Item Transactional Artifact in order to capture the information pertaining to the organization that established the status.

oclConstructionSequence

Context Context Element Status

let step1ReadPlan1 = Tuple{sourceAttr = self.ContextElementStatus.context-element-status-establishing-organisation-id, targetAttr = self.Organisation | Item.organisation-id}

let step1ReadSeg = Sequence{ step1ReadPlan1}

let step1 = Tuple{source = self.ContextElementStatus, target = self.Organisation_Item, multiplicity = 1, rdSeq = step 1 ReadSeq} let constructionSequence = Sequence{self.ContextElementStatus, step1}

Enclosing Transactional: Context_Element_Status

| Connector | Subtented (Enclosed) Element | Constraints and Tagged Values |
|-------------------|-------------------------------------|--|
| Name: | ContextElement («Wrapper») | Navigation Constraints: |
| Type: Aggregation | | Tagged Values: |
| Name: | Organisation_Item («Transactional») | Novinchiou Countrainte |
| Type: Aggregation | | Navigation Constraints: Tagged Values: |
| Name: Identifier | ContextElementStatus («Wrapper») | Navigation Constraints: |
| Type: Aggregation | ContextElementstatus («wrapper») | Tagged Values: |
| | | isIdentifier = True |
| Name: | Absolute_Reporting_Data | Navigation Constraints: |
| Type: Aggregation | («Transactional») | Tagged Values: |

C.3.6 Context_Item

The Context_Item Transactional Artifact captures information to be associated with an instance of a context and with its optional SecurityClassification.

Context_Item is a support transactional in the Transactional Artifacts Context_Assesment, Context_Context_Assoc_Status, Context_Element, Context_Object_Item_Assoc_Status and Operational_Information_Group_Organisation_Assoc.

oclConstructionSequence

Context Context_Item

let step1ReadPlan1 = Tuple{sourceAttr = self.Context.security-classification-id, targetAttr = self.SecurityClassification.security-classification-id}

let step1ReadSeq = Sequence{ step1ReadPlan1}

let step1 = Tuple{source = self.Context, target = self.SecurityClassification, multiplicity = 0..1, rdSeq = step1ReadSeq}

let constructionSequence = Sequence{self.Context, step1}

Enclosing Transactional: Context Item

| Connector | Subtented (Enclosed) Element | Constraints and Tagged Values |
|-------------------------------------|-------------------------------------|--|
| Name: Type: Aggregation | Secu rityClassification («Wrapper») | Navigation Constraints: Tagged Values: |
| Name: Identifier Type: Aggregation | Context («Wrapper») | Navigation Constraints: Tagged Values: isIdentifier = True |

C.3.7 Context_Object_Item_Assoc_Status

The Context_Object_Item_Assoc_Status Transactional Artifact captures information about the nature of the association between a specific context and an Object Item. The domain values are: includes, and is relevant to.

oclConstructionSequence

Context Context Object Item Assoc Status

let step1 ReadPlan 1 = Tuple{sourceAttr = self.ContextObjectItemAssociationStatus.context-id, targetAttr = self.ContextObjectItemAssociation.context-id}

let step1 ReadPlan2 = Tuple{sourceAttr = self.ContextObjectItemAssociationStatus.object-item-id, targetAttr = self.ContextObjectItemAssociation.object-item-id}

let step1ReadSeq = Sequence{ step1ReadPlan1, step1ReadPlan2}

let step1 = Tuple{source = self.ContextObjectItemAssociationStatus, target = self.ContextObjectItemAssociation, multiplicity = 1, rdSeq = step1ReadSeq}

let step2ReadPlan 1 = Tuple{sourceAttr = self.ContextObjectItemAssociation.object-item-id, targetAttr = self.ObjectItem.object-item-id} let step2ReadSeq = Sequence{ step2ReadPlan1}

let step2 = Tuple{source = self.ContextObjectItemAssociation, target = self.ObjectItem, multiplicity = 1, rdSeq = step2ReadSeq}

 $let\ step 3 Read Plan\ 1 = Tuple \{source Attr = self. Context Object Item Association. context-id,\ target Attr = self. Context. context-id\}$

let step3ReadSeq = Sequence{ step3ReadPlan1}

 $let step3 = Tuple \{ source = self. ContextObject | temAssociation, target = self. Context, multiplicity = 1, rdSeq = step3 ReadSeq \} \\$

 $let step 4 Read Plan 1 = Tuple \{source Attr = self. Context Object Item Association Status. context-object-item-association-status-establishing-organisation-id, target Attr = self. Organisation_Item.organisation-id\}$

let step4ReadSeq = Sequence{ step4ReadPlan1}

let step4 = Tuple{source = self.ContextObjectItemAssociationStatus, target = self.Organisation_Item, multiplicity = 1, rdSeq = step4ReadSeq}

let constructionSequence = Sequence{self.ContextObjectItemAssociationStatus, step1, step2, step3, step4}

Enclosing Transactional: Context_Object_Item_Assoc_Status

| Connector | Subtented (Enclosed) Element | Constraints and Tagged Values |
|-------------------------|--|--|
| Name: Type: Aggregation | ContextObjectItemAssociation («Wrapper») | Navigation Constraints: Tagged Values: |
| Name: Type: Aggregation | ObjectItem («Wrapper») | Navigation Constraints: Tagged Values: |

| Name: Identifier WatchPoint | ContextObjectItemAssociationStatus («Wrapper») | Navigation Constraints: Tagged Values: |
|--------------------------------|--|--|
| Type: Aggregation | | isIdentifier = True; isWatchPoint = True |
| Name: Type: Aggregation | Organisation_Item (Tra nsactiona I>) | Navigation Constraints: |
| 7,607,68,684,611 | | Tagged Values: |
| Name: Type: Aggregation | Context («Wrapper») | Navigation Constraints: |
| Type: Aggregation | | Tagged Values: |
| Name: Type: Aggregation | Absolute_Reporting_Data («Transactional») | Navigation Constraints: Tagged Values: |
| Name: Type: Aggregation | Context_Item («Transactional») | Navigation Constraints: Tagged Values: |

C.3.8 Context_Reporting_Data_Assoc

The Context _Reporting _Data _Assoc Transactional Artifact captures information about the type of relationship between a specific context and a specific Reporting Data. It is primarily used in data fusion activities. The domain values are: implies, is confirmed by, is a correction of, is defined to be, is negated by, and is superseded by.

oclConstructionSequence

Context Context_Reporting_Data_Assoc

let step1ReadPlan1 = Tuple{sourceAttr = self.ContextReportingDataAssociation.context-id, targetAttr = self.Context_Specification.context-id} let step1ReadSeq = Sequence{ step1ReadPlan1}

let step1 = Tuple{source = self.ContextReportingDataAssociation, target = self.Context_Specification, multiplicity = 1, rdSeq = step 1 ReadSeq}

 $let step 2 Read Plan 1 = Tuple \{source Attr = self. Context Reporting Data Association. reporting-data-id, target Attr = self. Absolute_Reporting_Data. reporting-data-absolute-timing-reporting-data-id\}$

let step2ReadSeq = Sequence{ step2ReadPlan1}

let step2 = Tuple{source = self.ContextReportingDataAssociation, target = self.Absolute_Reporting_Data, multiplicity = 1, rdSeq = step2ReadSeq}

let constructionSequence = Sequence{self.ContextReportingDataAssociation, step1, step2}

Enclosing Transactional: Context_Reporting_Data_Assoc

Enclosed artifacts are presented in the following table along with any contraints governing their inclusion in the aggregation or mashaling of data through the transaction:

| Connector | Subtented (Enclosed) Element | Constraints and Tagged Values |
|---|---|---|
| Name: Type: Aggregation | Context_Specification («Transactional») | Navigation Constraints: Tagged Values: |
| Name: Identifier Watch Point Type: Aggregation | ContextReporti ngDataAssociation (Wrapper») | Navigation Constraints: Tagged Values: isIdentifier = True; isWatchPoint = True |
| Name: Type: Aggregation | Absolute_Reporting_Data («Transactional») | Navigation Constraints: Tagged Values: |

C.3.9 Context_Specification

The Context _Specification Transactional Artifact captures information that specifies a specific context. It encloses two supporting Transactional Artifacts that may have multiple instances. The first is Context_Assessment, and the second is Context Element.

oclConstructionSequence

Context Context Specification

```
let step1 ReadPlan 1 = Tuple{sourceAttr = self.Context.context-id, targetAttr = self.Context_Element.context-id}
```

let step1ReadSeq = Sequence{ step1ReadPlan1}

let step1 = Tuple{source = self.Context, target = self.Context_Element, multiplicity = 1..*, rdSeq = step1ReadSeq}

let step2ReadPlan1 = Tuple{sourceAttr = self.Context.context-id, targetAttr = self.OperationalInformationGroup.operational-information-group-id}

let step2ReadSeq = Sequence{ step2ReadPlan1}

let step2 = Tuple{source = self.Context, target = self.OperationalInformationGroup, multiplicity = 1, rdSeq = step2ReadSeq}

 $let step 3 Read Plan \ 1 = Tuple \{source Attr = self. Context. security-classification-id, target Attr = self. Security Classification. security-classification-id \} \\$

let step3ReadSeq = Sequence{ step3ReadPlan1}

let step3 = Tuple{source = self.Context, target = self.SecurityClassification, multiplicity = 0.. 1, rdSeq = step3ReadSeq}

let step4ReadPlan 1 = Tuple{sourceAttr = self.Context.context-id, targetAttr = self.Context_Assessment.context-id}

let step4ReadSeq = Sequence{ step4ReadPlan1}

let step4 = Tuple{source = self.Context, target = self.Context_Assessment, multiplicity = 0..*, rdSeq = step4ReadSeq}

let constructionSequence = Sequence{self.Context, step1, step2, step3, step4}

Enclosing Transactional: Context Specification

Enclosed artifacts are presented in the following table along with any contraints governing their inclusion in the aggregation or mashaling of data through the transaction:

| Connector | Subtented (Enclosed) Element | Constraints and Tagged Values |
|--|--|---|
| Name: Type: Aggregation | Context_Assessment («Transactional») | Navigation Constraints: Tagged Values: |
| Name: Type: Aggregation | Secu rityClassification («Wrapper») | Navigation Constraints: Tagged Values: |
| Name: Type: Aggregation | OperationalInformationGroup («Wrapper») | Navigation Constraints: Context_Discriminator_OperationalInformationGroup: inv: self.Context.context-category-code='OIG' |
| | | Tagged Values: |
| Name: Type: Aggregation | Context_Element («Transactional») | Navigation Constraints: Tagged Values: |
| Name: Identifier Watch Point Type: Aggregation | Context («Wrapper») | Navigation Constraints: Tagged Values: isldentifier = True |

C.3.10 Operational_Information_Group_Organisation_Assoc

The Operational_Information_Group_Organisation_Assoc Transactional Artifact captures information about the nature of the relationship between a specific operational-information-group and an organization by specifying the role of the organization with respect to the operational-information-group.

oclConstructionSequence

Context Operational Information Group Organisation Assoc

 $let step1ReadPlan1 = Tuple \{ sourceAttr = self. OperationalInformationGroupOrganisation.organisation-id, targetAttr = self. Organisation.organisation-id \}$

let step1ReadSeq = Sequence{ step1ReadPlan1}

let step1 = Tuple{source = self.OperationalInformationGroupOrganisationAssociation, target = self.Organisation, multiplicity = 1, rdSeq = step1ReadSeq}

 $let step 2 Read Plan 1 = Tuple \{ source Attr = self. Operational Information Group Organisation Association. operational-information-group-id, target Attr = self. Operational Information Group. operational-information-group-id \}$

let step2ReadSeg = Sequence{ step2ReadPlan1}

 $let step 2 = Tuple \{ source = self. Operational Information Group Organisation Association, target = self. Operational Information Group, multiplicity = 1, rdSeq = step 2 ReadSeq \}$

let step3ReadPlan1 = Tuple{sourceAttr = self.OperationalInformationGroup.operational-information-group-id, targetAttr = self.Context.context-id}

let step3ReadSeq = Sequence{ step3ReadPlan1}

let step3 = Tuple{source = self.OperationalInformationGroup, target = self.Context, multiplicity = 1, rdSeq = step3ReadSeq} let constructionSequence = Sequence{self.OperationalInformationGroupOrganisationAssociation, step1, step2, step3}

Enclosing Transactional: Operational Information Group Organisation Assoc

| Connector | Subtented (Enclosed) Element | Constraints and Tagged Values |
|------------------------------------|---|---|
| Name: Type: Aggregation | Organisation («Wrapper») | Navigation Constraints: Tagged Values: |
| Name: Type: Aggregation | Context («Wrapper») | Navigation Constraints: Operational InformationGrou p_Enforced_Context: inv: self.Context.context-category-code='OIG' |
| | | Tagged Values: |
| Name: Type: Aggregation | OperationalInformationGroup («Wrapper») | Navigation Constraints: Tagged Values: |
| Name: Identifier Type: Aggregation | OperationalInformationGroup OrganisationAssociation («Wrapper») | Navigation Constraints: Tagged Values: isIdentifier = True |
| Name: Type: Aggregation | Organisation_Item («Transactional») | Navigation Constraints: Tagged Values: |
| Name: Type: Aggregation | Context_Item («Transactional») | Navigation Constraints: Operational InformationGrou p_Enforced_Context: self.Context.context-category-code='OIG' |

| | Tagged Values: |
|--|----------------|

C.3.11 Operational_I nformation_G roup_Organisation_Assoc_Status

The Operational _Information _Group _Organisation_Assoc _Status Transactional Artifact captures information about the perceived state of the specific operational-information-group-organisation-assoc-status as determined by the establishing organization. This transactional encloses the Operational Information Group Organisation Assoc Transactional Artifact.

oclConstructionSequence

Context Operational_Information_Group_Organisation_Assoc_Status

let step1ReadPlan 1 = Tuple{sourceAttr = self.OperationalInformationGroupOrganisationAssociationStatus.operational-information-group-id, targetAttr = self.Operational Information Group Organisation Assoc.operational-information-group-id}

let step1 ReadPlan2 = Tuple{sourceAttr = self.OperationalInformationGroupOrganisationAssociationStatus.organisation-id, targetAttr = self.Operational Information Group Organisation Assoc.organisation-id}

let step1ReadPlan3 = Tuple{sourceAttr = self.OperationalInformationGroupOrganisationAssociationStatus.operational-information-group-organisation-association-index, targetAttr = self.Operational_Information_Group_Organisation_Assoc.operational-information-group-organisation-association-index}

let step1ReadSeq = Sequence{ step1ReadPlan1, step1ReadPlan2, step1ReadPlan3}

let step1 = Tuple{source = self.OperationalInformationGroupOrganisationAssociationStatus, target = self.Operational_Information_Group_Organisation_Assoc, multiplicity = 1, rdSeq = step1 ReadSeq}

let step2ReadPlan 1 = Tuple{sourceAttr = self.OperationalInformationGroupOrganisationAssociationStatus.operational-information-group-organisation-association-status-establishing-organisation-id, targetAttr = self.Organisation.organisation-id}

let step2ReadSeg = Sequence{ step2ReadPlan1}

 $let \ step 2 = Tuple \{ source = self. Operational Information Group Organisation Association Status, \ target = self. Organisation, \ multiplicity = 1, \ rdSeq = step 2 ReadSeq \}$

 $In the construction Sequence = Sequence \{ self. Operational Information Group Organisation Association Status, step 1, step 2 \} \\$

Enclosing Transactional: Operational Information Group Organisation Assoc Status

| Connector | Subtented (Enclosed) Element | Constraints and Tagged Values |
|------------------|---|-------------------------------|
| Name: Identifier | OperationalInformationGroupOrganisation | Navigation Constraints: |
| WatchPoint | AssociationStatus (Wrapper») | |

| Type: Aggregation | | Tagged Values: isIdentifier = True; isWatchPoint = True |
|-------------------------|---|--|
| Name: Type: Aggregation | Organisation («Wrapper») | Navigation Constraints: |
| Type: Aggregation | | Tagged Values: |
| Name: Type: Aggregation | Operationa l_Information_G rou p_Organisation_ Assoc («Transactional») | Navigation Constraints: |
| Type: Aggregation | | Tagged Values: |
| Name: Type: Aggregation | Organisation_Item (Transactional ») | Navigation Constraints: |
| | | Tagged Values: |

C.3.12 Operational Information Group Plan Order Content

The Operational_Information_Group Plan_Order_Content Transactional Artifact captures information about the association of a specific Operational Information Group to a specific plan-order. This transactional encloses the Plan Item Transactional Artifact.

oclConstructionSequence

Context Operational_Information_Group_Plan_Order_Content

 $let step1ReadPlan1 = Tuple \{ sourceAttr = self. OperationalInformationGroupPlanOrderContent. operational-information-group-id, targetAttr = self. OperationalInformationGroup. operational-information-group-id \}$

let step1ReadSeq = Sequence{ step1ReadPlan1}

let step1 = Tuple{source = self.OperationalInformationGroupPlanOrderContent, target = self.OperationalInformationGroup, multiplicity = 1, rdSeq = step1 ReadSeq}

let step2ReadPlan1 = Tuple{sourceAttr = self.OperationalInformationGroup.operational-information-group-id, targetAttr = self.Context Specification.context-id}

let step2ReadSeq = Sequence{ step2ReadPlan1}

let step2 = Tuple{source = self.OperationalInformationGroup, target = self.Context_Specification, multiplicity = 1, rdSeq = step2ReadSeq} let constructionSequence = Sequence{self.OperationalInformationGroupPlanOrderContent, step1, step2}

Enclosing Transactional: Operational_Information_Group_Plan_Order_Content

| Connector | Subtented (Enclosed) Element | Constraints and Tagged Values |
|---|---|---|
| Name: Type: Aggregation | Operational Information Group («Wrapper») | Navigation Constraints: Tagged Values: |
| Name: Identifier WatchPoint Type: Aggregation | Operational Information GroupPlanOrderContent («Wrapper») | Navigation Constraints: Tagged Values: isldentifier = Trueis Watch Point = True |
| Name: Type: Aggregation | Context_Specification («Transactional») | Navigation Constraints: Operational InformationGroup_Enforced_Context_Specification: inv: self.Context.context-category-code='OIG' Tagged Values: |

| Name: | Plan Order Item | |
|-------------------|-------------------|-------------------------|
| Type: Aggregation | («Transactional») | Navigation Constraints: |
| Type: Aggregation | | Tagged Values: |

C.3.13 Reference_Assoc

The Reference _Assoc Transactional Artifact captures information about the nature of the association between specific pairs of Reference, such as is superseded by.

oclConstructionSequence

Context Reference Assoc

let step1 ReadPlan 1 = Tuple{sourceAttr = self.ReferenceAssociation.reference-association-subject-reference-id, targetAttr = self.Reference.reference-id}

let step1ReadSeq = Sequence{ step1ReadPlan1}

let step1 = Tuple{source = self.ReferenceAssociation, target = self.Reference, multiplicity = 2, rdSeq = step1ReadSeq}

let step2ReadPlan 1 = Tuple{sourceAttr = self.ReferenceAssociation.reference-association-object-reference-id, targetAttr = self.Reference.reference-id}

let step2ReadSeq = Sequence{ step2ReadPlan1}

let step2 = Tuple{source = self.ReferenceAssociation, target = self.Reference, multiplicity = 2, rdSeq = step2ReadSeq}

let constructionSequence = Sequence{self. ReferenceAssociation, step 1, step2}

Enclosing Transactional: Reference Assoc

| Connector | Subtented (Enclosed) Element | Constraints and Tagged Values |
|--|-------------------------------------|---|
| Name: Type: Aggregation | Reference («Wrapper») | Navigation Constraints: Tagged Values: |
| Name: Identifier Watch Point Type: Aggregation | ReferenceAssociation («Wrapper») | Navigation Constraints: Tagged Values: isIdentifier = True; isWatchPoint = True |

C.4 ControlFeature

C.4.1 ApproachDirection_Item

The ApproachDirection _Item Transactional Artifact captures information about the approach direction a non-tangible feature of interest that is administratively specified, may be represented by a geometric figure, and is associated with the conduct of operations.

oclConstructionSequence

Context ApproachDirection Item

```
let step1ReadPlan1 = Tuple{sourceAttr = self.ApproachDirection.approach-direction-id, targetAttr = self.ControlFeature.control-feature-id}

let step1ReadSeq = Sequence{ step1ReadPlan1}

let step1 = Tuple{source = self.ApproachDirection, target = self.ControlFeature, multiplicity = 1, rdSeq = step1ReadSeq}

let step2ReadPlan1 = Tuple{sourceAttr = self.ControlFeature.control-feature-id, targetAttr = self.Feature.feature-id}

let step2ReadSeq = Sequence{ step2ReadPlan1}

let step2 = Tuple{source = self.ControlFeature, target = self.Feature, multiplicity = 1, rdSeq = step2ReadSeq}

let step3ReadPlan1 = Tuple{sourceAttr = self.Feature.feature-id, targetAttr = self.ObjectItem.object-item-id}

let step3ReadSeq = Sequence{ step3ReadPlan1}

let step3 = Tuple{source = self.Feature, target = self.ObjectItem, multiplicity = 1, rdSeq = step3ReadSeq}

let constructionSequence = Sequence{self.ApproachDirection, step1, step2, step3}
```

Enclosing Transactional: Approach Direction Item

| Connector | Subtented (Enclosed) Element | Constraints and Tagged Values |
|------------------------------------|----------------------------------|--|
| Name: Identifier Type: Aggregation | ApproachDirection («Wrapper») | Navigation Constraints: Tagged Values: isIdentifier = True |
| Name: Type: Aggregation | ControlFeature («Wrapper») | Navigation Constraints: Approach Direction_Enforced_Control Feature: inv: self.ControlFeature.control-Feature-category-code='APPRDR' Tagged Values: |

| Name: Type: Aggregation | Feature («Wrapper») | Navigation Constraints: ControlFeature_Enforced_Feature: inv: self.Feature.feature-category-code='CF' Tagged Values: |
|----------------------------|---------------------------|---|
| Name: Type: Aggregation | ObjectItem («Wrapper») | Navigation Constraints: Feature_Enforced_ObjectItem: inv: self.ObjectItem.object-item-category-code='FE' Tagged Values: |

C.4.2 ControlFeature_Item

The ControlFeature _Item Transactional Artifact captures information about an individually identified instance of a non-tangible feature of military interest that is administratively specified, may be represented by a geometric figure, and is associated with the conduct of military operations.

oclConstructionSequence Context Control Feature_Item

```
let step1 ReadPlan 1 = Tuple{sourceAttr = self.ControlFeature.control-feature-id, targetAttr = self.Feature.feature-id}
let step1ReadSeg = Seguence{ step1ReadPlan1}
let step1 = Tuple{source = self.ControlFeature, target = self.Feature, multiplicity = 1, rdSeq = step1 ReadSeq}
let step2ReadPlan 1 = Tuple{sourceAttr = self.Feature.feature-id, targetAttr = self.ObjectItem.object-item-id}
let step2ReadSeq = Sequence{ step2ReadPlan1}
let step2 = Tuple{source = self.Feature, target = self.ObjectItem, multiplicity = 1, rdSeq = step2ReadSeq}
let step3ReadPlan1 = Tuple{sourceAttr = self.ObjectItem.object-item-id, targetAttr = self.ObjectItemAlias.object-item-id}
let step3ReadSeq = Sequence{ step3ReadPlan1}
let step3 = Tuple{source = self.ObjectItem, target = self.ObjectItemAlias, multiplicity = 0. .1, rdSeq = step3ReadSeq}
let step4ReadPlan 1 = Tuple{sourceAttr = self.ControlFeature.control-feature-id, targetAttr = self.ApproachDirection.approach-
direction-id}
let step4ReadSeq = Sequence{ step4ReadPlan1}
let step4 = Tuple{source = self.ControlFeature, target = self.ApproachDirection, multiplicity = 1, rdSeq = step4ReadSeq}
let step5ReadPlan 1 = Tuple{sourceAttr = self.ControlFeature.control-feature-id, targetAttr = self.AirspaceControlMeans.airspace-
control-means-id}
let step5ReadSeq = Sequence{ step5ReadPlan1}
let step5 = Tuple{source = self.ControlFeature, target = self.AirspaceControlMeans, multiplicity = 1, rdSeq = step5ReadSeq}
let step6ReadPlan 1 = Tuple{sourceAttr = self.ControlFeature.control-feature-id, targetAttr = self.RouteSegment.route-segment-id}
let step6ReadSeq = Sequence{ step6ReadPlan1}
let step6 = Tuple{source = self.ControlFeature, target = self.RouteSegment, multiplicity = 1, rdSeq = step6ReadSeq}
let step7ReadPlan1 = Tuple{sourceAttr = self.RouteSegment.route-segment-id, targetAttr = self.AirRouteSegment.air-route-segment-
let step7ReadSeg = Seguence{ step7ReadPlan1}
```

let step7 = Tuple{source = self.RouteSegment, target = self.AirRouteSegment, multiplicity = 1, rdSeq = step7ReadSeq}

let step8ReadPlan 1 = Tuple{sourceAttr = self.ControlFeature.control-feature-id, targetAttr = self.Route.route-id}
let step8ReadSeq = Sequence{ step8ReadPlan1}
let step8 = Tuple{source = self.ControlFeature, target = self.Route, multiplicity = 1, rdSeq = step8ReadSeq}
let constructionSequence = Sequence{self.ControlFeature, step1, step2, step3, step4, step5, step6, step7, step8}

Enclosing Transactional: ControlFeature_Item

| Connector | Subtented (Enclosed) Element | Constraints and Tagged Values |
|----------------------------|-------------------------------------|--|
| Name: Type: Aggregation | Route («Wrapper») | Navigation Constraints: Control Feature_Discriminator_Route: inv: self.Control Feature.control-feature-category-code=' ROUTE' |
| Name: Type: Aggregation | AirspaceControlMeans («Wrapper») | Tagged Values: Navigation Constraints: ControlFeature_Discriminator_AirspaceControlMeans: inv: self.Control Feature.control-Feature-category-code='ACM' Tagged Values: |
| Name: Type: Aggregation | ObjectItemAlias («Wrapper») | Navigation Constraints: Tagged Values: |
| Name: Type: Aggregation | Feature («Wrapper») | Navigation Constraints: Control Feature_Enforced_Feature: inv: self. Feature.feature-category-code='CF' |
| Name: Type: Aggregation | AirRouteSegment («Wrapper») | Tagged Values: Navigation Constraints: RouteSegment_Discriminator_Ai rRouteSegment: inv: self. RouteSegment. route-segment-category-code='AIRRTE' Tagged Values: |
| Name: Type: Aggregation | ApproachDirection («Wrapper») | Navigation Constraints: ControlFeature_Discriminator_ApproachDirection: inv: self.Control Feature.control-Feature-category-code='APPRDR' Tagged Values: |
| Name: | ObjectItem («Wrapper») | Navigation Constraints: Feature_Enforced_ObjectItem: |

| Type: Aggregation | | inv: self.ObjectItem.object-item-category-code=' FE' |
|-------------------|----------------|---|
| | | Tagged Values: |
| Name: Identifier | ControlFeature | Navigation Constraints: |
| Type: Aggregation | («Wrapper») | Tagged Values: |
| | | isIdentifier = True |
| Name: | RouteSegment | Navigation Constraints: |
| Type: Aggregation | («Wrapper») | ControlFeature_Discri minator_RouteSegment: |
| | | inv: self.Control Feature.control-Feature-category-code=' RTESEG' |
| | | Tagged Values: |

C.4.3 ControlFeature_Item_Type

The ControlFeature _Item _Type Transactional Artifact captures information about the perceived classification of a specific control-feature-item as a specific control-feature-type. This transactional encloses the Absolute_Reporting_Data Transactional Artifact in which information about the type classification is captured.

oclConstructionSequence

```
Context Control Feature Item Type
let step1 ReadPlan 1 = Tuple{sourceAttr = self.ObjectItemType.reporting-data-id, targetAttr =
self.Absolute_Reporting_Data.reporting-data-absolute-timing-reporting-data-id}
let step1ReadSeq = Sequence{ step1ReadPlan1}
let step1 = Tuple{source = self.ObjectItemType, target = self.Absolute Reporting Data, multiplicity = 1, rdSeq = step 1 ReadSeq}
let step2ReadPlan 1 = Tuple{sourceAttr = self.ObjectItemType.object-type-id, targetAttr = self.ObjectType.object-type-id}
let step2ReadSeg = Seguence{ step2ReadPlan1}
let step2 = Tuple{source = self.ObjectItemType, target = self.ObjectType, multiplicity = 1, rdSeq = step2ReadSeq}
let step3ReadPlan 1 = Tuple{sourceAttr = self.ObjectType.object-type-id, targetAttr = self.FeatureType.feature-type-id}
let step3ReadSeq = Sequence{ step3ReadPlan1}
let step3 = Tuple{source = self.ObjectType, target = self.FeatureType, multiplicity = 1, rdSeq = step3ReadSeq}
let step4ReadPlan1 = Tuple{sourceAttr = self.FeatureType.feature-type-id, targetAttr = self.ControlFeature Type.control-feature-type-id}
let step4ReadSeg = Seguence{ step4ReadPlan1}
let step4 = Tuple{source = self.FeatureType, target = self.ControlFeature_Type, multiplicity = 1, rdSeq = step4ReadSeq}
let step5ReadPlan1 = Tuple{sourceAttr = self.ObjectItemType.object-item-id, targetAttr = self.ObjectItem.object-item-id}
let step5ReadSeq = Sequence{ step5ReadPlan1}
let step5 = Tuple{source = self.ObjectItemType, target = self.ObjectItem, multiplicity = 1, rdSeq = step5ReadSeq}
let step6ReadPlan 1 = Tuple{sourceAttr = self.ObjectItem.object-item-id, targetAttr = self.Feature.feature-id}
let step6ReadSeq = Sequence{ step6ReadPlan1}
let step6 = Tuple{source = self.ObjectItem, target = self.Feature, multiplicity = 1, rdSeq = step6ReadSeq}
let step7ReadPlan 1 = Tuple{sourceAttr = self.Feature.feature-id, targetAttr = self.ControlFeature_Item.control-feature-id}
let step7ReadSeq = Sequence{ step7ReadPlan1}
let step7 = Tuple{source = self.Feature, target = self.ControlFeature_Item, multiplicity = 1, rdSeq = step7ReadSeq}
let step8ReadPlan 1 = Tuple{sourceAttr = self.Feature.feature-id, targetAttr = self.ControlFeature | Item.control-feature-id}
let step8 = Tuple{source = self.Feature, target = self.ControlFeature | Item, multiplicity = 1, rdSeq = step8ReadSeq}
```

Enclosing Transactional: ControlFeature Item Type

Enclosed artifacts are presented in the following table along with any contraints governing their inclusion in the aggregation or mashaling of data through the transaction:

let constructionSequence = Sequence{self.ObjectItemType, step1, step2, step3, step4, step5, step6, step7, step8}

| Connector | Subtented (Enclosed) Element | Constraints and Tagged Values |
|--|---|---|
| Name: Type: Aggregation | Control Feature_Type («Transactional») | Navigation Constraints: Tagged Values: |
| Name: Type: Aggregation | Control FeatureType («Wrapper») | Navigation Constraints: Tagged Values: |
| Name: Type: Aggregation | Control Feature («Wrapper») | Navigation Constraints: Tagged Values: |
| Name: Type: Aggregation | Feature («Wrapper») | Navigation Constraints: Control Feature_Item_Enforced_Feature: inv:self.Feature.Feature-category-code='CF' |
| Name: Type: Aggregation | FeatureType («Wrapper») | Tagged Values: Navigation Constraints: ControlFeature_Type_Enforced_FeatureType: inv: self.FeatureType.Feature-type-category-code='CF' |
| Name: Type: Aggregation | ObjectItem («Wrapper») | Tagged Values: Navigation Constraints: Feature_Enforced_ObjectItem: inv: self.ObjectItem.object-item-category-code=' FE' |
| Name: Type: Aggregation | ObjectType («Wrapper») | Tagged Values: Navigation Constraints: FeatureType_Enforced_ObjectType: inv: self.ObjectType.object-type-category-code='FE' |
| Name: Identifier Watch Point Type: Aggregation | ObjectItemType («Wrapper») | Tagged Values: Navigation Constraints: Tagged Values: isIdentifier = True; isWatchPoint = True |
| Name: Type: Aggregation | Control Feature_Item («Transactional») | Navigation Constraints: Tagged Values: |
| Name: Type: Aggregation | Absolute_Reporting_Data («Transactional») | Navigation Constraints: Tagged Values: |

C.4.4 ControlFeature_Position

The ControlFeature _Position Transactional Artifact captures information about the association of a control-feature to a location so that the geographic position of the control-feature can be specified. This transactional encloses the Location _Composite Transactional Artifact to support the specification of the location in geometrical terms. This transactional also encloses the Absolute_Reporting_Data Transactional Artifact in which information about the location association is captured.

oclConstructionSequence

Context Control Feature Position

let step1ReadPlan1 = Tuple{sourceAttr = self.ObjectItemLocation.location-id, targetAttr = self.Location Composite.location-id}

let step1ReadSeq = Sequence{ step1ReadPlan1}

let step1 = Tuple{source = self.ObjectItemLocation, target = self.Location_Composite, multiplicity = 1, rdSeq = step 1 ReadSeq}

let step2ReadPlan1 = Tuple{sourceAttr = self.ObjectItemLocation.reporting-data-id, targetAttr = self.Absolute_Reporting_Data.reporting-data-absolute-timing-reporting-data-id}

let step2ReadSeq = Sequence{ step2ReadPlan1}

let step2 = Tuple{source = self.ObjectItemLocation, target = self.Absolute_Reporting_Data, multiplicity = 1, rdSeq = step2ReadSeq}

let step3ReadPlan1 = Tuple{sourceAttr = self.ObjectItemLocation.object-item-id, targetAttr = self.ObjectItem.object-item-id}

let step3ReadSeq = Sequence{ step3ReadPlan1}

let step3 = Tuple{source = self.ObjectItemLocation, target = self.ObjectItem, multiplicity = 1, rdSeq = step3ReadSeq}

let step4ReadPlan 1 = Tuple{sourceAttr = self.ObjectItem.object-item-id, targetAttr = self.Feature.feature-id}

let step4ReadSeq = Sequence{ step4ReadPlan1}

let step4 = Tuple{source = self.ObjectItem, target = self.Feature, multiplicity = 1, rdSeq = step4ReadSeq}

let step5ReadPlan 1 = Tuple{sourceAttr = self.Feature.feature-id, targetAttr = self.ControlFeature_Item.control-feature-id}

let step5ReadSeq = Sequence{ step5ReadPlan1}

let constructionSequence = Sequence{self.ObjectItemLocation, step1, step2, step3, step4, step5}

Enclosing Transactional: ControlFeature Position

| Connector | Subtented (Enclosed) Element | Constraints and Tagged Values |
|-------------------------|-----------------------------------|--|
| Name: Type: Aggregation | Surface_Item («Transactional») | Navigation Constraints: Tagged Values: |

| Name: Type: Aggregation | ObjectItem («Wrapper») | Navigation Constraints: Feature_Enforced_ObjectItem: inv: self.ObjectItem.object-item-category-code='FE' |
|--|---|---|
| | | Tagged Values: |
| Name: Identifier Watch point Type: Aggregation | ObjectItem Location («Wrapper») | Navigation Constraints: Tagged Values: is Watch Point = TrueisIdentifier = True |
| Name: Type: Aggregation | ControlFeature_Item («Transactional») | Navigation Constraints: Tagged Values: |
| Name: Type: Aggregation | Location_Composite («Transactional») | Navigation Constraints: Tagged Values: |
| Name: Type: Aggregation | Line_Item («Transactional») | Navigation Constraints: Tagged Values: |
| Name: Type: Aggregation | Location («Wrapper») | Navigation Constraints: Tagged Values: |
| Name: Type: Aggregation | Point_Item («Transactional») | Navigation Constraints: Tagged Values: |
| Name: Type: Aggregation | Feature («Wrapper») | Navigation Constraints: Tagged Values: |
| Name: Type: Aggregation | ControlFeature_Item («Transactional») | Navigation Constraints: Tagged Values: |
| Name: Type: Aggregation | Absolute_Reporting_Data («Transactional») | Navigation Constraints: Tagged Values: |
| Name: Type: Aggregation | Feature («Wrapper») | Navigation Constraints: ControlFeature_Item_Enforced_Feature: inv: self. Feature.feature-category-code='CF' Tagged Values: |

C.4.5 ControlFeature_Status

The ControlFeature _Status Transactional Artifact captures information about the condition or status of a specific Control Feature. The status information captured pertains to the site encompassed by the Control Feature, in terms of whether or not the site: has been investigated, and with what results; presents any CBRN threat, and if so at what level; is guarded. This transactional also encloses the Absolute Reporting Data Transactional Artifact in which information about the

location association is captured.

oclConstructionSequence

Context Control Feature_Status

let step1 ReadPlan 1 = Tuple{sourceAttr = self.ControlFeatureStatus.control-feature-status-id, targetAttr = self.ObjectItemStatus.object-item-id}

let step1 ReadPlan2 = Tuple{sourceAttr = self.ControlFeatureStatus.object-item-status-index, targetAttr = self.ObjectItemStatus.object-item-status-index}

let step1ReadSeq = Sequence{ step1ReadPlan1, step1ReadPlan2}

let step1 = Tuple{source = self.ControlFeatureStatus, target = self.ObjectItemStatus, multiplicity = 1, rdSeq = step 1 ReadSeq}

let step2ReadPlan 1 = Tuple{sourceAttr = self.ObjectItemStatus.reporting-data-id, targetAttr =

self. Absolute Reporting Data.reporting-data-absolute-timing-reporting-data-id}

let step2ReadSeq = Sequence{ step2ReadPlan1}

let step2 = Tuple{source = self.ObjectItemStatus, target = self.Absolute_Reporting_Data, multiplicity = 1, rdSeq = step2ReadSeq}

let step3ReadPlan1 = Tuple{sourceAttr = self.ObjectItemStatus.object-item-id, targetAttr = self.ObjectItem.object-item-id}

let step3ReadSeq = Sequence{ step3ReadPlan1}

let step3 = Tuple{source = self.ObjectItemStatus, target = self.ObjectItem, multiplicity = 1, rdSeq = step3ReadSeq}

let step4ReadPlan 1 = Tuple{sourceAttr = self.ObjectItem.object-item-id, targetAttr = self.Feature.feature-id}

let step4ReadSeq = Sequence{ step4ReadPlan1}

let step4 = Tuple{source = self.ObjectItem, target = self.Feature, multiplicity = 1, rdSeq = step4ReadSeq}

let step5ReadPlan 1 = Tuple{sourceAttr = self.Feature.feature-id, targetAttr = self.ControlFeature.control-feature-id}

let step5ReadSeq = Sequence{ step5ReadPlan1}

let step5 = Tuple{source = self.Feature, target = self.ControlFeature, multiplicity = 1, rdSeq = step5ReadSeq}

let constructionSequence = Sequence{self.Control FeatureStatus, step 1, step2, step3, step4, step5}

Enclosing Transactional: ControlFeature Status

| Connector | Subtented (Enclosed) | Constraints and Tagged Values |
|-----------|----------------------|-------------------------------|
| | Element | |

| Name: Type: Aggregation | ObjectItem («Wrapper») | Navigation Constraints: Control Feature_Item_Enforced_ObjectItem: inv: self.ObjectItem.object-item-category-code=' FE' Tagged Values: |
|-------------------------------------|---|--|
| Name: Watch Point Type: Aggregation | ObjectItemStatus («Wrapper») | Navigation Constraints: Tagged Values: isWatchPoint = True |
| Name: Type: Aggregation | Feature («Wrapper») | Navigation Constraints: Control Feature_Enforced_Feature: inv: self. Feature.Feature-category-code='CF' Tagged Values: |
| Name: Identifier Type: Aggregation | ControlFeatureStatus («Wrapper») | Navigation Constraints: ObjectItemStatus_Discriminator_Control FeatureStatus: inv: self.ObjectItemStatus.object-item-status-category-code='CF' Tagged Values: |
| Name: Type: Aggregation | ControlFeature («Wrapper») | isIdentifier = True Navigation Constraints: Tagged Values: |
| Name: Type: Aggregation | Absolute_Reporting_Data («Transactional») | Navigation Constraints: Tagged Values: |
| Name: Type: Aggregation | Control Feature_Item («Transactional») | Navigation Constraints: Tagged Values: |

C.4.6 ControlFeature_Type

The ControlFeature _Type Transactional Artifact captures information about a non-tangible Feature Type of military interest that may be represented by a geometric figure, and is associated with the conduct of military operations. The Control Feature type includes the subtype Route Type.

oclConstructionSequence

Context ControlFeature_Type

let step1ReadSeq = Sequence{ step1ReadPlan1}

let step1 = Tuple{source = self.ControlFeatureType, target = self.FeatureType, multiplicity = 1, rdSeq = step1 ReadSeq}

let step2ReadPlan 1 = Tuple{sourceAttr = self.FeatureType.feature-type-id, targetAttr = self.ObjectType.object-type-id}

let step2ReadSeq = Sequence{ step2ReadPlan1}

let step2 = Tuple{source = self.FeatureType, target = self.ObjectType, multiplicity = 1, rdSeq = step2ReadSeq}

 $let\ step 3 ReadPlan\ 1 = Tuple \{source Attr = self. Control Feature Type.control - feature - type-id, target Attr = self. Route Type.route - type-id\}$

let step3ReadSeq = Sequence{ step3ReadPlan1}

let step3 = Tuple{source = self.ControlFeatureType, target = self.RouteType, multiplicity = 1, rdSeq = step3ReadSeq}

let constructionSequence = Sequence{self.Control FeatureType, step 1, step2, step3}

Enclosing Transactional: ControlFeature_Type

| Connector | Subtented (Enclosed) Element | Constraints and Tagged Values |
|------------------------------------|-----------------------------------|--|
| Name: Identifier Type: Aggregation | ControlFeatureType («Wrapper») | Navigation Constraints: Tagged Values: isIdentifier = True |
| Name: Type: Aggregation | ObjectType («Wrapper») | Navigation Constraints: FeatureType_Enforced_ObjectType: inv: self.ObjectType.object-type-category-code='FE' Tagged Values: |
| Name: Type: Aggregation | FeatureType («Wrapper») | Navigation Constraints: Control FeatureType_Enforced_FeatureType: inv: self. FeatureType.Feature-type-category-code='CF' Tagged Values: |
| Name: Type: Aggregation | RouteType («Wrapper») | Navigation Constraints: ControlFeatureType_Discriminator_RouteType: inv: self.Control FeatureType.control-Feature-type-categorycode='RTETYP' |

| | Tagged Values: |
|--|----------------|
| | |

C.5 Facility

C.5.1 Facility Item

The Facility _Item Transactional Artifact captures information about an individually identified instance of a Facility, to which military or civilian significance is attached. A facility is built, installed or established to serve some particular propose, and is identified by the service it provides rather than by its content. There are many subtypes of facility including Airfield, Anchorage, Bridge, etc.

```
let step1ReadPlan1 = Tuple{sourceAttr = self.Facility.facility-id, targetAttr = self.Harbour.harbour-id}
let step1ReadSeq = Sequence{ step1ReadPlan1}
let step1 = Tuple{source = self.Facility, target = self.Harbour, multiplicity = 1, rdSeg = step1ReadSeg}
let step2ReadPlan 1 = Tuple{sourceAttr = self.Facility.facility-id, targetAttr = self.ObjectItem.object-item-id}
let step2ReadSeg = Sequence{ step2ReadPlan1}
let step2 = Tuple{source = self.Facility, target = self.ObjectItem, multiplicity = 1, rdSeq = step2ReadSeq}
let step3ReadPlan1 = Tuple{sourceAttr = self.ObjectItem.object-item-id, targetAttr = self.ObjectItemAlias.object-item-id}
let step3ReadSeg = Sequence{ step3ReadPlan1}
let step3 = Tuple{source = self.ObjectItem, target = self.ObjectItemAlias, multiplicity = 0. .1, rdSeq = step3ReadSeq}
let step4ReadPlan1 = Tuple{sourceAttr = self.Facility.facility-id, targetAttr = self.DryDock.dry-dock-id}
let step4ReadSeg = Sequence{ step4ReadPlan1}
let step4 = Tuple{source = self.Facility, target = self.DryDock, multiplicity = 1, rdSeq = step4ReadSeq}
let step5ReadPlan 1 = Tuple{sourceAttr = self.Facility.facility-id, targetAttr = self.Slipway.slipway-id}
let step5ReadSeq = Sequence{ step5ReadPlan1}
let step5 = Tuple{source = self.Facility, target = self.Slipway, multiplicity = 1, rdSeq = step5ReadSeq}
let step6ReadPlan1 = Tuple{sourceAttr = self.Facility.facility-id, targetAttr = self.Bridge.bridge-id}
let step6ReadSeg = Sequence{ step6ReadPlan1}
let step6 = Tuple{source = self.Facility, target = self.Bridge, multiplicity = 1, rdSeq = step6ReadSeq}
let step7ReadPlan1 = Tuple{sourceAttr = self.Facility.facility-id, targetAttr = self.Berth.berth.id}
let step7ReadSeg = Sequence{ step7ReadPlan1}
let step7 = Tuple{source = self.Facility, target = self.Berth, multiplicity = 1, rdSeq = step7ReadSeq}
let step8ReadPlan1 = Tuple{sourceAttr = self.Facility.facility-id, targetAttr = self.Basin.basin.id}
let step8ReadSeq = Sequence{ step8ReadPlan1}
let step8 = Tuple{source = self.Facility, target = self.Basin, multiplicity = 1, rdSeg = step8ReadSeg}
let step9ReadPlan1 = Tuple{sourceAttr = self.Facility.facility-id, targetAttr = self.Apron.apron-id}
let step9ReadSeg = Sequence{ step9ReadPlan1}
let step9 = Tuple{source = self.Facility, target = self.Apron, multiplicity = 1, rdSeq = step9ReadSeq}
let step10ReadPlan1 = Tuple{sourceAttr = self.Facility.facility-id, targetAttr = self.Anchorage.anchorage-id}
let step10ReadSeq = Sequence{ step10ReadPlan1}
let step10 = Tuple{source = self.Facility, target = self.Anchorage, multiplicity = 1, rdSeg = step10ReadSeg}
let step11ReadPlan1 = Tuple{sourceAttr = self.Facility.facility.id, targetAttr = self.Airfield.airfield-id}
let step11ReadSeq = Sequence{ step1 1ReadPlan1}
let step11 = Tuple{source = self.Facility, target = self.Airfield, multiplicity = 1, rdSeq = step1 1ReadSeq}
```

```
let step12ReadPlan1 = Tuple{sourceAttr = self.Facility.facility-id, targetAttr = self.Road.road-id}
let step12ReadSeq = Sequence{ step12ReadPlan1}
let step12 = Tuple{source = self.Facility, target = self.Road, multiplicity = 1, rdSeq = step12ReadSeq}
let step13ReadPlan1 = Tuple{sourceAttr = self.Facility.facility-id, targetAttr = self.Railway.railway-id}
let step13ReadSeq = Sequence{ step13ReadPlan1}
let step13 = Tuple{source = self.Facility, target = self.Railway, multiplicity = 1, rdSeq = step13ReadSeq}
let step14ReadPlan1 = Tuple{sourceAttr = self.Facility.facility-id, targetAttr = self.Quay.quay-id}
let step14ReadSeq = Sequence{ step14ReadPlan1}
let step14 = Tuple{source = self.Facility, target = self.Quay, multiplicity = 1, rdSeq = step14ReadSeq}
let step15ReadPlan1 = Tuple{sourceAttr = self.Facility.facility-id, targetAttr = self.Jetty.jetty-id}
let step15ReadSeq = Sequence{ step15ReadPlan1}
let step15 = Tuple{source = self.Facility, target = self.Jetty, multiplicity = 1, rdSeq = step15ReadSeq}
let constructionSequence = Sequence{self.Facility, step1, step2, step3, step4, step5, step6, step7, step8, step9, step10, step11, step12, step13, step14, step15}
```

Enclosing Transactional: Facility Item

| Connector | Subtented (Enclosed) Element | Constraints and Tagged Values |
|----------------------------|------------------------------|--|
| Name: Type: Aggregation | Apron («Wrapper») | Navigation Constraints: Facility_Discriminator_Apron: inv: self. Facility.Facility-category-code='APRON' |
| | | Tagged Values: |
| Name: Type: Aggregation | Basin («Wrapper») | Navigation Constraints: Facility_Discriminator_Basi n: inv: self.Facility.Facility-category-code='BASI N' |
| | | Tagged Values: |
| Name: Type: Aggregation | DryDock («Wrapper») | Navigation Constraints: Facility_Discriminator_DryDock: inv: self.Facility.Facility-category-code='DRYDCK' |
| | | Tagged Values: |
| Name: Type: Aggregation | Anchorage («Wrapper») | Navigation Constraints: Facility_Discriminator_Anchorage: |
| 71- 31- 100- 101-1011 | | inv: self. Facility.Facility-category-code='ANCHOR' |

| | | Tagged Values: |
|--------------------------|-----------------------------|--|
| Name | Clienter () Marie | Navigation Constraints: |
| Name: | Slipway («Wrapper») | Facility_Discriminator_Slipway: |
| Type: Aggregation | | inv: self. Facility.Facility-category-code='SLPWAY' |
| | | Tagged Values: |
| Name: | ObjectItem («Wrapper») | Navigation Constraints: |
| Type: Aggregation | | Facility_Enforced_ObjectItem: |
| 35 5 | | inv: self.ObjectItem .object-item-category-code='FA' |
| | | Tagged Values: |
| Name: | Jetty («Wrapper») | Navigation Constraints: |
| Type: Aggregation | | Facility_Discriminator_Jetty: |
| -2 2 | | inv: self. Facility.facility-category-code='JETTY' |
| | | Tagged Values: |
| Name: | Quay («Wrappor») | Navigation Constraints: |
| | Quay («Wrapper») | Facility_Discriminator_Quay: |
| Type: Aggregation | | inv: self. Facility.facility-category-code='QUAY' |
| | | Tagged Values: |
| Name: | Bridge («Wrapper») | Navigation Constraints: |
| Type: Aggregation | | Facility_Discriminator_Bridge: |
| | | inv: self. Facility.facility-category-code=' BRIDGE' |
| | | Tagged Values: |
| Name: | Harbour («Wrapper») | Navigation Constraints: |
| | Transour («Wrapper») | Facility_Discriminator_Ha rbou r: |
| Type: Aggregation | | inv: self. Facility.facility-category-code=' HARBOR' |
| | | Tagged Values: |
| Name: | Railway («Wrapper») | Navigation Constraints: |
| Type: Aggregation | | Facility_Discriminator_Railway: |
| | | inv: self. Facility.facility-category-code='RALWAY' |
| | | Tagged Values: |
| Name: | ObjectItemAlias («Wrapper») | Novigation Constraints |
| Type: Aggregation | | Navigation Constraints: |
| | | Tagged Values: Navigation Constraints: |
| Name: | Berth («Wrapper») | Facility_Discriminator_Berth: |
| Type: Aggregation | | <i>'-</i> - |

| | | inv: self. Facility.facility-category-code=' BERTH' | |
|-------------------|----------------------|---|--|
| | | Tagged Values: | |
| Name: | Road («Wrapper») | Navigation Constraints: | |
| Type: Aggregation | | Facility_Discriminator_Road: | |
| | | inv: self. Facility.facility-category-code=' ROAD' | |
| | | Tagged Values: | |
| Name: | Airfield («Wrapper») | Navigation Constraints: | |
| Type: Aggregation | | Facility_Discriminator_Airfield: | |
| | | inv: self. Facility.Facility-category-code='AIRFLD' | |
| | | Tagged Values: | |
| Name: Identifier | Facility («Wrapper») | Navigation Constraints: | |
| Type: Aggregation | | | |
| | | Tagged Values: | |
| | | isIdentifier = True | |

C.5.2 Facility_Item_Type

The Facility_Item_Type Transactional Artifact captures information about the perceived classification of a specific facility-item as a specific facility-type. This transactional encloses the Absolute_Reporting_Data Transactional Artifact in which information about the type classification is captured.

oclConstructionSequence

Context Facility_Item_Type

```
let step1 ReadPlan 1 = Tuple{sourceAttr = self.ObjectItemType.reporting-data-id, targetAttr =
self.Absolute_Reporting_Data.reporting-data-absolute-timing-reporting-data-id}
let step1ReadSeg = Sequence{ step1ReadPlan1}
let step1 = Tuple{source = self.ObjectItemType, target = self.Absolute Reporting Data, multiplicity = 1, rdSeq = step 1 ReadSeq}
let step2ReadPlan 1 = Tuple{sourceAttr = self.ObjectItemType.object-type-id, targetAttr = self.ObjectType.object-type-id}
let step2ReadSeq = Sequence{ step2ReadPlan1}
let step2 = Tuple{source = self.ObjectItemType, target = self.ObjectType, multiplicity = 1, rdSeq = step2ReadSeq}
let step3ReadPlan1 = Tuple{sourceAttr = self.ObjectType.object-type-id, targetAttr = self.Facility_Type.facility-type-id}
let step3ReadSeg = Seguence{ step3ReadPlan1}
let step3 = Tuple{source = self.ObjectType, target = self.Facility Type, multiplicity = 1, rdSeq = step3ReadSeq}
let step4ReadPlan1 = Tuple{sourceAttr = self.ObjectItemType.object-item-id, targetAttr = self.ObjectItem.object-item-id}
let step4ReadSeq = Sequence{ step4ReadPlan1}
let step4 = Tuple{source = self.ObjectItemType, target = self.ObjectItem, multiplicity = 1, rdSeq = step4ReadSeq}
let step5ReadSeq = Sequence{ step5ReadPlan1}
let step5 = Tuple{source = self.ObjectItem, target = self.Facility | Item, multiplicity = 1, rdSeq = step5ReadSeq}
let constructionSequence = Sequence{self.ObjectItemType, step1, step2, step3, step4, step5}
```

Enclosing Transactional: Facility_Item_Type

| Connector | Subtented (Enclosed) Element | Constraints and Tagged Values |
|--|-------------------------------|--|
| Name: Identifier Watch Point Type: Aggregation | ObjectItemType («Wrapper») | Navigation Constraints: Tagged Values: |

| | | IsWatchPoint = True; isIdentifier = True |
|----------------------------|---|--|
| Name: Type: Aggregation | Facility_Type («Transactional») | Navigation Constraints: Tagged Values: |
| Name: Type: Aggregation | ObjectItem («Wrapper») | Navigation Constraints: Facility_Item_Enforced_ObjectItem: inv: self.ObjectItem.object-item-category-code='FA' Tagged Values: |
| Name: Type: Aggregation | ObjectType («Wrapper») | Navigation Constraints: Facility_Type_Enforced_ObjectType: inv: self.ObjectType.object-type-category-code='FA' Tagged Values: |
| Name: Type: Aggregation | Facility_Item («Transactional») | Navigation Constraints: Tagged Values: |
| Name: Type: Aggregation | Absolute_Reporting_Data («Transactional») | Navigation Constraints: Tagged Values: |

C.5.3 Facility_Position

The Facility _Position Transactional Artifact captures information about the association of a facility to a location so that the geographic position of the facility can be specified. This transactional encloses the Location_Composite Transactional Artifact to support the specification of the location in geometrical terms. This transactional also encloses the Absolute_Reporting_Data Transactional Artifact in which information about the location association is captured.

oclConstructionSequence

Context Facility Position

let step1ReadPlan1 = Tuple{sourceAttr = self.ObjectItemLocation.location-id, targetAttr = self.Location_Composite.location-id} let step1ReadSeq = Sequence{ step1ReadPlan1}

let step1 = Tuple{source = self.ObjectItemLocation, target = self.Location_Composite, multiplicity = 1, rdSeq = step 1 ReadSeq} let step2ReadPlan1 = Tuple{sourceAttr = self.ObjectItemLocation.reporting-data-id, targetAttr = self.Absolute_Reporting_Data.reporting-data-absolute-timing-reporting-data-id}

let step2ReadSeq = Sequence{ step2ReadPlan1}

let step2 = Tuple{source = self.ObjectItemLocation, target = self.Absolute_Reporting_Data, multiplicity = 1, rdSeq = step2ReadSeq}

let step3ReadPlan1 = Tuple{sourceAttr = self.ObjectItemLocation.object-item-id, targetAttr = self.ObjectItem.object-item-id}
let step3ReadSeq = Sequence{ step3ReadPlan1}
let step3 = Tuple{source = self.ObjectItemLocation, target = self.ObjectItem, multiplicity = 1, rdSeq = step3ReadSeq}
let step4ReadPlan1 = Tuple{sourceAttr = self.ObjectItem.object-item-id, targetAttr = self.Facility_Item.facility-id}
let step4ReadSeq = Sequence{ step4ReadPlan1}
let step4 = Tuple{source = self.ObjectItem, target = self.Facility_Item, multiplicity = 1, rdSeq = step4ReadSeq}
let constructionSequence = Sequence{self.ObjectItemLocation, step1, step2, step3, step4}

Enclosing Transactional: Facility Position

| Connector | Subtented (Enclosed) Element | Constraints and Tagged Values |
|---|---|--|
| Name: Identifier WatchPoint Type: Aggregation | ObjectItem Location («Wrapper») | Navigation Constraints: Tagged Values: IsWatchPoint = True; isIdentifier = True |
| Name: Type: Aggregation | Location_Composite («Transactional») | Navigation Constraints: Tagged Values: |
| Name: Type: Aggregation | Facility_Item («Transactional») | Navigation Constraints: Tagged Values: |
| Name: Type: Aggregation | ObjectItem («Wrapper») | Navigation Constraints: Facility_Item_Enforced_ObjectItem: inv: self.ObjectItem.object-item-category-code='FA' Tagged Values: |
| Name: Type: Aggregation | Absolute_Reporting_Data («Transactional») | Navigation Constraints: Tagged Values: |

C.5.4 Facility_Status

The Facility _Status Transactional Artifact captures information about the condition or status of a specific Facility. The status information captured pertains primarily to the operational status and usage of the facility, although it also conveys the status of enemy action around or at the facility, and its safety status. This transactional also encloses the Absolute Reporting Data Transactional Artifact in which information about the location association is captured.

oclConstructionSequence

Context Facility Status

```
let step1 ReadPlan1 = Tuple{sourceAttr = self.FacilityStatus.facility-status-id, targetAttr = self.Medical_Facility_Status_Composite.medical-
facility-status-id}
let step1 ReadPlan2 = Tuple{sourceAttr = self.FacilityStatus.object-item-status-index, targetAttr =
self.Medical Facility Status Composite.object-item-status-index}
let step1ReadSeg = Sequence{ step1ReadPlan1, step1ReadPlan2}
let step1 = Tuple{source = self.FacilityStatus, target = self.Medical Facility Status Composite, multiplicity = 1, rdSeq = step1 ReadSeq}
let step1 ReadPlan2 = Tuple{sourceAttr = self.FacilityStatus.object-item-status-index, targetAttr =
self.Medical Facility Status Composite.object-item-status-index}
let step2ReadPlan2 = Tuple{sourceAttr = self.FacilityStatus.object-item-status-index, targetAttr = self.ObjectItemStatus.object-item-status-index, targetAttr = self.ObjectItemStatus-index, targetAttr
status-index}
let step2ReadSeg = Sequence{ step2ReadPlan1, step2ReadPlan2}
let step2 = Tuple{source = self.FacilityStatus, target = self.ObjectItemStatus, multiplicity = 1, rdSeq = step2ReadSeq}
let step3ReadPlan 1 = Tuple{sourceAttr = self.ObjectItemStatus.reporting-data-id, targetAttr =
self.Absolute Reporting Data.reporting-data-absolute-timing-reporting-data-id}
let step3ReadSeq = Sequence{ step3ReadPlan1}
let step3 = Tuple{source = self.ObjectItemStatus, target = self.Absolute Reporting Data, multiplicity = 1, rdSeq = step3ReadSeq}
let step4ReadPlan1 = Tuple{sourceAttr = self.ObjectItemStatus.object-item-id, targetAttr = self.ObjectItem.object-item-id}
let step4ReadSeq = Sequence{ step4ReadPlan1}
let step4 = Tuple{source = self.ObjectItemStatus, target = self.ObjectItem, multiplicity = 1, rdSeq = step4ReadSeq}
let step5ReadPlan1 = Tuple{sourceAttr = self.FacilityStatus.facility-status-id, targetAttr = self.AirfieldStatus.airfield-status-id}
let step5ReadPlan2 = Tuple{sourceAttr = self.FacilityStatus.object-item-status-index, targetAttr = self.AirfieldStatus.object-item-
status-index}
let step5ReadSeg = Sequence{ step5ReadPlan1, step5ReadPlan2}
let step5 = Tuple{source = self.FacilityStatus, target = self.AirfieldStatus, multiplicity = 1, rdSeq = step5ReadSeq}
let step6ReadPlan 1 = Tuple{sourceAttr = self.FacilityStatus.facility-status-id, targetAttr = self.MinefieldMaritimeStatus.minefield-maritime-
status-id}
let step6ReadPlan2 = Tuple{sourceAttr = self.FacilityStatus.object-item-status-index, targetAttr = self.MinefieldMaritimeStatus.object-item-status-index, targetAttr = self.MinefieldMaritimeStatus-index, targetAtt
status-index}
let step6ReadSeg = Sequence{ step6ReadPlan1, step6ReadPlan2}
let step6 = Tuple{source = self.FacilityStatus, target = self.MinefieldMaritimeStatus, multiplicity = 1, rdSeq = step6ReadSeq}
let constructionSequence = Sequence{self.FacilityStatus, step1, step2, step3, step4, step5, step6}
```

Enclosing Transactional: Facility_Status

| Connector | Subtented (Enclosed) Element | Constraints and Tagged Values | |
|------------------------------------|---|--|--|
| Name: Type: Aggregation | Medical FacilityStatus («Wrapper») | Navigation Constraints: Tagged Values: | |
| Name: Type: Aggregation | Minefield Maritime («Wrapper») | Navigation Constraints: Tagged Values: | |
| Name: Type: Aggregation | AirfieldStatus («Wrapper») | Navigation Constraints: FacilityStatus_Discriminator_Ai rfieldStatus: inv: self. FacilityStatus.Facility-status-category-code='AI RFST' | |
| Name: Type: Aggregation | Minefield Ma ritimeStatus («Wrapper») | Tagged Values: Navigation Constraints: FacilityStatus_Discriminator_MinefieldMaritimeStatus: inv: self. FacilityStatus.Facility-status-category-code='M N MAST' Tagged Values: | |
| Name: Type: Aggregation | ObjectItem («Wrapper») | Navigation Constraints: Facility_Item_Enforced_ObjectItem: inv: self.ObjectItem .object-item-category-code='FA' | |
| Name: WatchPoint Type: Aggregation | ObjectItemStatus («Wrapper») | Tagged Values: Navigation Constraints: Tagged Values: isWatchPoint = True | |
| Name: Identifier Type: Aggregation | FacilityStatus («Wrapper») | Navigation Constraints: ObjectItemStatus_Discri minator_FacilityStatus: inv: self.ObjectItemStatus.object-item-status-category-code='FA' Tagged Values: isIdentifier = True | |
| Name: Type: Aggregation | Absolute_Reporting_Data («Transactional») | Navigation Constraints: Tagged Values: | |

| Name: Type: Aggregation | Medical_Facility_Status_C omposite («Transactional») | Navigation Constraints: FacilityStatus_Discriminator_Medica I_Facility_Status_Composite: inv: self. FacilityStatus.Facility-status-category-code=' MEDFST' |
|-------------------------|--|--|
| | | Tagged Values: |
| Name: Type: Aggregation | Facility_Item («Transactional») | Navigation Constraints: Tagged Values: |

C.5.5 Facility_Type

The Facility _Type Transactional Artifact captures information about a specific type of Facility that is of military interest and is built, installed or established to serve some particular propose, and is identified by the service it provides rather than by its content. There are many types of Facility, but only four: Airfield Type, Bridge Type, Harbor Type, and Military Obstacle Type have additional information characteristics that result in their specifications as separate subtypes of Facility Type.

oclConstructionSequence

Context Facility Type

```
let step1 ReadPlan 1 = Tuple{sourceAttr = self.FacilityType.facilityType.id, targetAttr = self.ObjectType.object-type.id}
let step1ReadSeg = Sequence{ step1ReadPlan1}
let step1 = Tuple{source = self.FacilityType, target = self.ObjectType, multiplicity = 1, rdSeq = step1ReadSeq}
let step2ReadPlan 1 = Tuple{sourceAttr = self.FacilityType.facility-type-id, targetAttr = self.BridgeType.bridge-type-id}
let step2ReadSeq = Sequence{ step2ReadPlan1}
let step2 = Tuple{source = self.FacilityType, target = self.BridgeType, multiplicity = 1, rdSeq = step2ReadSeq}
let step3ReadPlan1 = Tuple{sourceAttr = self.FacilityType.facility-type-id, targetAttr = self.AirfieldType.airfield-type-id}
let step3ReadSeg = Sequence{ step3ReadPlan1}
let step3 = Tuple{source = self.FacilityType, target = self.AirfieldType, multiplicity = 1, rdSeq = step3ReadSeq}
let step4ReadPlan 1 = Tuple{sourceAttr = self.FacilityType.facility-type-id, targetAttr = self.MilitaryObstacleType.military-obstacle-type-id}
let step4ReadSeq = Sequence{ step4ReadPlan1}
let step4 = Tuple{source = self.FacilityType, target = self.MilitaryObstacleType, multiplicity = 1, rdSeq = step4ReadSeq}
let step5ReadPlan 1 = Tuple{sourceAttr = self.FacilityType.facility-type-id, targetAttr = self.HarbourType.harbour-type-id}
let step5ReadSeq = Sequence{ step5ReadPlan1}
let step5 = Tuple{source = self.FacilityType, target = self.HarbourType, multiplicity = 1, rdSeq = step5ReadSeq}
let constructionSequence = Sequence{self.FacilityType, step1, step2, step3, step4, step5}
```

Enclosing Transactional: Facility_Type

| Connector | Subtented (Enclosed) Element | Constraints and Tagged Values |
|-----------|---------------------------------|---|
| Name: | BridgeType («Wrapper») | Navigation Constraints: FacilityType_Discriminator_BridgeType: |

| Type: Aggregation | | inv: self. FacilityType.facility-type-category-code='BRGTYP' |
|------------------------------------|-------------------------------------|--|
| | | Tagged Values: |
| Name: Type: Aggregation | ObjectType («Wrapper») | Navigation Constraints: FacilityType_Enforced_ObjectType: inv: self.ObjectType.object-type-category-code='FA' Tagged Values: |
| Name: Type: Aggregation | MilitaryObstacleType («Wrapper») | Navigation Constraints: FacilityType_Discriminator_MilitaryObstacleType: inv: self.FacilityType.facility-type-category-code='MI LOBS' |
| Name: Identifier Type: Aggregation | FacilityType («Wrapper») | Tagged Values: Navigation Constraints: Tagged Values: isldentifier = True |
| Name: Type: Aggregation | AirfieldType («Wrapper») | Navigation Constraints: FacilityType_Discriminator_AirfieldType: inv: self. FacilityType.Facility-type-category-code='Al RFLD' Tagged Values: |
| Name: Type: Aggregation | Ha rbourType («Wrapper») | Navigation Constraints: FacilityType_Discriminator_Ha rbourType: inv: self. FacilityType.Facility-type-category-code='HARBOR' Tagged Values: |

C.5.6 MFSI_Casualty_Group

The MFSI Casualty Group Transactional Artifact captures information about a specific casualty group status of Medical Facility during a prescribed interval. It is a support transactional in the Medical_Facility_Status_Composite Transactional Artifact.

oclConstructionSequence

Context MFSI_Casualty_Group

let constructionSequence = Sequence{self.Medical FacilityStatusIntervalCasualtyGroup}

Enclosing Transactional: MFSI_Casualty_Group

| Connector | Subtented (Enclosed) Element | Constraints and Tagged Values |
|--|--|--|
| Name: Identifier Watch Point Type: Aggregation | MedicalFacilityStatusIntervalCasualtyGroup («Wrapper») | Navigation Constraints: Tagged Values: |
| | | IsWatchPoint = True; isIdentifier = True |

C.5.7 MFSI_Casualty_Type

The MFSI _Casualty _Type Transactional Artifact captures information about a specific casualty type status of Medical Facility during a prescribed interval. It is a support transactional in the Medical_Facility_Status_Composite Transactional Artifact.

oclConstructionSequence

Context MFSI_Casualty_Type

let constructionSequence = Sequence{self.MedicalFacilityStatusIntervalCasualtyType}

Enclosing Transactional: MFSI Casualty Type

Enclosed artifacts are presented in the following table along with any contraints governing their inclusion in the aggregation or mashaling of data through the transaction:

| Connector | Subtented (Enclosed) Element | Constraints and Tagged Values |
|-------------------|--|---------------------------------------|
| Name: Identifier | Medical FacilityStatusIntervalCasualtyType | Navigation Constraints: |
| Type: Aggregation | («Wrapper») | Tagged Values: isIdentifier = True |

C.5.8 MFSI Evacuation

The MFSI _Evacuation Transactional Artifact captures information about a about a specific casualty evacuation status of Medical Facility during a prescribed interval. It is a support transactional in the Medical_Facility_Status_Composite Transactional Artifact.

oclConstructionSequence

Context MFSI Evacuation

let constructionSequence = Sequence{self.MedicalFacilityStatusIntervalEvacuation}

Enclosing Transactional: MFSI Evacuation

Enclosed artifacts are presented in the following table along with any contraints governing their inclusion in the

aggregation or mashaling of data through the transaction:

| Connector | Subtented (Enclosed) Element | Constraints and Tagged Values |
|-------------------|---|-------------------------------|
| Name: Identifier | MedicalFacilityStatusIntervalEvacuation | Navigation Constraints: |
| Type: Aggregation | («Wrapper») | Tagged Values: |
| | | isIdentifier = True |

C.5.9 MFS_Casualty_Bed_Occupancy

The MFS _Casualty _Bed _Occupancy Transactional Artifact captures information about the casualty bed occupancy status of Medical Facility. It is a support transactional in the Medical _Facility_Status_Composite Transactional Artifact.

oclConstructionSequence

Context MFS_Casualty_Bed_Occupancy

let constructionSequence = Sequence{self.MedicalFacilityStatusCasualtyBedOccupancy}

Enclosing Transactional: MFS Casualty Bed Occupancy

Enclosed artifacts are presented in the following table along with any contraints governing their inclusion in the aggregation or mashaling of data through the transaction:

| Connector | Subtented (Enclosed) Element | Constraints and Tagged Values |
|-------------------|---|-------------------------------|
| Name: Identifier | MedicalFacilityStatusCasualtyBedOccupancy | Navigation Constraints: |
| Type: Aggregation | («Wrapper») | Tagged Values: |
| | | isldentifier = True |

C.5.1 0 MFS_Pending_Casualty_Evacuation

The MFS _Pending _Casualty _Evacuation Transactional Artifact captures information about the pending casualty evacuation status of Medical Facility. It is a support transactional in the Medical_Facility_Status_Composite Transactional Artifact.

oclConstructionSequence

Context MFS_Pending_Casualty_Evacuation

let constructionSequence = Sequence{self.Medical FacilityStatusPendingCasualtyEvacuation}

Enclosing Transactional: MFS Pending Casualty Evacuation

Enclosed artifacts are presented in the following table along with any contraints governing their inclusion in the aggregation or mashaling of data through the transaction:

| Subtented (Enclosed) Element | Constraints and Tagged Values |
|--------------------------------------|--|
| MedicalFacilityStatusPendingCasualty | Navigation Constraints: |
| Lvacuation («vvi appei») | Tagged Values: isIdentifier = True; isWatchPoint = True |
| | , |

C.5.11 MFS_Pending_Surgery

The MFS_Pending_Surgery Transactional Artifact captures information about the casualty pending surgery status of Medical Facility. It is a support transactional in the Medical Facility Status Composite Transactional Artifact.

oclConstructionSequence

Context MFS_Pending_Surgery

let constructionSequence = Sequence{self.MedicalFacilityStatusPendingSurgery}

Enclosing Transactional: MFS_Pending_Surgery

| Connector | Subtented (Enclosed) Element | Constraints and Tagged Values |
|-------------------|-------------------------------------|-------------------------------|
| Name: Identifier | MedicalFacilityStatusPendingSurgery | Navigation Constraints: |
| Type: Aggregation | («Wrapper») | Tagged Values: |
| | | isIdentifier = True |

C.5.12 Medical_Facility_Status_Composite

The Medical_Facility_Status_Composite Transactional Artifact captures information about the condition or status of a number of aspects in a medical facility where the statuses are provided as point counts (e.g. bed-occupancy count), and interval counts (e.g. new patient arrivals in the interval). The point counts that comprise the Medical Facility Status (MFS) are grouped into three child transactionals: , MFS_Pending_Surgery, MFS_Casuality_Bed_Occupancy, and MFS_Pending_Casualty_Evacuation, as are the interval counts: MFSI_Casuality_Group, MFS I_Casualty_Type, and MFSI Evacuation.

oclConstructionSequence

```
Context Medical_Facility_Status_Composite
```

```
let step1ReadPlan1 = Tuple{sourceAttr = self.MedicalFacilityStatus.medical-facility-status-id, targetAttr = self.MFS Pending Surgery.medical-facility-status-id, targetAttr = self.MFS Pending Surgery
facility-status-id}
let step1 ReadPlan2 = Tuple{sourceAttr = self.MedicalFacilityStatus.object-item-status-index, targetAttr = self.MFS Pending Surgery.object-
item-status-index}
let step1ReadSeq = Sequence{ step1ReadPlan1, step1ReadPlan2}
let step1 = Tuple{source = self.MedicalFacilityStatus, target = self.MFS_Pending_Surgery, multiplicity = 0..*, rdSeq = step 1 ReadSeq}
let step2ReadPlan1 = Tuple{sourceAttr = self.MedicalFacilityStatus.medical-facility-status-id, targetAttr =
self.MFS_Pending_Casualty_Evacuation.medical-facility-status-id}
let step2ReadPlan2 = Tuple{sourceAttr = self.MedicalFacilityStatus.object-item-status-index, targetAttr =
self.MFS_Pending_Casualty_Evacuation.object-item-status-index}let step2ReadSeq = Sequence{ step2ReadPlan1, step2ReadPlan2}
let step2 = Tuple{source = self.MedicalFacilityStatus, target = self.MFS Pending Casualty Evacuation, multiplicity = 0..*, rdSeq =
step2ReadSeq}
let step3ReadPlan1 = Tuple{sourceAttr = self.MedicalFacilityStatus.medical-facility-status-id, targetAttr =
self.MFS Casualty Bed Occupancy.medical-facility-status-id}
let step3ReadPlan2 = Tuple{sourceAttr = self.MedicalFacilityStatus.object-item-status-index, targetAttr =
self.MFS Casualty Bed Occupancy.object-item-status-index}
let step3ReadSeq = Sequence{ step3ReadPlan1, step3ReadPlan2}
let step3 = Tuple{source = self.MedicalFacilityStatus, target = self.MFS_Casualty_Bed_Occupancy, multiplicity = 0. .*, rdSeq =
step3ReadSeq}
let step4ReadPlan 1 = Tuple{sourceAttr = self.MedicalFacilityStatus.medical-facility-status-id, targetAttr =
self.MFSI Evacuation.medical-facility-status-id}
let step4ReadPlan2 = Tuple{sourceAttr = self.MedicalFacilityStatus.object-item-status-index, targetAttr =
self.MFSI_Evacuation.object-item-status-index}
let step4ReadSeq = Sequence{ step4ReadPlan1, step4ReadPlan2}
let step4 = Tuple{source = self.MedicalFacilityStatus, target = self.MFSI Evacuation, multiplicity = 0..*, rdSeq = step4ReadSeq}
let step5ReadPlan 1 = Tuple{sourceAttr = self.MedicalFacilityStatus.medical-facility-status-id, targetAttr =
self.MFSI Casualty Type.medical-facility-status-id}
let step5ReadPlan2 = Tuple{sourceAttr = self.MedicalFacilityStatus.object-item-status-index, targetAttr =
self.MFSI_Casualty_Type.object-item-status-index}
let step5ReadSeq = Sequence{ step5ReadPlan1, step5ReadPlan2}
let step5 = Tuple{source = self.MedicalFacilityStatus, target = self.MFSI Casualty Type, multiplicity = 0..*, rdSeq = step5ReadSeq}
```

let step6ReadPlan1 = Tuple{sourceAttr = self.MedicalFacilityStatus.medical-facility-status-id, targetAttr = self.MFSI Casualty Group.medical-facility-status-id, targetAttr = self.MFSI Casualty-id, t

facility-status-id}

 $let step 6 Read Plan 2 = Tuple \{ source Attr = self. Medical Facility Status. object-item-status-index, target Attr = self. MFSI_Casualty_Group. object-item-status-index \}$

let step6ReadSeq = Sequence{ step6ReadPlan1, step6ReadPlan2}

 $let \ step 6 = Tuple \{ source = self. Medical Facility Status, \ target = self. MFSI_Casualty_Group, \ multiplicity = 0..*, \ rdSeq = step 6 ReadSeq \}$

let constructionSequence = Sequence{self.MedicalFacilityStatus, step1, step2, step3, step4, step5, step6}

Enclosing Transactional: Medical_Facility_Status_Composite

Enclosed artifacts are presented in the following table along with any contraints governing their inclusion in the aggregation or mashaling of data through the transaction:

| Connector | Subtented (Enclosed) Element | Constraints and Tagged Values |
|------------------------------------|---|--|
| Name: Type: Aggregation | MFS_Casua lty_Bed_Occu pa ncy («Transactional») | Navigation Constraints: |
| Name: Type: Aggregation | MFS_Pendi ng_Casua lty_Evacuation («Transactional») | Navigation Constraints: |
| Name: Type: Aggregation | MFS_Pending_Surgery («Transactional») | Navigation Constraints: |
| Name: Type: Aggregation | MFSI_Evacuation («Transactional») | Navigation Constraints: |
| Name: Type: Aggregation | MFSI_Casualty_Group («Transactional») | Navigation Constraints: |
| Name: Type: Aggregation | MFSI_Casua lty_Type (Transactional ») | Navigation Constraints: |
| Name: Identifier Type: Aggregation | MedicalFacilityStatus («Wrapper») | Navigation Constraints: Tagged Values: isIdentifier = True |

C.5.13 Military_Obstacle

The Military_Obstacle Transactional Artifact captures information about a class of man-made devices or passive defense Shared Operational Picture Exchange Services (SOPES) Information Exchange Data Model (IEDM), v1.0 6

works that are designed to stop, impede, or divert the movement of amphibious or ground forces. This transactional encloses two supporting Transactional Artifacts; Minefield_Maritime_Casualty_Estimate, and Minefield_Maritime_Sustained_Threat_Measure_Of_Effectiveness.

oclConstructionSequence

```
Context Military Obstacle
```

```
let step1ReadPlan1 = Tuple{sourceAttr = self.MilitaryObstacle.military-obstacle-id, targetAttr = self.Minefield.minefield-id}
let step1ReadSeq = Sequence{ step1ReadPlan1}
let step1 = Tuple{source = self.MilitaryObstacle, target = self.Minefield, multiplicity = 1, rdSeq = step1 ReadSeq}
let step2ReadPlan1 = Tuple{sourceAttr = self.Minefield.minefield-id, targetAttr = self.MinefieldMaritime.minefield-maritime-id}
let step2ReadSeg = Seguence{ step2ReadPlan1}
let step2 = Tuple{source = self.Minefield, target = self.MinefieldMaritime, multiplicity = 1, rdSeq = step2ReadSeq}
let step3ReadPlan1 = Tuple{sourceAttr = self.MinefieldMaritime.minefield-maritime-id, targetAttr =
self. Minefield\_Maritime\_Sustained\_Threat\_Measure\_Of\_Effectiveness. minefield-maritime-id\}
let step3ReadSeq = Sequence{ step3ReadPlan1}
let step3 = Tuple{source = self.MinefieldMaritime, target = self.Minefield Maritime Sustained Threat Measure Of Effectiveness,
multiplicity = 0..*, rdSeg = step3ReadSeg}
let step4ReadPlan1 = Tuple{sourceAttr = self.MinefieldMaritime.minefield-maritime-id, targetAttr =
self.Minefield_Maritime_Casualty_Estimate.minefield-maritime-id}
let step4ReadSeq = Sequence{ step4ReadPlan1}
let step4 = Tuple{source = self.MinefieldMaritime, target = self.Minefield Maritime Casualty Estimate, multiplicity = 0..*, rdSeq =
step4ReadSeq}
let step5ReadPlan 1 = Tuple{sourceAttr = self.Minefield.minefield-id, targetAttr = self.MinefieldLand.minefield-land-id}
let step5ReadSeg = Sequence{ step5ReadPlan1}
let step5 = Tuple{source = self.Minefield, target = self.MinefieldLand, multiplicity = 1, rdSeq = step5ReadSeq}
let step6ReadPlan1 = Tuple{sourceAttr = self.MilitaryObstacle.military-obstacle-id, targetAttr = self.Facility.facility-id}
let step6ReadSeq = Sequence{ step6ReadPlan1}
let step6 = Tuple{source = self.MilitaryObstacle, target = self.Facility, multiplicity = 1, rdSeq = step6ReadSeq}
let step7ReadPlan 1 = Tuple{sourceAttr = self.Facility.facility-id, targetAttr = self.ObjectItem.object-item-id}
let step7ReadSeg = Seguence{ step7ReadPlan1}
let step7 = Tuple{source = self.Facility, target = self.ObjectItem, multiplicity = 1, rdSeq = step7ReadSeq}
let constructionSequence = Sequence{self.MilitaryObstacle, step1, step2, step3, step4, step5, step6, step7}
```

Enclosing Transactional: Military Obstacle

| Connector | Subtented (Enclosed) Element | Constraints and Tagged Values |
|--|---|--|
| Name: Type: Aggregation | Minefield_Maritime_Casualty_Es timate («Transactional») | Navigation Constraints: Tagged Values: |
| Name: Type: Aggregation | MinefieldMaritime (Wrapper») | Navigation Constraints: Minefield_Discriminator_MinefieldMaritime: inv: self.Minefield.minefield-category-code='MNFMRT' Tagged Values: |
| Name: Type: Aggregation | MinefieldLand («Wrapper») | Navigation Constraints: Minefield_Discriminator_MinefieldLand: inv: self.Minefield.minefield-category-code='MNFLND' Tagged Values: |
| Name: Type: Aggregation | Facility («Wrapper») | Navigation Constraints: MilitaryObstacle_Enforced_Facility: inv: self. Facility.facility-category-code=' MI LOBS' |
| Name: Identifier Watch Point Type: Aggregation | MilitaryObstacle («Wrapper») | Tagged Values: Navigation Constraints: Tagged Values: isIdentifier = True; isWatchPoint = True |
| Name: Type: Aggregation | ObjectItem («Wrapper») | Navigation Constraints: Facility_Enforced_ObjectItem: inv: self.ObjectItem.object-item-category-code=' FA' Tagged Values: |
| Name: Type: Aggregation | Minefield_Ma riti me_Sustained_ Threat_Measure_Of_Effectiveness («Transactional») | Navigation Constraints: Tagged Values: |
| Name: Type: Aggregation | Minefield («Wrapper») | Navigation Constraints: MilitaryObstacle_Discriminator_Minefield: inv: self. MilitaryObstacle.Military-obstacle-categorycode='MNFLD' Tagged Values: |

C.5.14 Minefield_Maritime_Casualty_Estimate

The Minefield_Maritime_Casualty_Estimate Transactional Artifact captures information about a maritime minefield,

which is a type of military obstacle. This transactional is a support transactional on the Military_Obstacle Transactional Artifact

oclConstructionSequence

Context Minefield_Maritime_Casualty_Estimate

let constructionSequence = Sequence{self.MinefieldMaritimeCasualtyEstimate}

Enclosing Transactional: Minefield Maritime Casualty Estimate

| Connector | Subtented (Enclosed) Element | Constraints and Tagged Values |
|-------------------|-------------------------------|------------------------------------|
| Name: Identifier | MinefieldMaritimeCasualtyEsti | Navigation Constraints: |
| Type: Aggregation | mate («Wrapper») | Tagged Values: isldentifier = True |

C.5.15 Minefield_Maritime_S ustai ned_Threat_Measure_Of_Effectiveness

The Minefield_Maritime_Sustained_Threat_Measure_Of_Effectiveness Transactional Artifact captures information about a maritime minefield, which is a type of military obstacle. This transactional is a support transactional on the Military Obstacle Transactional Artifact.

oclConstructionSequence

Context Minefield_Maritime_Sustained_Threat_Measure_Of_Effectiveness

let constructionSequence = Sequence{self.MinefieldMaritimeSustainedThreatMeasureOfEffectiveness}

Enclosing Transactional: Minefield Maritime Sustained Threat Measure Of Effectiveness

Enclosed artifacts are presented in the following table along with any contraints governing their inclusion in the aggregation or mashaling of data through the transaction:

| Connector | Subtented (Enclosed) Element | Constraints and Tagged Values |
|------------------------------------|--|--|
| Name: Identifier Type: Aggregation | MinefieldMaritimeSustainedThreatMeasureOfEffectiveness («Wrapper») | Navigation Constraints: Tagged Values: |
| | | isldentifier = True |

C.5.16 Network_Facility_Capacity

The Network_Facility_Capacity Transactional Artifact captures information about the capacity of a Network Facility. This transactional is a support transactional on the Network Facility Item Transactional Artifact.

oclConstructionSequence

Context Network_Facility_Capacity

let constructionSequence = Sequence{self.NetworkCapacity}

Enclosing Transactional: Network Facility Capacity

Enclosed artifacts are presented in the following table along with any contraints governing their inclusion in the aggregation or mashaling of data through the transaction:

| Connector | Subtented (Enclosed) Element | Constraints and Tagged Values |
|-------------------|---------------------------------|-------------------------------|
| Name: Identifier | NetworkCapacity | Navigation Constraints: |
| Type: Aggregation | («Wrapper») | Tagged Values: |
| | | isIdentifier = True |

C.5.1 7 Network_Facility_Frequency

The Network_Facility_Frequency Transactional Artifact captures information about the frequencies used by a Network Facility. This transactional is a support transactional on the Network Facility Item Transactional Artifact.

oclConstructionSequence

Context Network Facility Frequency

let constructionSequence = Sequence{self.NetworkFrequency}

Enclosing Transactional: Network_Facility_Frequency

| Connector | Subtented (Enclosed) Element | Constraints and Tagged Values |
|------------------------------------|---------------------------------|--|
| Name: Identifier Type: Aggregation | NetworkFrequency («Wrapper») | Navigation Constraints: Tagged Values: isldentifier = True |

C.5.18 Network_Facility_Item

The Network _Facility _Item Transactional Artifact captures information about a specific Network Facility. This transactional encloses two supporting Transactional Artifact Network _Facility _Capacity and Network Facility Frequency.

oclConstructionSequence

Context Network_Facility_Item

```
let step1ReadPlan1 = Tuple{sourceAttr = self.Network.network-id, targetAttr = self.Network_Facility_Frequency.network-id} let step1ReadSeq = Sequence{ step1ReadPlan1} let step1 = Tuple{source = self.Network, target = self.Network_Facility_Frequency, multiplicity = 1...*, rdSeq = step1 ReadSeq} let step2ReadPlan1 = Tuple{sourceAttr = self.Network.network-id, targetAttr = self.Network_Facility_Capacity.network-id} let step2ReadSeq = Sequence{ step2ReadPlan1} let step2 = Tuple{source = self.Network, target = self.Network_Facility_Capacity, multiplicity = 1 ...*, rdSeq = step2ReadSeq} let step3ReadPlan1 = Tuple{sourceAttr = self.Network.network-id, targetAttr = self.Facility.facility-id} let step3 = Tuple{source = self.Network, target = self.Facility, multiplicity = 1, rdSeq = step3ReadSeq} let step4ReadPlan1 = Tuple{sourceAttr = self.Facility.facility-id, targetAttr = self.ObjectItem.object-item-id} let step4ReadPlan1 = Tuple{sourceAttr = self.Facility.facility-id, targetAttr = self.ObjectItem.object-item-id} let step4ReadSeq = Sequence{ step4ReadPlan1} let step4 = Tuple{source = self.Facility, target = self.ObjectItem, multiplicity = 1, rdSeq = step4ReadSeq} let constructionSequence = Sequence{self.Network, step1, step2, step3, step4}
```

Enclosing Transactional: Network Facility Item

| Connector | Subtented (Enclosed) Element | Constraints and Tagged Values |
|--------------------|------------------------------|---|
| Name: Identifier | Network («Wrapper») | Navigation Constraints: |
| Watch Point | | Tagged Values: |
| Type: Aggregation | | isIdentifier = True; isWatchPoint = True |
| Name: | ObjectItem («Wrapper») | Navigation Constraints: |
| Type: Aggregation | osjedite ("Trupper") | Facility_Enforced_ObjectItem: |
| i ype. Aggregation | | inv: self.ObjectItem.object-item-category-code='FA' |

| | Tagged Values: |
|--|---|
| NetworkCapacity («Wrapper») | Navigation Constraints: |
| Facility («Wrapper») | Tagged Values: Navigation Constraints: Network_Enforced_Facility: |
| | inv: self.Facility.Facility-category-code='N ETWRK' |
| NetworkFrequency («Wranner») | Tagged Values: |
| Network requertey ("Wrapper") | Navigation Constraints: Tagged Values: |
| Network_Facility_Capacity | Navigation Constraints: |
| ("ITATISACCIOTIAI") | Tagged Values: |
| Network_Facility_Frequency («Transactional») | Navigation Constraints: Tagged Values: |
| | Facility («Wrapper») NetworkFrequency («Wrapper») Network_Facility_Capacity («Transactional») Network_Facility_Frequency |

C.5.19 Network_Facility_Service

The Network_Facility_Service Transactional Artifact captures information about the specific type of communications service provided by the specific network. This transactional encloses the Network Facility Item Transactional Artifact.

oclConstructionSequence

Context Network_Facility_Service

let step1ReadPlan1 = Tuple{sourceAttr = self.NetworkService.network-id, targetAttr = self.Network_Facility_Item.network-id} let step1ReadSeq = Sequence{ step1ReadPlan1}

let step1 = Tuple{source = self.NetworkService, target = self.Network_Facility_Item, multiplicity = 1, rdSeq = step 1 ReadSeq} let step2ReadPlan 1 = Tuple{sourceAttr = self.NetworkService.security-classification-id, targetAttr = self.SecurityClassification.security-classification-id}

let step2ReadSeq = Sequence{ step2ReadPlan1}

let step2 = Tuple{source = self.NetworkService, target = self.SecurityClassification, multiplicity = 1, rdSeq = step2ReadSeq} let constructionSequence = Sequence{self.NetworkService, step1, step2}

Enclosing Transactional: Network Facility Service

| Connector | Subtented (Enclosed) Element | Constraints and Tagged Values |
|-------------------|-------------------------------------|-------------------------------|
| Name: Identifier | NetworkService («Wrapper») | Navigation Constraints: |
| Type: Aggregation | | Tagged Values: |
| | | isldentifier = True |
| Name: | Secu rityClassification («Wrapper») | |
| Type: Aggregation | | Navigation Constraints: |
| Type: Aggregation | | Tagged Values: |
| Name: | Network Facility Item | |
| Type: Aggregation | («Transactional») | Navigation Constraints: |
| Type: Aggregation | | Tagged Values: |

C.5.20 Network_Facility_Service_Status

The Network_Facility_Service_Status Transactional Artifact captures the perceived condition of a specific network service as determined by the reporting organization. The status indicates whether or not the specific network service is active. This transactional also encloses the Absolute_Reporting_Data Transactional Artifact in which information about the status report is captured.

oclConstructionSequence

Context Network_Facility_Service_Status

let step1ReadPlan1 = Tuple{sourceAttr = self.NetworkServiceStatus.reporting-data-id, targetAttr = self.Absolute_Reporting_Data.reporting-data-absolute-timing-reporting-data-id}

let step1ReadSeq = Sequence{ step1ReadPlan1}

let step1 = Tuple{source = self.NetworkServiceStatus, target = self.Absolute_Reporting_Data, multiplicity = 1, rdSeq = step 1 ReadSeq}

let step2ReadPlan1 = Tuple{sourceAttr = self.NetworkServiceStatus.network-id, targetAttr = self.NetworkService.network-id}

 $let\ step 2 ReadPlan 2 = Tuple \{ source Attr = self. Network Service Status. network - service-index, target Attr = self. Network Service. network - service-index \}$

let step2ReadSeq = Sequence{ step2ReadPlan1, step2ReadPlan2}

let step2 = Tuple{source = self.NetworkServiceStatus, target = self.NetworkService, multiplicity = 1, rdSeq = step2ReadSeq}

let step3ReadPlan1 = Tuple{sourceAttr = self.NetworkService.network-id, targetAttr = self.Network Facility Item.network-id}

let step3ReadSeq = Sequence{ step3ReadPlan1}

let step3 = Tuple{source = self.NetworkService, target = self.Network Facility Item, multiplicity = 1, rdSeq = step3ReadSeq}

let constructionSequence = Sequence{self.NetworkServiceStatus, step 1, step2, step3}

Enclosing Transactional: Network Facility Service Status

| Connector | Subtented (Enclosed) Element | Constraints and Tagged Values |
|--|-------------------------------------|--|
| Name: Identifier Watch Point Type: Aggregation | NetworkServiceStatus («Wrapper») | Navigation Constraints: |
| | | Tagged Values: IsWatchPoint = True; isIdentifier = True |
| Name: Type: Aggregation | NetworkService («Wrapper») | Navigation Constraints: Tagged Values: |
| Name: | Network_Facility_Item | Navigation Constraints: |

| Type: Aggregation | («Transactional») | Tagged Values: |
|-------------------------|--|--|
| Name: Type: Aggregation | Absolute_Reporting_Data («Transactional») | Navigation Constraints: Tagged Values: |

C.5.21 Runway_Approach_Di rection_Assoc

The Runway_Approach_Direction Transactional Artifact captures information about the association between a runway (a facility) and an approach-direction (a control-feature that specifies approach directional details for takeoff and landing).

oclConstructionSequence

```
Context Runway Approach Direction Assoc
let step1ReadPlan1 = Tuple{sourceAttr = self.RunwayApproachDirectionAssociation.approach-direction-id, targetAttr =
self.ApproachDirection.approach-direction-id}
let step1ReadSeg = Sequence{ step1ReadPlan1}
let step1 = Tuple{source = self.RunwayApproachDirectionAssociation, target = self.ApproachDirection, multiplicity = 1, rdSeq = step 1
ReadSeq}
let step2ReadPlan 1 = Tuple{sourceAttr = self.ApproachDirection.approach-direction-id, targetAttr = self.ControlFeature.control-
feature-id}
let step2ReadSeq = Sequence{ step2ReadPlan1}
let step2 = Tuple{source = self.ApproachDirection, target = self.ControlFeature, multiplicity = 1, rdSeq = step2ReadSeq}
let step3ReadPlan 1 = Tuple{sourceAttr = self.ControlFeature.control-feature-id, targetAttr = self.Feature.feature-id}
let step3ReadSeq = Sequence{ step3ReadPlan1}
let step3 = Tuple{source = self.ControlFeature, target = self.Feature, multiplicity = 1, rdSeq = step3ReadSeq}
let step4ReadPlan 1 = Tuple{sourceAttr = self.Feature.feature-id, targetAttr = self.ObjectItem.object-item-id}
let step4ReadSeq = Sequence{ step4ReadPlan1}
let step4 = Tuple{source = self.Feature, target = self.ObjectItem, multiplicity = 1, rdSeq = step4ReadSeq}
let step5ReadPlan 1 = Tuple{sourceAttr = self.ObjectItem.object-item-id, targetAttr = self.Facility.facility-id}
let step5ReadSeq = Sequence{ step5ReadPlan1}
let step5 = Tuple{source = self.ObjectItem, target = self.Facility, multiplicity = 1, rdSeq = step5ReadSeq}
let step6ReadPlan 1 = Tuple{sourceAttr = self.Facility.facility.id, targetAttr = self.Runway.runway-id}
let step6ReadSeq = Sequence{ step6ReadPlan1}
let step6 = Tuple{source = self.Facility, target = self.Runway, multiplicity = 1, rdSeq = step6ReadSeq}
let step7ReadPlan 1 = Tuple{sourceAttr = self.RunwayApproachDirectionAssociation.runway-id, targetAttr = self.Runway.runway-id}
let step7ReadSeg = Seguence{ step7ReadPlan1}
let step7 = Tuple{source = self.RunwayApproachDirectionAssociation, target = self.Runway, multiplicity = 1, rdSeq = step7ReadSeq}
let constructionSequence = Sequence{self.RunwayApproachDirectionAssociation, step1, step2, step3, step4, step5, step6, step7}
```

Enclosing Transactional: Runway Approach Direction Assoc

| Subtented (Enclosed) Element | Constraints and Tagged Values |
|---|---|
| RunwayApproachDirection Association («Wrapper») | Navigation Constraints: |
| / issociation («Triapper») | Tagged Values: |
| | isIdentifier = True; isWatchPoint = True |
| ObjectItem (#Wranners) | Navigation Constraints: |
| Objectiteiii («Wrapper») | Feature_Enforced_ObjectIte m: |
| | inv: self.ObjectItem.object-item-category-code='FE' |
| | Tagged Values: |
| Facility («Wrapper») | Navigation Constraints: |
| , , , , , | Ru nway_Enforced_Facility: |
| | inv: self.Facility.Facility-category-code='RU NWAY' |
| | Tagged Values: |
| Footure («Wrapper») | Navigation Constraints: |
| reature («wrapper») | Control Feature_Enforced_Feature: |
| | inv: self. Feature.Feature-category-code='CF' |
| | Tagged Values: |
| Control Feature | Navigation Constraints: |
| («Wrapper») | Approach Di rection_Enforced_ControlFeature: |
| | inv: self.Control Feature.control-Feature-category-code='APPRDR' |
| | Tagged Values: |
| ApproachDirection | Navigation |
| («Wrapper») | |
| | Constraints: |
| | Tagged Values: |
| Runway («Wrapper») | Navigation |
| | Navigation |
| | Constraints: |
| | Tagged Values: |
| Runway_Item | Navigation |
| («Transactional») | Constraints: |
| | Tagged Values: |
| | Association («Wrapper») ObjectItem («Wrapper») Facility («Wrapper») Control Feature («Wrapper») ApproachDirection («Wrapper») Runway («Wrapper») |

| Name: Type: Aggregation | ApproachDirection_Item («Transactional») | Navigation Constraints: Tagged Values: |
|-------------------------|--|---|
| Name: Type: Aggregation | | Navigation Constraints: Facility_Enforced_ObjectItem: inv: self.ObjectItem.object-item-category-code=' FA' Tagged Values: |

C.5.22 Runway_Item

The Runway_Item Transactional Artifact captures information about an individually identified instance of a Runway which can be utilized to assess the capabilities of the individual facility for aircraft landing and take-off.

Runway_Approach_Direction_Assoc is a support transactional of Transactional Artifact Runway_Approach_Direction_Assoc.

oclConstructionSequence

Context Runway_Item

```
let step1ReadPlan1 = Tuple{sourceAttr = self.Runway.runway-id, targetAttr = self.Facility.facility-id}
```

let step1ReadSeg = Sequence{ step1ReadPlan1}

let step1 = Tuple{source = self.Runway, target = self.Facility, multiplicity = 1, rdSeq = step1ReadSeq}

let step2ReadPlan1 = Tuple{sourceAttr = self.Facility.facility-id, targetAttr = self.ObjectItem.object-item-id}

let step2ReadSeq = Sequence{ step2ReadPlan1}

let step2 = Tuple{source = self.Facility, target = self.ObjectItem, multiplicity = 1, rdSeq = step2ReadSeq}

let constructionSequence = Sequence{self.Runway, step1, step2}

Enclosing Transactional: Runway_Item

| Connector | Subtented (Enclosed) Element | Constraints and Tagged Values |
|-------------------|---------------------------------|---|
| Name: Identifier | Runway («Wrapper») | Navigation Constraints: |
| Type: Aggregation | | Tagged Values: |
| | | isIdentifier = True |
| Name | Facility («)M/rannar») | Navigation Constraints: |
| Name: | Facility («Wrapper») | Ru nway_Enforced_Facility: |
| Type: Aggregation | | inv: self.Facility.Facility-category-code='RU NWAY' |
| | | Tagged Values: |
| Name: | ObjectItom («Wrappor») | Navigation Constraints: |
| | ObjectItem («Wrapper») | Facility_Enforced_ObjectItem: |
| Type: Aggregation | | inv: self.ObjectItem.object-item-category-code='FA' |

| | Tagged Values: |
|--|----------------|

C.6 GeographicFeature

C.6.1 GeographicFeature_Item

The GeographicFeature_Item Transactional Artifact captures information about an individually identified instance of feature describing terrain characteristics to which military significance is attached. The information maintained in this transactional concerns characteristics of the surface such as its type, hardness, and composition, and terrain characteristics such as the vegetation cover or whether it is hilly or flat.

oclConstructionSequence

Context GeographicFeature Item

```
let step1ReadPlan 1 = Tuple{sourceAttr = self.GeographicFeature.geographic-feature-id, targetAttr = self.Feature.feature-id}
let step1ReadSeq = Sequence{ step1ReadPlan1}
let step1 = Tuple{source = self.GeographicFeature, target = self.Feature, multiplicity = 1, rdSeq = step1ReadSeq}
let step2ReadPlan 1 = Tuple{sourceAttr = self.Feature.feature-id, targetAttr = self.ObjectItem.object-item-id}
let step2ReadSeq = Sequence{ step2ReadPlan1}
let step2 = Tuple{source = self.Feature, target = self.ObjectItem, multiplicity = 1, rdSeq = step2ReadSeq}
let step3ReadPlan1 = Tuple{sourceAttr = self.ObjectItem.object-item-id, targetAttr = self.ObjectItemAlias.object-item-id}
let step3ReadSeq = Sequence{ step3ReadPlan1}
let step3 = Tuple{source = self.ObjectItem, target = self.ObjectItemAlias, multiplicity = 0.. 1, rdSeq = step3ReadSeq}
let constructionSequence = Sequence{self.GeographicFeature, step1, step2, step3}
```

Enclosing Transactional: GeographicFeature_Item

| Connector | Subtented (Enclosed) Element | Constraints and Tagged Values |
|-----------|---------------------------------|-------------------------------|
| Name: | ObjectItem («Wrapper») | Navigation Constraints: |

| Type: Aggregation | | Feature_Enforced_ObjectItem: inv: self.ObjectItem.object-item-category-code='FE' |
|-------------------|-------------------------------|--|
| | | Tagged Values: |
| Name: | ObjectItemAlias («Wrapper») | Navigation Constraints: |
| Type: Aggregation | | Tagged Values: |
| Name: Identifier | GeographicFeature («Wrapper») | Navigation Constraints: |
| Type: Aggregation | | Tagged Values: isIdentifier = True |
| Name: | Feature («Wrapper») | Navigation Constraints: |
| Type: Aggregation | | GeographicFeature_Enforced_Feature: |
| | | inv: self.Feature.Feature-category-code='GF' |
| | | Tagged Values: |

C.6.2 GeographicFeature_Item_Type

The GeographicFeature_Item_Type Transactional Artifact captures information about the perceived classification of a specific geographic-feature-item as a specific geographic-feature-type. This transactional encloses the Absolute Reporting Data Transactional Artifact in which information about the type classification is captured.

self.feature-id = self.GeographicFeature | Item.GeographicFeature.geographic-feature-id

Context Feature, inv Feature GeographicFeature Item:

oclConstructionSequence

```
Context GeographicFeature_Item_Type
let step1 ReadPlan 1 = Tuple{sourceAttr = self.ObjectItemType.reporting-data-id, targetAttr =
self.Absolute_Reporting_Data.reporting-data-absolute-timing-reporting-data-id}
let step1ReadSeg = Seguence{ step1ReadPlan1}
let step1 = Tuple{source = self.ObjectItemType, target = self.Absolute Reporting Data, multiplicity = 1, rdSeq = step 1 ReadSeq}
let step2ReadPlan 1 = Tuple{sourceAttr = self.ObjectItemType.object-type-id, targetAttr = self.ObjectType.object-type-id}
let step2ReadSeg = Seguence{ step2ReadPlan1}
let step2 = Tuple{source = self.ObjectItemType, target = self.ObjectType, multiplicity = 1, rdSeq = step2ReadSeq}
let step3ReadPlan 1 = Tuple{sourceAttr = self.ObjectType.object-type-id, targetAttr = self.FeatureType.feature-type-id}
let step3ReadSeq = Sequence{ step3ReadPlan1}
let step3 = Tuple{source = self.ObjectType, target = self.FeatureType, multiplicity = 1, rdSeq = step3ReadSeq}
let step4ReadPlan1 = Tuple{sourceAttr = self.FeatureType.feature-type-id, targetAttr = self.GeographicFeature_Type.geographic-feature-type-id, targetAttr = self.GeographicFeature_Type.geographic-feature-type-id, targetAttr = self.GeographicFeature_Type.geographic-feature-type-id, targetAttr = self.GeographicFeature_Type.geographic-feature-type-id, targetAttr = self.GeographicFeature_Type.geographicFeature-type-id, targetAttr = self.GeographicFeature-type-id, target
id}
let step4ReadSeq = Sequence{ step4ReadPlan1}
let step4 = Tuple{source = self.FeatureType, target = self.GeographicFeature Type, multiplicity = 1, rdSeq = step4ReadSeq}
let step5ReadPlan1 = Tuple{sourceAttr = self.ObjectItemType.object-item-id, targetAttr = self.ObjectItem.object-item-id}
let step5ReadSeg = Seguence{ step5ReadPlan1}
let step5 = Tuple{source = self.ObjectItemType, target = self.ObjectItem, multiplicity = 1, rdSeq = step5ReadSeq}
let step6ReadPlan 1 = Tuple{sourceAttr = self.ObjectItem.object-item-id, targetAttr = self.Feature.feature-id}
let step6ReadSeg = Seguence{ step6ReadPlan1}
let step6 = Tuple{source = self.ObjectItem, target = self.Feature, multiplicity = 1, rdSeq = step6ReadSeq}
let step7ReadSeq = Sequence{ step7ReadPlan1}
let step7 = Tuple{source = self.Feature, target = self.GeographicFeature | Item, multiplicity = 1, rdSeq = step7ReadSeq}
let constructionSequence = Sequence{self.ObjectItemType, step1, step2, step3, step4, step5, step6, step7}
```

Enclosing Transactional: Geographic Feature Item Type

Enclosed artifacts are presented in the following table along with any contraints governing their inclusion in the

aggregation or mashaling of data through the transaction:

| Connector | Subtented (Enclosed) Element | Constraints and Tagged Values |
|--|---|--|
| Name: Type: Aggregation | GeographicFeature_Item («Transactional») | Navigation Constraints: |
| Name: Type: Aggregation | Feature («Wrapper») | Tagged Values: Navigation Constraints: GeographicFeature_Item_Enforced_Feature: inv: self.Feature.Feature-category-code='GF' |
| Name: Type: Aggregation | GeographicFeature_Type («Transactional») | Tagged Values: Navigation Constraints: Tagged Values: |
| Name: Type: Aggregation | ObjectItem («Wrapper») | Navigation Constraints: Feature_Enforced_ObjectItem: inv: self.ObjectItem .object-item-category-code='FE' |
| Name: Type: Aggregation | ObjectType («Wrapper») | Tagged Values: Navigation Constraints: FeatureType_Enforced_ObjectType: inv: self.ObjectType.object-type-category-code='FE' Tagged Values: |
| Name: Type: Aggregation | FeatureType («Wrapper») | Tagged Values: Navigation Constraints: GeographicFeature_Type_Enforced_FeatureType: inv: self.FeatureType.feature-type-categorycode='GF' Tagged Values: |
| Name: Identifier Watch Point Type: Aggregation | ObjectItemType («Wrapper») | Navigation Constraints: Tagged Values: IsWatchPoint = True; isIdentifier = True |
| Name: Type: Aggregation | Absolute_Reporting_Data («Transactional») | Navigation Constraints: Tagged Values: |

C.6.3 GeographicFeature_Position

The GeographicFeature _Position Transactional Artifact captures information about the association of a geographic-feature to a location so that the geographic position of the geographic-feature can be specified. This transactional encloses the Location _Composite Transactional Artifact to support the specification of the location in geometrical terms. This transactional also encloses the Absolute_Reporting_Data Transactional Artifact in which information about the location association is captured.

oclConstructionSequence

Context GeographicFeature Position

```
let step1ReadPlan1 = Tuple{sourceAttr = self.ObjectItemLocation.location-id, targetAttr = self.Location Composite.location-id}
let step1ReadSeg = Seguence{ step1ReadPlan1}
let step1 = Tuple{source = self.ObjectItemLocation, target = self.Location_Composite, multiplicity = 1, rdSeq = step 1 ReadSeq}
let step2ReadPlan1 = Tuple{sourceAttr = self.ObjectItemLocation.reporting-data-id, targetAttr = self.Absolute Reporting Data.reporting-
data-absolute-timing-reporting-data-id}
let step2ReadSeq = Sequence{ step2ReadPlan1}
let step2 = Tuple{source = self.ObjectItemLocation, target = self.Absolute_Reporting_Data, multiplicity = 1, rdSeq = step2ReadSeq}
let step3ReadPlan1 = Tuple{sourceAttr = self.ObjectItemLocation.object-item-id, targetAttr = self.ObjectItem.object-item-id}
let step3ReadSeg = Seguence{ step3ReadPlan1}
let step3 = Tuple{source = self.ObjectItemLocation, target = self.ObjectItem, multiplicity = 1, rdSeq = step3ReadSeq}
let step4ReadPlan 1 = Tuple{sourceAttr = self.ObjectItem.object-item-id, targetAttr = self.Feature.feature-id}
let step4ReadSeq = Sequence{ step4ReadPlan1}
let step4 = Tuple{source = self.ObjectItem, target = self.Feature, multiplicity = 1, rdSeq = step4ReadSeq}
let step5ReadPlan 1 = Tuple{sourceAttr = self.Feature.feature-id, targetAttr = self.GeographicFeature_Item.geographic-feature-id}
let step5ReadSeg = Seguence{ step5ReadPlan1}
let step5 = Tuple{source = self.Feature, target = self.GeographicFeature | Item, multiplicity = 1, rdSeq = step5ReadSeq}
let constructionSequence = Sequence{self.ObjectItemLocation, step1, step2, step3, step4, step5}
```

Enclosing Transactional: Geographic Feature Position

| Connector | Subtented (Enclosed) Element | Constraints and Tagged Values |
|-------------------------|---|--|
| Name: Type: Aggregation | GeographicFeature_Item («Transactional») | Navigation Constraints: Tagged Values: |

| Name: Type: Aggregation | ObjectItem («Wrapper») | Navigation Constraints: Feature_Enforced_ObjectItem: inv: self.ObjectItem .object-item-category-code='FE' |
|---|---|--|
| | | Tagged Values: |
| Name: Type: Aggregation | Location_Composite («Transactional») | Navigation Constraints: Tagged Values: |
| Name: Type: Aggregation | Feature («Wrapper») | Navigation Constraints: GeographicFeature_Item_Enforced_Feature: inv: self.Feature.Feature-category-code='GF' Tagged Values: |
| Name: Identifier WatchPoint Type: Aggregation | ObjectItemLocation («Wrapper») | Navigation Constraints: Tagged Values: isIdentifier = True; isWatchPoint = True |
| Name: Type: Aggregation | Absolute_Reporting_Data («Transactional») | Navigation Constraints: Tagged Values: |

C.6.4 GeographicFeature Status

The GeographicFeature_Status Transactional Artifact captures information about the condition or status of a specific geographic feature. The status information captured pertains to the surface of the geographic feature, in terms of whether it is liquid or solid, and whether or not it contains mines. These are captured in three subtypes of geographic-feature status: Liquid_Body_Status, Liquid_Surface_Status and Solid_Surface_Status. This transactional also encloses the Absolute Reporting Data Transactional Artifact in which information about the status report is captured.

oclConstructionSequence

Context GeographicFeature Status

let step1 ReadPlan 1 = Tuple{sourceAttr = self.GeographicFeatureStatus.geographic-feature-status-id, targetAttr = self.ObjectItemStatus.object-item-id}

 $let step 1 \ ReadPlan 2 = Tuple \{ source Attr = self. Geographic Feature Status. object-item-status-index, target Attr = self. Object item Status. object-item-status-index \}$

let step1ReadSeq = Sequence{ step1ReadPlan1, step1ReadPlan2}

let step1 = Tuple{source = self.GeographicFeatureStatus, target = self.ObjectItemStatus, multiplicity = 1, rdSeq = step 1 ReadSeq}

 $let\ step 2 Read Plan 1 = Tuple \{source Attr = self. Object I tem Status. reporting-data-id,\ target Attr = self. Object I tem Status. reporting-data-id,$

 $self. Absolute_Reporting_Data.reporting-data-absolute-timing-reporting-data-id\}$

let step2ReadSeq = Sequence{ step2ReadPlan1}

let step2 = Tuple{source = self.ObjectItemStatus, target = self.Absolute_Reporting_Data, multiplicity = 1, rdSeq = step2ReadSeq}

 $let step 3 Read Plan 1 = Tuple \{source Attr = self. Object I tem Status. object-item-id, target Attr = self. Object I tem-id \}$

let step3ReadSeq = Sequence{ step3ReadPlan1}

let step3 = Tuple{source = self.ObjectItemStatus, target = self.ObjectItem, multiplicity = 1, rdSeq = step3ReadSeq}

let step4ReadPlan 1 = Tuple{sourceAttr = self.GeographicFeatureStatus.geographic-feature-status-id, targetAttr = self.LiquidSurfaceStatus.liquid-surface-status-id}

let step4ReadPlan2 = Tuple{sourceAttr = self.GeographicFeatureStatus.object-item-status-index, targetAttr = self.LiquidSurfaceStatus.object-item-status-index}

let step4ReadSeq = Sequence{ step4ReadPlan1, step4ReadPlan2}

let step4 = Tuple{source = self.GeographicFeatureStatus, target = self.LiquidSurfaceStatus, multiplicity = 1, rdSeq = step4ReadSeq}

let step5ReadPlan 1 = Tuple{sourceAttr = self.GeographicFeatureStatus.geographic-feature-status-id, targetAttr = self.LiquidBodyStatus.liquid-body-status-id}

let step5ReadPlan2 = Tuple{sourceAttr = self.GeographicFeatureStatus.object-item-status-index, targetAttr = self.LiquidBodyStatus.object-item-status-index}

let step5ReadSeq = Sequence{ step5ReadPlan1, step5ReadPlan2}

let step5 = Tuple{source = self.GeographicFeatureStatus, target = self.LiquidBodyStatus, multiplicity = 1, rdSeq = step5ReadSeq}

let step6ReadPlan 1 = Tuple{sourceAttr = self.GeographicFeatureStatus.geographic-feature-status-id, targetAttr = self.SolidSurfaceStatus.solid-surface-status-id}

let step6ReadPlan2 = Tuple{sourceAttr = self.GeographicFeatureStatus.object-item-status-index, targetAttr = self.SolidSurfaceStatus.object-item-status-index}

let step6ReadSeq = Sequence{ step6ReadPlan1, step6ReadPlan2}

let step6 = Tuple{source = self.GeographicFeatureStatus, target = self.SolidSurfaceStatus, multiplicity = 0. .1, rdSeq = step6ReadSeq}

let constructionSequence = Sequence{self.GeographicFeatureStatus, step1, step2, step3, step4, step5, step6}

Enclosing Transactional: GeographicFeature_Status

| Connector | Subtented (Enclosed) Element | Constraints and Tagged Values |
|----------------------------|------------------------------------|--|
| Name: | SolidSurfaceStatus | Navigation Constraints: |
| Type: Aggregation | («Wrapper») | GeographicFeatureStatus_Discriminator_SolidSurfaceStatus: |
| | | inv: self.GeographicFeatureStatus.geographic-Feature- status-category-code='SLDSRF' |
| | | Tagged Values: |
| Name: WatchPoint | ObjectItemStatus («Wrapper») | Navigation Constraints: |
| Type: Aggregation | | Tagged Values: isWatchPoint = True |
| Name: Identifier | GeographicFeatureStatus | Navigation Constraints: |
| Type: Aggregation | " | Tagged Values: isIdentifier = True |
| Name: Type: Aggregation | Liquid BodyStatus («Wrapper») | Navigation Constraints: GeographicFeatureStatus_Discriminator_Liquid BodyStatus: inv: self.GeographicFeatureStatus.geographic-feature- status-category-code='LQDBDY' |
| | | Tagged Values: |
| Name: Type: Aggregation | LiquidSurfaceStatus («Wrapper») | Navigation Constraints: GeographicFeatureStatus_Discriminator_LiquidSurfaceStatus: inv: self.GeographicFeatureStatus.geographic-feature- status-category-code='LQDSRF' |
| | | Tagged Values: |
| Name: Type: Aggregation | ObjectItem («Wrapper») | Navigation Constraints: GeographicFeature_Enforced_ObjectItem: inv: self.ObjectItem.object-item-category-code='FE' Tagged Values: |

| Name: Type: Aggregation | Absolute_Reporting_Data («Transactional») | Navigation Constraints: Tagged Values: |
|----------------------------|---|--|
| Name: Type: Aggregation | GeographicFeature_Item («Transactional») | Navigation Constraints: Tagged Values: |

C.6.5 GeographicFeature_Type

The GeographicFeature_Type Transactional Artifact captures information about a type of permanent and durable natural feature, and describes terrain characteristics to which military significance is attached.

oclConstructionSequence

Context GeographicFeature_Type

let step1 ReadPlan 1 = Tuple{sourceAttr = self.GeographicFeatureType.geographic-feature-type-id, targetAttr = self.FeatureType.feature-type-id}

let step1ReadSeq = Sequence{ step1ReadPlan1}

let step1 = Tuple{source = self.GeographicFeatureType, target = self.FeatureType, multiplicity = 1, rdSeq = step 1 ReadSeq}

let step2ReadPlan 1 = Tuple{sourceAttr = self.FeatureType.feature-type-id, targetAttr = self.ObjectType.object-type-id}

let step2ReadSeq = Sequence{ step2ReadPlan1}

let step2 = Tuple{source = self.FeatureType, target = self.ObjectType, multiplicity = 1, rdSeq = step2ReadSeq}

let constructionSequence = Sequence{self.GeographicFeatureType, step1, step2}

Enclosing Transactional: GeographicFeature_Type

| Connector | Subtented (Enclosed) Element | Constraints and Tagged Values |
|------------------------------------|--------------------------------------|---|
| Name: Identifier Type: Aggregation | GeographicFeatureType («Wrapper») | Navigation Constraints: Tagged Values: |
| | | isIdentifier = True |
| Name: Type: Aggregation | ObjectType («Wrapper») | Navigation Constraints: FeatureType_Enforced_ObjectType: inv: self.ObjectType.object-type-category-code='FE' |
| | | Tagged Values: |
| Name: Type: Aggregation | FeatureType («Wrapper») | Navigation Constraints: GeographicFeatureType_Enforced_FeatureType: inv: self.FeatureType.feature-type-category-code='GF' |
| | | Tagged Values: |

C.7 Holding

C.7.1 Holding_Transfer

The Holding_Transfer Transactional Artifact captures information about the quantities of each specific object-type that are expected to be added to, or subtracted from, a Holding. This transactional also encloses the Absolute_Reporting_Data Transactional Artifact in which information about the holding report is captured.

self.reporting-data-id = self.Absolute_Reporting_Data.ReportingData.reporting-data-id

Context HoldingTransfer, inv HoldingTransfer_Absolute_Reporting_Data:

self.object-item-id = self.Holding.Holding.object-item-id and self.object-type-id = self.Holding.Holding.object-type-id and self.holding-index = self.Holding.Holding.holding-index

Context HoldingTransfer, inv HoldingTransfer Holding:

self.holding-transfer-corresponding-object-item-id = self.ObjectItem.object-item-id

Context HoldingTransfer, inv HoldingTransfer_ObjectItem:

oclConstructionSequence Context Holding_Transfer

```
let step1ReadPlan1 = Tuple{sourceAttr = self.HoldingTransfer.object-item-id, targetAttr = self.Holdings.object-item-id} let step1ReadPlan2 = Tuple{sourceAttr = self.HoldingTransfer.object-type-id, targetAttr = self.Holdings.object-type-id} let step1ReadPlan3 = Tuple{sourceAttr = self.HoldingTransfer.holding-index, targetAttr = self.Holdings.holding-index} let step1ReadSeq = Sequence{ step1ReadPlan1, step1ReadPlan2, step1ReadPlan3} let step1 = Tuple{source = self.HoldingTransfer, target = self.Holdings, multiplicity = 1, rdSeq = step1ReadSeq} let step2ReadPlan1 = Tuple{sourceAttr = self.HoldingTransfer.reporting-data-id, targetAttr = self.Absolute_Reporting_Data.reporting-data-absolute-timing-reporting-data-id} let step2ReadSeq = Sequence{ step2ReadPlan1} let step2 = Tuple{source = self.HoldingTransfer, target = self.Absolute_Reporting_Data, multiplicity = 1, rdSeq = step2ReadSeq} let step3ReadPlan1 = Tuple{sourceAttr = self.HoldingTransfer.holding-transfer-corresponding-object-item-id, targetAttr = self.ObjectItem.object-item-id} let step3ReadSeq = Sequence{ step3ReadPlan1} let step3ReadSeq = Sequence{ step3ReadPlan1} let step3 = Tuple{source = self.HoldingTransfer, target = self.ObjectItem, multiplicity = 0..1, rdSeq = step3ReadSeq} let constructionSequence = Sequence{self.HoldingTransfer, step1, step2, step3}
```

Enclosing Transactional: Holding Transfer

| Connector | Subtented (Enclosed) Element | Constraints and Tagged Values |
|-----------|------------------------------|--------------------------------------|

| Name: Type: Aggregation | Holdings («Transactional») | Navigation Constraints: Tagged Values: |
|---|---|---|
| Name: Type: Aggregation | ObjectItem («Wrapper») | Navigation Constraints: Tagged Values: |
| Name: Identifier WatchPoint Type: Aggregation | HoldingTransfer («Wrapper») | Navigation Constraints: Tagged Values: isIdentifier = True; isWatchPoint = True |
| Name: Type: Aggregation | Absolute_Reporting_Data («Transactional») | Navigation Constraints: Tagged Values: |

C.7.2 Holdings

The Holding Transactional Artifact captures information about the quantities of each specific object-type that is held by, installed in, or included with a specific object-item. This transactional also encloses the Absolute_Reporting_Data Transactional Artifact in which information about the holding report is captured.

oclConstructionSequence

Context Holdings

let step1 ReadPlan 1 = Tuple{sourceAttr = self.Holding.reporting-data-id, targetAttr = self.Absolute_Reporting_Data.reporting-data-absolute-timing-reporting-data-id}

let step1ReadSeq = Sequence{ step1ReadPlan1}

let step1 = Tuple{source = self.Holding, target = self.Absolute Reporting Data, multiplicity = 1, rdSeq = step1 ReadSeq}

let step2ReadPlan1 = Tuple{sourceAttr = self.Holding.object-item-id, targetAttr = self.ObjectItem.object-item-id}

let step2ReadSeg = Sequence{ step2ReadPlan1}

let step2 = Tuple{source = self.Holding, target = self.ObjectItem, multiplicity = 1, rdSeq = step2ReadSeq}

let step3ReadPlan1 = Tuple{sourceAttr = self.Holding.object-type-id, targetAttr = self.ObjectType.object-type-id}

let step3ReadSeq = Sequence{ step3ReadPlan1}

let step3 = Tuple{source = self.Holding, target = self.ObjectType, multiplicity = 1, rdSeq = step3ReadSeq}

let constructionSequence = Sequence{self.Holding, step1, step2, step3}

Enclosing Transactional: Holdings

| Connector | Subtented (Enclosed) Element | Constraints and Tagged Values |
|--|---|--|
| Name: Identifier WatchPoint Type: Aggregation | Holding («Wrapper») | Navigation Constraints: |
| Type: Aggregation | | Tagged Values: |
| | | IsWatchPoint = True; isIdentifier = True |
| Name: Type: Aggregation | ObjectType («Wrapper») | Navigation Constraints: Tagged Values: |
| Name: Type: Aggregation | ObjectItem («Wrapper») | Navigation Constraints: Tagged Values: |
| Name: Type: Aggregation | Absolute_Reporting_Data («Transactional») | Navigation Constraints: Tagged Values: |

C.8 Location

C.8.1 Absolute_Point

The Absolute_Point Transactional Artifact captures information about an individual point specified in absolute terms (i.e. specified with respect to either a standard description of the surface of the earth or an earth-centered cartesian coordinate system). The transactional encloses the Cartesian_Point and Geographic_Point Transactional Artifacts that further refine the point in terms of the applicable coordinate system.

oclConstructionSequence

Context Absolute Point

```
let step1ReadPlan1 = Tuple{sourceAttr = self.AbsolutePoint.absolute-point-id, targetAttr = self.Geographic Point.geographic-point-id}
let step1ReadSeq = Sequence{ step1ReadPlan1}
let step1 = Tuple{source = self.AbsolutePoint, target = self.Geographic Point, multiplicity = 1, rdSeq = step1ReadSeq}
let step2ReadPlan1 = Tuple{sourceAttr = self.AbsolutePoint.absolute-point-id, targetAttr = self.Cartesian Point.cartesian-point-id}
let step2ReadSeq = Sequence{ step2ReadPlan1}
let step2 = Tuple{source = self.AbsolutePoint, target = self.Cartesian_Point, multiplicity = 1, rdSeq = step2ReadSeq}
let step3ReadPlan1 = Tuple{sourceAttr = self.AbsolutePoint.absolute-point-id, targetAttr = self.Point.point-id}
let step3ReadSeq = Sequence{ step3ReadPlan1}
let step3 = Tuple{source = self.AbsolutePoint, target = self.Point, multiplicity = 1, rdSeq = step3ReadSeq}
let step4ReadPlan1 = Tuple{sourceAttr = self.Point.point-id, targetAttr = self.Location.location-id}
let step4ReadSeg = Seguence{ step4ReadPlan1}
let step4 = Tuple{source = self.Point, target = self.Location, multiplicity = 1, rdSeq = step4ReadSeq}
let step 5 Read Plan \ 1 = Tuple \{ source Attr = self. Absolute Point. absolute-point-vertical-distance-id, target Attr = self. Vertical Distance. vertical-distance Point P
distance-id}
let step5ReadSeq = Sequence{ step5ReadPlan1}
let step5 = Tuple{source = self.AbsolutePoint, target = self.VerticalDistance, multiplicity = 0.. 1, rdSeq = step5ReadSeq}
let constructionSequence = Sequence{self.AbsolutePoint, step1, step2, step3, step4, step5}
```

Enclosing Transactional: Absolute Point

| Connector | Subtented (Enclosed) Element | Constraints and Tagged Values |
|-----------|---------------------------------|-------------------------------|
| Name: | Cartesian_Point | Navigation Constraints: |

| Type: Aggregation | («Transactional») | AbsolutePoint_Discriminator_Ca rtesia n_Point: inv:self.AbsolutePoint.absolute-point-category-code='CARIPI' |
|---------------------------------------|---------------------------------------|--|
| | | Tagged Values: |
| Name: Type: Aggregation | Geographic_Point («Transactional») | Navigation Constraints: AbsolutePoint_Discriminator_Geographic_Point: inv: self.Absol utePoint.absolute-point-category-code='GEOGPI' |
| | | Tagged Values: |
| Name: Type: Generalization | GeographicPoint («Wrapper») | Navigation Constraints: Tagged Values: |
| Name: Type: Aggregation | Vertical Distance («Wrapper») | Navigation Constraints: Tagged Values: |
| Name: Type: Aggregation | Location («Wrapper») | Navigation Constraints: Point_Enforced_Location: inv: self.Location.location-category-code=' PT' Tagged Values: |
| Name: Type: Aggregation | Point («Wrapper») | Navigation Constraints: Absol utePoint_Enforced_Point: inv: self.Point.point-category-code='ABS' Tagged Values: |
| Name: Identifier Type: Aggregation | AbsolutePoint («Wrapper») | Navigation Constraints: Tagged Values: isIdentifier = True |

C.8.2 Cartesian_Point

The Cartesian _Point Transactional Artifact is a support transactional for Absolute_Point and captures information about an absolute point that has its position specified in a three-dimensional earth-centered cartesian coordinate system.

oclConstructionSequence

Context Cartesian Point

 $let step1ReadPlan1 = Tuple \\ sourceAttr = self. Cartesian Point. cartesian - point-id, targetAttr = self. Absolute Point. absolute - point-id \\ let step1ReadSeq = Sequence \\ step1ReadPlan1 \\ \}$

let step1 = Tuple{source = self.CartesianPoint, target = self.AbsolutePoint, multiplicity = 1, rdSeq = step1ReadSeq}

let step2ReadPlan 1 = Tuple{sourceAttr = self.AbsolutePoint.absolute-point-id, targetAttr = self.Point.point-id}

let step2ReadSeq = Sequence{ step2ReadPlan1}

let step2 = Tuple{source = self.AbsolutePoint, target = self.Point, multiplicity = 1, rdSeq = step2ReadSeq}

let step3ReadPlan1 = Tuple{sourceAttr = self.Point.point-id, targetAttr = self.Location.location-id}

let step3ReadSeq = Sequence{ step3ReadPlan1}

let step3 = Tuple{source = self.Point, target = self.Location, multiplicity = 1, rdSeq = step3ReadSeq}

let step4ReadPlan 1 = Tuple{sourceAttr = self.AbsolutePoint.absolute-point-vertical-distance-id, targetAttr = self.VerticalDistance.vertical-distance-id}

let step4ReadSeq = Sequence{ step4ReadPlan1}

let step4 = Tuple{source = self.AbsolutePoint, target = self.VerticalDistance, multiplicity = 0.. 1, rdSeq = step4ReadSeq}

let constructionSequence = Sequence{self.CartesianPoint, step1, step2, step3, step4}

Enclosing Transactional: Cartesian Point

| Connector | Subtented (Enclosed) Element | Constraints and Tagged Values |
|-------------------------|---------------------------------|---|
| Name: Identifier | Cartesian Point | Navigation Constraints: |
| Type: Aggregation | («Wrapper») | Tagged Values: isldentifier = True |
| Name: Type: Aggregation | Absol utePoint («Wrapper») | Navigation Constraints: Cartesian Point_Enforced_AbsolutePoint: inv:self.Absol utePoint.absolute-point-category-code='CARTPT' |
| | | Tagged Values: |

| Name: | Point («Wrapper») | Navigation Constraints: |
|-------------------|----------------------|--|
| Type: Aggregation | | AbsolutePoint_Enforced_Point: |
| | | inv: self.Point.point-category-code='ABS' |
| | | Tagged Values: |
| Name: | Location («Wrapper») | Navigation Constraints: |
| | Location ("Trupper") | Point_Enforced_Location: |
| Type: Aggregation | | inv: self.Location.location-category-code='PT' |
| | | Tagged Values: |
| Name: | VerticalDistance | Navigation Constraints: |
| Type: Aggregation | («Wrapper») | |

C.8.3 Cone_Volume

The Cone_Volume Transactional Artifact captures information about a geometric-volume whose boundary is swept by a line that has one fixed point (called the vertex) and another that moves along the path defined by the boarder of a specific surface (called the projected surface).

oclConstructionSequence

Context Cone Volume

let step1ReadPlan1 = Tuple{sourceAttr = self.ConeVolume.cone-volume-vertex-point-id, targetAttr = self.Point_Item.point-id}

let step1ReadSeq = Sequence{ step1ReadPlan1}

let step1 = Tuple{source = self.ConeVolume, target = self.Point Item, multiplicity = 1, rdSeq = step1ReadSeq}

 $let\ step 2 Read Plan 1 = Tuple \{source Attr = self. Cone Volume.cone-volume-defining-surface-id,\ target Attr = self. Surface_item.surface-id\}$

let step2ReadSeq = Sequence{ step2ReadPlan1}

let step2 = Tuple{source = self.ConeVolume, target = self.Surface_Item, multiplicity = 1, rdSeq = step2ReadSeq}

 $let\ step 3 Read Plan 1 = Tuple \{source Attr = self. Cone Volume.cone-volume-id,\ target Attr = self. Geometric Volume.geometric-volume-id\}$

let step3ReadSeq = Sequence{ step3ReadPlan1}

let step3 = Tuple{source = self.ConeVolume, target = self.GeometricVolume, multiplicity = 1, rdSeq = step3ReadSeq}

let step4ReadPlan1 = Tuple{sourceAttr = self.GeometricVolume.geometric-volume-id, targetAttr = self.Location.location-id}

let step4ReadSeq = Sequence{ step4ReadPlan1}

let step4 = Tuple{source = self.GeometricVolume, target = self.Location, multiplicity = 1, rdSeq = step4ReadSeq}

let constructionSequence = Sequence{self.ConeVolume, step1, step2, step3, step4}

Enclosing Transactional: Cone Volume

Enclosed artifacts are presented in the following table along with any contraints governing their inclusion in the aggregation or mashaling of data through the transaction:

| Connector | Subtented (Enclosed) Element | Constraints and Tagged Values |
|-------------------------------|--------------------------------------|--|
| Name: Identifier | ConeVolume | Navigation Constraints: |
| Type: Aggregation | («Wrapper») | Tagged Values: |
| | | isIdentifier = True |
| Name: | Point_Item | Navigation Constraints: |
| Type: Aggregation | («Transactional») | Tagged Values: |
| Name: | GeometricVolu me | Navigation Constraints: |
| Type: Aggregation («Wrapper») | ConeVolume_Enforced_GeometricVolume: | |
| | , , , | inv: self.GeometricVolume.geometric-volu me-category-code='CN' |
| | | Tagged Values: |
| Name: | Location («Wrapper») | Navigation Constraints: |
| Type: Aggregation | | GeometricVolume_Enforced_Location: |
| Type. Aggregation | | inv: self.Location .location-category-code='VL' |
| | | Tagged Values: |
| Name: Type: Aggregation | Surface_Item («Transactional») | Navigation Constraints: |
| Type: Aggregation | | Tagged Values: |

C.8.4 CorridorArea_Surface

The CorrodorArea _Surface Transactional Artifact captures information about a specific surface that is defined by its width and a sequence of points. It is a support transactional used in the Surface_Area Transactional Artifact.

oclConstructionSequence

Context CorridorArea_Surface

let step1ReadPlan1 = Tuple{sourceAttr = self.CorridorArea.corridor-area-centre-line-id, targetAttr = self.Line_ltem.line-id} let step1ReadSeq = Sequence{ step1ReadPlan1}

let step1 = Tuple{source = self.CorridorArea, target = self.Line_Item, multiplicity = 1, rdSeq = step1ReadSeq} let
constructionSequence = Sequence{self.CorridorArea, step1}

Enclosing Transactional: CorridorArea_Surface

| Connector | Subtented (Enclosed) Element | Constraints and Tagged Values |
|------------------------------------|---------------------------------|--|
| Name: Type: Aggregation | Line («Wrapper») | Navigation Constraints: Tagged Values: |
| Name: Identifier Type: Aggregation | CorridorArea («Wrapper») | Navigation Constraints: Tagged Values: isldentifier = True |
| Name: Type: Aggregation | Line_Item («Transactional») | Navigation Constraints: Tagged Values: |

C.8.5 Ellipse_Surface

The Ellipse _Surface Transactional Artifact captures information about a specific planer surface that is defined by three points that establish the origin and the endpoints of the major and minor semi-axis. It is a support transactional used in the Surface Area Transactional Artifact.

oclConstructionSequence

Context Ellipse Surface

```
let step1ReadPlan1 = Tuple{sourceAttr = self.Ellipse.ellipse-centre-point-id, targetAttr = self.Point_Item.point-id}

let step1ReadSeq = Sequence{ step1ReadPlan1}

let step1 = Tuple{source = self.Ellipse, target = self.Point_Item, multiplicity = 3, rdSeq = step1ReadSeq}

let step2ReadPlan1 = Tuple{sourceAttr = self.Ellipse.ellipse-second-conjugate-diameter-point-id, targetAttr = self.Point_Item.point-id}

let step2ReadSeq = Sequence{ step2ReadPlan1}

let step2 = Tuple{source = self.Ellipse, target = self.Point_Item, multiplicity = 3, rdSeq = step2ReadSeq}

let step3ReadPlan1 = Tuple{sourceAttr = self.Ellipse.ellipse-first-conjugate-diameter-point-id, targetAttr = self.Point_Item.point-id}

let step3ReadSeq = Sequence{ step3ReadPlan1}

let step3 = Tuple{source = self.Ellipse, target = self.Point_Item, multiplicity = 3, rdSeq = step3ReadSeq}

let constructionSequence = Sequence{self.Ellipse, step1, step2, step3}
```

Enclosing Transactional: Ellipse_Surface

Enclosed artifacts are presented in the following table along with any contraints governing their inclusion in the aggregation or mashaling of data through the transaction:

| Connector | Subtented (Enclosed) Element | Constraints and Tagged Values |
|-------------------|------------------------------|-------------------------------|
| Name: | Point_Item («Transactional») | Navigation Constraints: |
| Type: Aggregation | | Tagged Values: |
| Name: Identifier | Ellipse («Wrapper») | Navigation Constraints: |
| Type: Aggregation | | Tagged Values: |
| | | isIdentifier = True |

C.8.6 FanArea_Surface

The FanArea _Surface Transactional Artifact captures information about a specific surface that is in the form of a truncated ring sector, lying between and bounded by the rays emanating from the center-point of the ring and having a specified central

angle. It is a support transactional used in the Surface Area Transactional Artifact.

self.fan-area-vertex-point-id = self.Point_Item.Point.point-id

Context FanArea, inv FanArea_Point_Item:

oclConstructionSequence

Context FanArea_Surface

let step1 ReadPlan 1 = Tuple{sourceAttr = self.FanArea.fan-area-vertex-point-id, targetAttr = self.Point_Item.point-id}
let step1ReadSeq = Sequence{ step1ReadPlan1}
let step1 = Tuple{source = self.FanArea, target = self.Point_Item, multiplicity = 1, rdSeq = step1ReadSeq}
let constructionSequence = Sequence{self.FanArea, step1}

Enclosing Transactional: FanArea_Surface

Enclosed artifacts are presented in the following table along with any contraints governing their inclusion in the aggregation or mashaling of data through the transaction:

| Connector | Subtented (Enclosed) Element | Constraints and Tagged Values |
|-------------------|------------------------------|------------------------------------|
| Name: Identifier | Fa nArea («Wrapper») | Navigation Constraints: |
| Type: Aggregation | | Tagged Values: isldentifier = True |
| Name: | Point_Item («Transactional») | Navigation Constraints: |
| Type: Aggregation | | Tagged Values: |

C.8.7 Geographic_Point

The Geographic_Point Transactional Artifact is a support transactional for Absolute_Point and captures information about an absolute point that has its position specified with respect to the 1984 World Geodetic System (WGS 84) ellipsoid.

oclConstructionSequence

Context Geographic_Point

let step1ReadPlan1 = Tuple{sourceAttr = self.GeographicPoint.geographic-point-id, targetAttr = self.AbsolutePoint.absolute-point-id}
let step1ReadSeq = Sequence{ step1ReadPlan1}

let step1 = Tuple{source = self.GeographicPoint, target = self.AbsolutePoint, multiplicity = 1, rdSeq = step1 ReadSeq}

 $let step 2 Read Plan 1 = Tuple \{source Attr = self. Absolute Point. absolute - point-id, target Attr = self. Point. point-id\}$

let step2ReadSeq = Sequence{ step2ReadPlan1}

let step2 = Tuple{source = self.AbsolutePoint, target = self.Point, multiplicity = 1, rdSeq = step2ReadSeq}

let step3ReadPlan1 = Tuple{sourceAttr = self.Point.point-id, targetAttr = self.Location.location-id}

let step3ReadSeg = Sequence{ step3ReadPlan1}

let step3 = Tuple{source = self.Point, target = self.Location, multiplicity = 1, rdSeq = step3ReadSeq}

let step4ReadPlan 1 = Tuple{sourceAttr = self.AbsolutePoint.absolute-point-vertical-distance-id, targetAttr = self.VerticalDistance.vertical-distance-id}

let step4ReadSeq = Sequence{ step4ReadPlan1}

let step4 = Tuple{source = self.AbsolutePoint, target = self.VerticalDistance, multiplicity = 0.. 1, rdSeq = step4ReadSeq}

let constructionSequence = Sequence{self.GeographicPoint, step1, step2, step3, step4}

Enclosing Transactional: Geographic Point

| Connector | Subtented (Enclosed) Element | Constraints and Tagged Values |
|------------------------------------|-----------------------------------|---|
| Name: Type: Aggregation | Vertica lDista nce («Wrapper») | Navigation Constraints: Tagged Values: |
| Name: Type: Aggregation | AbsolutePoint («Wrapper») | Navigation Constraints: GeographicPoint_Enforced_Absol utePoint: inv: self.Absol utePoint.absolute-point-category-code='GEOGPT' Tagged Values: |
| Name: Identifier Type: Aggregation | GeographicPoint («Wrapper») | Navigation Constraints: Tagged Values: isIdentifier = True |
| Name: Type: Aggregation | Point («Wrapper») | Navigation Constraints: AbsolutePoint_Enforced_Point: inv: self.Point. point-category-code='ABS' Tagged Values: |

| Name: | Location («Wrapper») | Navigation Constraints: |
|-------------------|----------------------|---|
| Type: Aggregation | | Point_Enforced_Location: inv: self.Location.location-category-code='PT' |
| | | Tagged Values: |

C.8.8 Geometric_Volume_Item

The Geometric _Volume _Item Transactional Artifact captures information about a specific location that is a three-dimensional bounded space. It has three subtypes; cone, sphere and cylinder. It is a support transactional used in the Location Composite Transactional Artifact.

oclConstructionSequence

Context Geometric_Volume_Item

let step1ReadSeq = Sequence{ step1ReadPlan1}
let step1 = Tuple{source = self.GeometricVolume, target = self.Sphere_Volume, multiplicity = 1, rdSeq = step1 ReadSeq}
let step2ReadPlan1 = Tuple{sourceAttr = self.GeometricVolume.geometric-volume-id, targetAttr = self.Surface_Volume.surface-volume-id}
let step2ReadSeq = Sequence{ step2ReadPlan1}
let step2 = Tuple{source = self.GeometricVolume, target = self.Surface_Volume, multiplicity = 1, rdSeq = step2ReadSeq}
let step3ReadPlan1 = Tuple{sourceAttr = self.GeometricVolume.geometric-volume-id, targetAttr = self.Cone_Volume.cone-volume-id}
let step3ReadSeq = Sequence{ step3ReadPlan1}

let step1ReadPlan1 = Tuple{sourceAttr = self.GeometricVolume.geometric-volume-id, targetAttr = self.Sphere Volume.sphere-volume-id}

let step3 = Tuple{source = self.GeometricVolume, target = self.Cone_Volume, multiplicity = 1, rdSeq = step3ReadSeq} let step4ReadPlan1 = Tuple{sourceAttr = self.GeometricVolume.geometric-volume-id, targetAttr = self.Location.location-id} let step4ReadSeq = Sequence{ step4ReadPlan1}

let step4 = Tuple{source = self.GeometricVolume, target = self.Location, multiplicity = 1, rdSeq = step4ReadSeq} let constructionSequence = Sequence{self.GeometricVolume, step1, step2, step3, step4}

Enclosing Transactional: Geometric Volume Item

| Connector | Subtented (Enclosed) Element | Constraints and Tagged Values |
|------------------------------------|---------------------------------|--|
| Name: Type: Aggregation | ConeVolume («Wrapper») | Navigation Constraints: Tagged Values: |
| Name: Identifier Type: Aggregation | GeometricVolume («Wrapper») | Navigation Constraints: |

| | | isIdentifier = True |
|--------------------------|------------------------------------|--|
| Name: | SphereVolume («Wrapper») | Navigation Constraints: |
| Type: Aggregation | | |
| | | Tagged Values: |
| Name: | SurfaceVolume («Wrapper») | Navigation Constraints: |
| Type: Aggregation | | Tagged Values: |
| Name: | Point_Item («Transactional») | |
| Type: Aggregation | rome_nem («Transactional») | Navigation Constraints: |
| 7,661,489,689,691 | | Tagged Values: |
| Name: | Surface («Wrapper») | Navigation Constraints: |
| Type: Aggregation | | |
| | | Tagged Values: Navigation Constraints: |
| Name: | Location («Wrapper») | GeometricVolume_Enforced_Location: |
| Type: Aggregation | | inv: self. Location. location-category-code='VL' |
| | | Tagged Values: |
| | C. I | Tagged Values: |
| | Sphere_Volume («Transactional») | Navigation Constraints: Geometric_Volu me_Item_Discri minator_Sphere_Volume: |
| Type: Aggregation | (www.aniououonana) | inv: self.GeometricVolume.geometric-Volumecategory-code='SPH |
| | | VOL' |
| | | Tagged Values: |
| Name: | Cone_Volume («Transactional») | Navigation Constraints: |
| Type: Aggregation | _ , | Geometric_Volu me_Item_Discriminator_Cone_Volume: |
| ,, se e | | inv: self.GeometricVolume.geometric-Volumecategory-code='CN' |
| | | Tagged Values: |
| Name: | Surface_Volume | Navigation Constraints: |
| Type: Aggregation | («Transactional») | Geometric_Volume_Item_Discriminator_Surface_V olume: |
| 1,1,50,00,000,000 | · | <pre>inv: self.GeometricVolume.geometric-volumecategory-code='SU RVOL'</pre> |
| | | Tagged Values: |

C.8.9 LinePoint_Item

The LinePoint _Item Transactional Artifact captures information about one of an ordered sequence of points used to define a specific Line. This transactional is a support transactional used in the Line Item Transactional Artifact.

oclConstructionSequence

Context LinePoint Item

```
let step1ReadPlan1 = Tuple{sourceAttr = self.LinePoint.line-point-point-id, targetAttr = self.Point_Item.point-id}
let step1ReadSeq = Sequence{ step1ReadPlan1}
let step1 = Tuple{source = self.LinePoint, target = self.Point_Item, multiplicity = 1, rdSeq = step1 ReadSeq}
let constructionSequence = Sequence{self.LinePoint, step1}
```

Enclosing Transactional: LinePoint Item

| Connector | Subtented (Enclosed) Element | Constraints and Tagged Values |
|-------------------------------------|------------------------------|--|
| Name: Identifier Type: Aggregation | LinePoint («Wrapper») | Navigation Constraints: Tagged Values: isIdentifier = True |
| Name: Type: Aggregation | Point («Wrapper») | Navigation Constraints: Tagged Values: |
| Name: Type: Aggregation | GeographicPoint («Wrapper») | Navigation Constraints: Tagged Values: |
| Name: Type: Aggregation | AbsolutePoint («Wrapper») | Navigation Constraints: Tagged Values: |
| Name: Type: Aggregation | Location («Wrapper») | Navigation Constraints: Tagged Values: |
| Name: Type: Aggregation | Point_Item («Transactional») | Navigation Constraints: |

| | Tagged Values: |
|--|----------------|

C.8.10 Line_Item

The Line_Item Transactional Artifact captures information about a specific location that is defined by two or more points connected by one-dimensional line segments in an ordered sequence. This transactional is a support transactional used in the Location_Composite Transactional Artifact.

oclConstructionSequence

```
Context Line_Item
```

```
let step1ReadPlan1 = Tuple{sourceAttr = self.Line.line-id, targetAttr = self.LinePoint_Item.line-id}
let step1ReadSeq = Sequence{ step1ReadPlan1}
let step1 = Tuple{source = self.Line, target = self.LinePoint_Item, multiplicity = 2..*, rdSeq = step1ReadSeq}
let step2ReadPlan1 = Tuple{sourceAttr = self.Line.line-id, targetAttr = self.Location.location-id}
let step2ReadSeq = Sequence{ step2ReadPlan1}
let step2 = Tuple{source = self.Line, target = self.Location, multiplicity = 1, rdSeq = step2ReadSeq}
let constructionSequence = Sequence{self.Line, step1, step2}
```

Enclosing Transactional: Line Item

| Connector | Subtented (Enclosed) Element | Constraints and Tagged Values |
|-------------------|------------------------------|--|
| Name: | Location («Wrapper») | Navigation Constraints: |
| Type: Aggregation | | Line_Enforced_Location: |
| | | inv: self. Location .location-category-code='LN' |
| | | Tagged Values: |
| Name: Identifier | Line («Wrapper») | Navigation Constraints: |
| Type: Aggregation | | |
| | | Tagged Values: isIdentifier = True |
| Name: | LinePoint_Item | Navigation Constraints: |
| Type: Aggregation | («Transactional») | ivavigation constituints. |
| 77-11.66840.00. | | Tagged Values: |

C.8.11 Location_Composite

The Location _Composite Transactional Artifact captures information about locations with regard to the specification of the geometry that is required to describe operational objects. There are four classes of location: Point, Line, Surface, and Geometric Volume, which are encapsulated in the four Transactional Artifacts (Point_Item, Line_Item, Surface_Item and Geometric Volume Item) that are enclosed in this transactional.

oclConstructionSequence

Context Location Composite

```
let step1ReadPlan1 = Tuple{sourceAttr = self.Location.location-id, targetAttr = self.Surface_Item.surface-id}
let step1ReadSeq = Sequence{ step1ReadPlan1}
let step1 = Tuple{source = self.Location, target = self.Surface_Item, multiplicity = 1, rdSeq = step1ReadSeq}
let step2ReadPlan1 = Tuple{sourceAttr = self.Location.location-id, targetAttr = self.Line_Item.line-id}
let step2ReadSeq = Sequence{ step2ReadPlan1}
let step2 = Tuple{source = self.Location, target = self.Line_Item, multiplicity = 1, rdSeq = step2ReadSeq}
let step3ReadPlan1 = Tuple{sourceAttr = self.Location.location-id, targetAttr = self.Geometric_Volume_Item.geometric-volume-id}
let step3ReadSeq = Sequence{ step3ReadPlan1}
let step3 = Tuple{source = self.Location, target = self.Geometric_Volume_Item, multiplicity = 1, rdSeq = step3ReadSeq}
let step4ReadPlan1 = Tuple{sourceAttr = self.Location.location-id, targetAttr = self.Point_Item.point-id}
let step4ReadSeq = Sequence{ step4ReadPlan1}
let step4 = Tuple{source = self.Location, target = self.Point_Item, multiplicity = 1, rdSeq = step4ReadSeq}
let constructionSequence = Sequence{self.Location, step1, step2, step3, step4}
```

Enclosing Transactional: Location Composite

| Connector | Subtented (Enclosed) Element | Constraints and Tagged Values |
|----------------------------|--------------------------------|--|
| Name: Type: Aggregation | Point_Item («Transactional») | Navigation Constraints: Location_Com posite_Discriminator_Point_Item: inv: self. Location. location-category-code=' PT' |
| | | Tagged Values: |
| Name: | Surface_Item («Transactional») | Navigation Constraints: |
| Type: Aggregation | | Location_Composite_Discriminator_Surface_Item: inv: self. Location. location-category-code='SU RFAC' |
| | | Tagged Values: |

| Name: Identifier | Location («Wrapper») | Navigation Constraints: |
|-------------------|-----------------------------|--|
| Type: Aggregation | | Tagged Values: |
| | | isIdentifier = |
| | | True |
| Name: | Line Itom («Transactional») | Navigation Constraints: |
| | Line_Item («Transactional») | Location_Composite_Discriminator_Line_Item: inv: self. |
| Type: Aggregation | | Location. location-category-code=' LN' |
| | | |
| | | Tagged Values: |
| Name: | Geometric_Volume_Item | Navigation Constraints: |
| Type: Aggregation | («Transactional») | Location_Composite_Discriminator_Geometric_Volume_ |
| 77 35 5 | | Item: |
| | | inv:self.Location .location-category-code='VL' |
| | | Tagged Values: |

C.8.1 2 OrbitArea_Surface

The OrbitArea _Surface Transactional Artifact captures information about a specific surface that is (a) an open rectangular section defined by its width and the distance between the two specific points, and (b) closed by two half-circles with radii equal to half the width, and is positioned left, right or centered with respect to the line formed by the two defining points. It is a support transactional used in the Surface Item Transactional Artifact.

oclConstructionSequence

Context OrbitArea_Surface

```
let step1ReadPlan1 = Tuple{sourceAttr = self.OrbitArea.orbit-area-second-point-id, targetAttr = self.Point_Item.point-id}
let step1ReadSeq = Sequence{ step1ReadPlan1}
let step1 = Tuple{source = self.OrbitArea, target = self.Point_Item, multiplicity = 2, rdSeq = step1ReadSeq}
let step2ReadPlan1 = Tuple{sourceAttr = self.OrbitArea.orbit-area-first-point-id, targetAttr = self.Point_Item.point-id}
let step2ReadSeq = Sequence{ step2ReadPlan1}
let step2 = Tuple{source = self.OrbitArea, target = self.Point_Item, multiplicity = 2, rdSeq = step2ReadSeq}
let constructionSequence = Sequence{self.OrbitArea, step1, step2}
```

Enclosing Transactional: OrbitArea Surface

| Connector | Subtented (Enclosed) Element | Constraints and Tagged Values |
|-------------------|------------------------------|-------------------------------|
| Name: | Point_Item («Transactional») | Navigation Constraints: |
| Type: Aggregation | | Tagged Values: |
| Name: Identifier | OrbitArea («Wrapper») | Navigation Constraints: |
| Type: Aggregation | | Tagged Values: |
| | | isldentifier = True |
| Name: | Line_Item («Transactional») | Navigation Constraints: |
| Type: Aggregation | | Tagged Values: |

C.8.13 Point_Item

The Point_Item Transactional Artifact captures information about a specific location that is defined by a zero-dimensional point. The specification of a Point is either with respect to a frame of reference that is a geodetic system (the model uses the World Geodetic System, 1984) or with respect to another Point. In the first case, the Point is termed an Absolute Point and in the second a relative point. Separate Transactional Artifacts have been defined for both of these cases, and appear on this transactional as support transactionals.

oclConstructionSequence

Context Point Item

```
let step1 ReadPlan 1 = Tuple{sourceAttr = self.Point.point-id, targetAttr = self.Absolute_Point.absolute-point-id}
let step1ReadSeq = Sequence{ step1ReadPlan1}
let step1 = Tuple{source = self.Point, target = self.Absolute_Point, multiplicity = 1, rdSeq = step1 ReadSeq}
let step2ReadPlan 1 = Tuple{sourceAttr = self.Point.point-id, targetAttr = self.Relative_Point.relative-point-id}
let step2ReadSeq = Sequence{ step2ReadPlan1}
let step2 = Tuple{source = self.Point, target = self.Relative_Point, multiplicity = 1, rdSeq = step2ReadSeq}
let step3ReadPlan1 = Tuple{sourceAttr = self.Point.point-id, targetAttr = self.Location.location-id}
let step3ReadSeq = Sequence{ step3ReadPlan1}
let step3 = Tuple{source = self.Point, target = self.Location, multiplicity = 1, rdSeq = step3ReadSeq}
let constructionSequence = Sequence{self.Point, step 1, step2, step3}
```

Enclosing Transactional: Point Item

| Connector | Subtented (Enclosed) Element | Constraints and Tagged Values |
|-------------------------|---------------------------------|--|
| Name: | Location («Wrapper») | Navigation Constraints: |
| Type: Aggregation | | Point_Enforced_Location: |
| | | inv: self.Location .location-category-code=' PT' |
| | | Tagged Values: |
| Name: | GeographicPoint («Wrapper») | Navigation Constraints: |
| Type: Aggregation | | Tagged Values: |
| Name: Type: Aggregation | Cartesian Point («Wrapper») | Navigation Constraints: |

| | | Tagged Values: |
|-------------------------------------|----------------------------|--|
| Name: Identifier Type: Aggregation | Point («Wrapper») | Navigation Constraints: |
| 1 ype: //85/c64/1011 | | Tagged Values: isIdentifier = True |
| Name: Type: Aggregation | RelativePoint («Wrapper») | Navigation Constraints: |
| Type. Aggregation | | Tagged Values: |
| Name: Type: Aggregation | Absol utePoint («Wrapper») | Navigation Constraints: |
| - 1 Per 1 1881 eBarrerr | | Tagged Values: |
| Name: | Relative_Point | Navigation Constraints: |
| Type: Aggregation | («Transactional») | Point_Item_Discriminator_Relative_Point: inv: self.Point.point-category-code='REL' |
| | | Tagged Values: |
| Name: | Absolute_Point | Navigation Constraints: |
| Type: Aggregation | («Transactional») | Point_Item_Discri minator_Absol ute_Point: |
| | | inv: self.Point.point-category-code='ABS' |
| | | Tagged Values: |

C.8.14 Point_Reference

The Point _Reference Transactional Artifact captures information about a specific local frame of reference or Relative Coordinate System specified with respect to the location of three specific Points. A Point Reference is one of two ways (the other is an Object Reference) that a Relative Coordinate System can be defined. This transactional also encloses the Absolute_Reporting_Data Transactional Artifact in which information about the status report is captured.

oclConstructionSequence

let

Context Point_Reference

let step1ReadPlan1 = Tuple{sourceAttr = self.PointReference.point-reference-y-vector-point-id, targetAttr = self.Point.point-id} let step1ReadSeq = Sequence{ step1ReadPlan1}

 $let\ step 1 = Tuple \{ source = self. Point Reference,\ target = self. Point,\ multiplicity = 3,\ rdSeq = step 1 ReadSeq \}$

 $let step 2 Read Plan 1 = Tuple \{source Attr = self. Point Reference. point-reference-x-vector-point-id, target Attr = self. Point Reference-x-vector-point-id, target Attr = self. Point Reference-x-vector$

```
let step2ReadSeq = Sequence{ step2ReadPlan1}
let step2 = Tuple{source = self.PointReference, target = self.Point, multiplicity = 3, rdSeq = step2ReadSeq}
let step3ReadPlan1 = Tuple{sourceAttr = self.PointReference.point-reference-origin-point-id, targetAttr = self.Point.point-id}
let step3ReadSeq = Sequence{ step3ReadPlan1}
let step3 = Tuple{source = self.PointReference, target = self.Point, multiplicity = 3, rdSeq = step3ReadSeq}
let step4ReadPlan1 = Tuple{sourceAttr = self.PointReference.relative-coordinate-system-id, targetAttr = self.RelativeCoordinateSystem.relative-coordinate-system-id}
let step4ReadSeq = Sequence{ step4ReadPlan1}
let step4 = Tuple{source = self.PointReference, target = self.RelativeCoordinateSystem, multiplicity = 1, rdSeq = step4ReadSeq}
let constructionSequence = Sequence{self.PointReference, step1, step2, step3, step4}
```

Enclosing Transactional: Point Reference

Enclosed artifacts are presented in the following table along with any contraints governing their inclusion in the aggregation or mashaling of data through the transaction:

| Connector | Subtented (Enclosed) Element | Constraints and Tagged Values |
|------------------------------------|--|--|
| Name: Type: Aggregation | RelativeCoordi nateSystem («Wrapper») | Navigation Constraints: PointReference_Enforced_RelativeCoordi nateSystem: inv: self. RelativeCoordinateSystem .relative-coordi natesystem- reference-category-code='PNTREF' |
| Name: Identifier Type: Aggregation | PointReference («Wrapper») | Tagged Values: Navigation Constraints: Tagged Values: isIdentifier = True |
| Name: Type: Aggregation | Point («Wrapper») | Navigation Constraints: Tagged Values: |

C.8.15 PolyarcArea_Surface

The PolyarcArea _Surface Transactional Artifact captures information about a specific planar surface that has its boundaries defined by a circular arc and a polygonal segment defined by a specific line whose beginning coincides with the initial point of the arc and whose end coincides with the last point of the arc. It is a support transactional used in the

Surface Item Transactional Artifact.

oclConstructionSequence

Context PolyarcArea_Surface

let step1 ReadPlan 1 = Tuple{sourceAttr = self.PolyarcArea.polyarc-area-bearing-origin-point-id, targetAttr = self.Point_Item.point-id}
let step1ReadSeq = Sequence{ step1ReadPlan1}
let step1 = Tuple{source = self.PolyarcArea, target = self.Point_Item, multiplicity = 1, rdSeq = step1 ReadSeq}
let step2ReadPlan1 = Tuple{sourceAttr = self.PolyarcArea.polyarc-area-defining-line-id, targetAttr = self.Line_Item.line-id}
let step2ReadSeq = Sequence{ step2ReadPlan1}
let step2 = Tuple{source = self.PolyarcArea, target = self.Line_Item, multiplicity = 1, rdSeq = step2ReadSeq}
let constructionSequence = Sequence{self.PolyarcArea, step1, step2}

Enclosing Transactional: PolyarcArea_Surface

Enclosed artifacts are presented in the following table along with any contraints governing their inclusion in the aggregation or mashaling of data through the transaction:

| Connector | Subtented (Enclosed) Element | Constraints and Tagged Values |
|-------------------|------------------------------|------------------------------------|
| Name: | Point_Item («Transactional») | Navigation Constraints: |
| Type: Aggregation | | Tagged Values: |
| Name: Identifier | PolyarcArea («Wrapper») | Navigation Constraints: |
| Type: Aggregation | | Tagged Values: isIdentifier = True |
| Name: | Line_Item («Transactional») | Navigation Constraints: |
| Type: Aggregation | | Tagged Values: |

C.8.16 PolygonArea_Surface

The PolygonArea _Surface Transactional Artifact captures information about a specific planar surface that has its boundaries defined by a specific line forming a closed polygonal path. It is a support transactional used in the Surface _Item Transactional Artifact.

oclConstructionSequence

Context PolygonArea_Surface

let step1ReadPlan1 = Tuple{sourceAttr = self.PolygonArea.polygon-area-bounding-line-id, targetAttr = self.Line_Item.line-id} let step1ReadSeq = Sequence{ step1ReadPlan1} let step1 = Tuple{source = self.PolygonArea, target = self.Line_Item, multiplicity = 1, rdSeq = step1 ReadSeq} let constructionSequence = Sequence{self.PolygonArea, step1}

Enclosing Transactional: PolygonArea_Surface

Enclosed artifacts are presented in the following table along with any contraints governing their inclusion in the aggregation or mashaling of data through the transaction:

| Connector | Subtented (Enclosed) Element | Constraints and Tagged Values |
|---|---------------------------------|---------------------------------------|
| Name: Type: Aggregation | Line («Wrapper») | Navigation Constraints: |
| 7,500 1,880 1 | | Tagged Values: |
| Name: Identifier | PolygonArea («Wrapper») | Navigation Constraints: |
| Type: Aggregation | | Tagged Values: isIdentifier = True |
| Name: Type: Aggregation | Line_Item («Transactional ») | Navigation Constraints: |
| | | Tagged Values: |

C.8.17 Relative_Coordinate_System

The Relative_Coordinate_System Transactional Artifact captures information about a rectangular frame of reference defined by an origin and an x and y axis in the horizontal plane and a z-axis. A relative coordinate system enables the use of a local frame of reference, and may be specified with respect to an arbitrary point, or with respect of the location of an object.

oclConstructionSequence

Context Relative Coordinate System

let step1 ReadPlan 1 = Tuple{sourceAttr = self.RelativeCoordinateSystem.relative-coordinate-system-id, targetAttr = self.Point_Reference.relative-coordinate-system-id}

let step1ReadSeq = Sequence{ step1ReadPlan1}

let step1 = Tuple{source = self.RelativeCoordinateSystem, target = self.Point Reference, multiplicity = 1, rdSeq = step 1 ReadSeq}

 $let\ step 2 ReadPlan\ 1 = Tuple \{source Attr = self. Relative Coordinate System. relative - coordinate - system-id,\ target Attr = self. Relative - Coordinate - System-id,\ target - Coordinate - System-id,\ t$

self.Object Reference.relative-coordinate-system-id}

let step2ReadSeq = Sequence{ step2ReadPlan1}

let step2 = Tuple{source = self.RelativeCoordinateSystem, target = self.Object_Reference, multiplicity = 1, rdSeq = step2ReadSeq}

let constructionSequence = Sequence{self.RelativeCoordinateSystem, step1, step2}

Enclosing Transactional: Relative_Coordinate_System

Enclosed artifacts are presented in the following table along with any contraints governing their inclusion in the aggregation or mashaling of data through the transaction:

| Connector | Subtented (Enclosed) Element | Constraints and Tagged Values |
|------------------------------------|--|---|
| Name: Type: Aggregation | Point_Reference («Transactional») | Navigation Constraints: RelativeCoordinateSystem_Discriminator_Point_Reference: inv: self. RelativeCoordi nateSystem. relative-coordinate-system- reference-category-code='PNTREF' |
| | | Tagged Values: |
| Name: Identifier Type: Aggregation | RelativeCoordi nateSystem («Wrapper») | Navigation Constraints: Tagged Values: isIdentifier = True |
| Name: Type: Aggregation | Object_Reference («Transactional») | Navigation Constraints: RelativeCoordinateSystem_Discriminator_Object_Reference: inv: self. RelativeCoordi nateSystem. relative-coordinate-system- reference-category-code='OBJ REF' |
| | | Tagged Values: |

C.8.18 Relative_Point

The Relative_Point Transactional Artifact captures information about a Point whose position is specified with respect to a relative coordinate system. This permits a specification of geometry in relation to a single point on the Earth. Relative geometry can simplify the specification of local geometry through the use of Cartesian offsets from the known point.

oclConstructionSequence

Context Relative Point

```
let step1ReadPlan1 = Tuple{sourceAttr = self.RelativePoint.relative-coordinate-system-id, targetAttr = self.Relative_Coordinate_System.relative-coordinate-system-id}

let step1ReadSeq = Sequence{ step1ReadPlan1}

let step1 = Tuple{source = self.RelativePoint, target = self.Relative_Coordinate_System, multiplicity = 1, rdSeq = step1 ReadSeq}

let step2ReadPlan1 = Tuple{sourceAttr = self.RelativePoint.relative-point-id, targetAttr = self.Point.point-id}

let step2ReadSeq = Sequence{ step2ReadPlan1}

let step2 = Tuple{source = self.RelativePoint, target = self.Point, multiplicity = 1, rdSeq = step2ReadSeq}

let step3ReadPlan1 = Tuple{sourceAttr = self.Point.point-id, targetAttr = self.Location.location-id}

let step3ReadSeq = Sequence{ step3ReadPlan1}

let step3 = Tuple{source = self.Point, target = self.Location, multiplicity = 1, rdSeq = step3ReadSeq}

let constructionSequence = Sequence{self.RelativePoint, step1, step2, step3}
```

Enclosing Transactional: Relative Point

| Connector | Subtented (Enclosed) Element | Constraints and Tagged Values |
|-------------------------|---|--|
| Name: Type: Aggregation | Relative_Coordinate_System («Transactional») | Navigation Constraints: Tagged Values: |
| Name: Type: Aggregation | Location («Wrapper») | Navigation Constraints: Point_Enforced_Location: inv: self. Location .location-category-code=' PT' |
| Name: | Point («Wrapper») | Tagged Values: Navigation Constraints: |
| Type: Aggregation | | RelativePoint_Enforced_Point: inv: self. Point.point-category-code=' REL' |
| | | Tagged Values: |
| Name: Type: Aggregation | Point_Item («Transactional») | Navigation Constraints: |
| 71- 00 -0 | | Tagged Values: |
| Name: Type: Aggregation | RelativeCoordi nateSystem («Wrapper») | Navigation Constraints: |

| | | Tagged Values: | |
|-------------------|---------------------------|-------------------------|--|
| Name: Identifier | RelativePoint («Wrapper») | Navigation Constraints: | |
| Type: Aggregation | | Tagged Values: | |
| | | isldentifier = True | |

C.8.19 Sphere_Volume

The Sphere_Volume Transactional Artifact captures information about a geometric-volume that has horizontal boundaries defined by the spherical surface determined by the radius and a specific point.

ocl Construction Sequence

Context Sphere Volume

let step1ReadPlan1 = Tuple{sourceAttr = self.SphereVolume.sphere-volume-centre-point-id, targetAttr = self.Point_Item.point-id}
let step1ReadSeq = Sequence{ step1ReadPlan1}
let step1 = Tuple{source = self.SphereVolume, target = self.Point_Item, multiplicity = 1, rdSeq = step1ReadSeq}
let step2ReadPlan1 = Tuple{sourceAttr = self.SphereVolume.sphere-volume-id, targetAttr = self.GeometricVolume.geometric-volume-id}

let step2 = Tuple{source = self.SphereVolume, target = self.GeometricVolume, multiplicity = 1, rdSeq = step2ReadSeq} let step3ReadPlan1 = Tuple{sourceAttr = self.GeometricVolume.geometric-volume-id, targetAttr = self.Location.location-id} let step3ReadSeq = Sequence{ step3ReadPlan1}

let step3 = Tuple{source = self.GeometricVolume, target = self.Location, multiplicity = 1, rdSeq = step3ReadSeq}
let constructionSequence = Sequence{self.SphereVolume, step1, step2, step3}

Enclosing Transactional: Sphere Volume

let step2ReadSeq = Sequence{ step2ReadPlan1}

| Connector | Subtented (Enclosed) Element | Constraints and Tagged Values |
|------------------------------------|------------------------------|--|
| Name: Type: Aggregation | Point_Item («Transactional») | Navigation Constraints: Tagged Values: |
| Name: Identifier Type: Aggregation | SphereVolume («Wrapper») | Navigation Constraints: |

| | | Tagged Values: isIdentifier = True |
|----------------------------|---------------------------------|---|
| Name: Type: Aggregation | GeometricVolu me («Wrapper») | Navigation Constraints: SphereVolume_Enforced_GeometricVolume: inv: self.GeometricVolume.geometric-Volume-category- code='SPHVOL' |
| | | Tagged Values: |
| Name: Type: Aggregation | Location («Wrapper») | Navigation Constraints: GeometricVolu me_Enforced_Location: inv: se If.Location. location-category-code='VL' |
| | | Tagged Values: |

C.8.20 Surface_Item

The Surface _Item Transactional Artifact captures information about any of the seven distinct geometric constructs that are surfaces (two-dimensional locations). Separate Transactional Artifacts have been defined fro each of these surface constructs and are enclosed in this transactional as support transactionals. They include the Transactional Artifacts: CorridorArea_Surface, Ellipse_Surface, FanArea_Surface, OrbitArea_Surface, PolyarcArea_Surface, PolygonArea Surface, and TrackArea Surface.

oclConstructionSequence

Context Surface_Item

```
let step1 ReadPlan 1 = Tuple{sourceAttr = self.Surface.surface-id, targetAttr = self.TrackArea_Surface.track-area-id}
let step1ReadSeq = Sequence{ step1ReadPlan1}
let step1 = Tuple{source = self.Surface, target = self.TrackArea_Surface, multiplicity = 1, rdSeq = step1ReadSeq}
let step2ReadPlan1 = Tuple{sourceAttr = self.Surface.surface-id, targetAttr = self.PolyarcArea_Surface.polyarc-area-id}
let step2ReadSeq = Sequence{ step2ReadPlan1}
let step2 = Tuple{source = self.Surface, target = self.PolyarcArea_Surface, multiplicity = 1, rdSeq = step2ReadSeq}
let step3ReadPlan1 = Tuple{sourceAttr = self.Surface.surface-id, targetAttr = self.PolygonArea_Surface.polygon-area-id}
let step3 = Tuple{source = self.Surface, target = self.PolygonArea_Surface, multiplicity = 1, rdSeq = step3ReadSeq}
let step4ReadPlan 1 = Tuple{sourceAttr = self.Surface.surface-id, targetAttr = self.OrbitArea_Surface.orbit-area-id}
let step4ReadSeq = Sequence{ step4ReadPlan1}
let step4 = Tuple{source = self.Surface, target = self.OrbitArea_Surface, multiplicity = 1, rdSeq = step4ReadSeq}
let step5ReadPlan1 = Tuple{sourceAttr = self.Surface.surface-id, targetAttr = self.FanArea_Surface.fan-area-id}
let step5ReadPlan1 = Tuple{sourceAttr = self.Surface.surface-id, targetAttr = self.FanArea_Surface.fan-area-id}
let step5ReadSeq = Sequence{ step5ReadPlan1}
let step5 = Tuple{source = self.Surface, target = self.FanArea_Surface, multiplicity = 1, rdSeq = step5ReadSeq}
```

```
let step6ReadPlan1 = Tuple{sourceAttr = self.Surface.surface-id, targetAttr = self.Ellipse_Surface.ellipse-id}
let step6ReadSeq = Sequence{ step6ReadPlan1}
let step6 = Tuple{source = self.Surface, target = self.Ellipse_Surface, multiplicity = 1, rdSeq = step6ReadSeq}
let step7ReadPlan1 = Tuple{sourceAttr = self.Surface.surface-id, targetAttr = self.CorridorArea_Surface.corridor-area-id}
let step7ReadSeq = Sequence{ step7ReadPlan1}
let step7 = Tuple{source = self.Surface, target = self.CorridorArea_Surface, multiplicity = 1, rdSeq = step7ReadSeq}
let step8ReadPlan1 = Tuple{sourceAttr = self.Surface.surface-id, targetAttr = self.Location.location-id}
let step8ReadSeq = Sequence{ step8ReadPlan1}
let step8 = Tuple{source = self.Surface, target = self.Location, multiplicity = 1, rdSeq = step8ReadSeq}
let constructionSequence = Sequence{self.Surface, step1, step2, step3, step4, step5, step6, step7, step8}
```

Enclosing Transactional: Surface_Item

| Connector | Subtented (Enclosed) Element | Constraints and Tagged Values |
|----------------------------|--|--|
| Name: Type: Aggregation | OrbitArea_Surface («Transactional») | Navigation Constraints: Surface_Discriminator_OrbitArea_Surface: inv: self.Surface.surface-category-code='ORBIAR' |
| Name: Type: Aggregation | PolygonArea_Surface («Transactional») | Tagged Values: Navigation Constraints: Surface_Discriminator_PolygonArea_Surface: inv: self.Surface.Surface-category-code='PLYGAR' |
| Name: Type: Aggregation | PolyarcArea_Surface («Transactional») | Tagged Values: Navigation Constraints: Surface_Discriminator_Polya rcArea_Surface: inv: self.Surface.Surface-category-code='PLYAAR' |
| Name: Type: Aggregation | Fa nArea («Wrapper») | Tagged Values: Navigation Constraints: Tagged Values: |
| Name: Type: Aggregation | IrackArea_Surface («Transactional») | Navigation Constraints: Surface_Discriminator_IrackArea_Surface: inv: self.Surface.Surface-category-code='IRCKAR' Tagged Values: |

| Name: Type: Aggregation | PolygonArea («Wrapper») | Navigation Constraints: |
|--------------------------|--------------------------|---|
| Type: Aggregation | | Tagged Values: |
| Name: Type: Aggregation | CorridorArea («Wrapper») | Navigation Constraints: |
| Type: Aggregation | | Tagged Values: |
| Name: | Location («Wrapper») | Navigation Constraints: |
| Type: Aggregation | | Surface_Enforced_Location: |
| 7. 55 5 | | inv: self. Location .location-category-code='SU RFAC' |
| | | Tagged Values: |
| Name: | OrbitArea («Wrapper») | |
| Type: Aggregation | | Navigation Constraints: |
| . Aber v. 981 e Batton | | Tagged Values: |
| Name: | Polya rcArea («Wrapper») | |
| Type: Aggregation | | Navigation Constraints: |
| | | Tagged Values: |
| Name: Identifier | Surface («Wrapper») | Navigation Constraints: |
| Type: Aggregation | | Tagged Values: |
| | | isIdentifier = True |
| Name: | TrackArea («Wrapper») | Navigation Constraints: |
| Type: Aggregation | | Tagged Values: |
| Name: | Ellipse («Wrapper») | Navigation Constraints: |
| Type: Aggregation | | Tagged Values: |
| | | Navigation Constraints: |
| Name: | Fa nArea_Surface | Surface_Discriminator_Fa nArea_Surface: |
| Type: Aggregation | («Transactional») | inv: self.Surface.surface-category-code='FA' |
| | | Toward Walcons |
| | | Tagged Values: Navigation Constraints: |
| Name: | Ellipse_Surface | Surface_Discriminator_Ellipse_Surface: |
| Type: Aggregation | («Transactional») | inv: self.Surface.surface-category-code='ELLPSE' |
| | | Tagged Values: |
| | | Navigation Constraints: |
| Name: | - («Transactional») | Surface_Discriminator_CorridorArea_Surface: |
| Type: Aggregation | | inv: self.Surface.surface-category-code='CORDAR' |
| | | Tagged Values: |
| | | Tubben values. |

C.8.21 Surface_Volume

The Surface _Volume Transactional Artifact captures information about a geometric-volume that has horizontal boundaries specified by a specific surface.

oclConstructionSequence

Context Surface Volume

let step1ReadPlan1 = Tuple{sourceAttr = self.SurfaceVolume.surface-volume-defining-surface-id, targetAttr
=self.Surface Item.surface-id}

let step1ReadSeq = Sequence{ step1ReadPlan1}

let step2ReadPlan1 = Tuple{sourceAttr = self.SurfaceVolume.surface-volume-id, targetAttr = self.GeometricVolume.geometric-volume-id}

let step2ReadSeq = Sequence{ step2ReadPlan1}

let step2 = Tuple{source = self.SurfaceVolume, target = self.GeometricVolume, multiplicity = 1, rdSeq = step2ReadSeq}

 $let step 3 Read Plan 1 = Tuple \{source Attr = self. Geometric Volume.geometric - volume-id, target Attr = self. Location.location-id \}$

let step3ReadSeq = Sequence{ step3ReadPlan1}

let step3 = Tuple{source = self.GeometricVolume, target = self.Location, multiplicity = 1, rdSeq = step3ReadSeq}

let constructionSequence = Sequence{self.SurfaceVolume, step1, step2, step3}

Enclosing Transactional: Surface Volume

Enclosed artifacts are presented in the following table along with any contraints governing their inclusion in the aggregation or mashaling of data through the transaction:

١

| Connector | Subtented (Enclosed) Element | Constraints and Tagged Values |
|-------------------|---------------------------------|--|
| Name: | Location («Wrapper») | Navigation Constraints: |
| Type: Aggregation | | GeometricVolume_Enforced_Location: inv:self. Location. location-category-code='VL' |
| | | Tagged Values: |
| Name: | GeometricVolume | Navigation Constraints: |
| Type: Aggregation | («Wrapper») | SurfaceVolume_Enforced_GeometricVolume: |
| | | inv: self.GeometricVolume.geometric-volu me-category- code='SURVOL' |
| | | Tagged Values: |
| Name: Identifier | SurfaceVolume («Wrapper») | Navigation Constraints: |
| Type: Aggregation | | Tagged Values: isIdentifier = True |

| Name: | Surface_Item («Transactional») | Navigation Constraints: |
|--------------------------|--------------------------------|-------------------------|
| Type: Aggregation | , | Tagged Values: |

C.8.22 TrackArea_Surface

The TrackArea _Surface Transactional Artifact captures information about a specific planar surface that is rectangular with its length defined by two specific Points, and its width by the sum of the widths to the left and right of the line between the two Points. It is a support transactional used in the Surface Item Transactional Artifact.

oclConstructionSequence

Context TrackArea_Surface

let step1ReadPlan1 = Tuple{sourceAttr = self.TrackArea.track-area-end-point-id, targetAttr = self.Point_Item.point-id}
let step1ReadSeq = Sequence{ step1ReadPlan1}
let step1 = Tuple{source = self.TrackArea, target = self.Point_Item, multiplicity = 2, rdSeq = step1ReadSeq}
let step2ReadPlan1 = Tuple{sourceAttr = self.TrackArea.track-area-begin-point-id, targetAttr = self.Point_Item.point-id}
let step2ReadSeq = Sequence{ step2ReadPlan1}
let step2 = Tuple{source = self.TrackArea, target = self.Point_Item, multiplicity = 2, rdSeq = step2ReadSeq}
let constructionSequence = Sequence{self.TrackArea, step1, step2}

Enclosing Transactional: TrackArea Surface

| Connector | Subtented (Enclosed) Element | Constraints and Tagged Values |
|-------------------------------------|---------------------------------|--|
| Name: Type: Aggregation | Point_Item («Transactional») | Navigation Constraints: Tagged Values: |
| Name: Identifier Type: Aggregation | TrackArea («Wrapper») | Navigation Constraints: Tagged Values: isIdentifier = True |

C.9 Materiel

C.9.1 Consumable_Materiel_Type

The Consumable _Materiel _Type Transactional Artifact captures information about those materiel-types that are expendable classes of supply, such as types of ammunition or types of chemical materials. The information captured in this transactional relates primarily to the packaging and issue of these consumables, but also includes information about the perishability and hazards posed by the type of materiel.

oclConstructionSequence

```
Context Consumable_Materiel_Type
```

```
let step 1 Read Plan 1 = Tuple \{ source Attr = self. Consumable Materiel Type. consumable - materiel - type-id, target Attr = self. Consumable - materiel - type-id, target Attr = self. Consumable - materiel - type-id, target -
self.MaterielType.materiel-type-id}
let step1ReadSeq = Sequence{ step1ReadPlan1}
let step1 = Tuple{source = self.ConsumableMaterielType, target = self.MaterielType, multiplicity = 1, rdSeq = step 1 ReadSeq}
let step2ReadPlan 1 = Tuple{sourceAttr = self.MaterielType.materiel-type-id, targetAttr = self.ObjectType.object-type-id}
let step2ReadSeq = Sequence{ step2ReadPlan1}
let step2 = Tuple{source = self.MaterielType, target = self.ObjectType, multiplicity = 1, rdSeq = step2ReadSeq}
let step3ReadPlan1 = Tuple{sourceAttr = self.ConsumableMaterielType.consumable-materiel-type-id, targetAttr =
self.ChemicalMaterielType.chemical-materiel-type-id}
let step3ReadSeg = Sequence{ step3ReadPlan1}
let step3 = Tuple{source = self.ConsumableMaterielType, target = self.ChemicalMaterielType, multiplicity = 1, rdSeq = step3ReadSeq}
let step4ReadPlan1 = Tuple{sourceAttr = self.ConsumableMaterielType.consumable-materiel-type-id, targetAttr =
self.BiologicalMaterielType.biological-materiel-type-id}
let step4ReadSeg = Seguence{ step4ReadPlan1}
let step4 = Tuple{source = self.ConsumableMaterielType, target = self.BiologicalMaterielType, multiplicity = 1, rdSeq = step4ReadSeq}
let step 5 Read Plan 1 = Tuple \{source Attr = self. Consumable Materiel Type. consumable - materiel - type-id, target Attr = self. Consumable - materiel - type-id, target -
self.AmmunitionType.ammunition-type-id}
let step5ReadSeq = Sequence{ step5ReadPlan1}
let step5 = Tuple \{ source = self. Consumable Materiel Type, target = self. Ammunition Type, multiplicity = 1, rdSeq = step5 ReadSeq \}
let step6ReadPlan1 = Tuple{sourceAttr = self.ConsumableMaterielType.consumable-materiel-type-id, targetAttr =
self.RadioactiveMaterielType.radioactive-materiel-type-id}
let step6ReadSeq = Sequence{ step6ReadPlan1}
let step6 = Tuple{source = self.ConsumableMaterielType, target = self.RadioactiveMaterielType, multiplicity = 1, rdSeq = step6ReadSeq}
let constructionSequence = Sequence{self.ConsumableMaterielType, step1, step2, step3, step4, step5, step6}
```

Enclosing Transactional: Consumable Materiel Type

Enclosed artifacts are presented in the following table along with any contraints governing their inclusion in the

aggregation or mashaling of data through the transaction:

| Connector | Subtented (Enclosed) Element | Constraints and Tagged Values |
|------------------------------------|--|---|
| Name: Type: Aggregation | ObjectType («Wrapper») | Navigation Constraints: MaterielType_Enforced_ObjectType: inv:self.ObjectType.object-type-category-code=' MA' |
| | | Tagged Values: |
| Name: Identifier Type: Aggregation | Consu ma bleMaterielType («Wrapper») | Navigation Constraints: Tagged Values: isIdentifier = True |
| Name: | MaterielType | Navigation Constraints: |
| Type: Aggregation | («Wrapper») | Consuma bleMaterielType_Enforced_MaterielType: inv: self. MaterielType. materiel-type-category-code='CM' |
| | | Tagged Values: |
| Name: Type: Aggregation | Chemical MaterielType («Wrapper») | Navigation Constraints: ConsumableMaterielType_Discriminator_ChemicalMateriel Type: inv: self.ConsumableMaterielType.consumable-materieltype-category- code='CH MMAT' |
| | | Tagged Values: |
| Name: Type: Aggregation | AmmunitionType («Wrapper») | Navigation Constraints: Consu ma bleMaterielType_Discriminator_Amm UnitionType: inv: self.ConsumableMaterielType.consumable-materieltype-category- code='AMMO' |
| | | Tagged Values: |
| Name: Type: Aggregation | Biological MaterielType («Wrapper») | Navigation Constraints: ConsumableMaterielType_Discriminator_BiologicalMateriel Type: inv: self.ConsumableMaterielType.consumable-materieltype-category- code='BIOMAT' |
| | | Tagged Values: |
| Name: Type: Aggregation | RadioactiveMateri elType («Wrapper») | Navigation Constraints: Consu ma bleMaterielType_Discriminator_RadioactiveMateri elType: inv: self.ConsumableMaterielType.consumable-materieltype-category- code='RADMAT' Tagged Values: |

674

C.9.2 Equipment_Type

The Equipment_Type Transactional Artifact captures information about a Materiel Type that is not intended for consumption.

oclConstructionSequence

Context Equipment Type

```
let step1 ReadPlan 1 = Tuple{sourceAttr = self.EquipmentType.equipment-type-id, targetAttr = self.Vessel Type.vessel-type-id}
let step1ReadSeq = Sequence{ step1ReadPlan1}
let step1 = Tuple{source = self.EquipmentType, target = self.Vessel_Type, multiplicity = 1, rdSeq = step1ReadSeq}
let step2ReadPlan1 = Tuple{sourceAttr = self.EquipmentType.equipment-type-id, targetAttr = self.MaterielType.materiel-type-id}
let step2ReadSeg = Seguence{ step2ReadPlan1}
let step2 = Tuple{source = self.EquipmentType, target = self.MaterielType, multiplicity = 1, rdSeq = step2ReadSeq}
let step3ReadPlan 1 = Tuple{sourceAttr = self.MaterielType.materiel-type-id, targetAttr = self.ObjectType.object-type-id}
let step3ReadSeq = Sequence{ step3ReadPlan1}
let step3 = Tuple{source = self.MaterielType, target = self.ObjectType, multiplicity = 1, rdSeq = step3ReadSeq}
let step4ReadPlan1 = Tuple{sourceAttr = self.EquipmentType.equipment-type-id, targetAttr =
self.EngineeringEquipmentType.engineering-equipment-type-id}
let step4ReadSeq = Sequence{ step4ReadPlan1}
let step4 = Tuple{source = self.EquipmentType, target = self.EngineeringEquipmentType, multiplicity = 1, rdSeq = step4ReadSeq}
let step5ReadPlan1 = Tuple{sourceAttr = self.EquipmentType.equipment-type-id, targetAttr =
self.ElectronicEquipmentType.electronic-equipment-type-id}
let step5ReadSeq = Sequence{ step5ReadPlan1}
let step5 = Tuple{source = self.EquipmentType, target = self.ElectronicEquipmentType, multiplicity = 1, rdSeq = step5ReadSeq}
let step6ReadPlan1 = Tuple{sourceAttr = self.ElectronicEquipmentType.electronic-equipment-type-id, targetAttr =
self.TransmissionCapability.electronic-equipment-type-id}
let step6ReadSeq = Sequence{ step6ReadPlan1}
let step6 = Tuple{source = self.ElectronicEquipmentType, target = self.TransmissionCapability, multiplicity = 1, rdSeq = step6ReadSeq}
let step7ReadPlan1 = Tuple{sourceAttr = self.TransmissionCapability.transmission-capability-id, targetAttr = self.Capability.capability-id}
let step7ReadSeq = Sequence{ step7ReadPlan1}
let step7 = Tuple{source = self.TransmissionCapability, target = self.Capability, multiplicity = 1, rdSeq = step7ReadSeq}
let step8ReadPlan1 = Tuple{sourceAttr = self.EquipmentType.equipment-type-id, targetAttr = self.CbrnEquipmentType.cbrn-
equipment-type-id}
let step8ReadSeg = Seguence{ step8ReadPlan1}
let step8 = Tuple{source = self.EquipmentType, target = self.CbrnEquipmentType, multiplicity = 1, rdSeq = step8ReadSeq}
let step9ReadPlan 1 = Tuple{sourceAttr = self.EquipmentType.equipment-type-id, targetAttr = self.AircraftType.aircraft-type-id}
let step9ReadSeq = Sequence{ step9ReadPlan1}
let step9 = Tuple{source = self.EquipmentType, target = self.AircraftType, multiplicity = 1, rdSeq = step9ReadSeq}
```

let step10ReadPlan1 = Tuple{sourceAttr = self.EquipmentType.equipment-type-id, targetAttr = self.WeaponType.weapon-type-id} let step10ReadSeq = Sequence{ step10ReadPlan1}

let step10 = Tuple{source = self.EquipmentType, target = self.WeaponType, multiplicity = 1, rdSeq = step10ReadSeq}

 $let\ step 11 ReadPlan 1 = Tuple \{source Attr = self. Equipment Type. equipment - type-id,\ target Attr = self. Railcar Type. railcar - type-id\}$

let step11ReadSeq = Sequence{ step1 1ReadPlan1}

let step11 = Tuple{source = self.EquipmentType, target = self.RailcarType, multiplicity = 1, rdSeq = step1 1ReadSeq}

let step12ReadPlan1 = Tuple{sourceAttr = self.EquipmentType.equipment-type-id, targetAttr = self.VehicleType.vehicle-type-id}

let step12ReadSeg = Seguence{ step12ReadPlan1}

let step13ReadSeq = Sequence{ step13ReadPlan1}

let step12 = Tuple{source = self.EquipmentType, target = self.VehicleType, multiplicity = 1, rdSeq = step12ReadSeq}

let step13ReadPlan1 = Tuple{sourceAttr = self.EquipmentType.equipment-type-id, targetAttr =
self.MiscellaneousEquipmentType.miscellaneous-equipment-type-id}

seminiscendine das Equipment Type in inscendine das equipment

let step13 = Tuple{source = self.EquipmentType, target = self.MiscellaneousEquipmentType, multiplicity = 1, rdSeq = step 1 3ReadSeq}

let step14ReadPlan1 = Tuple{sourceAttr = self.EquipmentType.equipment-type-id, targetAttr =

self.MaritimeEquipmentType.maritime-equipment-type-id}

let step14ReadSeq = Sequence{ step14ReadPlan1}

let step14 = Tuple{source = self.EquipmentType, target = self.MaritimeEquipmentType, multiplicity = 1, rdSeq = step14ReadSeq}

let constructionSequence = Sequence{self.EquipmentType, step1, step2, step3, step4, step5, step6, step7, step9, step9, step10, step11, step12, step13, step13, step14}

Enclosing Transactional: Equipment_Type

| Connector | Subtented (Enclosed) Element | Constraints and Tagged Values |
|----------------------------|---|--|
| Name: Type: Aggregation | MiscellaneousEquipmentType («Wrapper») | Navigation Constraints: EquipmentType_Discriminator_MiscellaneousEquipmentType: inv: self. Eq uipmentType.eq uipment-type-categorycode='MISCEQ' |
| | | Tagged Values: |
| Name: | AircraftType («Wrapper») | Navigation Constraints: |
| Type: Aggregation | | Equi pmentType_Discriminator_Ai rcraftType: |
| | | inv: self. Eq uipmentType.eq uipment-type-categorycode='AIRCFT' |
| | | Tagged Values: |
| Name: | RailcarType («Wrapper») | Navigation Constraints: |

| Type: Aggregation | | Eq uipmentType_Discriminator_Rai lca rType: |
|--------------------------|-------------------------------|--|
| <i>n</i> 65 5 | | inv: self. Eq uipmentType.eq uipment-type-categorycode='RAIL' |
| | | Tagged Values: |
| Name: | Vessel_Type | Navigation Constraints: |
| Type: Aggregation | («Transactional») | Eq uipmentType_Discri minator_Vessel_Type: |
| | | inv: self. Eq uipmentType.eq uipment-type-categorycode='VESSEL' |
| | | Tagged Values: |
| Name: | ElectronicEquipmentType | Navigation Constraints: |
| Type: Aggregation | («Wrapper») | Eq uipmentType_Discriminator_ElectronicEqui pmentType: inv: self. Eq uipmentType.eq uipment-type-category- code='ELCTRN' |
| | | Tagged Values: |
| Name: | ObjectType («Wrapper») | Navigation Constraints: |
| Type: Aggregation | | MaterielType_Enforced_ObjectType: |
| | | inv: self.ObjectType.object-type-category-code='MA' |
| | | Tagged Values: |
| Name: | Tra nsmissionCapability | Navigation Constraints: |
| | («Wrapper») | Equi pmentType_Discriminator_Tra nsmissionCapability: inv: |
| | («wrapper») | self.EquipmentType.EquipmentType-type-category- code='ELCTRN' |
| | | Tagged Values: |
| Name: | Engineeri ngEquipmentType | Navigation Constraints: |
| Type: Aggregation | («Wrapper») | EquipmentType_Discriminator_EngineeringEquipmentType: inv: self.EquipmentType.EquipmentType-type-categorycode='ENGEQ' |
| | | Tagged Values: |
| Name: | Ma riti meEq uipmentType | Navigation Constraints: |
| Type: Aggregation | («Wrapper») | EquipmentType_Discriminator_MaritimeEquipmentType: inv: self.EquipmentType.EquipmentType-type-categorycode='MRTMEQ' |
| | | Tagged Values: |
| Name: | WeaponType («Wrapper») | Navigation Constraints: |
| | Treapointype ("Triappet") | Equi pmentType_Discriminator_WeaponType_Discriminator: inv: |
| Type: Aggregation | | self.EquipmentType.EquipmentType-type-category- code='WEPTYP' |
| | | Tagged Values: |
| Name: | Cbrn Equi pmentType | Navigation Constraints: |
| Type: Aggregation | («Wrapper») | EquipmentType_Discriminator_CbrnEquipmentType: inv: |
| ype. Aggregation | [, , , | self.EquipmentType.EquipmentType-type-categorycode='CBRNEQ' |

| | | Tagged Values: |
|-------------------|---------------------------|--|
| Name: | MaterielType («Wrapper») | Navigation Constraints: |
| Type: Aggregation | | Equi pmentType_Enforced_ MaterielType: |
| Type. Aggregation | | inv: self.MaterielType. materiel-type-category-code=' EQ' |
| | | Tagged Values: |
| Name: | VehicleType («Wrapper») | Navigation Constraints: |
| Type: Aggregation | | Equi pmentType_Discriminator_VehicleType: |
| 55 5 | | inv: self.EquipmentType.EquipmentType-type-categorycode='VEHCLE' |
| | | Tagged Values: |
| Name: | Capability («Wrapper») | Navigation Constraints: |
| Type: Aggregation | | Eq uipmentType_Discriminator_Capability: |
| | | inv: self. Eq uipmentType.eq uipment-type-categorycode='ELCTRN' |
| | | Tagged Values: |
| Name: Identifier | EquipmentType («Wrapper») | Navigation Constraints: |
| Type: Aggregation | | |
| | | Tagged Values: |
| | | isldentifier = True |

C.9.3 Materiel_Item

The Material_Item Transactional Artifact captures information about an individually identified instance of equipment, apparatus or supplies of military interest without distinction as to its application for administrative or combat purposes. There is only one subtype of material, an Instrument Landing System.

oclConstructionSequence

Context Materiel _Item

let step1ReadPlan1 = Tuple{sourceAttr = self.Materiel.materiel-id, targetAttr = self.ObjectItem.object-item-id}

let step1ReadSeq = Sequence{ step1ReadPlan1}

let step1 = Tuple{source = self.Materiel, target = self.ObjectItem, multiplicity = 1, rdSeq = step1ReadSeq}

let step2ReadPlan1 = Tuple{sourceAttr = self.ObjectItem.object-item-id, targetAttr = self.ObjectItemAlias.object-item-id}

let step2ReadSeq = Sequence{ step2ReadPlan1}

let step2 = Tuple{source = self.ObjectItem, target = self.ObjectItemAlias, multiplicity = 0.. 1, rdSeq = step2ReadSeq}

 $let step 3 Read Plan 1 = Tuple \{source Attr = self. Materiel. materiel-id, target Attr = self. Instrument Landing System. instrument-landing-system-id \} \\$

let step3ReadSeq = Sequence{ step3ReadPlan1}
let step3 = Tuple{source = self.Materiel, target = self.InstrumentLandingSystem, multiplicity = 0..1, rdSeq = step3ReadSeq}
let constructionSequence = Sequence{self.Materiel, step1, step2, step3}

Enclosing Transactional: Materiel Item

Enclosed artifacts are presented in the following table along with any contraints governing their inclusion in the aggregation or mashaling of data through the transaction:

| Connector | Subtented (Enclosed) Element | Constraints and Tagged Values |
|-------------------|---------------------------------|---|
| Name: Identifier | Materiel («Wrapper») | Navigation Constraints: |
| Type: Aggregation | | Tagged Values: isIdentifier = True |
| Name: | ObjectItem («Wrapper») | Navigation Constraints: |
| Type: Aggregation | | Materiel_Enforced_ObjectItem: |
| | | inv:self.ObjectItem.object-item-category-code=' MA' |
| | | Tagged Values: |
| Name: | ObjectItemAlias | Navigation Constraints: |
| Type: Aggregation | («Wrapper») | Tagged Values: |
| Name: | I nstru mentLa ndi ngSystem | Navigation Constraints: |
| Type: Aggregation | («Wrapper») | Materiel_Discriminator_InstrumentLandingSystem: inv: self.Materiel.materiel-category-code='ILS' |
| | | Tagged Values: |

C.9.4 Materiel_Item_Type

The Material _Item _Type Transactional Artifact captures information about the perceived classification of a specific material-item as a specific material-type. This transactional encloses the Absolute_Reporting_Data Transactional Artifact in which information about the type classification is captured.

oclConstructionSequence

Context Materiel_Item_Type

```
let step1 ReadPlan 1 = Tuple{sourceAttr = self.ObjectItemType.reporting-data-id, targetAttr =
self.Absolute Reporting Data.reporting-data-absolute-timing-reporting-data-id}
let step1ReadSeq = Sequence{ step1ReadPlan1}
let step1 = Tuple{source = self.ObjectItemType, target = self.Absolute Reporting Data, multiplicity = 1, rdSeq = step 1 ReadSeq}
let step2ReadPlan 1 = Tuple{sourceAttr = self.ObjectItemType.object-type-id, targetAttr = self.ObjectType.object-type-id}
let step2ReadSeq = Sequence{ step2ReadPlan1}
let step2 = Tuple{source = self.ObjectItemType, target = self.ObjectType, multiplicity = 1, rdSeq = step2ReadSeq}
let step3ReadPlan 1 = Tuple{sourceAttr = self.ObjectType.object-type-id, targetAttr = self.Materiel_Type.materiel-type-id}
let step3ReadSeq = Sequence{ step3ReadPlan1}
let step3 = Tuple{source = self.ObjectType, target = self.Materiel Type, multiplicity = 1, rdSeq = step3ReadSeq}
let step4ReadPlan1 = Tuple{sourceAttr = self.ObjectItemType.object-item-id, targetAttr = self.ObjectItem.object-item-id}
let step4ReadSeq = Sequence{ step4ReadPlan1}
let step4 = Tuple{source = self.ObjectItemType, target = self.ObjectItem, multiplicity = 1, rdSeq = step4ReadSeq}
let step5ReadPlan1 = Tuple{sourceAttr = self.ObjectItem.object-item-id, targetAttr = self.Materiel_Item.materiel-id}
let step5ReadSeq = Sequence{ step5ReadPlan1}
let step5 = Tuple{source = self.ObjectItem, target = self.Materiel Item, multiplicity = 1, rdSeq = step5ReadSeq}
let constructionSequence = Sequence{self.ObjectItemType, step1, step2, step3, step4, step5}
```

Enclosing Transactional: Materiel Item Type

| Connector | Subtented (Enclosed) Element | Constraints and Tagged Values |
|--|------------------------------------|---|
| Name: Type: Aggregation | Materiel_Item («Transactional») | Navigation Constraints: Tagged Values: |
| Name: Type: Aggregation | Materiel_Type («Transactional») | Navigation Constraints: Tagged Values: |
| Name: Identifier Watch Point Type: Aggregation | ObjectItemType («Wrapper») | Navigation Constraints: Tagged Values: IsWatchPoint = True; isIdentifier = True |
| Name: Type: Aggregation | ObjectItem («Wrapper») | Navigation Constraints: Materiel_Item_Enforced_ObjectItem: inv: self.ObjectType.object-type-category-code='MA' |
| Name: | ObjectType («Wrapper») | Tagged Values: Navigation Constraints: |

| Type: Aggregation | | Materiel_Type_Enforced_ObjectType: inv: self.ObjectType.object-type-category-code='MA' |
|-------------------------|---|--|
| | | Tagged Values: |
| Name: Type: Aggregation | Absolute_Reporting_Data («Transactional») | Navigation Constraints: |
| 71- 30 -8 | | Tagged Values: |

C.9.5 Materiel_Position

The Material_Position Transactional Artifact captures information about the association of a material to a location so that the geographic position of the material can be specified. This transactional encloses the Location_Composite Transactional Artifact to support the specification of the location in geometrical terms. This transactional also encloses the Absolute Reporting Data Transactional Artifact in which information about the location association is captured.

oclConstructionSequence

Context Materiel _Position

```
let step1ReadPlan1 = Tuple{sourceAttr = self.ObjectItemLocation.location-id, targetAttr = self.Location_Composite.location-id}
let step1ReadSeq = Sequence{ step1ReadPlan1}
let step1 = Tuple{source = self.ObjectItemLocation, target = self.Location_Composite, multiplicity = 1, rdSeq = step1 ReadSeq}
let step2ReadPlan1 = Tuple{sourceAttr = self.ObjectItemLocation.reporting-data-id, targetAttr = self.Absolute_Reporting_Data.reporting-data-absolute-timing-reporting-data-id}
let step2ReadSeq = Sequence{ step2ReadPlan1}
let step2 = Tuple{source = self.ObjectItemLocation, target = self.Absolute_Reporting_Data, multiplicity = 1, rdSeq = step2ReadSeq}
let step3ReadPlan1 = Tuple{sourceAttr = self.ObjectItemLocation.object-item-id, targetAttr = self.ObjectItem.object-item-id}
let step3ReadSeq = Sequence{ step3ReadPlan1}
let step3 = Tuple{source = self.ObjectItemLocation, target = self.ObjectItem, multiplicity = 1, rdSeq = step3ReadSeq}
let step4ReadPlan1 = Tuple{sourceAttr = self.ObjectItem.object-item-id, targetAttr = self.Materiel_Item.materiel-id}
let step4ReadSeq = Sequence{ step4ReadPlan1}
let step4 = Tuple{source = self.ObjectItem, target = self.Materiel_Item, multiplicity = 1, rdSeq = step4ReadSeq}
let constructionSequence = Sequence{self.ObjectItemLocation, step1, step2, step3, step4}
```

Enclosing Transactional: Materiel Position

| Connector | Subtented (Enclosed) Element | Constraints and Tagged Values |
|---|---|--|
| Name: Type: Aggregation | Materiel_Item («Transactional») | Navigation Constraints: Tagged Values: |
| Name: Type: Aggregation | Location_Composite («Transactional») | Navigation Constraints: Tagged Values: |
| Name: Type: Aggregation | ObjectItem («Wrapper») | Navigation Constraints: Materiel_Item_Enforced_ObjectItem: inv: self.ObjectItem.object-item-category-code='MA' |
| Name: Type: Aggregation | Materiel («Wrapper») | Tagged Values: Navigation Constraints: Tagged Values: |
| Name: Identifier WatchPoint Type: Aggregation | Objectitem Location («Wrapper») | Navigation Constraints: Tagged Values: IsWatchPoint = True; isIdentifier = True |
| Name: Type: Aggregation | Absolute_Reporting_Data («Transactional») | Navigation Constraints: Tagged Values: |

C.9.6 Materiel_Status

The Material _Status Transactional Artifact captures information about the condition or status of a specific Material. The status information captured pertains primarily to the operational status and usage of the material, although it also conveys the status of its appearance in terms of colour and markings. This transactional also encloses the Absolute Reporting Data Transactional Artifact in which information about the status report is captured.

oclConstructionSequence

Context Materiel _Status

let step1 ReadPlan 1 = Tuple{sourceAttr = self.MaterielStatus.materiel-status-id, targetAttr = self.UxoStatus.uxo-status-id}

let step1ReadPlan2 = Tuple{sourceAttr = self.MaterielStatus.object-item-status-index, targetAttr = self.UxoStatus.object-item-status-index}

let step1ReadSeq = Sequence{ step1ReadPlan1, step1ReadPlan2}

let step1 = Tuple{source = self.MaterielStatus, target = self.UxoStatus, multiplicity = 1, rdSeq = step1ReadSeq}

 $let step 2 Read Plan 1 = Tuple \{source Attr = self. Materiel Status. materiel - status-id, target Attr = self. Mine Status. mine - status-id \}$

let step2ReadPlan2 = Tuple{sourceAttr = self.MaterielStatus.object-item-status-index, targetAttr = self.MineStatus.object-item-status-index}

let step2ReadSeq = Sequence{ step2ReadPlan1, step2ReadPlan2}

let step2 = Tuple{source = self.MaterielStatus, target = self.MineStatus, multiplicity = 1, rdSeq = step2ReadSeq}

let step3ReadPlan 1 = Tuple{sourceAttr = self.MaterielStatus.materiel-status-id, targetAttr = self.ObjectItemStatus.object-item-id}

let step3ReadPlan2 = Tuple{sourceAttr = self.MaterielStatus.object-item-status-index, targetAttr = self.ObjectItemStatus.object-item-status-index}

let step3ReadSeq = Sequence{ step3ReadPlan1, step3ReadPlan2}

let step3 = Tuple{source = self.MaterielStatus, target = self.ObjectItemStatus, multiplicity = 1, rdSeq = step3ReadSeq}

let step4ReadPlan 1 = Tuple{sourceAttr = self.ObjectItemStatus.reporting-data-id, targetAttr =

 $self. Absolute_Reporting_Data.reporting-data-absolute-timing-reporting-data-id\}$

let step4ReadSeq = Sequence{ step4ReadPlan1}

let step4 = Tuple{source = self.ObjectItemStatus, target = self.Absolute_Reporting_Data, multiplicity = 1, rdSeq = step4ReadSeq}

let step5ReadPlan1 = Tuple{sourceAttr = self.ObjectItemStatus.object-item-id, targetAttr = self.ObjectItem.object-item-id}

let step5ReadSeg = Sequence{ step5ReadPlan1}

let step5 = Tuple{source = self.ObjectItemStatus, target = self.ObjectItem, multiplicity = 1, rdSeq = step5ReadSeq}

let step6ReadPlan1 = Tuple{sourceAttr = self.ObjectItem.object-item-id, targetAttr = self.Materiel_Item.materiel-id}

let step6ReadSeq = Sequence{ step6ReadPlan1}

let step6 = Tuple{source = self.ObjectItem, target = self.Materiel_Item, multiplicity = 1, rdSeq = step6ReadSeq}

let constructionSequence = Sequence{self.MaterielStatus, step1, step2, step3, step4, step5, step6}

Enclosing Transactional: Materiel Status

| Connector | Subtented (Enclosed) Element | Constraints and Tagged Values |
|-------------------|---------------------------------|--|
| Name: Identifier | MaterielStatus («Wrapper») | Navigation Constraints: |
| Type: Aggregation | | ObjectItemStatus_Discriminator_MaterielStatus: |
| | | inv: self.ObjectItemStatus.object-item-status-categorycode='MA' |
| | | Tagged Values: |
| | | isIdentifier = True |
| Name: | MineStatus («Wrapper») | Navigation Constraints: |
| Type: Aggregation | | MaterielStatus_Discriminator_Mi neStatus: |
| ,, 55 5 | | inv: self. MaterielStatus. materiel-status-categorycode='MNESTA' |
| | | Tagged Values: |
| Name: Watch Point | ObjectItemStatus («Wrapper») | Navigation Constraints: |

| Type: Aggregation | | Tagged Values: isWatchPoint = True |
|-------------------------|---|--|
| Name: Type: Aggregation | UxoStatus («Wrapper») | Navigation Constraints: MaterielStatus_Discriminator_UxoStatus: inv: self. MaterielStatus. materiel-status-categorycode='UXOSTA' |
| Name: Type: Aggregation | ObjectItem («Wrapper») | Tagged Values: Navigation Constraints: Materiel_Item_Enforced_ObjectItem: inv: self.ObjectItem.object-item-category-code=' MA' |
| Name: Type: Aggregation | PersonStatus (Wrapper») | Tagged Values: Navigation Constraints: Tagged Values: |
| Name: Type: Aggregation | Absolute_Reporting_Data («Transactional») | Navigation Constraints: Tagged Values: |
| Name: Type: Aggregation | Materiel_Item («Transactional») | Navigation Constraints: Tagged Values: |

C.9.7 Materiel_Type

The Material _Type Transactional Artifact captures information about a specific type of Material that is equipment, apparatus or supplies of military interest without distinction as to its application for administrative or combat purposes. There are many types of Material, and three broad hierarchies of these types have been used to capture the additional information characteristics. Each of these hierarchies: Material Type itself, Equipment Type, and Consumable Material Type are themselves expressed as Transactional Artifacts.

oclConstructionSequence

Context Materiel _Type

```
let step1 ReadPlan 1 = Tuple{sourceAttr = self.MaterielType.materiel-type-id, targetAttr = self.Equipment_Type.equipment-type-id}
let step1ReadSeq = Sequence{ step1ReadPlan1}
let step1 = Tuple{source = self.MaterielType, target = self.Equipment_Type, multiplicity = 1, rdSeq = step1ReadSeq}
let step2ReadPlan1 = Tuple{sourceAttr = self.MaterielType.materiel-type-id, targetAttr = self.Consumable_Materiel_Type.consumable-materiel-type-id}
let step2ReadSeq = Sequence{ step2ReadPlan1}
```

let step2 = Tuple{source = self.MaterielType, target = self.Consumable_Materiel_Type, multiplicity = 1, rdSeq = step2ReadSeq} let step3ReadPlan 1 = Tuple{sourceAttr = self.MaterielType.materiel-type-id, targetAttr = self.ObjectType.object-type-id} let step3ReadSeq = Sequence{ step3ReadPlan1}

let step3 = Tuple{source = self.MaterielType, target = self.ObjectType, multiplicity = 1, rdSeq = step3ReadSeq}

let step4ReadPlan1 = Tuple{sourceAttr = self.MaterielType.materiel-type-id, targetAttr = self.Organisation_Materiel_Type_Assoc.materiel-type-id}

let step4ReadSeq = Sequence{ step4ReadPlan1}

let step4 = Tuple{source = self.MaterielType, target = self.Organisation_Materiel_Type_Assoc, multiplicity = 0..1, rdSeq = step4ReadSeq} let constructionSequence = Sequence{self.MaterielType, step1, step2, step3, step4}

Enclosing Transactional: Materiel Type

Enclosed artifacts are presented in the following table along with any contraints governing their inclusion in the aggregation or mashaling of data through the transaction:

| Connector | Subtented (Enclosed) Element | Constraints and Tagged Values |
|------------------------------------|--|--|
| Name: Type: Aggregation | ObjectType («Wrapper») | Navigation Constraints: MaterielType_Enforced_ObjectType: inv: self.ObjectType.object-type-category-code='MA' Tagged Values: |
| Name: Identifier Type: Aggregation | MaterielType («Wrapper») | Navigation Constraints: Tagged Values: isldentifier = True |
| Name: Type: Aggregation | Organisation_Materiel_Type_Assoc («Transactional») | Navigation Constraints: Tagged Values: |
| Name: Type: Aggregation | Equipment_Type («Transactional») | Navigation Constraints: MaterielType_Discri minator_Eq uipment_Type: inv: self.MaterielType.materiel-type-category-code=' EQ' |
| Name: Type: Aggregation | Consumable_Materiel_Type («Transactional») | Tagged Values: Navigation Constraints: MaterielType_Discriminator_Consu mable_Materiel_Type: inv: self.MaterielType.materiel-type-category-code='CM' Tagged Values: |

C.9.8 Principal_Equipment_Type

The Principal _Equipment _Type Transactional Artifact captures the minimum acceptable equipment type information which is predominately associated with a specific type of Unit.

Principal_Equipment_Type is a support transactional of Transactional Artifact Unit_Type.

ocl Construction Sequence

```
Context Principal Equipment Type
```

```
let step1ReadPlan1 = Tuple{sourceAttr = self.EquipmentType.equipment-type-id, targetAttr = self.MaterielType.materiel-type-id}
let step1ReadSeq = Sequence{ step1ReadPlan1}
let step1 = Tuple{source = self.EquipmentType, target = self.MaterielType, multiplicity = 1, rdSeq = step1ReadSeq}
let step2ReadPlan1 = Tuple{sourceAttr = self.MaterielType.materiel-type-id, targetAttr = self.ObjectType.object-type-id}
let step2ReadSeq = Sequence{ step2ReadPlan1}
let step2 = Tuple{source = self.MaterielType, target = self.ObjectType, multiplicity = 1, rdSeq = step2ReadSeq}
let constructionSequence = Sequence{self.EquipmentType, step1, step2}
```

Enclosing Transactional: Principal_Equipment_Type

| Connector | Subtented (Enclosed) Element | Constraints and Tagged Values |
|------------------------------------|------------------------------|--|
| Name: Type: Aggregation | MaterielType («Wrapper») | Navigation Constraints: EquipmentType_Enforced_MaterialType: inv: self.MaterielType. materiel-type-category-code='EQ' |
| Name: Type: Aggregation | ObjectType («Wrapper») | Tagged Values: Navigation Constraints: MaterielType_Enforced_ObjectType: inv: self.ObjectType.object-type-category-code='MA' Tagged Values: |
| Name: Identifier Type: Aggregation | EquipmentType (Wrapper») | Navigation Constraints: Tagged Values: isldentifier = True |

C.9.9 Vessel_Type

The Vessel _Type captures information about a type of material that is designed to operate on or under the water surface.

oclConstructionSequence

```
Context Vessel Type
```

```
let step1 ReadPlan1 = Tuple{sourceAttr = self.VesselType.vessel-type-id, targetAttr = self.SurfaceVesselType.surface-vessel-type-id}
let step1ReadSeq = Sequence{ step1ReadPlan1}
let step1 = Tuple{source = self.VesselType, target = self.SurfaceVesselType, multiplicity = 1, rdSeq = step1 ReadSeq}
let step2ReadPlan 1 = Tuple{sourceAttr = self.VesselType.vessel-type-id, targetAttr = self.SubsurfaceVesselType.subsurface-vessel-type-id}
let step2ReadSeg = Seguence{ step2ReadPlan1}
let step2 = Tuple{source = self.VesselType, target = self.SubsurfaceVesselType, multiplicity = 1, rdSeq = step2ReadSeq}
let step3ReadPlan 1 = Tuple{sourceAttr = self.VesselType.vessel-type-id, targetAttr = self.EquipmentType.equipment-type-id}
let step3ReadSeq = Sequence{ step3ReadPlan1}
let step3 = Tuple{source = self.VesselType, target = self.EquipmentType, multiplicity = 1, rdSeq = step3ReadSeq}
let step4ReadPlan1 = Tuple{sourceAttr = self.EquipmentType.equipment-type-id, targetAttr = self.MaterielType.materiel-type-id}
let step4ReadSeg = Seguence{ step4ReadPlan1}
let step4 = Tuple{source = self.EquipmentType, target = self.MaterielType, multiplicity = 1, rdSeq = step4ReadSeq}
let step5ReadPlan 1 = Tuple{sourceAttr = self.MaterielType.materiel-type-id, targetAttr = self.ObjectType.object-type-id}
let step5ReadSeq = Sequence{ step5ReadPlan1}
let step5 = Tuple{source = self.MaterielType, target = self.ObjectType, multiplicity = 1, rdSeq = step5ReadSeq}
let constructionSequence = Sequence{self.VesselType, step1, step2, step3, step4, step5}
```

Enclosing Transactional: Vessel Type

| Connector | Subtented (Enclosed) Element | Constraints and Tagged Values |
|-------------------|------------------------------|--|
| Name: Identifier | VesselType («Wrapper») | Navigation Constraints: |
| Type: Aggregation | | Tagged Values: |
| | | isIdentifier = True |
| Name: | EquipmentType («Wrapper») | Navigation Constraints: |
| Type: Aggregation | | Vessel Type_Enforced_Equipment Type: |
| | | inv: self. EquipmentType.eq uipment-type-category- |
| | | code='VESSEL' |

| | | Tagged Values: |
|-------------------|--------------------------------|--|
| Name: | ObjectType («Wrapper») | Navigation Constraints: MaterielType_Enforced_ObjectType: |
| Type: Aggregation | | inv: self.ObjectType.object-type-category-code='MA' |
| | | Tagged Values: |
| Name: | MaterielType («Wrapper») | Navigation Constraints: |
| Type: Aggregation | | Eq uipmentType_Enforced_MaterielType: |
| | | inv:self. MaterielType.materiel-type-categorycode='EQ' |
| | | Tagged Values: |
| Name: | SurfaceVesselType («Wrapper») | Navigation Constraints: |
| | Surface vesserrype («wrapper») | VesselType_Discriminator_SurfaceVesselType: inv: |
| Type: Aggregation | | self.VesselType.vessel-type-category- |
| | | code='SURFAC' |
| | | Tagged Values: |
| Name: | Su bSurfaceVesselType | Navigation Constraints: |
| Type: Aggregation | («Wrapper») | VesselType_Discriminator_Su bSurfaceVesselType: |
| | | inv:self.VesselType.vessel-type-category- |
| | | code='SUBSRF' |
| | | Tagged Values: |

C.10 MeteorologicalFeature

C.10.1 MeteorologicalFeature_Item

The MeteorologicalFeature _Item Transactional Artifact captures information about a specific instance of weather and light conditions at a specific location at a specific time that has been reported or forecast. A number of child transactionals contribute to the assembly of a complete meteorological picture: including Atmosphere, Cloud_Cover, Icing, Precipitation, Wind, Light, and Visibility.

oclConstructionSequence

Context Meteorological Feature_Item

let step2ReadSeq = Sequence{ step2ReadPlan1}

let step1ReadPlan1 = Tuple{sourceAttr = self.MeteorologicFeature.meteorologic-feature-id, targetAttr = self.CloudCover.cloud-cover-id}
let step1ReadSeq = Sequence{ step1ReadPlan1}
let step1 = Tuple{source = self.MeteorologicFeature, target = self.CloudCover, multiplicity = 1, rdSeq = step1 ReadSeq}
let step2ReadPlan1 = Tuple{sourceAttr = self.MeteorologicFeature.meteorologic-feature-id, targetAttr = self.Atmosphere.atmosphere-id}

```
let step2 = Tuple{source = self.MeteorologicFeature, target = self.Atmosphere, multiplicity = 1, rdSeq = step2ReadSeq}
let step3ReadPlan1 = Tuple{sourceAttr = self.MeteorologicFeature.meteorologic-feature-id, targetAttr = self.Visibility.visibility-id}
let step3ReadSeq = Sequence{ step3ReadPlan1}
let step3 = Tuple{source = self.MeteorologicFeature, target = self.Visibility, multiplicity = 1, rdSeq = step3ReadSeq}
let step4ReadPlan1 = Tuple{sourceAttr = self.MeteorologicFeature.meteorologic-feature-id, targetAttr = self.Precipitation.precipitation-id}
let step4ReadSeg = Seguence{ step4ReadPlan1}
let step4 = Tuple{source = self.MeteorologicFeature, target = self.Precipitation, multiplicity = 1, rdSeq = step4ReadSeq}
let step5ReadPlan 1 = Tuple{sourceAttr = self.MeteorologicFeature.meteorologic-feature-id, targetAttr = self.Feature.feature-id}
let step5ReadSeq = Sequence{ step5ReadPlan1}
let step5 = Tuple{source = self.MeteorologicFeature, target = self.Feature, multiplicity = 1, rdSeq = step5ReadSeq}
let step6ReadPlan 1 = Tuple{sourceAttr = self.Feature.feature-id, targetAttr = self.ObjectItem.object-item-id}
let step6ReadSeq = Sequence{ step6ReadPlan1}
let step6 = Tuple{source = self.Feature, target = self.ObjectItem, multiplicity = 1, rdSeq = step6ReadSeq}
let step7ReadPlan1 = Tuple{sourceAttr = self.ObjectItem.object-item-id, targetAttr = self.ObjectItemAlias.object-item-id}
let step7ReadSeg = Seguence{ step7ReadPlan1}
let step7 = Tuple{source = self.ObjectItem, target = self.ObjectItemAlias, multiplicity = 1, rdSeq = step7ReadSeq}
let step8ReadPlan1 = Tuple{sourceAttr = self.MeteorologicFeature.meteorologic-feature-id, targetAttr = self.Wind.wind-id}
let step8ReadSeq = Sequence{ step8ReadPlan1}
let step8 = Tuple{source = self.MeteorologicFeature, target = self.Wind, multiplicity = 1, rdSeq = step8ReadSeq}
let step9ReadPlan1 = Tuple{sourceAttr = self.MeteorologicFeature.meteorologic-feature-id, targetAttr = self.Light.light-id}
let step9ReadSeg = Sequence{ step9ReadPlan1}
let step9 = Tuple{source = self.MeteorologicFeature, target = self.Light, multiplicity = 1, rdSeq = step9ReadSeq}
let step10ReadPlan1 = Tuple{sourceAttr = self.MeteorologicFeature.meteorologic-feature-id, targetAttr = self.lcing.icing-id}
let step10ReadSeq = Sequence{ step10ReadPlan1}
let step10 = Tuple{source = self.MeteorologicFeature, target = self.lcing, multiplicity = 1, rdSeq = step10ReadSeq}
let constructionSequence = Sequence(self.MeteorologicFeature, step1, step2, step3, step4, step5, step6, step7, step8, step9,
step10}
```

$\underline{\textbf{Enclosing Transactional:}} \ \underline{\textbf{Meteorological Feature_Item}}$

| Connector | Subtented (Enclosed) Element | Constraints and Tagged Values |
|-------------------|------------------------------|---|
| Name: | CloudCover («Wrapper») | Navigation Constraints: |
| Type: Aggregation | | MeteorologicFeature_Discriminator_CloudCover: |
| | | inv: self.MeteorologicFeature.meteorologic-Feature- |

| | | category-code='COVER' |
|--------------------------|---------------------------|--|
| | | Towns d Websers |
| | | Tagged Values: |
| Name: Identifier | MeteorologicFeature | Navigation Constraints: |
| Type: Aggregation | («Wrapper») | Tagged Values: |
| | | isIdentifier = True |
| Name: | Wind («Wrapper») | Navigation Constraints: |
| Type: Aggregation | , , , | MeteorologicFeature_Discriminator_Wind: |
| 1,be1, 1881 e8ation | | inv: self.MeteorologicFeature.meteorologic-Feature-category-code='WIN D' |
| | | Tagged Values: |
| Name: | Icing («Wrapper») | Navigation Constraints: |
| | icing («wrapper») | MeteorologicFeature_Discriminator_Icing: |
| Type: Aggregation | | inv: self.MeteorologicFeature.meteorologic-Feature- category-code=' ICING' |
| | | Tagged Values: |
| Name: | Visibility («Wrapper») | Navigation Constraints: |
| | visionity («vviappei») | MeteorologicFeature_Discriminator_Visi bi lity: |
| Type: Aggregation | | inv: self.MeteorologicFeature.meteorologic-Feature- category-code='VISIB' |
| | | Tagged Values: |
| Name: | ObjectItem («Wrapper») | Navigation Constraints: |
| Type: Aggregation | | Feature_Enforced_ObjectItem: |
| | | inv: self.ObjectItem.object-item-category-code='FE' |
| | | Tagged Values: |
| Name: | Precipitation («Wrapper») | Navigation Constraints: |
| Type: Aggregation | Treapitation («Wrapper») | MeteorologicFeature_Discriminator_Precipitation: inv: self.MeteorologicFeature.meteorologic-Featurecategory- code=' PRECI P' |
| | | Tagged Values: |
| Name: | Atmosphere («Wrapper») | Navigation Constraints: |
| Type: Aggregation | | MeteorologicFeature_Discriminator_Atmosphere: |
| 35 5 | | inv: self. MeteorologicFeature. meteorologic-featurecategory-code='ATMOS' |
| | | Tagged Values: |
| Name: | Feature («Wrapper») | Navigation Constraints: |
| | | MeteorologicFeature_Enforced_Feature: |

| Type: Aggregation | | inv: self. Feature.Feature-category-code=' MF' |
|-------------------------|-----------------------------|--|
| | | Tagged Values: |
| Name: Type: Aggregation | ObjectItemAlias («Wrapper») | Navigation Constraints: |
| Type: Aggregation | | Tagged Values: |
| Name: | Light («Wrapper») | Navigation Constraints: |
| Type: Aggregation | | MeteorologicFeature_Discriminator_Light: inv: self. MeteorologicFeature. meteorologic-featurecategory- code='LIG HT' |
| | | Tagged Values: |

C.1 0.2 MeteorologicalFeature_Position

The MeteorologicalFeature_Position Transactional Artifact captures information about the association of a meteorological-feature to a location so that the geographic position of the meterological-feature can be specified. This transactional encloses the Location_Composite Transactional Artifact to support the specification of the location in geometrical terms. This transactional also encloses the Absolute_Reporting_Data Transactional Artifact in which information about the location association is captured.

oclConstructionSequence

Context Meteorological Feature_Position

```
let step1ReadPlan1 = Tuple{sourceAttr = self.ObjectItemLocation.location-id, targetAttr = self.Location_Composite.location-id} let step1ReadSeq = Sequence{ step1ReadPlan1}
```

let step1 = Tuple{source = self.ObjectItemLocation, target = self.Location Composite, multiplicity = 1, rdSeq = step 1 ReadSeq}

let step2ReadPlan1 = Tuple{sourceAttr = self.ObjectItemLocation.reporting-data-id, targetAttr = self.Absolute_Reporting_Data.reporting-data-absolute-timing-reporting-data-id}

let step2ReadSeq = Sequence{ step2ReadPlan1}

let step2 = Tuple{source = self.ObjectItemLocation, target = self.Absolute_Reporting_Data, multiplicity = 1, rdSeq = step2ReadSeq}

let step3ReadPlan1 = Tuple{sourceAttr = self.ObjectItemLocation.object-item-id, targetAttr = self.ObjectItem.object-item-id}

let step3ReadSeq = Sequence{ step3ReadPlan1}

let step3 = Tuple{source = self.ObjectItemLocation, target = self.ObjectItem, multiplicity = 1, rdSeq = step3ReadSeq}

let step4ReadPlan 1 = Tuple{sourceAttr = self.ObjectItem.object-item-id, targetAttr = self.Feature.feature-id}

let step4ReadSeq = Sequence{ step4ReadPlan1}

let step4 = Tuple{source = self.ObjectItem, target = self.Feature, multiplicity = 1, rdSeq = step4ReadSeq}

let step5ReadPlan 1 = Tuple{sourceAttr = self.Feature.feature-id, targetAttr = self.MeteorologicalFeature_Item.meteorologic-feature-id}

let step5ReadSeg = Sequence{ step5ReadPlan1}

let step5 = Tuple{source = self.Feature, target = self.MeteorologicalFeature_Item, multiplicity = 1, rdSeq = step5ReadSeq}

Enclosing Transactional: MeteorologicalFeature_Position

| Connector | Subtented (Enclosed) Element | Constraints and Tagged Values |
|--|---|---|
| Name: Type: Aggregation | Absolute_Reporting_Data («Transactional») | Navigation Constraints: Tagged Values: |
| Name: Type: Aggregation | Location_Composite («Transactional») | Navigation Constraints: Tagged Values: |
| Name: Type: Aggregation | ObjectItem («Wrapper») | Navigation Constraints: Feature_Enforced_ObjectItem: inv: self.ObjectItem.object-item-category-code=' FE' |
| Name: Identifier Watch Point Type: Aggregation | ObjectItemLocation («Wrapper») | Tagged Values: Navigation Constraints: Tagged Values: isIdentifier = True; isWatchPoint = True |
| Name: Type: Aggregation | Feature («Wrapper») | Navigation Constraints: Meteorological Feature_Item_Enforced_Feature: inv:self.Feature.Feature-category-code='M F' Tagged Values: |
| Name: Type: Aggregation | Meteorological Feature_Item («Transactional») | Navigation Constraints: Tagged Values: |

C.11 ObjectItem

C.11.1 Object_Item_Address

The Object_Item_Address Transactional Artifact captures information about the association between an object-item and an address to specify the means by which a Facility, Person or Organization can be accessed. This transactional encloses the Absolute Reporting Data Transactional Artifact in which information about the association report is captured.

oclConstructionSequence

```
Context Object_Item_Address
```

```
let step1ReadPlan1 = Tuple{sourceAttr = self.ObjectItemAddress.address-id, targetAttr = self.Address.address-id}
let step1ReadSeg = Seguence{ step1ReadPlan1}
let step1 = Tuple{source = self.ObjectItemAddress, target = self.Address, multiplicity = 1, rdSeq = step1ReadSeq}
let step2ReadPlan1 = Tuple{sourceAttr = self.Address.address-id, targetAttr = self.ElectronicAddress.address-id}
let step2ReadSeq = Sequence{ step2ReadPlan1}
let step2 = Tuple{source = self.Address, target = self.ElectronicAddress, multiplicity = 1, rdSeq = step2ReadSeq}
let step3ReadPlan1 = Tuple{sourceAttr = self.ElectronicAddress.network-id, targetAttr = self.Network Facility Service.network-id}
let step3ReadPlan2 = Tuple{sourceAttr = self.ElectronicAddress.network-service-index, targetAttr = self.Network Facility Service.network-
service-index}
let step3ReadSeg = Seguence{ step3ReadPlan1, step3ReadPlan2}
let step3 = Tuple{source = self.ElectronicAddress, target = self.Network Facility Service, multiplicity = 0..1, rdSeq = step3ReadSeq}
let step4ReadPlan1 = Tuple{sourceAttr = self.Address.address-id, targetAttr = self.PhysicalAddress.address-id}
let step4ReadSeq = Sequence{ step4ReadPlan1}
let step4 = Tuple{source = self.Address, target = self.PhysicalAddress, multiplicity = 1, rdSeq = step4ReadSeq}
let step5ReadPlan 1 = Tuple{sourceAttr = self.ObjectItemAddress.reporting-data-id, targetAttr = self.Absolute Reporting Data.reporting-data-
absolute-timing-reporting-data-id}
let step5ReadSeq = Sequence{ step5ReadPlan1}
let step5 = Tuple{source = self.ObjectItemAddress, target = self.Absolute Reporting Data, multiplicity = 1, rdSeq = step5ReadSeq}
let step6ReadPlan1 = Tuple{sourceAttr = self.ObjectItemAddress.object-item-id, targetAttr = self.ObjectItem.object-item-id}
let step6ReadSeq = Sequence{ step6ReadPlan1}
let step6 = Tuple{source = self.ObjectItemAddress, target = self.ObjectItem, multiplicity = 1, rdSeq = step6ReadSeq}
let step 7 Read Plan 1 = Tuple \{source Attr = self. Object l tem Address. network-id, target Attr = self. Network Frequency. network-id\}
let step 7 Read Plan 2 = Tuple \{source Attr = self. Object Item Address. network-frequency-index, target Attr = self. Network Frequency. network-frequency and the self of t
frequency-index}
let step7ReadSeg = Sequence{ step7ReadPlan1, step7ReadPlan2}
let step7 = Tuple{source = self.ObjectItemAddress, target = self.NetworkFrequency, multiplicity = 0.. 1, rdSeq = step7ReadSeq}
let constructionSequence = Sequence{self.ObjectItemAddress, step1, step2, step3, step4, step5, step6, step7}
```

Enclosing Transactional: Object_Item_Address

Enclosed artifacts are presented in the following table along with any contraints governing their inclusion in the aggregation or mashaling of data through the transaction:

| Connector | Subtented (Enclosed) Element | Constraints and Tagged Values |
|------------------------------|-------------------------------------|---|
| Name: | Address («Wrapper») | Navigation Constraints: |
| Type: Aggregation | | |
| | | Tagged Values: |
| Name: | Network_Facility_Service | Navigation Constraints: |
| Type: Aggregation | («Transactional») | |
| | | Tagged Values: |
| Name: | NetworkFrequency («Wrapper») | Navigation Constraints: |
| Type: Aggregation | | |
| | | Tagged Values: |
| Name: | PhysicalAddress («Wrapper») | Navigation Constraints: |
| Type: Aggregation | , , , , | Address_Discriminator _Physica IAdd ress: |
| 1,661.684.011 | | inv: self.Address.address-category- |
| | | code='PHYADR' |
| | | Tagged Values: |
| Name: Identifier Watch Point | ObjectItemAddress («Wrapper») | Navigation Constraints: |
| Type: Aggregation | Objectite in Address («Wrapper») | |
| Type. Aggregation | | Tagged Values: |
| | | IsWatchPoint = True; isIdentifier = True |
| Name: | ElectronicAddress («Wrapper») | Navigation Constraints: |
| | LiectronicAddress («Wrapper») | Address_Discriminator _ElectronicAdd ress: inv: |
| Type: Aggregation | | self.Address.address-categorycode='ELCADR' |
| | | Tagged Values: |
| | | Tabbea Falaes. |
| Name: | ObjectItem («Wrapper») | Navigation Constraints: |
| Type: Aggregation | | |
| | | Tagged Values: |
| Name: | Absolute_Reporting_Data | No ignation Construction |
| Type: Aggregation | («Transactional») | Navigation Constraints: |
| 7100: -03:.01: | | Tagged Values: |

C.11.2 Object_Item_Affiliation

The Object _Item _Affiliation Transactional Artifact captures information about the allegiances or affiliations to which an object-item may ascribe. Four classes of affiliations (geopolitical, religion, ethnic group, and functional group) provide a rationally organized set of values to enable the capture of multiple affiliations. This transactional encloses the Absolute_Reporting_Data Transactional Artifact in which information about the affiliation report is captured.

oclConstructionSequence

Context Object Item Affiliation

let step1ReadPlan1 = Tuple{sourceAttr = self.ObjectItemAffiliation.affiliation-id, targetAttr = self.Affiliation.affiliation-id} let step1ReadSeq = Sequence{ step1ReadPlan1}

let step1 = Tuple{source = self.ObjectItemAffiliation, target = self.Affiliation, multiplicity = 1, rdSeq = step1 ReadSeq}

let step2ReadPlan1 = Tuple{sourceAttr = self.Affiliation.affiliation-id, targetAttr = self.Object_Type_Affiliation.affiliation-id} let step2ReadSeq = Sequence{ step2ReadPlan1}

let step2 = Tuple{source = self.Affiliation, target = self.Object_Type_Affiliation, multiplicity = 1, rdSeq = step2ReadSeq}

 $let step 3 Read Plan 1 = Tuple \{source Attr = self. Object Item Affiliation. reporting-data-id, target Attr = self. Absolute_Reporting_Data. reporting-data-absolute_timing-reporting-data-id\}$

let step3ReadSeg = Seguence{ step3ReadPlan1}

let step3 = Tuple{source = self.Object|temAffiliation, target = self.Absolute_Reporting_Data, multiplicity = 1, rdSeq = step3ReadSeq}

 $let step 4 Read Plan 1 = Tuple \{ source Attr = self. Object Item Affiliation. object-item-id, target Attr = self. Object Item. object-item-id \} \\$

let step4ReadSeq = Sequence{ step4ReadPlan1}

 $let\ step 4 = Tuple \{ source = self. Object | tem Affiliation,\ target = self. Object | tem,\ multiplicity = 1,\ rdSeq = step 4 ReadSeq \}$

let constructionSequence = Sequence{self.ObjectItemAffiliation, step1, step2, step3, step4}

Enclosing Transactional: Object Item Affiliation

| Connector | Subtented (Enclosed) Element | Constraints and Tagged Values |
|------------------------------|--|--|
| Name: Identifier Watch Point | ObjectItemAffiliation («Wrapper») | Navigation Constraints: |
| Type: Aggregation | | Tagged Values: |
| | | IsWatchPoint = True; isIdentifier = True |
| Name: | Affiliation («Wrapper») | Navigation Constraints: |
| Type: Aggregation | | Tagged Values: |
| Name: Type: Aggregation | Object_Type_Affiliation («Transactional») | Navigation Constraints: |
| | | Tagged Values: |

| Name: Type: Aggregation | ObjectItem («Wrapper») | Navigation Constraints: Tagged Values: |
|-------------------------|---|--|
| Name: Type: Aggregation | Absolute_Reporting_Data («Transactional») | Navigation Constraints: Tagged Values: |

C.11.3 Object_Item_Assoc

The Object_Item_Association Transactional Artifact captures information about the associations between specific pairs of object-items.

oclConstructionSequence

Context Object_Item_Assoc

let step1ReadPlan1 = Tuple{sourceAttr = self.ObjectItemAssociation.object-item-association-object-object-item-id, targetAttr = self.ObjectItem.object-item-id}

let step1ReadSeg = Sequence{ step1ReadPlan1}

let step1 = Tuple{source = self.ObjectItemAssociation, target = self.ObjectItem, multiplicity = 2, rdSeq = step1ReadSeq}

let step2ReadPlan 1 = Tuple{sourceAttr = self.ObjectItemAssociation.object-item-association-subject-object-item-id, targetAttr = self.ObjectItem.object-item-id}

let step2ReadSeq = Sequence{ step2ReadPlan1}

let step2 = Tuple{source = self.ObjectItemAssociation, target = self.ObjectItem, multiplicity = 2, rdSeq = step2ReadSeq}

let step3ReadPlan 1 = Tuple{sourceAttr = self.ObjectItemAssociation.action-task-id, targetAttr = self.ActionTask.action-task-id}

let step3ReadSeq = Sequence{ step3ReadPlan1}

 $let step 3 = Tuple \{ source = self. Object | tem Association, target = self. Action Task, multiplicity = 0...1, rdSeq = step 3 ReadSeq \} \\$

 $let step 4 Read Plan 1 = Tuple \{ source Attr = self. Object I tem Association. object-item-association-subject-object-item-id, target Attr = self. Organisation_Structure_Detail. object-item-association-subject-object-item-id \}$

let step4ReadPlan2 = Tuple{sourceAttr = self.ObjectItemAssociation.object-item-association-object-object-item-id, targetAttr = self.Organisation_Structure_Detail.object-item-association-object-object-item-id}

let step4ReadPlan3 = Tuple{sourceAttr = self.ObjectItemAssociation.object-item-association-index, targetAttr = self.Organisation_Structure_Detail.object-item-association-index}

let step4ReadSeq = Sequence{ step4ReadPlan1, step4ReadPlan2, step4ReadPlan3}

let step4 = Tuple{source = self.ObjectItemAssociation, target = self.Organisation_Structure_Detail, multiplicity = 0.. 1, rdSeq = step4ReadSeq}

let constructionSequence = Sequence{self.ObjectItemAssociation, step1, step2, step3, step4}

Enclosing Transactional: Object Item Assoc

Enclosed artifacts are presented in the following table along with any contraints governing their inclusion in the aggregation or mashaling of data through the transaction:

| Connector | Subtented (Enclosed) Element | Constraints and Tagged Values |
|------------------------------|--|--|
| Name: Identifier Watch Point | ObjectItemAssociation («Wrapper») | Navigation Constraints: |
| Type: Aggregation | | Tagged Values: |
| | | isIdentifier = True; isWatchPoint = True |
| Name: Type: Aggregation | Organisation_Structu re_Detail («Transactional») | Navigation Constraints: |
| , see Against | | Tagged Values: |
| Name: | ActionTask («Wrapper») | Navigation Constraints: |
| Type: Aggregation | | Tagged Values: |
| Name: | ObjectItem («Wrapper») | Navigation Constraints: |
| Type: Aggregation | | Tagged Values: |

C.11.4 Object_Item_Assoc_Status

The Object_Item_Association_Status Transactional Artifact captures information about the status of the associations between specific pairs of object-items. Its primary purpose is to mark the beginning and termination of the association. This transactional encloses the Absolute_Reporting_Data Transactional Artifact in which information about the association status report is captured.

oclConstructionSequence

Context Object Item Assoc Status

let step1ReadPlan1 = Tuple{sourceAttr = self.ObjectItemAssociationStatus.reporting-data-id, targetAttr = self.Absolute Reporting Data.reporting-data-absolute-timing-reporting-data-id}

let step1ReadSeq = Sequence{ step1ReadPlan1}

let step1 = Tuple{source = self.ObjectItemAssociationStatus, target = self.Absolute_Reporting_Data, multiplicity = 1, rdSeq = step 1 ReadSeq}

 $let step 2 Read Plan \ 1 = Tuple \{ source Attr = self. Object Item Association Status. object-item - association - subject-object-item - id, target Attr = self. Object Item Association. object-item - association - subject-object-item - id \}$

let step2ReadPlan2 = Tuple{sourceAttr = self.ObjectItemAssociationStatus.object-item-association-object-object-item-id, targetAttr = self.ObjectItemAssociation.object-item-id}

 $let step 2 Read Plan 3 = Tuple \{ source Attr = self. Object I tem Association Status. object-item - association-index, target Attr = self. Object I tem Association. object-item - association-index \}$

let step2ReadSeq = Sequence{ step2ReadPlan1, step2ReadPlan2, step2ReadPlan3}

let step2 = Tuple{source = self.ObjectItemAssociationStatus, target = self.ObjectItemAssociation, multiplicity = 1, rdSeq = step2ReadSeq}

let step3ReadPlan1 = Tuple{sourceAttr = self.ObjectItemAssociation.object-item-association-object-object-item-id, targetAttr = self.ObjectItem.object-item-id}

let step3ReadSeq = Sequence{ step3ReadPlan1}

let step3 = Tuple{source = self.ObjectItemAssociation, target = self.ObjectItem, multiplicity = 2, rdSeq = step3ReadSeq}

let step4ReadPlan 1 = Tuple{sourceAttr = self.ObjectItemAssociation.object-item-association-subject-object-item-id, targetAttr = self.ObjectItem.object-item-id}

let step4 = Tuple{source = self.ObjectItemAssociation, target = self.ObjectItem, multiplicity = 2, rdSeq = step4ReadSeq}

let constructionSequence = Sequence{self.ObjectItemAssociationStatus, step1, step2, step3, step4}

Enclosing Transactional: Object Item Assoc Status

Enclosed artifacts are presented in the following table along with any contraints governing their inclusion in the aggregation or mashaling of data through the transaction:

| Connector | Subtented (Enclosed) Element | Constraints and Tagged Values |
|------------------------------|-----------------------------------|--|
| Name: | ObjectItemAssociation («Wrapper») | Navigation Constraints: |
| Type: Aggregation | | Tagged Values: |
| Name: | ObjectItem («Wrapper») | Navigation Constraints: |
| Type: Aggregation | | Tagged Values: |
| Name: Identifier Watch Point | ObjectItemAssociationStatus | Navigation Constraints: |
| Type: Aggregation | (Wrapper») | Tagged Values: |
| | | isIdentifier = True; isWatchPoint = True |
| Name: | Absolute_Reporting_Data | Navigation Constraints: |
| Type: Aggregation | («Transactional») | |
| | | Tagged Values: |

C.11.5 Object_Item_Capability

The Object_Item _Capability Transactional Artifact captures information about the perceived capabilities of a specific object-item. This transactional encloses the Capability_Composite Transactional Artifact in which the normal capabilities of the object-types are kept.

oclConstructionSequence

Context Object_Item_Capability

let step1ReadPlan1 = Tuple{sourceAttr = self.ObjectItemCapability.capability-id, targetAttr = self.Capability_Composite.capability-id} let step1ReadSeq = Sequence{ step1ReadPlan1}

let step1 = Tuple{source = self.ObjectItemCapability, target = self.Capability_Composite, multiplicity = 1, rdSeq = step 1 ReadSeq} let constructionSequence = Sequence{self.ObjectItemCapability, step1}

Enclosing Transactional: Object Item Capability

Enclosed artifacts are presented in the following table along with any contraints governing their inclusion in the aggregation or mashaling of data through the transaction:

| Connector | Subtented (Enclosed) Element | Constraints and Tagged Values |
|-----------------------------|---|--|
| Name: Identifier WatchPoint | ObjectItemCapability (Wrapper») | Navigation Constraints: |
| Type: Aggregation | | Tagged Values: |
| | | isIdentifier = Trueis Watch Point = True |
| Name: Type: Aggregation | Capability_Composite (Transactional ») | Navigation Constraints: |
| | | Tagged Values: |
| Name: Type: Aggregation | Absolute_Reporting_Data («Transactional») | Navigation Constraints: |
| 71 33 3 | | Tagged Values: |
| Name: Type: Aggregation | ObjectItem («Wrapper») | Navigation Constraints: |
| 176-11-90-20-40-11 | | Tagged Values: |

C.11.6 Object_Item_Group_Account

The Object _Item _Group _Account Transactional Artifact captures information about the accounting for a set of groups (person-types) that are associated to object-items normally as the result of an action (e.g. the number killed or injured in a bomb blast, by person-type). This transactional encloses the Object_Item_Group_Account_Detail Transactional Artifact in which the detailed statistics are kept. It also encloses the Absolute_Reporting_Data Transactional Artifact in which information about the group-account association report is captured.

ocl Construction Sequence

Context Object_Item_Group_Account

let step1ReadSeq = Sequence{ step1ReadPlan1}
let step1 = Tuple{source = self.ObjectItemGroupAccount, target = self.Action, multiplicity = 1, rdSeq = step1 ReadSeq}
let step2ReadPlan1 = Tuple{sourceAttr = self.ObjectItemGroupAccount.object-item-id, targetAttr = self.Object_Item_Group_Account_Detail.object-item-id}
let step2ReadPlan2 = Tuple{sourceAttr = self.ObjectItemGroupAccount.object-item-group-account-index, targetAttr = self.Object_Item_Group_Account_Detail.object-item-group-account-index}
let step2ReadSeq = Sequence{ step2ReadPlan1, step2ReadPlan2}
let step2 = Tuple{source = self.ObjectItemGroupAccount, target = self.Object_Item_Group_Account_Detail, multiplicity = 1, rdSeq = step2ReadSeq}

let step1ReadPlan1 = Tuple{sourceAttr = self.ObjectItemGroupAccount.action-id, targetAttr = self.Action.action-id}

let step3ReadPlan1 = Tuple{sourceAttr = self.ObjectItemGroupAccount.reporting-data-id, targetAttr = self.Absolute Reporting Data.reporting-data-absolute-timing-reporting-data-id}

 $let\ step 3 = Tuple \{ source = self. Object | temGroup Account, target = self. Absolute_Reporting_Data, multiplicity = 1, rdSeq = step 3 ReadSeq \}$

 $let step 4 Read Plan 1 = Tuple \{source Attr = self. Object Item Group Account. object-item-id, target Attr = self. Object Item. object-item-id\}$

let step4ReadSeq = Sequence{ step4ReadPlan1}

let step4 = Tuple{source = self.ObjectItemGroupAccount, target = self.ObjectItem, multiplicity = 1, rdSeq = step4ReadSeq} let constructionSequence = Sequence{self.ObjectItemGroupAccount, step1, step2, step3, step4}

Enclosing Transactional: Object_Item_Group_Account

| Subtented (Enclosed) Element | Constraints and Tagged Values |
|---|---|
| ObjectItemG rou pAccou nt | Navigation Constraints: |
| («Wrapper») | Tagged Values: |
| | isIdentifier = True; isWatchPoint = True |
| Object_Item_Grou p_Accou nt_Detail | Navigation Constraints: |
| («Transactional») | Tagged Values: |
| Action («Wrapper») | Navigation Constraints: |
| | Tagged Values: |
| ObjectItem («Wrapper») | Navigation Constraints: |
| | Tagged Values: |
| Absolute_Reporting_Data («Transactional») | Navigation Constraints: |
| | ObjectItemG rou pAccou nt («Wrapper») Object_Item_Grou p_Accou nt_Detail («Transactional») Action («Wrapper») ObjectItem («Wrapper») |

| | Tagged Values: |
|--|----------------|

C.11.7 Object_Item_Group_Account_Detail

The Object_Item_Group_Account_Detail Transactional Artifact captures information about the total count and condition of a specific group (person-types) that is included in a specific Object Item Group Account, and categorized by a specific Group Characteristic.

oclConstructionSequence

Context Object_Item_Group_Account_Detail

let step1ReadPlan1 = Tuple{sourceAttr = self.ObjectItemGroupAccountDetail.group-characteristic-id, targetAttr = self.GroupCharacteristic.group-characteristic-id}

let step1ReadSeg = Sequence{ step1ReadPlan1}

let step1 = Tuple{source = self.ObjectItemGroupAccountDetail, target = self.GroupCharacteristic, multiplicity = 1, rdSeq = step 1 ReadSeq}

 $let step 2 Read Plan \ 1 = Tuple \{source Attr = self. Object Item Group Account Detail.person-type-id, target Attr = self. Person Type.person-type-id \}$

let step2ReadSeq = Sequence{ step2ReadPlan1}

let step2 = Tuple{source = self.ObjectItemGroupAccountDetail, target = self.PersonType, multiplicity = 1, rdSeq = step2ReadSeq}

let constructionSequence = Sequence{self.ObjectItemGroupAccountDetail, step1, step2}

Enclosing Transactional: Object Item Group Account Detail

| Connector | Subtented (Enclosed) Element | Constraints and Tagged Values |
|-------------------------------------|--|------------------------------------|
| Name: | PersonType («Wrapper») | Navigation Constraints: |
| Type: Aggregation | | Tagged Values: |
| Name: Type: Aggregation | GroupCharacteristic («Wrapper») | Navigation Constraints: |
| Type: Aggregation | | Tagged Values: |
| Name: Identifier Type: Aggregation | ObjectItemGroupAccountDetail («Wrapper») | Navigation Constraints: |
| Type. Aggregation | («vvi appei») | Tagged Values: isldentifier = True |

C.11.8 Object_Item_Hostility_Status

The Object_Item_Hostility_Status Transactional Artifact captures information about the perceived hostility classification of an Object_Item as determined by the classifying / reporting organization. This transactional also encloses the Absolute Reporting Data Transactional Artifact in which information about the status report is captured.

oclConstructionSequence

Context Object_Item_Hostility_Status

 $let step1ReadPlan1 = Tuple \{ sourceAttr = self. ObjectItemHostilityStatus. reporting-data-id, targetAttr = self. Absolute_Reporting_Data. reporting-data-absolute-timing-reporting-data-id \}$

let step1ReadSeq = Sequence{ step1ReadPlan1}

let step1 = Tuple{source = self.ObjectItemHostilityStatus, target = self.Absolute_Reporting_Data, multiplicity = 1, rdSeq = step 1
ReadSeq}

let step2ReadPlan1 = Tuple{sourceAttr = self.ObjectItemHostilityStatus.object-item-id, targetAttr = self.ObjectItem.object-item-id} let step2ReadSeq = Sequence{ step2ReadPlan1}

let step2 = Tuple{source = self.ObjectItemHostilityStatus, target = self.ObjectItem, multiplicity = 1, rdSeq = step2ReadSeq} let constructionSequence = Sequence{self.ObjectItemHostilityStatus, step1, step2}

Enclosing Transactional: Object Item Hostility Status

Enclosed artifacts are presented in the following table along with any contraints governing their inclusion in the aggregation or mashaling of data through the transaction:

| Connector | Subtented (Enclosed) Element | Constraints and Tagged Values |
|-----------------------------|---|--|
| Name: Identifier WatchPoint | ObjectItem HostilityStatus | Navigation Constraints: |
| Type: Aggregation | (Wrapper») | Tagged Values: |
| | | isIdentifier = True; isWatchPoint = True |
| Name: | ObjectItem («Wrapper») | Navigation Constraints: |
| Type: Aggregation | | Tagged Values: |
| Name: Type: Aggregation | Absolute_Reporting_Data («Transactional») | Navigation Constraints: Tagged Values: |

C.11.9 Object_Item_Reference_Assoc

The Object Item Reference Association Transactional Artifact captures information about the nature of the relationship

between a specific object-item and a specific reference.

oclConstructionSequence

Context Object Item Reference Assoc

let step1 ReadPlan 1 = Tuple{sourceAttr = self.ObjectItemReferenceAssociation.reference-id, targetAttr = self.Reference.reference-id} let step1ReadSeq = Sequence{ step1ReadPlan1}

let step1 = Tuple{source = self.ObjectItemReferenceAssociation, target = self.Reference, multiplicity = 1, rdSeq = step 1 ReadSeq}

let step2ReadPlan1 = Tuple{sourceAttr = self.Reference.security-classification-id, targetAttr = self.SecurityClassification.security-classification-id}

let step2ReadSeq = Sequence{ step2ReadPlan1}

let step2 = Tuple{source = self.Reference, target = self.SecurityClassification, multiplicity = 0. .1, rdSeq = step2ReadSeq}

 $let step 3 Read Plan \ 1 = Tuple \{source Attr = self. Object I tem Reference Association. object-item-id, target Attr = self. Object I tem-id \}$

let step3ReadSeq = Sequence{ step3ReadPlan1}

 $let step 3 = Tuple \{ source = self. Object | temReference Association, target = self. Object | temPeter = 1, rdSeq = step 3 | ReadSeq \} \} \\$

let constructionSequence = Sequence{self.ObjectItemReferenceAssociation, step1, step2, step3}

Enclosing Transactional: Object_Item_Reference_Assoc

| Connector | Subtented (Enclosed) Element | Constraints and Tagged Values |
|------------------------------|-------------------------------------|--|
| Name: | Reference («Wrapper») | Navigation Constraints: |
| Type: Aggregation | | Tagged Values: |
| Name: Identifier Watch Point | ObjectItemReferenceAssociation | Navigation Constraints: |
| Type: Aggregation | («Wrapper») | Tagged Values: |
| | | isIdentifier = True; isWatchPoint = True |
| Name: | ObjectItem («Wrapper») | Navigation Constraints: |
| Type: Aggregation | | Tagged Values: |
| Name: Type: Aggregation | Secu rityClassification («Wrapper») | Navigation Constraints: |
| 71 1.000 | | Tagged Values: |

C.11.10 Object_Item_Type

The Object Item Type Transactional Artifact captures information about the association of a specific object-item to a specific object type. This transactional encloses the Absolute Reporting Data Transactional Artifact in which information about the association assignment report is captured.

oclConstructionSequence

Context Object_Item_Type

let step1 ReadPlan 1 = Tuple{sourceAttr = self.ObjectItemType.reporting-data-id, targetAttr = self.Absolute_Reporting_Data.reporting-data-absolute-timing-reporting-data-id}

let step1ReadSeq = Sequence{ step1ReadPlan1}

let step1 = Tuple{source = self.ObjectItemType, target = self.Absolute_Reporting_Data, multiplicity = 1, rdSeq = step 1 ReadSeq}

let step2ReadPlan 1 = Tuple{sourceAttr = self.ObjectItemType.object-type-id, targetAttr = self.ObjectType.object-type-id}

let step2ReadSeg = Sequence{ step2ReadPlan1}

let step2 = Tuple{source = self.ObjectItemType, target = self.ObjectType, multiplicity = 1, rdSeq = step2ReadSeq}

let step3ReadPlan1 = Tuple{sourceAttr = self.ObjectItemType.object-item-id, targetAttr = self.ObjectItem.object-item-id}

let step3ReadSeq = Sequence{ step3ReadPlan1}

let step3 = Tuple{source = self.ObjectItemType, target = self.ObjectItem, multiplicity = 1, rdSeq = step3ReadSeq}

let constructionSequence = Sequence{self.ObjectItemType, step1, step2, step3}

Enclosing Transactional: Object Item Type

| Connector | Subtented (Enclosed) Element | Constraints and Tagged Values |
|---|---------------------------------|--|
| Name: Identifier Watch Point Type: Aggregation | ObjectItemType («Wrapper») | Navigation Constraints: |
| 7 | | Tagged Values: |
| | | isIdentifier = Trueis Watch Point = True |
| Name: | ObjectType («Wrapper») | Navigation Constraints: |
| Type: Aggregation | | Tagged Values: |
| Name: Type: Aggregation | ObjectItem («Wrapper») | Navigation Constraints: |

| | | Tagged Values: |
|-------------------|-------------------------|-------------------------|
| Name: | Absolute_Reporting_Data | Navigation Constraints: |
| Type: Aggregation | («Transactional») | Tagged Values: |

C.11.11 Object_Reference

The Object Reference Transactional Artifact captures information about a specific local frame of reference or Relative Coordinate System specified with respect to the location of a specific object-item. An Object Reference is one of two ways (the other is a Point Reference) that a Relative Coordinate System can be defined. This transactional also encloses the Absolute Reporting Data Transactional Artifact in which information about the status report is captured.

oclConstructionSequence

Context Object_Reference

let step1 ReadPlan 1 = Tuple{sourceAttr = self.ObjectReference.object-reference-object-item-id, targetAttr = self.ObjectItemLocation.object-item-id}

let step1ReadPlan2 = Tuple{sourceAttr = self.ObjectReference.object-reference-location-id, targetAttr =
self.ObjectItemLocation.location-id}

let step1 ReadPlan3 = Tuple{sourceAttr = self.ObjectReference.object-reference-object-item-location-index, targetAttr = self.ObjectItemLocation.object-item-location-index}

let step1ReadSeq = Sequence{ step1ReadPlan1, step1ReadPlan2, step1ReadPlan3}

let step1 = Tuple{source = self.ObjectReference, target = self.ObjectItemLocation, multiplicity = 1, rdSeq = step 1 ReadSeq}

 $let step 2 Read Plan 1 = Tuple \{source Attr = self. Object Item Location. reporting-data-id, target Attr = self. Absolute_Reporting_Data. reporting-data-id\}$

let step2ReadSeq = Sequence{ step2ReadPlan1}

let step2 = Tuple{source = self.ObjectItemLocation, target = self.Absolute_Reporting_Data, multiplicity = 1, rdSeq = step2ReadSeq}

 $let\ step 3 ReadPlan 1 = Tuple \{ source Attr = self. Object I tem-location. object-item-id,\ target Attr = self. Object I tem-id \}$

let step3ReadSeg = Seguence{ step3ReadPlan1}

 $let \ step 3 = Tuple \{ source = self. Object | tem Location, \ target = self. Object | tem, \ multiplicity = 1, \ rdSeq = step 3 ReadSeq \}$

 $let\ step 4 Read Plan 1 = Tuple \{source Attr = self. Object I tem Location. location-id,\ target Attr = self. Location. location-id\}$

let step4ReadSeq = Sequence{ step4ReadPlan1}

let step4 = Tuple{source = self.ObjectItemLocation, target = self.Location, multiplicity = 1, rdSeq = step4ReadSeq}

let step5ReadPlan 1 = Tuple{sourceAttr = self.ObjectReference.relative-coordinate-system-id, targetAttr = self.RelativeCoordinateSystem.relative-coordinate-system-id}

let step5ReadSeq = Sequence{ step5ReadPlan1}

let step5 = Tuple{source = self.ObjectReference, target = self.RelativeCoordinateSystem, multiplicity = 1, rdSeq = step5ReadSeq}

let constructionSequence = Sequence{self.ObjectReference, step1, step2, step3, step4, step5}

Enclosing Transactional: Object_Reference

| Connector | Subtented (Enclosed) Element | Constraints and Tagged Values |
|-------------------------|---|---|
| Name: | RelativeCoordi nateSystem | Navigation Constraints: |
| Type: Aggregation | («Wrapper») | ObjectReference_Enforced_RelativeCoordinateSystem: inv: self.RelativeCoordi nateSystem .relative- |
| | | coordi nate-system-reference-category-code='OBJ REF' |
| | | Tagged Values: |
| Name: | Location («Wrapper») | Navigation Constraints: |
| Type: Aggregation | | Tagged Values: |
| Name: | ObjectItem («Wrapper») | Navigation Constraints: |
| Type: Aggregation | | Tagged Values: |
| Name: | ObjectItemLocation («Wrapper») | Navigation Constraints: |
| Type: Aggregation | | Tagged Values: |
| Name: Identifier | ObjectReference («Wrapper») | Navigation Constraints: |
| Watch Point | | Tagged Values: |
| Type: Aggregation | | IsWatchPoint = True; isIdentifier = True |
| Name: Type: Aggregation | Absolute_Reporting_Data («Transactional») | Navigation Constraints: |
| 1,46. 7881 6841011 | , | Tagged Values: |

C.12 ObjectType

C.12.1 Object_Item_Object_Type_Establishment

The Object _Item _Object _Type _Establishment Transactional Artifact captures information about the object-items in an establishment.

oclConstructionSequence

Context Object_Item_Object_Type_Establishment

let step1 ReadPlan 1 = Tuple{sourceAttr = self.ObjectItemObjectTypeEstablishment.established-object-type-id, targetAttr = self.ObjectTypeEstablishment.established-object-type-id}

let step1ReadPlan2 = Tuple{sourceAttr = self.ObjectItemObjectTypeEstablishment.object-type-establishment-index, targetAttr = self.ObjectTypeEstablishment.object-type-establishment-index}

let step1ReadSeq = Sequence{ step1ReadPlan1, step1ReadPlan2}

let step1 = Tuple{source = self.ObjectItemObjectTypeEstablishment, target = self.ObjectTypeEstablishment, multiplicity = 1, rdSeq = step1ReadSeq}

let step2ReadPlan1 = Tuple{sourceAttr = self.ObjectItemObjectTypeEstablishment.object-item-id, targetAttr = self.ObjectItem.object-item-id} let step2ReadSeq = Sequence{ step2ReadPlan1}

let step2 = Tuple{source = self.ObjectItemObjectTypeEstablishment, target = self.ObjectItem, multiplicity = 1, rdSeq = step2ReadSeq} let constructionSequence = Sequence{self.ObjectItemObjectTypeEstablishment, step1, step2}

Enclosing Transactional: Object Item Object Type Establishment

| Connector | Subtented (Enclosed) Element | Constraints and Tagged Values |
|------------------------------|---------------------------------------|--|
| Name: Identifier Watch Point | ObjectItemObjectTypeEstablish ment | Navigation Constraints: |
| Type: Aggregation | («Wrapper») | Tagged Values: |
| | | isIdentifier = Trueis Watch Point = True |
| Name: Type: Aggregation | ObjectItem («Wrapper») | Navigation Constraints: |
| 35 5 | | Tagged Values: |
| Name: Type: Aggregation | ObjectTypeEsta blish ment («Wrapper») | Navigation Constraints: |
| i ype. Aggregation | | Tagged Values: |

| Name: Type: Aggregation | Object_Type_Establishment («Transactional») | Navigation Constraints: Tagged Values: |
|-------------------------|--|--|
| Name: Type: Aggregation | ObjectType («Wrapper») | Navigation Constraints: Tagged Values: |

C.12.2 Object_Type

The Object _Type Transactional Artifact captures information about an individually identified class of objects that have military significance.

oclConstructionSequence

Context Object Type

```
let step1 ReadPlan 1 = Tuple{sourceAttr = self.ObjectType.object-type-id, targetAttr = self.Person_Type.person-type-id}
let step1ReadSeq = Sequence{ step1ReadPlan1}
let step1 = Tuple{source = self.ObjectType, target = self.Person_Type, multiplicity = 1, rdSeq = step1 ReadSeq}
let step2ReadPlan 1 = Tuple{sourceAttr = self.ObjectType.object-type-id, targetAttr = self.Materiel Type.materiel-type-id}
let step2ReadSeq = Sequence{ step2ReadPlan1}
let step2 = Tuple{source = self.ObjectType, target = self.Materiel_Type, multiplicity = 1, rdSeq = step2ReadSeq}
let step3ReadPlan1 = Tuple{sourceAttr = self.ObjectType.object-type-id, targetAttr = self.Facility Type.facility-type-id}
let step3ReadSeq = Sequence{ step3ReadPlan1}
let step3 = Tuple{source = self.ObjectType, target = self.Facility_Type, multiplicity = 1, rdSeq = step3ReadSeq}
let step4ReadPlan1 = Tuple{sourceAttr = self.ObjectType.object-type-id, targetAttr = self.Organisation Type.organisation-type-id}
let step4ReadSeq = Sequence{ step4ReadPlan1}
let step4 = Tuple{source = self.ObjectType, target = self.Organisation Type, multiplicity = 1, rdSeq = step4ReadSeq}
let step5ReadPlan 1 = Tuple{sourceAttr = self.ObjectType.object-type-id, targetAttr = self.FeatureType.feature-type-id}
let step5ReadSeq = Sequence{ step5ReadPlan1}
let step5 = Tuple{source = self.ObjectType, target = self.FeatureType, multiplicity = 1, rdSeq = step5ReadSeq}
let step6ReadPlan1 = Tuple{sourceAttr = self.FeatureType.feature-type-id, targetAttr = self.ControlFeature_Type.control-feature-
type-id}
let step6ReadSeq = Sequence{ step6ReadPlan1}
let step6 = Tuple{source = self.FeatureType, target = self.ControlFeature_Type, multiplicity = 1, rdSeq = step6ReadSeq}
let step7ReadPlan1 = Tuple{sourceAttr = self.FeatureType.feature-type-id, targetAttr = self.GeographicFeature Type.geographic-
feature-type-id}
let step7ReadSeg = Seguence{ step7ReadPlan1}
let step7 = Tuple{source = self.FeatureType, target = self.GeographicFeature Type, multiplicity = 1, rdSeq = step7ReadSeq}
```

let constructionSequence = Sequence{self.ObjectType, step1, step2, step3, step4, step5, step6, step7}

Enclosing Transactional: Object_Type

| Connector | Subtented (Enclosed) Element | Constraints and Tagged Values |
|------------------------------------|---|---|
| Name: Identifier Type: Aggregation | ObjectType («Wrapper») | Navigation Constraints: Tagged Values: isIdentifier = True |
| Name: Type: Aggregation | Person_Type («Transactional») | Navigation Constraints: ObjectType_Discriminator_Person_Type: inv: self.ObjectType.object-type-category-code='PE' |
| Name: Type: Aggregation | Materiel_Type («Transactional») | Tagged Values: Navigation Constraints: ObjectType_Discriminator_Materiel_Type: inv: self.ObjectType.object-type-category-code='MA' Tagged Values: |
| Name: Type: Aggregation | Organisation_Type (Tra nsactiona I») | Navigation Constraints: ObjectType_Discriminator_Organisation_Type: inv: self.ObjectType.object-type-category-code='OR' Tagged Values: |
| Name: Type: Aggregation | GeographicFeature_Type (Tra nsactiona I») | Navigation Constraints: FeatureType_Discriminator_GeographicFeature_Type: inv: self. FeatureType.Feature-type-category-code='GF' Tagged Values: |
| Name: Type: Aggregation | Facility_Type («Transactional») | Navigation Constraints: ObjectType_Discriminator_Facility_Type: inv:self.ObjectType.object-type-category-code=' FA' Tagged Values: |
| Name: Type: Aggregation | FeatureType («Wrapper») | Navigation Constraints: ObjectType_Discriminator_FeatureType: inv: self.ObjectType.object-type-category-code='FE' Tagged Values: |

| Name: | Control Feature_Type | Navigation Constraints: |
|-------------------|----------------------|--|
| Type: Aggregation | (Tra nsactiona I») | FeatureType_Discriminator_Control Feature_Type: |
| | | inv: self. FeatureType.Feature-type-category-code='CF' |
| | | |
| | | Tagged Values: |

C.12.3 Object_Type_Affiliation

The Object _Type _Affiliation Transactional Artifact captures information about the allegiances or affiliations to which an object-type may be assigned. Four classes of affiliations (geopolitical, religion, ethnic group, and functional group) provide a rationally organized set of values to enable the capture of multiple affiliations.

oclConstructionSequence

Context Object_Type_Affiliation

```
let step1ReadPlan1 = Tuple{sourceAttr = self.ObjectTypeAffiliation.object-type-id, targetAttr = self.Object_Type.object-type-id}
let step1ReadSeg = Seguence{ step1ReadPlan1}
let step1 = Tuple{source = self.ObjectTypeAffiliation, target = self.Object_Type, multiplicity = 1, rdSeq = step1ReadSeq}
let step2ReadPlan1 = Tuple{sourceAttr = self.ObjectTypeAffiliation.affiliation-id, targetAttr = self.Affiliation.affiliation.id}
let step2ReadSeg = Sequence{ step2ReadPlan1}
let step2 = Tuple{source = self.ObjectTypeAffiliation, target = self.Affiliation, multiplicity = 0.. 1, rdSeq = step2ReadSeq}
let step3ReadPlan1 = Tuple{sourceAttr = self.Affiliation.affiliation-id, targetAttr = self.AffiliationReligion.affiliation-id}
let step3ReadSeg = Sequence{ step3ReadPlan1}
let step3 = Tuple{source = self.Affiliation, target = self.AffiliationReligion, multiplicity = 1, rdSeq = step3ReadSeq}
let step4ReadPlan1 = Tuple{sourceAttr = self.Affiliation.id}, targetAttr = self.AffiliationGeopolitical.affiliation-id}
let step4ReadSeq = Sequence{ step4ReadPlan1}
let step4 = Tuple{source = self.Affiliation, target = self.AffiliationGeopolitical, multiplicity = 1, rdSeq = step4ReadSeq}
let step5ReadPlan1 = Tuple{sourceAttr = self.Affiliation.affiliation-id, targetAttr = self.AffiliationFunctionalGroup.affiliation-id}
let step5ReadSeq = Sequence{ step5ReadPlan1}
let step5 = Tuple{source = self.Affiliation, target = self.AffiliationFunctionalGroup, multiplicity = 1, rdSeq = step5ReadSeq}
let step6ReadPlan1 = Tuple{sourceAttr = self.Affiliation.id, targetAttr = self.AffiliationEthnicGroup.affiliation-id}
let step6ReadSeq = Sequence{ step6ReadPlan1}
let step6 = Tuple{source = self.Affiliation, target = self.AffiliationEthnicGroup, multiplicity = 1, rdSeq = step6ReadSeq}
let constructionSequence = Sequence{self.ObjectTypeAffiliation, step1, step2, step3, step4, step5, step6}
```

Enclosing Transactional: Object_Type_Affiliation

| Connector | Subtented (Enclosed) Element | Constraints and Tagged Values | |
|---|--|---|--|
| Name: Type: Aggregation | AffiliationFunctionalGroup («Wrapper») | Navigation Constraints: Affiliation_Discriminator_AffiliationFunctionalGroup: inv: self.Affi liation .affiliation-category-code='AFLFNC' Tagged Values: | |
| Name: Type: Aggregation | Affi liationGeopolitical («Wrapper») | Navigation Constraints: Affiliation_Discriminator_AffiliationGeopolitical: inv: self.Affi liation .affiliation-category-code='AFLGEO' | |
| Name: Type: Aggregation | AffiliationEthnicGroup («Wrapper») | Tagged Values: Navigation Constraints: Affiliation_Discriminator_AffiliationEthnicGroup: inv: self.Affi liation .affiliation-category-code='AFLETH' Tagged Values: | |
| Name: Identifier WatchPoint Type: Aggregation | ObjectTypeAffiliation («Wrapper») | Navigation Constraints: Tagged Values: isldentifier = True; isWatchPoint = True | |
| Name: Type: Aggregation | AffiliationReligion («Wrapper») | Navigation Constraints: Affiliation_Discriminator_AffiliationReligion: inv: self.Affi liation .affiliation-category-code='AFLREL' Tagged Values: | |
| Name: Type: Aggregation | Affiliation («Wrapper») | Navigation Constraints: Tagged Values: | |
| Name: Type: Aggregation | Object_Type («Transactional») | Navigation Constraints: Tagged Values: | |

C.12.4 Object_Type_Capability_Norm

The Object_Type _Capability _Norm Transactional Artifact captures information about the standard value of a specific capability of a specific object-type. This transactional encloses the Capability_Composite Transactional Artifact in which the normal capabilities of the object-types are kept.

oclConstructionSequence

Context Object_Type_Capability_Norm

 $let step1ReadPlan1 = Tuple \\ sourceAttr = self.ObjectTypeCapabilityNorm.capability-id, targetAttr = self.Capability_Composite.capability-id\\ \\ let step1ReadSeq = Sequence\\ \\ step1ReadPlan1\\ \\ \\ \\ \\$

let step1 = Tuple{source = self.ObjectTypeCapabilityNorm, target = self.Capability_Composite, multiplicity = 1, rdSeq = step 1 ReadSeq} let step2ReadPlan1 = Tuple{sourceAttr = self.ObjectTypeCapabilityNorm.object-type-id, targetAttr = self.ObjectType.object-type-id} let step2ReadSeq = Sequence{ step2ReadPlan1}

 $let \ step2 = Tuple \{ source = self. ObjectTypeCapabilityNorm, \ target = self. ObjectType, \ multiplicity = 1, \ rdSeq = step2ReadSeq \} \\ let \ constructionSequence = Sequence \{ self. ObjectTypeCapabilityNorm, \ step1, \ step2 \} \\$

Enclosing Transactional: Object_Type_Capability_Norm

Enclosed artifacts are presented in the following table along with any contraints governing their inclusion in the aggregation or mashaling of data through the transaction:

| Connector | Subtented (Enclosed) Element | Constraints and Tagged Values |
|------------------------------|---|--|
| Name: Identifier Watch Point | ObjectTypeCapabilityNorm | Navigation Constraints: |
| Type: Aggregation | («Wrapper») | Tagged Values: |
| | | isIdentifier = True; isWatchPoint = True |
| Name: | ObjectType («Wrapper») | Navigation Constraints: |
| Type: Aggregation | | Tagged Values: |
| Name: Type: Aggregation | Capability_Composite («Transactional») | Navigation Constraints: Tagged Values: |

C.12.5 Object_Type_Establishment

The Object _Type _Establishment Transactional Artifact captures the instances of authorisation or other form of specification which associates with the established object type under specified conditions.

Object_Type_Establishment is a support transactional of Transactional Artifacts
Object_Item_Object_Type_Establishment and Object_Type_Establishment_Detail.

oclConstructionSequence

Context Object_Type_Establishment

 $let step1ReadPlan1 = Tuple \{ sourceAttr = self.ObjectTypeEstablishment.established-object-type-id, targetAttr = self.ObjectType.object-type-id \} \\$

let step1ReadSeq = Sequence{ step1ReadPlan1}

let step1 = Tuple{source = self.ObjectTypeEstablishment, target = self.ObjectType, multiplicity = 1, rdSeq = step1ReadSeq}

let constructionSequence = Sequence{self.ObjectTypeEstablishment, step1}

Enclosing Transactional: Object_Type_Establishment

Enclosed artifacts are presented in the following table along with any contraints governing their inclusion in the aggregation or mashaling of data through the transaction:

| Subtented (Enclosed) Element | Constraints and Tagged Values |
|---------------------------------------|--|
| ObjectType («Wrapper») | Navigation Constraints: Tagged Values: |
| ObjectTypeEsta blish ment («Wrapper») | Navigation Constraints: Tagged Values: isIdentifier = True |
| | Element ObjectType («Wrapper») ObjectTypeEsta blish ment |

C.12.6 Object_Type_Establishment_Detail

The Object _Type _Establishment _Detail Transactional Artifact captures information about the number of a specific object-type that is authorized in a specific composition or object-type-establishment. It encloses the Transactional Artifact Object Type Establishment.

oclConstructionSequence

 $Context\ Object_Type_Establishment_Detail$

 $let step 1 \ ReadPlan \ 1 = Tuple \{ source Attr = self. Object Type Establishment Object Type Detail. established-object-type-id, target Attr = self. Object Type Establishment. established-object-type-id \}$

let step1 ReadPlan2 = Tuple{sourceAttr = self.ObjectTypeEstablishmentObjectTypeDetail.object-type-establishment-index, targetAttr = self.ObjectTypeEstablishment.object-type-establishment-index}

let step1ReadSeq = Sequence{ step1ReadPlan1, step1ReadPlan2}

let step1 = Tuple{source = self.ObjectTypeEstablishmentObjectTypeDetail, target = self.ObjectTypeEstablishment, multiplicity = 1, rdSeq =

step1 ReadSeq}

let step2ReadPlan 1 = Tuple{sourceAttr = self.ObjectTypeEstablishment.established-object-type-id, targetAttr = self.ObjectType.object-type-id} let step2ReadSeq = Sequence{ step2ReadPlan1}

 $let step2 = Tuple \{ source = self. Object Type Establishment, target = self. Object Type, multiplicity = 2, rdSeq = step2 ReadSeq \} \\$

 $let step 3 Read Plan \ 1 = Tuple \{source Attr = self. Object Type Establish ment Object Type Detail. object - type-establish ment - object - type-detail-object - type-id, target Attr = self. Object Type Establish ment. established - object - type-id\}$

 $let step 3 Read Plan 2 = Tuple \{ source Attr = self. Object Type Establish ment Object Type Detail. object-type-establish ment-index, target Attr = self. Object Type Establish ment. object-type-establish ment-index let step 3 Read Seq = Sequence \{ step 3 Read Plan 1, step 3 Read Plan 2 \}$

let step3 = Tuple{source = self.ObjectTypeEstablishmentObjectTypeDetail, target = self.ObjectTypeEstablishment, multiplicity = 1, rdSeq = step3ReadSeq}

 $let step 4 Read Plan 1 = Tuple \{ source Attr = self. Object Type Establish ment Object Type Detail. object - type-establish ment - object - type-id, target Attr = self. Object - type-id \}$

let step4ReadSeq = Sequence{ step4ReadPlan1}

let step4 = Tuple{source = self.ObjectTypeEstablishmentObjectTypeDetail, target = self.ObjectType, multiplicity = 2, rdSeq = step4ReadSeq}

let constructionSequence = Sequence{self.ObjectTypeEstablishmentObjectTypeDetail, step1, step2, step3, step4}

Enclosing Transactional: Object_Type_Establishment_Detail

| Connector | Subtented (Enclosed) Element | Constraints and Tagged Values |
|---|--|---|
| Name: Identifier Watch Point Type: Aggregation | ObjectTypeEsta blish mentObjectTypeDetail («Wrapper») | Navigation Constraints: Tagged Values: isIdentifier = True; isWatchPoint = True |
| Name: Type: Aggregation | ObjectType («Wrapper») | Navigation Constraints: Tagged Values: |
| Name: Type: Aggregation | Object_Type_Establishm ent («Transactional») | Navigation Constraints: Tagged Values: |
| Name: Type: Aggregation | ObjectTypeEstablishment («Wrapper») | Navigation Constraints: Tagged Values: |
| Name: Type: Aggregation | ObjectItemObjectTypeEstablish ment («Wrapper») | Navigation Constraints: Tagged Values: |

C.12.7 Object_Type_Reference_Assoc

The Object_Type_Reference_Association Transactional Artifact captures information about the nature of the relationship between a specific object-type and a specific reference. This transactional encloses the Absolute_Reporting_Data Transactional Artifact in which information about the association status report is captured.

oclConstructionSequence

Context Object_Type_Reference_Assoc

let step1 ReadPlan 1 = Tuple{sourceAttr = self.ObjectTypeReferenceAssociation.reference-id, targetAttr = self.Reference.reference-id} let step1ReadSeq = Sequence{ step1ReadPlan1}

let step1 = Tuple{source = self.ObjectTypeReferenceAssociation, target = self.Reference, multiplicity = 1, rdSeq = step 1 ReadSeq} let step2ReadPlan 1 = Tuple{sourceAttr = self.Reference.security-classification-id, targetAttr = self.SecurityClassification.security-classification-id}

let step2ReadSeq = Sequence{ step2ReadPlan1}

 $let \ step 2 = Tuple \{ source = self. Reference, \ target = self. Security Classification, \ multiplicity = 1, \ rdSeq = step 2 ReadSeq \}$

 $let\ step 3 Read Plan\ 1 = Tuple \{source Attr = self. Object Type Reference Association. object-type-id,\ target Attr = self. Object Type-object-type-id\}$

let step3ReadSeg = Seguence{ step3ReadPlan1}

let step3 = Tuple{source = self.ObjectTypeReferenceAssociation, target = self.ObjectType, multiplicity = 1, rdSeq = step3ReadSeq}

let constructionSequence = Sequence{self.ObjectTypeReferenceAssociation, step1, step2, step3}

Enclosing Transactional: Object_Type_Reference_Assoc

| Connector | Subtented (Enclosed) Element | Constraints and Tagged Values |
|------------------------------|-------------------------------------|--|
| Name: | Secu rityClassification («Wrapper») | Navigation Constraints: |
| Type: Aggregation | | Tagged Values: |
| Name: Identifier Watch Point | ObjectTypeReferenceAssociation | Navigation Constraints: |
| Type: Aggregation | («Wrapper») | Tagged Values: |
| | | isIdentifier = True; isWatchPoint = True |
| Name: | Reference («Wrapper») | Navigation Constraints: |
| Type: Aggregation | | |

| | | Tagged Values: |
|-------------------------|------------------------|-------------------------|
| Name: Type: Aggregation | ObjectType («Wrapper») | Navigation Constraints: |
| 7,600.080.080.000 | | Tagged Values: |

C.13 Organisation

C.13.1 Executive_Military_Organisation_Type

The Executive _Military _Organisation _Type Transactional Artifact captures information about a military-organisation-type whose function is to manage and direct the military establishment.

oclConstructionSequence

Context Executive_Military_Organisation_Type

let step1ReadPlan1 = Tuple{sourceAttr = self.ExecutiveMilitaryOrganisationType.executive-military-organisation-type-id, targetAttr = self.MilitaryOrganisationType.military-organisation-type-id}

let step1ReadSeq = Sequence{ step1ReadPlan1}

let step1 = Tuple{source = self.ExecutiveMilitaryOrganisationType, target = self.MilitaryOrganisationType, multiplicity = 1, rdSeq = step 1 ReadSeq}

let step2ReadPlan1 = Tuple{sourceAttr = self.MilitaryOrganisationType.military-organisation-type-id, targetAttr = self.GovernmentOrganisationType.government-organisation-type-id}

let step2ReadSeq = Sequence{ step2ReadPlan1}

let step2 = Tuple{source = self.MilitaryOrganisationType, target = self.GovernmentOrganisationType, multiplicity = 1, rdSeq = step2ReadSeq}

let step3ReadPlan1 = Tuple{sourceAttr = self.GovernmentOrganisationType.government-organisation-type-id, targetAttr = self.OrganisationType.organisation-type-id}

let step3ReadSeg = Seguence{ step3ReadPlan1}

let step3 = Tuple{source = self.GovernmentOrganisationType, target = self.OrganisationType, multiplicity = 1, rdSeq = step3ReadSeq}

let step4ReadPlan 1 = Tuple{sourceAttr = self.OrganisationType.organisation-type-id, targetAttr = self.ObjectType.object-type-id}

let step4ReadSeq = Sequence{ step4ReadPlan1}

 $let\ step 4 = Tuple \{ source = self. Organisation Type,\ target = self. Object Type,\ multiplicity = 1,\ rdSeq = step 4ReadSeq \}$

let constructionSequence = Sequence{self.ExecutiveMilitaryOrganisationType, step1, step2, step3, step4}

Enclosing Transactional: Executive Military Organisation Type

| Connector | Subtented (Enclosed) Element | Constraints and Tagged Values |
|-------------------|------------------------------|--|
| Name: | ObjectType («Wrapper») | Navigation Constraints: OrganisationType Enforced ObjectType: |
| Type: Aggregation | | inv: self.ObjectType.object-type-category-code='OR' |

| | | Tagged Values: |
|-------------------|------------------------------|--|
| Name: | MilitaryOrganisationType | Navigation Constraints: |
| Type: Aggregation | («Wrapper») | $\label{thm:continuous} Executive Military Organisation Type_Enforced_Military Organisation Type:$ |
| | | inv: self. MilitaryOrganisationType.Military-Organisation-typecategory-code='EXCM IL' |
| | | Tagged Values: |
| Name: | GovernmentOrganisationTy | Navigation Constraints: |
| Type: Aggregation | pe («Wrapper») | MilitaryOrganisationType_Enforced_GovernmentOrganisationType: |
| | | inv: self.GovernmentOrganisationType.Government-Organisationtype- category-code='M ILORG' |
| | | Tagged Values: |
| Name: | OrganisationType | Navigation Constraints: |
| Type: Aggregation | («Wrapper») | GovernmentOrganisationType_Enforced_OrganisationType: |
| | | inv: self.OrganisationType.Organisation-type-categorycode='GVTORG' |
| | | Tagged Values: |
| Name: Identifier | ExecutiveMilitaryOrga nisati | Navigation Constraints: |
| Type: Aggregation | onType («Wrapper») | |
| | | Tagged Values: |
| | | isIdentifier = True |

C.1 3.2 Government_Organisation_Type

The Government Organisation Type Transactional Artifact captures information about type of organization that controls and administers public policy under either a national or international mandate. It has one Subtype, Military Organisation Type.

oclConstructionSequence

Context Government_Organisation_Type

 $let step1ReadPlan1 = Tuple \\ sourceAttr = self. GovernmentOrganisationType.government-organisation-type-id, targetAttr = self. \\ Military_Organisation_Type.military_organisation-type-id\\ \\ \\$

let step1ReadSeq = Sequence{ step1ReadPlan1}

let step1 = Tuple{source = self.GovernmentOrganisationType, target = self.Military_Organisation_Type, multiplicity = 1, rdSeq = step 1
ReadSeq}

 $let\ step 2 ReadPlan 1 = Tuple \{ source Attr = self. Government Organisation Type. government-organisation-type-id, target Attr = self. Organisation Type. organisation-type-id \}$

let step2ReadSeq = Sequence{ step2ReadPlan1}

let step2 = Tuple{source = self.GovernmentOrganisationType, target = self.OrganisationType, multiplicity = 1, rdSeq = step2ReadSeq}

 $let step 3 Read Plan \ 1 = Tuple \{source Attr = self. Organisation Type. organisation - type-id\}, target Attr = self. Object Type. object - type-id\}$

let step3ReadSeq = Sequence{ step3ReadPlan1}

let step3 = Tuple{source = self.OrganisationType, target = self.ObjectType, multiplicity = 1, rdSeq = step3ReadSeq}

let constructionSequence = Sequence{self.GovernmentOrganisationType, step1, step2, step3}

Enclosing Transactional: Government Organisation Type

| Connector | Subtented (Enclosed) Element | Constraints and Tagged Values |
|------------------------------------|---|--|
| Name: Type: Aggregation | Organisation_Type («Transactional») | Navigation Constraints: Tagged Values: |
| Name: Type: Aggregation | OrganisationType («Wrapper») | Navigation Constraints: GovernmentOrganisationType_Enforced_OrganisationType: inv:self.OrganisationType.Organisation-type-category- code='GVTORG' Tagged Values: |
| Name: Type: Aggregation | ObjectType («Wrapper») | Navigation Constraints: OrganisationType_Enforced_ObjectType: inv:self.ObjectType.object-type-category-code='OR' Tagged Values: |
| Name: Type: Aggregation | Military_Organisation_Type («Transactional») | Navigation Constraints: GovernmentOrganisationType_Discri minator_Military_ Organisation_Type: inv: self.GovernmentOrganisationType .GovernmentOrganisation- type-category-code=' MI LORG' Tagged Values: |
| Name: Identiifer Type: Aggregation | GovernmentOrganisationType (Wrapper») | Navigation Constraints: Tagged Values: |

| | isIdentifier = True |
|--|---------------------|

C.13.3 Military_Organisation_Type

The Military _Organisation _Type Transactional Artifact captures information about a government-organisation-type that is officially sanctioned and is trained and equiped to exert force.

oclConstructionSequence

Context Military Organisation Type

```
let step1ReadPlan1 = Tuple{sourceAttr = self.MilitaryOrganisationType.military-organisation-type-id, targetAttr = self.Unit_Type.unit-type-id}
let step1ReadSeq = Sequence{ step1ReadPlan1}
let step1 = Tuple{source = self.MilitaryOrganisationType, target = self.Unit Type, multiplicity = 1, rdSeq = step1 ReadSeq}
let step2ReadPlan1 = Tuple{sourceAttr = self.MilitaryOrganisationType.military-organisation-type-id, targetAttr =
self.Military_Post_Type.military-post-type-id}
let step2ReadSeq = Sequence{ step2ReadPlan1}
let step2 = Tuple{source = self.MilitaryOrganisationType, target = self.Military Post Type, multiplicity = 1, rdSeq = step2ReadSeq}
let step3ReadPlan1 = Tuple{sourceAttr = self.MilitaryOrganisationType.military-organisation-type-id, targetAttr =
self.Executive Military Organisation Type.executive-military-organisation-type-id}
let step3ReadSeg = Seguence{ step3ReadPlan1}
let step3 = Tuple{source = self.MilitaryOrganisationType, target = self.Executive Military Organisation Type, multiplicity = 1, rdSeq =
step3ReadSeq}
let step4ReadPlan1 = Tuple{sourceAttr = self.MilitaryOrganisationType.military-organisation-type-id, targetAttr
=self.Task Formation Type.task-formation-type-id}
let step4ReadSeq = Sequence{ step4ReadPlan1}
let step4 = Tuple{source = self.MilitaryOrganisationType, target = self.Task Formation Type, multiplicity = 1, rdSeq = step4ReadSeq}
let step5ReadPlan1 = Tuple{sourceAttr = self.MilitaryOrganisationType.military-organisation-type-id, targetAttr =
self.GovernmentOrganisationType.government-organisation-type-id}
let step5ReadSeg = Sequence{ step5ReadPlan1}
let step5 = Tuple{source = self.MilitaryOrganisationType, target = self.GovernmentOrganisationType, multiplicity = 1, rdSeq =
step5ReadSeq}
let step 6 Read Plan 1 = Tuple \{ source Attr = self. Government Organisation Type. government-organisation-type-id, target Attr = self. Government Organisation Type. Government Organis
self.OrganisationType.organisation-type-id}
let step6ReadSeq = Sequence{ step6ReadPlan1}
let step6 = Tuple{source = self.GovernmentOrganisationType, target = self.OrganisationType, multiplicity = 1, rdSeq = step6ReadSeq}
let step7ReadPlan 1 = Tuple{sourceAttr = self.OrganisationType.organisation-type-id, targetAttr = self.ObjectType.object-type-id}
let step7ReadSeq = Sequence{ step7ReadPlan1}
let step7 = Tuple{source = self.OrganisationType, target = self.ObjectType, multiplicity = 1, rdSeq = step7ReadSeq}
```

let constructionSequence = Sequence{self.MilitaryOrganisationType, step1, step2, step3, step4, step5, step6, step7}

Enclosing Transactional: Military_Organisation_Type

| Connector | Subtented (Enclosed) Element | Constraints and Tagged Values |
|------------------------------------|---|--|
| Name: Type: Aggregation | EquipmentType («Wrapper») | Navigation Constraints: Tagged Values: |
| Name: Type: Aggregation | ObjectType («Wrapper») | Navigation Constraints: OrganisationType_Enforced_ObjectType: inv: self.ObjectType.object-type-category-code='OR' Tagged Values: |
| Name: Type: Aggregation | Military_Post_Type («Transactional ») | Navigation Constraints: MilitaryOrganisationType_Discriminator_Military_Post_Type: inv: self.MilitaryOrganisationType.military-organisationtype- category-code=' MI LPST' Tagged Values: |
| Name: Type: Aggregation | Executive_Military_Organisation_ Type («Transactional») | Navigation Constraints: MilitaryOrganisationType_Discriminator_Executive_Military_ Organisation_Type: inv: self.MilitaryOrganisationType.military-organisationtype- category-code='EXCMIL' |
| Name: Type: Aggregation | OrganisationType («Wrapper») | Tagged Values: Navigation Constraints: GovernmentOrganisationType_Enforced_OrganisationType: inv: self.OrganisationType.Organisation-type-categorycode='GVTORG' Tagged Values: |
| Name: Identifier Type: Aggregation | MilitaryOrganisationType («Wrapper») | Navigation Constraints: Tagged Values: isldentifier = True |
| Name: Type: Aggregation | MaterielType (Wrapper») | Navigation Constraints: Tagged Values: |
| Name: Identifier | GovernmentOrganisationType | Navigation Constraints: |

| Type: Aggregation | («Wrapper») | Tagged Values: isldentifier = True |
|----------------------------|---|---|
| Name: Type: Aggregation | UnitType («Wrapper») | Navigation Constraints: Tagged Values: |
| Name: Type: Aggregation | Task_Formation_Type (Tra nsactiona l») | Navigation Constraints: MilitaryOrganisationType_Discriminator_Task_Formation_Type: inv: self.MilitaryOrganisationType.military-organisationtype- category-code='TASK' |
| | | Tagged Values: |
| Name: Type: Aggregation | Unit_Type (Transactional ») | Navigation Constraints: MilitaryOrganisationType_Discri minator_Unit_Type: inv: self.MilitaryOrganisationType.military-organisationtype- category-code='UNIT' |
| | | Tagged Values: |
| Name: | GovernmentOrganisationType | Navigation Constraints: |
| Type: Aggregation | («Wrapper») | MilitaryOrganisationType_Enforced_GovernmentOrganisation TypeMi lita ry: inv: self.GovernmentOrganisationType.government- Organisation-type-category-code='M ILORG' Tagged Values: |
| Name: | Government_Organisation_Type | Navigation Constraints: |
| Type: Aggregation | («Transactional») | |
| | | Tagged Values: |

C.13.4 Military_Post_Type

The Military _Post _Type Transactional Artifact captures information about a military-organisation-type with a set of duties that can be filled by one person.

oclConstructionSequence Context Military_Post_Type

 $let step1ReadPlan1 = Tuple \{ sourceAttr = self. Military PostType.military-post-type-id, targetAttr = self. Military Organisation Type.military-post-type-id, targetAttr = self. Military Organisation Type-id, targetAttr = self. Military Organisation Type-$

let step1ReadSeq = Sequence{ step1ReadPlan1}

let step1 = Tuple{source = self.MilitaryPostType, target = self.MilitaryOrganisationType, multiplicity = 1, rdSeq = step 1 ReadSeq} let step2ReadPlan1 = Tuple{sourceAttr = self.MilitaryOrganisationType.military-organisation-type-id, targetAttr =

self.GovernmentOrganisationType.government-organisation-type-id}

let step2ReadSeq = Sequence{ step2ReadPlan1}

let step2 = Tuple{source = self.MilitaryOrganisationType, target = self.GovernmentOrganisationType, multiplicity = 1, rdSeq = step2ReadSeq}

 $let step 3 Read Plan 1 = Tuple \{ source Attr = self. Government Organisation Type. government-organisation-type-id, target Attr = self. Organisation Type. organisation-type-id \}$

let step3ReadSeq = Sequence{ step3ReadPlan1}

 $let\ step 3 = Tuple \{ source = self. Government Organisation Type,\ target = self. Organisation Type,\ multiplicity = 1,\ rdSeq = step 3 ReadSeq \}$

 $let\ step 4 Read Plan\ 1 = Tuple \{ source Attr = self. Organisation Type.organisation - type-id,\ target Attr = self. Object Type.object - type-id \}$

let step4ReadSeq = Sequence{ step4ReadPlan1}

let step4 = Tuple{source = self.OrganisationType, target = self.ObjectType, multiplicity = 1, rdSeq = step4ReadSeq}

let constructionSequence = Sequence{self.MilitaryPostType, step1, step2, step3, step4}

Enclosing Transactional: Military Post Type

| Connector | Subtented (Enclosed) Element | Constraints and Tagged Values |
|-------------------------------------|---|---|
| Name: Identifier Type: Aggregation | MilitaryPostType («Wrapper») | Navigation Constraints: |
| 71 00 00 1 | | Tagged Values: |
| | | isldentifier = True |
| Name: Type: Aggregation | MilitaryOrganisationType («Wrapper») | Navigation Constraints: MilitaryPostType_Enforced_MilitaryOrganisationType: inv: self.MilitaryOrganisationType.military-organisationtype- category-code='MI LPST' |
| | | Tagged Values: |
| Name: Type: Aggregation | GovernmentOrganisationType («Wrapper») | Navigation Constraints: MilitaryOrganisationType_Enforced_GovernmentOrganisation |
| | | Type: inv: self.GovernmentOrganisationType.GovernmentOrganisation-type-category-code=' MI LORG' |
| | | Tagged Values: |
| Name: | OrganisationType (Wrapper») | Navigation Constraints: |
| Type: Aggregation | | GovernmentOrganisationType_Enforced_OrganisationType: inv: self.OrganisationType.Organisation-type-categorycode='GVTORG' |

| | | Tagged Values: |
|-------------------|-----------------------|---|
| Name: | ObjectType (Wrapper») | Navigation Constraints: |
| Type: Aggregation | | OrganisationType_Enforced_ObjectType: inv: self.ObjectType.object-type-category-code='OR' |
| | | Tagged Values: |

C.13.5 Organisation_ActionTask_ROE

The Organisation _ActionTask _ROE Transactional Artifact captures information about the status relationship between a specific organization and a specific Action-Task-Rule-of-Engagement with respect to a request for cancellation authorization, etc. This transactional encloses the ActionTask ROE Transactional Artifact.

oclConstructionSequence

Context Organisation ActionTask ROE

let step1ReadPlan1 = Tuple{sourceAttr = self.OrganisationActionTaskRuleOfEngagementStatus.action-task-id, targetAttr = self.ActionTask ROE.action-task-id}

let step1ReadPlan2 = Tuple{sourceAttr = self.OrganisationActionTaskRuleOfEngagementStatus.rule-of-engagement-id, targetAttr = self.ActionTask_ROE.rule-of-engagement-id}

let step1ReadSeq = Sequence{ step1ReadPlan1, step1ReadPlan2}

let step1 = Tuple{source = self.OrganisationActionTaskRuleOfEngagementStatus, target = self.ActionTask_ROE, multiplicity = 1, rdSeq = step1ReadSeq}

 $let step 2 Read Plan 1 = Tuple \{ source Attr = self. Organisation Action Task Rule Of Engagement Status. organisation - action - task-rule-of-engagement-status-organisation-id, target Attr = self. Organisation. organisation-id \}$

let step2ReadSeq = Sequence{ step2ReadPlan1}

let step2 = Tuple{source = self.OrganisationActionTaskRuleOfEngagementStatus, target = self.Organisation, multiplicity = 1, rdSeq = step2ReadSeq}

let constructionSequence = Sequence{self.OrganisationActionTaskRuleOfEngagementStatus, step 1, step2}

Enclosing Transactional: Organisation_ActionTask_ROE

| Connector | Subtented (Enclosed) Element | Constraints and Tagged Values |
|------------|--|-------------------------------|
| Name: | OrganisationActionTaskRuleOfEngagementStatus | Navigation Constraints: |
| Identifier | («Wrapper») | Tagged Values: |
| WatchPoint | | |

| | isIdentifier = True; isWatchPoint = True |
|-------------------------------------|---|
| Organisation (Wrapper») | |
| | Navigation Constraints: |
| | Tagged Values: |
| AsticuTool, DOF (Tre posstions la) | |
| ACTION LASK_ROE (Tra risactiona i») | Navigation Constraints: |
| | |
| | Tagged Values: |
| Organisation Item (Transactional ») | |
| - Games and - | Navigation Constraints: |
| | Tagged Values: |
| | Organisation (Wrapper») ActionTask_ROE (Tra nsactiona I») Organisation_Item (Transactional ») |

C.13.6 Organisation_Action_Assoc

The Organisation _Action _Assoc Transactional Artifact captures information about the relationship indicating the role (such as initiates, plans, oversees the execution of, etc.) of a specific organization with respect to a specific action.

oclConstructionSequence

Context Organisation_Action_Assoc

let step1ReadPlan1 = Tuple{sourceAttr = self.OrganisationActionAssociation.action-id, targetAttr = self.Action.action-id} let step1ReadSeq = Sequence{ step1ReadPlan1}

let step1 = Tuple{source = self.OrganisationActionAssociation, target = self.Action, multiplicity = 1, rdSeq = step 1 ReadSeq}

let step2ReadPlan1 = Tuple{sourceAttr = self.OrganisationActionAssociation.organisation-id, targetAttr = self.Organisation.organisation.organisation-id}

let step2ReadSeq = Sequence{ step2ReadPlan1}

 $let step2 = Tuple \{ source = self. Organisation Action Association, target = self. Organisation, multiplicity = 1, rdSeq = step2 ReadSeq \} \\$

let constructionSequence = Sequence{self.OrganisationActionAssociation, step1, step2}

Enclosing Transactional: Organisation Action Assoc

| Connector | Subtented (Enclosed) Element | Constraints and Tagged Values |
|--------------------------|------------------------------|-------------------------------|
| Name: | Action («Wrapper») | Navigation Constraints: |
| Type: Aggregation | | Tagged Values: |

| Name: Identifier Watch Point Type: Aggregation | OrganisationActionAssociation (Wrapper») | Navigation Constraints: Tagged Values: |
|--|--|--|
| | | isIdentifier = True; isWatchPoint = True |
| Name: Type: Aggregation | Organisation (Wrapper») | Navigation Constraints: Tagged Values: |
| Name: Type: Aggregation | Organisation_Item (Transactional ») | Navigation Constraints: Tagged Values: |

C.13.7 Organisation_Item

The Organisation _Item Transactional Artifact captures information about an individually identified instance of an Organisation, to which military or civilian significance is attached. Organisations subtype into Units and Convoys.

oclConstructionSequence

Context Organisation_Item

```
let step1ReadPlan1 = Tuple{sourceAttr = self.Organisation.organisation-id, targetAttr = self.Convoy.convoy-id}
let step1ReadSeq = Sequence{ step1ReadPlan1}
let step1 = Tuple{source = self.Organisation, target = self.Convoy, multiplicity = 1, rdSeq = step1 ReadSeq}
let step2ReadPlan1 = Tuple{sourceAttr = self.Organisation.organisation-id, targetAttr = self.ObjectItem.object-item-id}
let step2ReadSeq = Sequence{ step2ReadPlan1}
let step2 = Tuple{source = self.Organisation, target = self.ObjectItem, multiplicity = 1, rdSeq = step2ReadSeq}
let step3ReadPlan1 = Tuple{sourceAttr = self.ObjectItem.object-item-id, targetAttr = self.ObjectItemAlias.object-item-id}
let step3ReadSeq = Sequence{ step3ReadPlan1}
let step3 = Tuple{source = self.ObjectItem, target = self.ObjectItemAlias, multiplicity = 0..*, rdSeq = step3ReadSeq}
let step4ReadPlan1 = Tuple{sourceAttr = self.Organisation.organisation-id, targetAttr = self.Unit.unit-id}
let step4ReadSeq = Sequence{ step4ReadPlan1}
let step4 = Tuple{source = self.Organisation, target = self.Unit, multiplicity = 1, rdSeq = step4ReadSeq}
let constructionSequence = Sequence{self.Organisation, step1, step2, step3, step4}
```

Enclosing Transactional: Organisation Item

| Connector | Subtented (Enclosed) | Constraints and Tagged Values |
|-----------|----------------------|-------------------------------|

| | Element | |
|-------------------|----------------------------|--|
| Name: Identifier | Organisation («Wrapper») | Navigation Constraints: |
| Type: Aggregation | | |
| | | Tagged Values: |
| | | isIdentifier = True |
| Name: | ObjectItemAlias (Wrapper») | Navigation Constraints: |
| Type: Aggregation | | |
| | | Tagged Values: |
| Name: | ObjectItem («Wrapper») | Navigation Constraints: |
| Type: Aggregation | | Organisation_Enforced_ObjectItem: |
| | | inv: self.ObjectItem.object-item-category-code='OR' |
| | | Tagged Values: |
| Name: | Unit («Wrapper») | Navigation Constraints: |
| Type: Aggregation | | Organisation_Discriminator_Unit: |
| | | inv: self.Organisation .Organisation-category-code='U N' |
| | | Tagged Values: |
| Name: | Convoy (Wrapper») | Navigation Constraints: |
| Type: Aggregation | | Organisation_Discriminator_Convoy: |
| | | inv: self.Organisation .Organisation-category-code='CO' |
| | | Tagged Values: |

C.13.8 Organisation_Item_Type

The Organisation _Item _Type Transactional Artifact captures information about the perceived classification of a specific organisation-item as a specific organisation -type. This transactional encloses the Absolute_Reporting_Data Transactional Artifact in which information about the type classification is captured.

oclConstructionSequence

Context Organisation_Item_Type

let step1 ReadPlan 1 = Tuple{sourceAttr = self.ObjectItemType.reporting-data-id, targetAttr = self.Absolute_Reporting_Data.reporting-data-absolute-timing-reporting-data-id}

let step1ReadSeq = Sequence{ step1ReadPlan1}

let step1 = Tuple{source = self.ObjectItemType, target = self.Absolute_Reporting_Data, multiplicity = 1, rdSeq = step 1 ReadSeq}

let step2ReadPlan 1 = Tuple{sourceAttr = self.ObjectItemType.object-type-id, targetAttr = self.ObjectType.object-type-id}

let step2ReadSeq = Sequence{ step2ReadPlan1}

```
let step2 = Tuple{source = self.ObjectItemType, target = self.ObjectType, multiplicity = 1, rdSeq = step2ReadSeq}
let step3ReadPlan1 = Tuple{sourceAttr = self.ObjectType.object-type-id, targetAttr = self.Organisation_Type.organisation-type-id}
let step3ReadSeq = Sequence{ step3ReadPlan1}
let step3 = Tuple{source = self.ObjectType, target = self.Organisation_Type, multiplicity = 1, rdSeq = step3ReadSeq}
let step4ReadPlan1 = Tuple{sourceAttr = self.ObjectItemType.object-item-id, targetAttr = self.ObjectItem.object-item-id}
let step4ReadSeq = Sequence{ step4ReadPlan1}
let step4 = Tuple{source = self.ObjectItemType, target = self.ObjectItem, multiplicity = 1, rdSeq = step4ReadSeq}
let step5ReadPlan1 = Tuple{sourceAttr = self.ObjectItem.object-item-id, targetAttr = self.Organisation_Item.organisation-id}
let step5ReadSeq = Sequence{ step5ReadPlan1}
let step5 = Tuple{source = self.ObjectItem, target = self.Organisation_Item, multiplicity = 1, rdSeq = step5ReadSeq}
let constructionSequence = Sequence{self.ObjectItemType, step1, step2, step3, step4, step5}
```

Enclosing Transactional: Organisation_Item_Type

| Connector | Subtented (Enclosed) Element | Constraints and Tagged Values |
|--|-------------------------------------|--|
| Name: Type: Aggregation | Organisation_Item («Transactional») | Navigation Constraints: Tagged Values: |
| Name: Type: Aggregation | ObjectItem («Wrapper») | Navigation Constraints: Organisation_Item_Enforced_ObjectItem: inv: self.ObjectItem.object-item-category-code='OR' |
| | | Tagged Values: |
| Name: Type: Aggregation | Organisation_Type («Transactional») | Navigation Constraints: Tagged Values: |
| Name: Identifier Watch Point Type: Aggregation | ObjectItemType («Wrapper») | Navigation Constraints: Tagged Values: IsWatchPoint = True; isIdentifier = True |
| Name: Type: Aggregation | ObjectType («Wrapper») | Navigation Constraints: Organisation_Type_Enforced_ObjectType: inv: self.ObjectType.object-type-category-code='OR' Tagged Values: |

| Name: | Absolute_Reporting_Data | Novinction Constraints |
|----------------------|-------------------------|-------------------------|
| Type: Aggregation | («Transactional») | Navigation Constraints: |
| Type: / iggi egation | | Tagged Values: |

C.13.9 Organisation_Materiel_Type_Assoc

The Organisation _Material _Type _Assoc Transactional Artifact captures information about the relationship between a specific organisation and a specific material-type, which is normally established for local reporting requirements.

oclConstructionSequence

Context Organisation_Materiel_Type_Assoc

let step1 ReadPlan 1 = Tuple{sourceAttr = self.OrganisationMaterielTypeAssociation.organisation-id, targetAttr = self.Organisation.organisation-id}

let step1ReadSeq = Sequence{ step1ReadPlan1}

let step1 = Tuple{source = self.OrganisationMaterielTypeAssociation, target = self.Organisation, multiplicity = 1, rdSeq = step 1 ReadSeq}

let step2ReadPlan1 = Tuple{sourceAttr = self.Organisation.organisation-id, targetAttr = self.ObjectItem.object-item-id}

let step2ReadSeg = Sequence{ step2ReadPlan1}

let step2 = Tuple{source = self.Organisation, target = self.ObjectItem, multiplicity = 1, rdSeq = step2ReadSeq}

 $let step 3 Read Plan 1 = Tuple \{ source Attr = self. Organisation Materiel Type Association. materiel - type-id, target Attr = self. Materiel Type. materiel - type-id \}$

let step3ReadSeq = Sequence{ step3ReadPlan1}

let step3 = Tuple{source = self.OrganisationMaterielTypeAssociation, target = self.MaterielType, multiplicity = 1, rdSeq = step3ReadSeq}

let step4ReadPlan 1 = Tuple{sourceAttr = self.MaterielType.materiel-type-id, targetAttr = self.ObjectType.object-type-id}

let step4 = Tuple{source = self.MaterielType, target = self.ObjectType, multiplicity = 1, rdSeq = step4ReadSeq}

let constructionSequence = Sequence{self.OrganisationMaterielTypeAssociation, step1, step2, step3, step4}

Enclosing Transactional: Organisation Materiel Type Assoc

| Connector | Subtented (Enclosed) Element | Constraints and Tagged Values |
|----------------------------|------------------------------|---|
| Name: Type: Aggregation | ObjectItem («Wrapper») | Navigation Constraints: Organisation_Enforced_ObjectItem: inv: self.ObjectItem.object-item-category-code='OR' Tagged Values: |

| Name: Identifier WatchPoint Type: Aggregation | Organisation MaterielTypeAssociation («Wrapper») | Navigation Constraints: Tagged Values: IsWatchPoint = True; isIdentifier = True |
|---|--|--|
| Name: Type: Aggregation | Organisation («Wrapper») | Navigation Constraints: Tagged Values: |
| Name: Type: Aggregation | ObjectType («Wrapper») | Navigation Constraints: MaterielType_Enforced_ObjectType: inv: self.ObjectType.object-type-category-code='MA' Tagged Values: |
| Name: Type: Aggregation | MaterielType («Wrapper») | Navigation Constraints: Tagged Values: |
| Name: Type: Aggregation | Materiel_Type («Transactional») | Navigation Constraints: Tagged Values: |
| Name: Type: Aggregation | Organisation_Item («Transactional») | Navigation Constraints: Tagged Values: |

C.13.10 Organisation_Plan_Order_Assoc

The Organisation_Plan_Order_Assoc Transactional Artifact captures information about the association of a specific organization to a specific plan-order, specifying the role of the organization with respect to the plan-order. The types of roles include: is approving authority for, is responsible for the preparation of, is responsible for the distribution of, has execution oversight for, and, is the issuing headquarters for.

oclConstructionSequence

Context Organisation_Plan_Order_Assoc

let step1ReadPlan1 = Tuple{sourceAttr = self.OrganisationPlanOrderAssociation.plan-order-id, targetAttr = self.PlanOrder.plan-order-id} let step1ReadSeq = Sequence{ step1ReadPlan1}

let step1 = Tuple{source = self.OrganisationPlanOrderAssociation, target = self.PlanOrder, multiplicity = 1, rdSeq = step 1 ReadSeq} let step2ReadPlan1 = Tuple{sourceAttr = self.OrganisationPlanOrderAssociation.organisation-id, targetAttr = self.Organisation.organisation-id} let step2ReadSeq = Sequence{ step2ReadPlan1}

let step2 = Tuple{source = self.OrganisationPlanOrderAssociation, target = self.Organisation, multiplicity = 1, rdSeq = step2ReadSeq} let constructionSequence = Sequence{self.OrganisationPlanOrderAssociation, step1, step2}

730

Enclosing Transactional: Organisation Plan Order Assoc

Enclosed artifacts are presented in the following table along with any contraints governing their inclusion in the aggregation or mashaling of data through the transaction:

| Connector | Subtented (Enclosed) Element | Constraints and Tagged Values |
|--|--|---|
| Name: Type: Aggregation | Organisation («Wrapper») | Navigation Constraints: Tagged Values: |
| Name: Type: Aggregation | PlanOrder («Wrapper») | Navigation Constraints: Tagged Values: |
| Name: Identifier WatchPoint Type: Aggregation | OrganisationPlanOrderAssociation («Wrapper») | Navigation Constraints: Tagged Values: isIdentifier = True; isWatchPoint = True |
| Name: Type: Aggregation | Plan_Order_Item («Transactional») | Navigation Constraints: Tagged Values: |
| Name: Type: Aggregation | Organisation_Item («Transactional») | Navigation Constraints: Tagged Values: |
| Name: Type: Aggregation | OrganisationPlanOrderAssociation Status («Wrapper») | Navigation Constraints: Tagged Values: |

C.13.11 Organisation_Plan_Order_Assoc_Status

The Organisation_Plan_Order_Assoc Transactional Artifact captures information about the condition or state of a specific association of a specific organization to a specific plan-order. The status refers to the beginning or termination of the association. This transactional also encloses the Absolute_Reporting_Data Transactional Artifact in which information about the status report is captured.

oclConstructionSequence

Context Organisation_Plan_Order_Assoc_Status

 $let\ step1ReadPlan1 = Tuple \{ sourceAttr = self.OrganisationPlanOrderAssociationStatus.organisation-id,\ targetAttr = self.OrganisationPlanOrderAssociation.organisation-id \}$

 $let step 1 Read Plan 2 = Tuple \{ source Attr = self. Organisation Plan Order Association Status. plan-order-id, target Attr = self. Organisation Plan Order Association. plan-order-id \}$

 $let step 1 Read Plan 3 = Tuple \{ source Attr = self. Organisation Plan Order Association Status. organisation - plan-order - association-index, target Attr = self. Organisation Plan Order Association. organisation - plan-order - association-index \}$

let step1ReadSeq = Sequence{ step1ReadPlan1, step1ReadPlan2, step1ReadPlan3}

let step1 = Tuple{source = self.OrganisationPlanOrderAssociationStatus, target = self.OrganisationPlanOrderAssociation, multiplicity = 1, rdSeq = step1 ReadSeq}

let step2ReadPlan1 = Tuple{sourceAttr = self.OrganisationPlanOrderAssociation.plan-order-id, targetAttr = self.PlanOrder.plan-order-id} let step2ReadSeq = Sequence{ step2ReadPlan1}

let step2 = Tuple{source = self.OrganisationPlanOrderAssociation, target = self.PlanOrder, multiplicity = 1, rdSeq = step2ReadSeq}

let step3ReadPlan1 = Tuple{sourceAttr = self.OrganisationPlanOrderAssociationStatus.establishing-organisation-id, targetAttr = self.Organisation.organisation-id}

let step3ReadSeg = Sequence{ step3ReadPlan1}

let step3 = Tuple{source = self.OrganisationPlanOrderAssociationStatus, target = self.Organisation, multiplicity = 0. .1, rdSeq = step3ReadSeq}

let constructionSequence = Sequence{self.OrganisationPlanOrderAssociationStatus, step1, step2, step3}

Enclosing Transactional: Organisation Plan Order Assoc Status

| Connector | Subtented (Enclosed) Element | Constraints and Tagged Values |
|-----------------------------|---|--|
| Name: | Organisation («Wrapper») | Navigation Constraints: |
| Type: Aggregation | | Tagged Values: |
| Name: Identifier WatchPoint | Organisation Plan Order Association Status | Navigation Constraints: |
| Type: Aggregation | («Wrapper») | Tagged Values: |
| | | isIdentifier = True; isWatchPoint = True |
| Name: | Organisation PlanOrderAssociation («Wrapper») | Navigation Constraints: |
| Type: Aggregation | | Tagged Values: |
| Name: | Organisation_Item («Transactional») | Navigation Constraints: |
| Type: Aggregation | | Tagged Values: |
| Name: | Organisation_Plan_Order_Assoc («Transactional») | Navigation Constraints: |
| Type: Aggregation | ("Tansactional") | Tagged Values: |

| Name: | PlanOrder («Wrapper») | Navigation Constraints: |
|-------------------|-----------------------|-------------------------|
| Type: Aggregation | | Tagged Values: |

C.13.12 Organisation_Position

The Organisation_Position Transactional Artifact captures information about the association of an organisation to a location so that the geographic position of the organisation can be specified. This transactional encloses the Location _Composite Transactional Artifact to support the specification of the location in geometrical terms. This transactional also encloses the Absolute_Reporting_Data Transactional Artifact in which information about the location association is captured.

oclConstructionSequence

Context Organisation Position

let step1ReadPlan1 = Tuple{sourceAttr = self.ObjectItemLocation.location-id, targetAttr = self.Location_Composite.location-id}
let step1ReadSeq = Sequence{ step1ReadPlan1}

let step1 = Tuple{source = self.ObjectItemLocation, target = self.Location Composite, multiplicity = 1, rdSeq = step 1 ReadSeq}

let step2ReadPlan1 = Tuple{sourceAttr = self.ObjectItemLocation.reporting-data-id, targetAttr = self.Absolute_Reporting_Data.reporting-data-absolute-timing-reporting-data-id}

let step2ReadSeq = Sequence{ step2ReadPlan1}

let step2 = Tuple{source = self.ObjectItemLocation, target = self.Absolute_Reporting_Data, multiplicity = 1, rdSeq = step2ReadSeq}

 $let\ step 3 Read Plan 1 = Tuple \{source Attr = self. Object Item Location. object-item-id,\ target Attr = self. Object Item-id\}$

let step3ReadSeq = Sequence{ step3ReadPlan1}

let step3 = Tuple{source = self.ObjectItemLocation, target = self.ObjectItem, multiplicity = 1, rdSeq = step3ReadSeq}

let step4ReadPlan1 = Tuple{sourceAttr = self.ObjectItem.object-item-id, targetAttr = self.Organisation_Item.organisation-id}

let step4ReadSeq = Sequence{ step4ReadPlan1}

let step4 = Tuple{source = self.ObjectItem, target = self.Organisation_Item, multiplicity = 1, rdSeq = step4ReadSeq}

let constructionSequence = Sequence{self.ObjectItemLocation, step1, step2, step3, step4}

Enclosing Transactional: Organisation Position

| Connector | Subtented (Enclosed) | Constraints and Tagged Values |
|-----------|----------------------|-------------------------------|
| | Element | |

| Name: Type: Aggregation | Location_Composite («Transactional») | Navigation Constraints: Tagged Values: |
|--|---|---|
| Name: Type: Aggregation | ObjectItem («Wrapper») | Navigation Constraints: Organisation_Item_Enforced_ObjectItem: inv: self.ObjectItem.object-item-category-code='OR' |
| Name: Type: Aggregation | Organisation_Item («Transactional») | Tagged Values: Navigation Constraints: Tagged Values: |
| Name: Type: Aggregation | Surface_Item (Tra nsactiona I>) | Navigation Constraints: Tagged Values: |
| Name: Type: Aggregation | Point_Item («Transactional») | Navigation Constraints: Tagged Values: |
| Name: Type: Aggregation | Location («Wrapper») | Navigation Constraints: Tagged Values: |
| Name: Identifier Watch Point Type: Aggregation | ObjectItemLocation («Wrapper») | Navigation Constraints: Tagged Values: IsWatchPoint = True; isIdentifier = True |
| Name: Type: Aggregation | Line_Item («Transactional») | Navigation Constraints: Tagged Values: |
| Name: Type: Aggregation | Absolute_Reporting_Data («Transactional») | Navigation Constraints: Tagged Values: |

C.13.13 Organisation_Reference_Assoc

The Organisation _Reference _Assoc Transactional Artifact captures information about the nature of the relationship between a specific organisation and a specific reference, such as, is approval authority for or is planner of, etc.

oclConstructionSequence

Context Organisation_Reference_Assoc

let step1 ReadPlan 1 = Tuple{sourceAttr = self.OrganisationReferenceAssociation.reference-id, targetAttr = self.Reference.reference-id}

let step1ReadSeq = Sequence{ step1ReadPlan1}

let step1 = Tuple{source = self.OrganisationReferenceAssociation, target = self.Reference, multiplicity = 1, rdSeq = step 1 ReadSeq}

let step2ReadPlan 1 = Tuple{sourceAttr = self.Reference.security-classification-id, targetAttr = self.SecurityClassification.security-classification-id}

let step2ReadSeq = Sequence{ step2ReadPlan1}

let step2 = Tuple{source = self.Reference, target = self.SecurityClassification, multiplicity = 0. .1, rdSeq = step2ReadSeq}

let step3ReadPlan1 = Tuple{sourceAttr = self.OrganisationReferenceAssociation.organisation-id, targetAttr = self.Organisation.organisation-id} let step3ReadSeq = Sequence{ step3ReadPlan1}

let step3 = Tuple{source = self.OrganisationReferenceAssociation, target = self.Organisation, multiplicity = 1, rdSeq = step3ReadSeq} let constructionSequence = Sequence{self.OrganisationReferenceAssociation, step1, step2, step3}

Enclosing Transactional: Organisation Reference Assoc

Enclosed artifacts are presented in the following table along with any contraints governing their inclusion in the aggregation or mashaling of data through the transaction:

| Connector | Subtented (Enclosed) Element | Constraints and Tagged Values |
|------------------------------|--------------------------------------|--|
| Name: Identifier Watch Point | Organisation ReferenceAssociation | Navigation Constraints: |
| Type: Aggregation | («Wrapper») | Tagged Values: |
| | | isIdentifier = True; isWatchPoint = True |
| Name: | Reference («Wrapper») | Navigation Constraints: |
| Type: Aggregation | | Tagged Values: |
| Name: | Organisation («Wrapper») | Navigation Constraints: |
| Type: Aggregation | | Tagged Values: |
| Name: | Secu rityClassification («Wrapper») | Navigation Constraints: |
| Type: Aggregation | | Tagged Values: |
| Name: | Organisation_Item (Tra nsactiona I>) | Navigation Constraints: |
| Type: Aggregation | | Tagged Values: |

C.13.14 Organisation_Status

The Organisation_Status Transactional Artifact captures information about the condition or status of a specific organisation. The status information captured pertains primarily to the operational status of the organization. This transactional also encloses the Absolute_Reporting_Data Transactional Artifact in which information about the status report is captured.

oclConstructionSequence

Context Organisation_Status

let step1ReadPlan1 = Tuple{sourceAttr = self.OrganisationStatus.organisation-status-id, targetAttr = self.ObjectItemStatus.object-item-id} let step1ReadPlan2 = Tuple{sourceAttr = self.OrganisationStatus.object-item-status-index, targetAttr = self.ObjectItemStatus.object-item-status-index}

let step1ReadSeg = Sequence{ step1ReadPlan1, step1ReadPlan2}

let step1 = Tuple{source = self.OrganisationStatus, target = self.ObjectItemStatus, multiplicity = 1, rdSeq = step 1 ReadSeq}

let step2ReadPlan 1 = Tuple{sourceAttr = self.ObjectItemStatus.reporting-data-id, targetAttr = self.Absolute Reporting Data.reporting-data-absolute-timing-reporting-data-id}

let step2ReadSeq = Sequence{ step2ReadPlan1}

let step2 = Tuple{source = self.ObjectItemStatus, target = self.Absolute_Reporting_Data, multiplicity = 1, rdSeq = step2ReadSeq}

let step3ReadPlan1 = Tuple{sourceAttr = self.ObjectItemStatus.object-item-id, targetAttr = self.ObjectItem.object-item-id}

let step3ReadSeq = Sequence{ step3ReadPlan1}

let step3 = Tuple{source = self.ObjectItemStatus, target = self.ObjectItem, multiplicity = 1, rdSeq = step3ReadSeq}

let constructionSequence = Sequence{self.OrganisationStatus, step1, step2, step3}

Enclosing Transactional: Organisation_Status

| Connector | Subtented (Enclosed) Element | Constraints and Tagged Values |
|-------------------------------------|---------------------------------|--|
| Name: WatchPoint Type: Aggregation | ObjectItemStatus («Wrapper») | Navigation Constraints: |
| Type: Aggregation | | Tagged Values: |
| | | isWatchPoint = True |
| Name: Identifier Type: Aggregation | OrganisationStatus («Wrapper») | Navigation Constraints: ObjectItemStatus_Discriminator_OrganisationStatus: inv: self.ObjectItemStatus.object-item-statuscategory- code='OR' |
| | | Tagged Values: |
| | | isIdentifier = True |

| Name: Type: Aggregation | ObjectItem («Wrapper») | Navigation Constraints: Organisation_Item_Enforced_ObjectItem: inv: self.ObjectItem.object-item-category-code='OR' |
|-------------------------|---|--|
| | | Tagged Values: |
| Name: Type: Aggregation | Absolute_Reporting_Data («Transactional») | Navigation Constraints: Tagged Values: |
| Name: Type: Aggregation | Organisation_Item («Transactional») | Navigation Constraints: Tagged Values: |

C.13.15 Organisation_Structure

The Organisation _Structure Transactional Artifact captures information about the hierarchical configuration of a root organization, in which the configuration is specified by reference to a set of associations between instances of objectitem. These instances are captured in an enclosed Transactional Artifact Organisation_Structure_Detail. This transactional also encloses the Absolute_Reporting_Data Transactional Artifact in which information about the association report is captured.

oclConstructionSequence

Context Organisation Structure

let step1ReadPlan1 = Tuple{sourceAttr = self.OrganisationStructure.organisation-structure-root-organisation-id, targetAttr = self.Organisation_Structure_Detail.organisation-structure-root-organisation-id}

 $let step 1 Read Plan 2 = Tuple \{ source Attr = self. Organisation Structure. organisation - structure-index, target Attr = self. Organisation _ Structure _ Detail. organisation - structure-index \}$

let step1ReadSeg = Sequence{ step1ReadPlan1, step1ReadPlan2}

let step1 = Tuple{source = self.OrganisationStructure, target = self.Organisation_Structure_Detail, multiplicity = 1 ..*, rdSeq = step 1 ReadSeq}

let step2ReadPlan1 = Tuple{sourceAttr = self.OrganisationStructure.reporting-data-id, targetAttr = self.Absolute_Reporting_Data.reporting-data-id}

let step2ReadSeq = Sequence{ step2ReadPlan1}

let step2 = Tuple{source = self.OrganisationStructure, target = self.Absolute Reporting Data, multiplicity = 1, rdSeq = step2ReadSeq}

 $let step 3 Read Plan \ 1 = Tuple \{source Attr = self. Organisation Structure. organisation - structure - root-organisation-id, \ target Attr = self. Organisation. organisation-id \}$

let step3ReadSeq = Sequence{ step3ReadPlan1}

 $let \ step 3 = Tuple \{ source = self. Organisation Structure, \ target = self. Organisation, \ multiplicity = 1, \ rdSeq = step 3 ReadSeq \}$

let constructionSequence = Sequence{self.OrganisationStructure, step1, step2, step3}

Enclosing Transactional: Organisation_Structure

Enclosed artifacts are presented in the following table along with any contraints governing their inclusion in the aggregation or mashaling of data through the transaction:

| Connector | Subtented (Enclosed) Element | Constraints and Tagged Values |
|-----------------------------|-------------------------------------|--|
| Name: Type: Aggregation | Object_Item_Assoc («Transactional») | Navigation Constraints: |
| 7. 00 0 | | Tagged Values: |
| Name: | OrganisationStructu reDetail | Navigation Constraints: |
| Type: Aggregation | («Wrapper») | Tagged Values: |
| Name: Identifier WatchPoint | OrganisationStructure («Wrapper») | Navigation Constraints: |
| Type: Aggregation | organisation action of (minimum, | Tagged Values: |
| | | isIdentifier = True; isWatchPoint = True |
| Name: | Organisation_Structure_Detail | Navigation Constraints: |
| Type: Aggregation | («Transactional») | Tagged Values: |
| Name: | Organisation («Wrapper») | Navigation Constraints: |
| Type: Aggregation | | Tagged Values: |
| Name: | Absolute_Reporting_Data | No destina Construire |
| Type: Aggregation | («Transactional») | Navigation Constraints: Tagged Values: |
| | | raggeu values. |
| Name: | Organisation_Item («Transactional») | Navigation Constraints: |
| Type: Aggregation | | Tagged Values: |

C.13.16 Organisation_Structure_Detail

The Organisation _Structure _Detail Transactional Artifact captures information about the specific object-item-associations that are elements of (and together define) the organization-structure.

oclConstructionSequence

Context Organisation_Structure_Detail

let constructionSequence = Sequence{self.OrganisationStructureDetail}

Enclosing Transactional: Organisation Structure Detail

Enclosed artifacts are presented in the following table along with any contraints governing their inclusion in the aggregation or mashaling of data through the transaction:

| Connector | Subtented (Enclosed) Element | Constraints and Tagged Values |
|-------------------|------------------------------|-------------------------------|
| Name: Identifier | OrganisationStructureDetail | Navigation Constraints: |
| Type: Aggregation | («Wrapper») | Tagged Values: |
| | | isldentifier = rue |

C.13.17 Organisation_Type

The Organisation _Type Transactional Artifact captures information about a specific type of Organisation that is of military interest. An Organisation_Type represents an administrative or functional structure constituted to accomplish an aim, purpose or mission. An important class of the Organization-Type pertains to governmental organizations, which include military organizations. A Government_Organisation_Type, Transactional Artifact has been specified and is enclosed in this Organisation Type Transactional Artifact.

oclConstructionSequence

Context Organisation Type

let step1ReadPlan1 = Tuple{sourceAttr = self.OrganisationType.organisation-type-id, targetAttr = self.GroupOrganisationType.group-organisation-type-id}

let step1ReadSeg = Sequence{ step1ReadPlan1}

let step1 = Tuple{source = self.OrganisationType, target = self.GroupOrganisationType, multiplicity = 1, rdSeq = step 1 ReadSeq}

 $let step 2 Read Plan 1 = Tuple \{ source Attr = self. Organisation Type. organisation - type-id, target Attr = self. Civilian Post Type. civilian - post-type-id \} \\$

let step2ReadSeq = Sequence{ step2ReadPlan1}

let step2 = Tuple{source = self.OrganisationType, target = self.CivilianPostType, multiplicity = 1, rdSeq = step2ReadSeq}

let step3ReadPlan1 = Tuple{sourceAttr = self.OrganisationType.organisation-type-id, targetAttr = self.PrivateSectorOrganisationType.private-sector-organisation-type-id}

let step3ReadSeq = Sequence{ step3ReadPlan1}

let step3 = Tuple{source = self.OrganisationType, target = self.PrivateSectorOrganisationType, multiplicity = 1, rdSeq = step3ReadSeq}

let step4ReadPlan 1 = Tuple{sourceAttr = self.OrganisationType.organisation-type-id, targetAttr = self.ObjectType.object-type-id}

let step4ReadSeg = Seguence{ step4ReadPlan1}

let step4 = Tuple{source = self.OrganisationType, target = self.ObjectType, multiplicity = 1, rdSeq = step4ReadSeq}

 $let\ step 5 ReadPlan 1 = Tuple \{ source Attr = self. Organisation Type. organisation - type-id,\ target Attr = self. Organisation - type-id,\ target Attr$

self.Government_Organisation_Type.government-organisation-type-id}

let step5ReadSeq = Sequence{ step5ReadPlan1}

let step5 = Tuple{source = self.OrganisationType, target = self.Government_Organisation_Type, multiplicity = 0.. 1, rdSeq = step5ReadSeq}

let constructionSequence = Sequence{self.OrganisationType, step1, step2, step3, step4, step5}

Enclosing Transactional: Organisation_Type

| Connector | Subtented (Enclosed) Element | Constraints and Tagged Values |
|-------------------------------------|--|---|
| Name: Type: Aggregation | ObjectType («Wrapper») | Navigation Constraints: OrganisationType_Enforced_ObjectType: inv: self.ObjectType.object-type-category-code='OR' Tagged Values: |
| Name: Type: Aggregation | Civilian PostType («Wrappe r») | Navigation Constraints: OrganisationType_Discriminator_Civi lia n PostType: inv: self.OrganisationType.Organisation-type-category- code='CIVPST' Tagged Values: |
| Name: Identifier Type: Aggregation | OrganisationType («Wrapper») | Navigation Constraints: Tagged Values: isIdentifier = True |
| Name: Type: Aggregation | Grou pOrganisationType («Wrappe r») | Navigation Constraints: OrganisationType_Discriminator_Grou pOrganisationType: inv: self.OrganisationType.Organisation-type-category- code='GRPORG' Tagged Values: |
| Name: Type: Aggregation | PrivateSectorOrganisationTy pe («Wrapper») | Navigation Constraints: OrganisationType_Discri minator_PrivateSectorOrganisation Type: inv: self.OrganisationType.Organisation-type-categorycode=' PVSORG' Tagged Values: |

| | Government_Organisation_T ype («Transactional») | Navigation Constraints: Tagged | |
|--|---|--------------------------------|--|
| | | Values: | |

C.13.18 Task_Formation_Type

The Task _Formation _Type Transactional Artifact captures information about a military-organisation-type that is constituted on a temporary or semi-permanent basis for the purpose of carrying out a specific mission, operation or task.

oclConstructionSequence

Context Task_Formation_Type

let step1 ReadPlan1 = Tuple{sourceAttr = self.TaskFormationType.task-formation-type-id, targetAttr = self.MilitaryOrganisationType.militaryorganisation-type-id}

let step1ReadSeq = Sequence{ step1ReadPlan1}

let step1 = Tuple{source = self.TaskFormationType, target = self.MilitaryOrganisationType, multiplicity = 1, rdSeq = step 1 ReadSeq}

let step2ReadPlan1 = Tuple{sourceAttr = self.MilitaryOrganisationType.military-organisation-type-id, targetAttr =

 $self. Government Organisation Type. government-organisation-type-id \}$

let step2ReadSeq = Sequence{ step2ReadPlan1}

let step2 = Tuple{source = self.MilitaryOrganisationType, target = self.GovernmentOrganisationType, multiplicity = 1, rdSeq = step2ReadSeq}

let step3ReadPlan1 = Tuple{sourceAttr = self.GovernmentOrganisationType.government-organisation-type-id, targetAttr = self.OrganisationType.organisation-type-id}

let step3ReadSeq = Sequence{ step3ReadPlan1}

let step3 = Tuple{source = self.GovernmentOrganisationType, target = self.OrganisationType, multiplicity = 1, rdSeq = step3ReadSeq}

 $let\ step 4 Read Plan\ 1 = Tuple \{ source Attr = self. Organisation Type. organisation - type-id,\ target Attr = self. Object Type. object - type-id \}$

let step4ReadSeq = Sequence{ step4ReadPlan1}

let step4 = Tuple{source = self.OrganisationType, target = self.ObjectType, multiplicity = 1, rdSeq = step4ReadSeq}

let constructionSequence = Sequence{self.TaskFormationType, step1, step2, step3, step4}

Enclosing Transactional: Task Formation Type

| Connector | Subtented (Enclosed) | Constraints and Tagged Values |
|-----------|----------------------|-------------------------------|
| | Element | |

| Name: | ObjectType («Wrapper») | Navigation Constraints: |
|--------------------|------------------------------|--|
| Type: Aggregation | | OrganisationType_Enforced_ObjectType: |
| | | inv: self.ObjectType.object-type-category-code='OR' |
| | | |
| | | Tagged Values: |
| Name: Identifier | TaskFormationType | Navigation Constraints: |
| Type: Aggregation | («Wrapper») | |
| | | Tagged Values: |
| | | ragged values. |
| | | isldentifier = True |
| Name: | MilitaryOrganisationType | Navigation Constraints: |
| Type: Aggregation | («Wrapper») | TaskFormationType_Enforced_MilitaryOrganisationType: inv: |
| ,, ,, | | self.MilitaryOrganisationType.military-organisationtype- |
| | | category-code='TASK' |
| | | Tagged Values: |
| Name: | GovernmentOrganisationType | Navigation Constraints: |
| Type: Aggregation | («Wrapper») | MilitaryOrganisationType_Enforced_Government |
| 33 3 | | OrganisationType: |
| | 1 | inv: self.GovernmentOrganisationType.GovernmentOrganisation- |
| | | type-category-code='M ILORG' |
| | | Tagged Values: |
| Name: | OrganisationType («Wrapper») | Navigation Constraints: |
| Type: Aggregation | | GovernmentOrganisationType_Enforced_OrganisationType: |
| 71-2-1-00-20-1-011 | | inv: self.OrganisationType.organisation-type-category- |
| | | code='GVTORG' |
| | | Tagged Values: |
| | | Tagged Values: |

C.13.19 Unit_Type

The Unit_Type Transactional Artifact captures information about a military-organisation-type whose structure is defined by a competentent authority.

oclConstructionSequence

Context Unit_Type

let step1ReadPlan1 = Tuple{sourceAttr = self.UnitType.unit-type-id, targetAttr = self.MilitaryOrganisationType.military-organisation-type-id} let step1ReadSeq = Sequence{ step1ReadPlan1}

let step1 = Tuple{source = self.UnitType, target = self.MilitaryOrganisationType, multiplicity = 1, rdSeq = step1 ReadSeq}

let step2ReadPlan1 = Tuple{sourceAttr = self.MilitaryOrganisationType.military-organisation-type-id, targetAttr = self.GovernmentOrganisationType.government-organisation-type-id}

let step2ReadSeq = Sequence{ step2ReadPlan1}

let step2 = Tuple{source = self.MilitaryOrganisationType, target = self.GovernmentOrganisationType, multiplicity = 1, rdSeq = step2ReadSeq}

 $let step 3 Read Plan 1 = Tuple \{ source Attr = self. Government Organisation Type. government-organisation-type-id, target Attr = self. Organisation Type. organisation-type-id \}$

let step3ReadSeq = Sequence{ step3ReadPlan1}

let step3 = Tuple{source = self.GovernmentOrganisationType, target = self.OrganisationType, multiplicity = 1, rdSeq = step3ReadSeq}

 $let\ step 4 Read Plan\ 1 = Tuple \{source Attr = self. Organisation Type.organisation - type-id,\ target Attr = self. Object Type.object - type-id\}$

let step4ReadSeg = Sequence{ step4ReadPlan1}

let step4 = Tuple{source = self.OrganisationType, target = self.ObjectType, multiplicity = 1, rdSeq = step4ReadSeq}

let step5ReadPlan 1 = Tuple{sourceAttr = self.ObjectType.object-type-id, targetAttr = self.MaterielType.materiel-type-id}

let step5ReadSeg = Sequence{ step5ReadPlan1}

let step5 = Tuple{source = self.ObjectType, target = self.MaterielType, multiplicity = 1, rdSeq = step5ReadSeq}

 $let step6ReadPlan \ 1 = Tuple \{sourceAttr = self. Materiel Type. materiel - type-id, targetAttr = self. Equipment Type. equipment - type-id \} \\$

let step6ReadSeq = Sequence{ step6ReadPlan1}

let step6 = Tuple{source = self.MaterielType, target = self.EquipmentType, multiplicity = 0.. 1, rdSeq = step6ReadSeq}

let step7ReadPlan1 = Tuple{sourceAttr = self.UnitType.unit-type-principal-equipment-type-id, targetAttr = self.EquipmentType.equipment-type-id}

let step7ReadSeq = Sequence{ step7ReadPlan1}

let step7 = Tuple{source = self.UnitType, target = self.EquipmentType, multiplicity = 0. .1, rdSeq = step7ReadSeq}

let constructionSequence = Sequence{self.UnitType, step1, step2, step3, step4, step5, step6, step7}

Enclosing Transactional: Unit Type

| Connector | Subtented (Enclosed) Element | Constraints and Tagged Values |
|-------------------------|---|---|
| Name: Type: Aggregation | GovernmentOrganisationTy pe («Wrapper») | Navigation Constraints: MilitaryOrganisationType_Enforced_GovernmentOrganisation Type: |
| | | inv: self.GovernmentOrganisationType.government- Organisation-type-category-code='M I LORG' Tagged Values: |

| Name: Type: Aggregation | EquipmentType («Wrapper») | Navigation Constraints: Tagged Values: |
|---------------------------------------|---|--|
| Name: Type: Aggregation | MaterielType («Wrapper») | Navigation Constraints: Eq uipmentType_Enforced_MaterielType: inv: self.MaterielType. materiel-type-category-code='EQ' Tagged Values: |
| Name: Type: Aggregation | MilitaryOrganisationType («Wrapper») | Navigation Constraints: UnitType_Enforced_MilitaryOrganisationType: inv: self.MilitaryOrganisationType. military-Organisation-type- category-code='U N IT' Tagged Values: |
| Name: Type: Aggregation | OrganisationType («Wrapper») | Navigation Constraints: GovernmentOrganisationType_Enforced_OrganisationType: inv: self.OrganisationType.Organisation-type-category- code='GVTORG' Tagged Values: |
| Name: Identifier Type: Aggregation | UnitType («Wrapper») | Navigation Constraints: Tagged Values: isldentifier = True |
| Name: Type: Aggregation | Principal_Equipment_Type («Transactional») | Navigation Constraints: Tagged Values: |
| Name: Type: Aggregation | ObjectType («Wrapper») | Navigation Constraints: OrganisationType_Enforced_ObjectType: inv: self.ObjectType.object-type-category-code='OR' Tagged Values: |

C.14 Person

C.14.1 Person_Identification_Document

The Person _Identification _Document Transactional Artifact captures information about an individually identified instance of a document used to identify a specific Person (to whom military or civilian significance is attached), such as a Military identification card or a passport. It is a support transactional used in the Person Item Transactional Artifact.

oclConstructionSequence

Context Person_Identification_Document

let constructionSequence = Sequence{self.PersonIdentificationDocument}

Enclosing Transactional: Person Identification Document

Enclosed artifacts are presented in the following table along with any contraints governing their inclusion in the aggregation or mashaling of data through the transaction:

| Connector | Subtented (Enclosed) Element | Constraints and Tagged Values |
|-------------------------------------|--|--|
| Name: Identifier Type: Aggregation | PersonIdentificationDocument («Wrapper») | Navigation Constraints: Tagged Values: |
| | | isIdentifier = True |

C.14.2 Person_Item

The Person_Item Transactional Artifact captures information about an individually identified instance of a Person, to whom military or civilian significance is attached. The information maintained in this Transactional Artifact includes first, the basic tombstone information regarding this instance of a Person (name, birth date-time, blood-type code, gender code, and the professing indicator code [an indicator of whether or not the person professes a religious preference]). Next, this Transactional Artifact also includes information regarding the language skills (linguistic proficiency in a particular language) of this instance of a Person. Finally, this Transactional Artifact may include information regarding any identification documents this instance of a Person is known to have.

oclConstructionSequence

Context Person Item

let step1ReadPlan1 = Tuple{sourceAttr = self.Person.person-id, targetAttr = self.ObjectItem.object-item-id}
let step1ReadSeq = Sequence{ step1ReadPlan1}

let step1 = Tuple{source = self.Person, target = self.ObjectItem, multiplicity = 1, rdSeq = step1ReadSeq}

```
let step2ReadPlan1 = Tuple{sourceAttr = self.ObjectItem.object-item-id, targetAttr = self.ObjectItemAlias.object-item-id}
let step2ReadSeq = Sequence{ step2ReadPlan1}
let step2 = Tuple{source = self.ObjectItem, target = self.ObjectItemAlias, multiplicity = 0.. 1, rdSeq = step2ReadSeq}
let step3ReadPlan1 = Tuple{sourceAttr = self.Person.person-id, targetAttr = self.Person_Language_Skill.person-id}
let step3ReadSeq = Sequence{ step3ReadPlan1}
let step3 = Tuple{source = self.Person, target = self.Person_Language_Skill, multiplicity = 0..*, rdSeq = step3ReadSeq}
let step4ReadPlan 1 = Tuple{sourceAttr = self.Person.person-id, targetAttr = self.Person_Identification_Document.person-id}
let step4ReadSeq = Sequence{ step4ReadPlan1}
let step4 = Tuple{source = self.Person, target = self.Person_Identification_Document, multiplicity = 0..*, rdSeq = step4ReadSeq}
let constructionSequence = Sequence{self.Person, step1, step2, step3, step4}
```

Enclosing Transactional: Person_Item

| Connector | Subtented (Enclosed) Element | Constraints and Tagged Values |
|---------------------------------------|--|---|
| Name: Type: Aggregation | Person_Identification_Document («Transactional») | Navigation Constraints: Tagged Values: |
| Name: Identifier Type: Aggregation | Person («Wrapper») | Navigation Constraints: Tagged Values: isldentifier = True |
| Name: Type: Aggregation | Person_Language_Skill («Transactional») | Navigation Constraints: Tagged Values: |
| Name: Type: Aggregation | ObjectItemAlias («Wrapper») | Navigation Constraints: Tagged Values: |

| Name: | ObjectItem («Wrapper») | Navigation Constraints: |
|-------------------|------------------------|--|
| Type: Aggregation | | Person_Enforced_ObjectIte m: |
| | | inv: self.ObjectItem.object-item-category-code=' PE' |
| | | Tagged Values: |

C.14.3 Person_Item_Type

The Person _Item _Type Transactional Artifact captures information about the perceived classification of a specific personitem as a specific person-type. This transactional encloses the Absolute_Reporting_Data Transactional Artifact in which information about the type classification report is captured.

oclConstructionSequence

```
Context Person_Item_Type
```

```
let step1 ReadPlan 1 = Tuple{sourceAttr = self.ObjectItemType.reporting-data-id, targetAttr =
self.Absolute_Reporting_Data.reporting-data-absolute-timing-reporting-data-id}
let step1ReadSeq = Sequence{ step1ReadPlan1}
let step1 = Tuple{source = self.ObjectItemType, target = self.Absolute Reporting Data, multiplicity = 1, rdSeq = step 1 ReadSeq}
let step2ReadPlan 1 = Tuple{sourceAttr = self.ObjectItemType.object-type-id, targetAttr = self.ObjectType.object-type-id}
let step2ReadSeg = Sequence{ step2ReadPlan1}
let step2 = Tuple{source = self.ObjectItemType, target = self.ObjectType, multiplicity = 1, rdSeq = step2ReadSeq}
let step3ReadPlan 1 = Tuple{sourceAttr = self.ObjectType.object-type-id, targetAttr = self.Person Type.person-type-id}
let step3ReadSeq = Sequence{ step3ReadPlan1}
let step3 = Tuple{source = self.ObjectType, target = self.Person_Type, multiplicity = 1, rdSeq = step3ReadSeq}
let step4ReadPlan1 = Tuple{sourceAttr = self.ObjectItemType.object-item-id, targetAttr = self.ObjectItem.object-item-id}
let step4ReadSeq = Sequence{ step4ReadPlan1}
let step4 = Tuple{source = self.ObjectItemType, target = self.ObjectItem, multiplicity = 1, rdSeq = step4ReadSeq}
let step5ReadSeq = Sequence{ step5ReadPlan1}
let step5 = Tuple{source = self.ObjectItem, target = self.Person_Item, multiplicity = 1, rdSeq = step5ReadSeq}
let constructionSequence = Sequence{self.ObjectItemType, step1, step2, step3, step4, step5}
```

Enclosing Transactional: Person_Item_Type

| Connector | Subtented (Enclosed) | Constraints and Tagged Values |
|-----------|----------------------|-------------------------------|
| | Element | 33 |

| | - | - |
|-----------------------------|-------------------------------|--|
| Name: | ObjectItem («Wrapper») | Navigation Constraints: |
| | o specific () | Person_Item_Enforced_ObjectItem: |
| Type: Aggregation | | inv: self.ObjectItem.object-item-category-code='PE' |
| | | Tagged Values: |
| Name: | ObjectType («Wrapper») | Navigation Constraints: |
| | Objectiype («Wrappei») | Person_Type_Enforced_ObjectType: |
| Type: Aggregation | | inv: self.ObjectType.object-type-category-code=' PE' |
| | | Tagged Values: |
| Name: | Person_Type («Transactional») | Navigation Constraints: |
| Type: Aggregation | | |
| | | Tagged Values: |
| Name: Identifier WatchPoint | ObjectItemType («Wrapper») | Navigation Constraints: |
| Type: Aggregation | | Tagged Values: |
| | | isIdentifier = True; isWatchPoint = True |
| Name: | Person_Item («Transactional») | Navigation Constraints: |
| Type: Aggregation | | |
| | | Tagged Values: |
| Name: | Absolute_Reporting_Data | Novigetion Constraints |
| Type: Aggregation | («Transactional») | Navigation Constraints: |
| | | Tagged Values: |

C.14.4 Person_Language_Skill

The Person_Language_Skill Transactional Artifact captures information about the proficiency or ability of a specific Person (to whom military or civilian significance is attached) with regard to a specific language. It is a support transactional used in the Person_Item Transactional Artifact.

oclConstructionSequence

Context Person_Language_Skill

let constructionSequence = Sequence{self.PersonLanguageSkill}

Enclosing Transactional: Person_Language_Skill

Enclosed artifacts are presented in the following table along with any contraints governing their inclusion in the aggregation or mashaling of data through the transaction:

| Connector | Subtented (Enclosed) Element | Constraints and Tagged Values |
|-----------|------------------------------------|--|
| | PersonLanguageSkill («Wrapper») | Navigation Constraints: Tagged Values: isIdentifier =True |

C.14.5 Person Position

The Person_Position Transactional Artifact captures information about the association of a specific person to a location so that the geographic position of the person can be specified. This transactional encloses the Location_Composite Transactional Artifact to support the specification of the location in geometrical terms. This transactional also encloses the Absolute Reporting Data Transactional Artifact in which information about the location association is captured.

oclConstructionSequence

Context Person Position

```
let step1ReadPlan1 = Tuple{sourceAttr = self.ObjectItemLocation.location-id, targetAttr = self.Location_Composite.location-id}
let step1ReadSeq = Sequence{ step1ReadPlan1}
let step1 = Tuple{source = self.ObjectItemLocation, target = self.Location_Composite, multiplicity = 1, rdSeq = step1ReadSeq}
let step2ReadPlan1 = Tuple{sourceAttr = self.ObjectItemLocation.reporting-data-id, targetAttr = self.Absolute_Reporting_Data.reporting-data-absolute-timing-reporting-data-id}
let step2ReadSeq = Sequence{ step2ReadPlan1}
let step2 = Tuple{source = self.ObjectItemLocation, target = self.Absolute_Reporting_Data, multiplicity = 1, rdSeq = step2ReadSeq}
let step3ReadPlan1 = Tuple{sourceAttr = self.ObjectItemLocation.object-item-id, targetAttr = self.ObjectItem.object-item-id}
let step3ReadSeq = Sequence{ step3ReadPlan1}
let step3 = Tuple{source = self.ObjectItemLocation, target = self.ObjectItem, multiplicity = 1, rdSeq = step3ReadSeq}
let step4ReadPlan1 = Tuple{sourceAttr = self.ObjectItem.object-item-id, targetAttr = self.Person_Item.person-id}
let step4ReadSeq = Sequence{ step4ReadPlan1}
let step4ReadSeq = Sequence{ step4ReadPlan1}
let step4 = Tuple{source = self.ObjectItem, target = self.Person_Item, multiplicity = 1, rdSeq = step4ReadSeq}
let constructionSequence = Sequence{self.ObjectItemLocation, step1, step2, step3, step4}
```

Enclosing Transactional: Person Position

| Connector | Subtented (Enclosed) Element | Constraints and Tagged Values |
|---|---|--|
| Name: Type: Aggregation | Location_Composite («Transactional») | Navigation Constraints: Tagged Values: |
| Name: Type: Aggregation | Person_Item («Transactional») | Navigation Constraints: Tagged Values: |
| Name: Identifier Watch Point Type: Aggregation | ObjectItemLocation («Wrapper») | Navigation Constraints: Tagged Values: isIdentifier = True; isWatchPoint = True |
| Name: Type: Aggregation | ObjectItem («Wrapper») | Navigation Constraints: Person_Item_Enforced_ObjectItem: inv: self.ObjectItem.object-item-category-code='PE' Tagged Values: |
| Name: Type: Aggregation | Absolute_Reporting_Data («Transactional») | Navigation Constraints: Tagged Values: |

C.14.6 Person_Status

The Person_Status Transactional Artifact captures information about the condition or status of a specific person. The status information captured pertains primarily to the operational status of the person. This transactional also encloses the Absolute_Reporting_Data Transactional Artifact in which information about the status report is captured.

oclConstructionSequence

Context Person_Status

let step1 ReadPlan 1 = Tuple{sourceAttr = self.PersonStatus.person-status-id, targetAttr = self.ObjectItemStatus.object-item-id} let step1 ReadPlan2 = Tuple{sourceAttr = self.PersonStatus.object-item-status-index, targetAttr = self.ObjectItemStatus.object-item-status-index}

let step1ReadSeq = Sequence{ step1ReadPlan1, step1ReadPlan2}

let step1 = Tuple{source = self.PersonStatus, target = self.ObjectItemStatus, multiplicity = 1, rdSeq = step1ReadSeq}

let step2ReadPlan 1 = Tuple{sourceAttr = self.ObjectItemStatus.reporting-data-id, targetAttr =

 $self. Absolute_Reporting_Data.reporting-data-absolute-timing-reporting-data-id\}$

let step2ReadSeq = Sequence{ step2ReadPlan1}

let step2 = Tuple{source = self.ObjectItemStatus, target = self.Absolute Reporting Data, multiplicity = 1, rdSeq = step2ReadSeq}

let step3ReadPlan1 = Tuple{sourceAttr = self.ObjectItemStatus.object-item-id, targetAttr = self.ObjectItem.object-item-id}

let step3ReadSeq = Sequence{ step3ReadPlan1}
let step3 = Tuple{source = self.ObjectItemStatus, target = self.ObjectItem, multiplicity = 1, rdSeq = step3ReadSeq}
let constructionSequence = Sequence{self.PersonStatus, step1, step2, step3}

Enclosing Transactional: Person_Status

Enclosed artifacts are presented in the following table along with any contraints governing their inclusion in the aggregation or mashaling of data through the transaction:

| Connector | Subtented (Enclosed) Element | Constraints and Tagged Values |
|-------------------------------------|---|--|
| Name: Watch Point Type: Aggregation | ObjectItemStatus («Wrapper») | Navigation Constraints: Tagged Values: isWatchPoint = True |
| Name: Identifier Type: Aggregation | PersonStatus («Wrapper») | Navigation Constraints: ObjectItemStatus_Discri minator_PersonStatus: inv: self.ObjectItemStatus.object-item-statuscategory-code='PE' Tagged Values: isIdentifier = True |
| Name: Type: Aggregation | ObjectItem («Wrapper») | Navigation Constraints: Person_Item_Enforced_ObjectItem: inv: self.ObjectItem .object-item-category-code='PE' Tagged Values: |
| Name: Type: Aggregation | Absolute_Reporting_Data («Transactional») | Navigation Constraints: Tagged Values: |
| Name: Type: Aggregation | Person_Item («Transactional») | Navigation Constraints: Tagged Values: |

C.14.7 Person_Type

The Person _Type Transactional Artifact captures information about a specific type of Person. The primary classification is Civilian, Military, or Parliamentary. The secondary classification is numerous, including such types as Intellectual, Landowner, Displaced person, Prisoner of war, etc. Another classification includes a designation of the military or civil grade that establishes the relative position or status of the specific person-type within an organization (rank).

oclConstructionSequence

Context Person_Type

let step1 ReadPlan 1 = Tuple{sourceAttr = self.PersonType.person-type-id, targetAttr = self.ObjectType.object-type-id} let step1ReadSeq = Sequence{ step1ReadPlan1} let step1 = Tuple{source = self.PersonType, target = self.ObjectType, multiplicity = 1, rdSeq = step1 ReadSeq} let constructionSequence = Sequence{self.PersonType, step1}

Enclosing Transactional: Person_Type

Enclosed artifacts are presented in the following table along with any contraints governing their inclusion in the aggregation or mashaling of data through the transaction:

| Connector | Subtented (Enclosed) Element | Constraints and Tagged Values |
|-------------------|---------------------------------|---|
| Name: | ObjectType («Wrapper») | Navigation Constraints: |
| Type: Aggregation | | PersonType_Enforced_ObjectType: |
| | | inv: self.ObjectType.object-type-category-code='PE' |
| | | Tagged Values: |
| Name: Identifier | PersonType («Wrapper») | Navigation Constraints: |
| Type: Aggregation | | |
| | | Tagged Values: |
| | | isIdentifier = True |

C.15 Plans & Orders

C.15.1 Order_Status

The Order_ Status Transactional Artifact captures information about the condition of a specific Order. The domain values are Issued, Stopped.

oclConstructionSequence

Context Order_Status

```
let step1ReadPlan1 = Tuple{sourceAttr = self.OrderStatus.order-id, targetAttr = self.Order.order-id}
let step1ReadSeq = Sequence{ step1ReadPlan1}
let step1 = Tuple{source = self.OrderStatus, target = self.Order, multiplicity = 1, rdSeq = step1 ReadSeq}
let step2ReadPlan1 = Tuple{sourceAttr = self.Order.order-id, targetAttr = self.PlanOrder.plan-order-id}
let step2ReadSeq = Sequence{ step2ReadPlan1}
let step2 = Tuple{source = self.Order, target = self.PlanOrder, multiplicity = 1, rdSeq = step2ReadSeq}
let constructionSequence = Sequence{self.OrderStatus, step1, step2}
```

Enclosing Transactional: Order Status

Enclosed artifacts are presented in the following table along with any contraints governing their inclusion in the aggregation or mashaling of data through the transaction:

| Connector | Subtented (Enclosed) Element | Constraints and Tagged Values |
|--|------------------------------|--|
| Name: Identifier Watch Point Type: Aggregation | OrderStatus («Wrapper») | Navigation Constraints: Tagged Values: isIdentifier = True; isWatchPoint = True |
| Name: Type: Aggregation | Order («Wrapper») | Navigation Constraints: Tagged Values: |
| Name: Type: Aggregation | PlanOrder («Wrapper») | Navigation Constraints: Order_Enforced_PlanOrder: inv: self.PlanOrder.plan-order-category-code='ORDER' |
| | | Tagged Values: |

C.15.2 Plan_Order_Assoc

The Plan _Order _Assoc Transactional Artifact captures information about the associations between specific pairs of planorder, such as is superseded by.

oclConstructionSequence

Context Plan Order Assoc

let step1ReadPlan1 = Tuple{sourceAttr = self.PlanOrderAssociation.plan-order-association-subject-plan-order-id, targetAttr = self.PlanOrder.plan-order-id}

```
let step1ReadSeq = Sequence{ step1ReadPlan1}
let step1 = Tuple{source = self.PlanOrderAssociation, target = self.PlanOrder, multiplicity = 2, rdSeq = step1ReadSeq}
let step2ReadPlan1 = Tuple{sourceAttr = self.PlanOrderAssociation.plan-order-association-object-plan-order-id, targetAttr = self.PlanOrder.plan-order-id}
let step2ReadSeq = Sequence{ step2ReadPlan1}
let step2 = Tuple{source = self.PlanOrderAssociation, target = self.PlanOrder, multiplicity = 2, rdSeq = step2ReadSeq}
let constructionSequence = Sequence{self.PlanOrderAssociation, step 1, step2}
```

Enclosing Transactional: Plan_Order_Assoc

Enclosed artifacts are presented in the following table along with any contraints governing their inclusion in the aggregation or mashaling of data through the transaction:

| Connector | Subtented (Enclosed) Element | Constraints and Tagged Values |
|-----------------------------|----------------------------------|--|
| Name: | PlanOrder («Wrapper») | Navigation Constraints: |
| Type: Aggregation | | Tagged Values: |
| Name: Identifier WatchPoint | PlanOrderAssociation («Wrapper») | Navigation Constraints: |
| Type: Aggregation | | Tagged Values: |
| | | isIdentifier = True; isWatchPoint = True |

C.15.3 Plan_Order_Component

The Plan_Order_Component Transactional Artifact captures information about the structural elements of a specific plan-order. It represents the parts of a plan or order, such as headers, paragraphs or annexes.

oclConstructionSequence

Context Plan_Order_Component

 $let step1ReadPlan1 = Tuple \{ sourceAttr = self. PlanOrderComponent.plan-order-id, targetAttr = self. Plan_Order_Component_Content.plan-order-id \}$

 $let step1ReadPlan2 = Tuple \{ sourceAttr = self.PlanOrderComponent.plan-order-component-index, targetAttr = self.Plan_Order_Component_Content.plan-order-component-index \}$

let step1ReadSeq = Sequence{ step1ReadPlan1, step1ReadPlan2}

let step1 = Tuple{source = self.PlanOrderComponent, target = self.Plan_Order_Component_Content, multiplicity = 1..*, rdSeq = step 1
ReadSeq}

let step2ReadPlan1 = Tuple{sourceAttr = self.PlanOrderComponent.plan-order-id, targetAttr = self.PlanOrder.plan-order-id} let step2ReadSeq = Sequence{ step2ReadPlan1}

let step2 = Tuple{source = self.PlanOrderComponent, target = self.PlanOrder, multiplicity = 1, rdSeq = step2ReadSeq} let constructionSequence = Sequence{self.PlanOrderComponent, step1, step2}

Enclosing Transactional: Plan Order Component

Enclosed artifacts are presented in the following table along with any contraints governing their inclusion in the aggregation or mashaling of data through the transaction:

| Connector | Subtented (Enclosed) Element | Constraints and Tagged Values |
|--|--|--|
| Name: WatchPoint Identifier Type: Aggregation | PlanOrderComponent («Wrapper») | Navigation Constraints: |
| Type: Aggregation | | Tagged Values: isIdentifier = True; isWatchPoint = True |
| Name: Type: Aggregation | Plan_Order_Component_Content («Transactional») | Navigation Constraints: |
| Name: | Plan_Order_Item («Transactional») | Tagged Values: |
| Type: Aggregation | , | Navigation Constraints: Tagged Values: |
| Name: | PlanOrder («Wrapper») | Navigation Constraints: |
| Type: Aggregation | | Tagged Values: |
| Name: Type: Aggregation | Plan_Order_Component_Structure («Transactional») | Navigation Constraints: Tagged Values: |

C.15.4 Plan_Order_Component_Content

The Plan_Order_Component_Content Transactional Artifact captures information about the substantive subject matter (content) of a specific plan-order-component.

oclConstructionSequence

Context Plan Order Component Content

let step1ReadPlan1 = Tuple{sourceAttr = self.PlanOrderComponentContent.plan-order-id, targetAttr = self.PlanOrderComponent.plan-order-id}

let step1ReadPlan2 = Tuple{sourceAttr = self.PlanOrderComponentContent.plan-order-component-index, targetAttr = self.PlanOrderComponent.plan-order-component-index}

let step1ReadSeq = Sequence{ step1ReadPlan1, step1ReadPlan2}

let step1 = Tuple{source = self.PlanOrderComponentContent, target = self.PlanOrderComponent, multiplicity = 1, rdSeq = step 1 ReadSeq}

let step2ReadPlan1 = Tuple{sourceAttr = self.PlanOrderComponentContent.component-text-content-id, targetAttr = self.ComponentTextContent.component-text-content-id}

let step2ReadSeq = Sequence{ step2ReadPlan1}

let step2 = Tuple{source = self.PlanOrderComponentContent, target = self.ComponentTextContent, multiplicity = 0. .1, rdSeq = step2ReadSeq}

let step3ReadPlan 1 = Tuple{sourceAttr = self.PlanOrderComponentContent.plan-order-component-content-data-context-id, targetAttr = self.Context.context-id}

let step3ReadSeq = Sequence{ step3ReadPlan1}

let step3 = Tuple{source = self.PlanOrderComponentContent, target = self.Context, multiplicity = 0..1, rdSeq = step3ReadSeq}

let step4ReadPlan1 = Tuple{sourceAttr = self.PlanOrderComponentContent.component-header-content-id, targetAttr = self.Plan_Order_Component_Header_Content.component-header-content-id}

let step4ReadSeq = Sequence{ step4ReadPlan1}

let step4 = Tuple{source = self.PlanOrderComponentContent, target = self.Plan_Order_Component_Header_Content, multiplicity = 0.. 1, rdSeq = step4ReadSeq}

let constructionSequence = Sequence{self.PlanOrderComponentContent, step1, step2, step3, step4}

Enclosing Transactional: Plan_Order_Component_Content

| Connector | Subtented (Enclosed) Element | Constraints and Tagged Values |
|-------------------|---|--|
| Name: | Com ponentTextContent («Wrapper») | Navigation Constraints: |
| Type: Aggregation | | Tagged Values: |
| Name: WatchPoint | PlanOrderComponentContent («Wrapper») | Navigation Constraints: |
| Identifier | | Tagged Values: |
| Type: Aggregation | | isIdentifier = True; isWatchPoint = True |
| Name: | Plan_Order_Header_Content («Transactional») | Navigation Constraints: |
| Type: Aggregation | | Tagged Values: |
| Name: | Context («Wrapper») | Novinction Constraints |
| Type: Aggregation | | Navigation Constraints: Tagged Values: |
| Name: | PlanOrder («Wrapper») | Navigation Constraints: |

| Type: Aggregation | | Tagged Values: |
|-------------------------|--|--|
| Name: Type: Aggregation | Plan_Order_Component_Header_Content («Transactional») | Navigation Constraints: |
| 7,60.7.88.98.40. | | Tagged Values: |
| Name: Type: Aggregation | PlanOrderComponent («Wrapper») | Navigation Constraints: Tagged Values: |
| Name: Type: Aggregation | Plan_Order_Component_Content_Reference («Transactional») | Navigation Constraints: Tagged Values: |

C.15.5 Plan_Order_Component_Content_Reference

The Plan_Order_Component_Content_Reference Transactional Artifact captures information about a specific reference that applies to a specific plan-order-component.

oclConstructionSequence

Context Plan Order Component Content Reference

let step1ReadPlan1 = Tuple{sourceAttr = self.PlanOrderComponentContentReference.plan-order-id, targetAttr = self.Plan Order Component Content.plan-order-id}

let step1ReadPlan2 = Tuple{sourceAttr = self.PlanOrderComponentContentReference.plan-order-component-index, targetAttr = self.Plan Order Component Content.plan-order-component-index}

 $let step1ReadPlan3 = Tuple \{ sourceAttr = self. PlanOrderComponentContentReference. plan-order-component-content-index, \\ targetAttr = self. Plan_Order_Component_Content. plan-order-component-content-index \}$

let step1ReadSeq = Sequence{ step1ReadPlan1, step1ReadPlan2, step1ReadPlan3}

let step1 = Tuple{source = self.PlanOrderComponentContentReference, target = self.Plan_Order_Component_Content, multiplicity = 1, rdSeq = step1ReadSeq}

let step2ReadPlan1 = Tuple{sourceAttr = self.PlanOrderComponentContentReference.reference-id, targetAttr = self.Reference.reference-id}

let step2ReadSeq = Sequence{ step2ReadPlan1}

let step2 = Tuple{source = self.PlanOrderComponentContentReference, target = self.Reference, multiplicity = 1, rdSeq = step2ReadSeq}

let constructionSequence = Sequence{self.PlanOrderComponentContentReference, step1, step2}

Enclosing Transactional: Plan Order Component Content Reference

Enclosed artifacts are presented in the following table along with any contraints governing their inclusion in the

aggregation or mashaling of data through the transaction:

| Connector | Subtented (Enclosed) Element | Constraints and Tagged Values |
|---|---|---|
| Name: Type: Aggregation | Reference («Wrapper») | Navigation Constraints: Tagged Values: |
| Name: WatchPoint Identifier Type: Aggregation | PlanOrderComponentContentReference («Wrapper») | Navigation Constraints: Tagged Values: isIdentifier = True; isWatchPoint = True |
| Name: Type: Aggregation | Plan_Order_Component_Content («Transactional») | Navigation Constraints: Tagged Values: |
| Name: Type: Aggregation | PlanOrder («Wrapper») | Navigation Constraints: Tagged Values: |
| Name: Type: Aggregation | PlanOrderComponent («Wrapper») | Navigation Constraints: Tagged Values: |
| Name: Type: Aggregation | PlanOrderComponentContent («Wrapper») | Navigation Constraints: Tagged Values: |

C.15.6 Plan_Order_Component_Header_Content

The Plan_Order_Component_Header_Content Transactional Artifact captures information about introductory subject matter intended to identify an element of a document.

oclConstructionSequence

Context Plan_Order_Component_Header_Content

 $let step 1 Read Plan 1 = Tuple \{ source Attr = self. Component Header Content. security-classification-id, target Attr = self. Security Classification. security-classification-id \}$

let step1ReadSeq = Sequence{ step1ReadPlan1}

let step1 = Tuple{source = self.ComponentHeaderContent, target = self.SecurityClassification, multiplicity = 0.. 1, rdSeq = step 1 ReadSeq}

let constructionSequence = Sequence{self.ComponentHeaderContent, step1}

Enclosing Transactional: Plan Order Component Header Content

Enclosed artifacts are presented in the following table along with any contraints governing their inclusion in the aggregation or mashaling of data through the transaction:

| Connector | Subtented (Enclosed) Element | Constraints and Tagged Values |
|-------------------------------------|-------------------------------------|--|
| Name: Type: Aggregation | SecurityClassification («Wrapper») | Navigation Constraints: Tagged Values: |
| Name: Identifier Type: Aggregation | Com ponentHeaderContent («Wrapper») | Navigation Constraints: |
| | | Tagged Values: isIdentifier = True |

C.15.7 Plan_Order_Component_Structure

The Plan _Order _Component _Structure Transactional Artifact captures information about the associations between specific pairs of plan-order-components to represent the hierarchical structure of a plan or order, such as is parent of.

oclConstructionSequence

Context Plan_Order_Component_Structure

let step1ReadPlan1 = Tuple{sourceAttr = self.PlanOrderComponentStructure.plan-order-component-structure-object-plan-order-id, targetAttr = self.Plan Order Component.plan-order-id}

let step1ReadPlan2 = Tuple{sourceAttr = self.PlanOrderComponentStructure.plan-order-component-structure-object-plan-order-component-index, targetAttr = self.Plan_Order_Component.plan-order-component-index}

let step1ReadSeq = Sequence{ step1ReadPlan1, step1ReadPlan2}

let step1 = Tuple{source = self.PlanOrderComponentStructure, target = self.Plan_Order_Component, multiplicity = 2, rdSeq = step 1 ReadSeq}

 $let\ step 2 ReadPlan 1 = Tuple \{ source Attr = self. Plan Order Component Structure. plan-order-component-structure-subject-plan-order-id \}$ $target Attr = self. Plan_Order_Component. plan-order-id \}$

let step2ReadPlan2 = Tuple{sourceAttr = self.PlanOrderComponentStructure.plan-order-component-structure-subject-plan-order-component-index, targetAttr = self.Plan_Order_Component.plan-order-component-index}

let step2ReadSeq = Sequence{ step2ReadPlan1, step2ReadPlan2}

let step2 = Tuple{source = self.PlanOrderComponentStructure, target = self.Plan_Order_Component, multiplicity = 2, rdSeq = step2ReadSeq}

let constructionSequence = Sequence{self.PlanOrderComponentStructure, step1, step2}

Enclosing Transactional: Plan Order Component Structure

Enclosed artifacts are presented in the following table along with any contraints governing their inclusion in the aggregation or mashaling of data through the transaction:

| Connector | Subtented (Enclosed) Element | Constraints and Tagged Values |
|-----------------------------|---|--|
| Name: Identifier WatchPoint | PlanOrderComponentStructure | Navigation Constraints: |
| Type: Aggregation | (Wrapper») | Tagged Values: isIdentifier = True; isWatchPoint = True |
| Name: Type: Aggregation | Plan_Order_Component («Transactional») | Navigation Constraints: Tagged Values: |

C.15.8 Plan_Order_Distribution

The Plan_Order_Distribution Transactional Artifact captures information about the intended recipient organization of a specific plan-order. It conveys the reason that the plan or order was sent to the organization, which includes: for information or for execution.

oclConstructionSequence

Context Plan_Order_Distribution

let step1ReadPlan1 = Tuple{sourceAttr = self.PlanOrderDistribution.recipient-organisation-id, targetAttr = self.Organisation_ltem.organisation-id}

let step1ReadSeq = Sequence{ step1ReadPlan1}

let step1 = Tuple{source = self.PlanOrderDistribution, target = self.Organisation_Item, multiplicity = 1, rdSeq = step 1 ReadSeq}

 $let step 2 Read Plan 1 = Tuple \{source Attr = self. Plan Order Distribution. plan-order-id, target Attr = self. Plan Order. plan-order-id \}$

let step2ReadSeg = Sequence{ step2ReadPlan1}

let step2 = Tuple{source = self.PlanOrderDistribution, target = self.PlanOrder, multiplicity = 1, rdSeq = step2ReadSeq}

let constructionSequence = Sequence{self.PlanOrderDistribution, step1, step2}

Enclosing Transactional: Plan Order Distribution

| Connector | Subtented (Enclosed) Element | Constraints and Tagged Values |
|-----------|------------------------------|-------------------------------|
| Name: | PlanOrder («Wrapper>) | Navigation Constraints: |

| Type: Aggregation | | |
|--|--------------------------------------|--|
| | | Tagged Values: |
| Name: Identifier WatchPoint Type: Aggregation | PlanOrderDistribution («Wrapper>) | Navigation Constraints: |
| | | Tagged Values: |
| | | isIdentifier = True; isWatchPoint = True |
| Name: | Organisation_Item («Transactional >) | Navigation Constraints: |
| Type: Aggregation | | Tagged Values: |

C.15.9 Plan_Order_Distribution_Acknowledgement

The Plan_Order_Distribution_Acknowledgement Transactional Artifact captures information about the receipt by the intended recipient organization of a specific plan-order, which includes: Acknowledged, Read, and Received.

oclConstructionSequence

Context Plan_Order_Distribution_Acknowledgement

let step1ReadPlan1 = Tuple{sourceAttr = self.PlanOrderDistributionAcknowledgement.plan-order-id, targetAttr = self.Plan Order Distribution.plan-order-id}

 $let step 1 Read Plan 2 = Tuple \{ source Attr = self. Plan Order Distribution Acknowledgement. plan-order-distribution-index, target Attr = self. Plan Qrder Distribution. plan-order-distribution-index \}$

let step1ReadSeg = Sequence{ step1ReadPlan1, step1ReadPlan2}

let step1 = Tuple{source = self.PlanOrderDistributionAcknowledgement, target = self.Plan_Order_Distribution, multiplicity = 1, rdSeq = step1ReadSeq}

let constructionSequence = Sequence{self.PlanOrderDistributionAcknowledgement, step1}

Enclosing Transactional: Plan_Order_Distribution_Acknowledgement

| Connector | Subtented (Enclosed) Element | Constraints and Tagged Values |
|-----------------------------|--------------------------------------|--|
| Name: Identifier WatchPoint | PlanOrderDistributionAcknowledgement | Navigation Constraints: |
| Type: Aggregation | («Wrapper») | Tagged Values: |
| | | isIdentifier = True; isWatchPoint = True |

| Name: | Plan_Order_Distribution («Transactional») | Navigation Constraints |
|-------------------|---|------------------------|
| Type: Aggregation | | Tagged Values: |

C.15.10 Plan_Order_Header_Content

The Plan_Order_Header_Content Transactional Artifact captures information about the introductory subject matter that applies to the entirety of a specific plan-order. Note, it specifies information about the content, not the content itself.

oclConstructionSequence

Context Plan_Order_Header_Content

let step1ReadPlan1 = Tuple{sourceAttr = self.PlanOrderHeaderContent.security-classification-id, targetAttr = self.SecurityClassification.security-classification-id}

let step1ReadSeq = Sequence{ step1ReadPlan1}

let step1 = Tuple{source = self.PlanOrderHeaderContent, target = self.SecurityClassification, multiplicity = 0. .1, rdSeq = step 1 ReadSeq} let constructionSequence = Sequence{self.PlanOrderHeaderContent, step1}

Enclosing Transactional: Plan Order Header Content

Enclosed artifacts are presented in the following table along with any contraints governing their inclusion in the aggregation or mashaling of data through the transaction:

| Connector | Subtented (Enclosed) Element | Constraints and Tagged Values |
|-------------------------------------|-------------------------------------|------------------------------------|
| Name: Type: Aggregation | Secu rityClassification («Wrapper») | Navigation Constraints: |
| Type. Aggregation | | Tagged Values: |
| Name: Identifier Type: Aggregation | PlanOrderHeaderContent («Wrapper») | Navigation Constraints: |
| | | Tagged Values: isIdentifier = True |

C.15.11 Plan_Order_Item

The Plan_Order_Item Transactional Artifact captures the information about a specific Plan (a proposal for executing a command decision or a project) or Order (a communication that conveys instructions from a superior to a subordinate).

Plan_Order_Item encapsulates transactional artifacts Plan_Order_Component and Plan_Order_Header_Content.

Plan_Order_Item is a support transactional of Transactional Artifacts Operational_Information_Group_Plan_Order_Content and Organisation Plan Order Assoc.

oclConstructionSequence

```
Context Plan_Order_Item
```

let step1ReadPlan1 = Tuple{sourceAttr = self.PlanOrder.plan-order-id, targetAttr = self.Plan_Order_Header_Content.plan-order-id}

let step1ReadSeq = Sequence{ step1ReadPlan1}

let step1 = Tuple{source = self.PlanOrder, target = self.Plan_Order_Header_Content, multiplicity = 1..*, rdSeq = step1ReadSeq}

let step2ReadPlan1 = Tuple{sourceAttr = self.PlanOrder.plan-order-id, targetAttr = self.Plan.plan-id}

let step2ReadSeq = Sequence{ step2ReadPlan1}

let step2 = Tuple{source = self.PlanOrder, target = self.Plan, multiplicity = 1, rdSeq = step2ReadSeq}

let step3ReadPlan1 = Tuple{sourceAttr = self.PlanOrder.plan-order-id, targetAttr = self.Order.order-id}

let step3ReadSeq = Sequence{ step3ReadPlan1}

let step3 = Tuple{source = self.PlanOrder, target = self.Order, multiplicity = 1, rdSeq = step3ReadSeq}

let step4ReadPlan1 = Tuple{sourceAttr = self.PlanOrder.plan-order-id, targetAttr = self.Plan Order Component.plan-order-id}

let step4ReadSeq = Sequence{ step4ReadPlan1}

let step4 = Tuple{source = self.PlanOrder, target = self.Plan_Order_Component, multiplicity = 0..*, rdSeq = step4ReadSeq}

let constructionSequence = Sequence{self.PlanOrder, step1, step2, step3, step4}

Enclosing Transactional: Plan Order Item

| Connector | Subtented (Enclosed) Element | Constraints and Tagged Values |
|-----------------------------|------------------------------|---|
| Name: WatchPoint Identifier | PlanOrder («Wrapper») | Navigation Constraints: |
| Type: Aggregation | | Tagged Values: |
| | | IsWatchPoint = True; isIdentifier = True |
| Name: | Order («Wrapper») | Navigation Constraints: |
| Type: Aggregation | | Plan_Order_Item_Discriminator_Order: inv: self.PlanOrder.plan-order-category- |

| | | code='ORDER' |
|-------------------|---------------------------|--|
| | | Tagged Values: |
| Name: | Plan («Wrapper») | Navigation Constraints: |
| Tune: Aggregation | | Plan_Order_Item_Discriminator_Plan: inv: |
| Type: Aggregation | | self.PlanOrder.plan-order-category- |
| | | code='PLAN' |
| | | |
| | | Tagged Values: |
| Name: | Plan_Order_Header_Content | |
| Type: Aggregation | («Transactional») | Navigation Constraints: |
| Type: Aggregation | , | Tagged Values: |
| Name: | Plan_Order_Com ponent | |
| | («Transactional») | Navigation Constraints: |
| Type: Aggregation | («Transactional») | Tagged Values |
| | | Tagged Values: |

C.15.12 Plan_Status

The Plan_Status Transactional Artifact captures information about the condition of a specific Plan, in terms of Complete or Not Complete.

oclConstructionSequence

Context Plan_Status

```
let step1ReadPlan1 = Tuple{sourceAttr = self.PlanStatus.plan-id, targetAttr = self.Plan.plan-id}
let step1ReadSeq = Sequence{ step1ReadPlan1}
let step1 = Tuple{source = self.PlanStatus, target = self.Plan, multiplicity = 1, rdSeq = step1ReadSeq}
let step2ReadPlan1 = Tuple{sourceAttr = self.Plan.plan-id, targetAttr = self.PlanOrder.plan-order-id}
let step2ReadSeq = Sequence{ step2ReadPlan1}
let step2 = Tuple{source = self.Plan, target = self.PlanOrder, multiplicity = 1, rdSeq = step2ReadSeq}
let constructionSequence = Sequence{self.PlanStatus, step 1, step2}
```

Enclosing Transactional: Plan_Status

| Connector | Subtented (Enclosed) | Constraints and Tagged Values |
|-----------|----------------------|-------------------------------|

| | Element | |
|-----------------------------|------------------------|--|
| Name: Identifier WatchPoint | PlanStatus («Wrapper») | Navigation Constraints: |
| Type: Aggregation | | Tagged Values: |
| | | isIdentifier = True; isWatchPoint = True |
| Name: Type: Aggregation | PlanOrder («Wrapper») | Navigation Constraints: Plan_Enforced_PlanOrder: inv: self.PlanOrder.plan-order-category-code='PLAN' |
| | | Tagged Values: |
| Name: Type: Aggregation | Plan («Wrapper») | Navigation Constraints: Tagged Values: |

C.16 Report

C.16.1 Absolute_Reporting_Data

The Absolute_Reporting_Data Transactional Artifact captures information about an individual report, which generally relate to dynamic data (e.g. location, status, holdings, associations and classification). The amplifying information captured includes the identity of the reporting organization, the time of the report (expressed in a date-time that is referenced to Universal Time), and its credibility, and will also include any reference information that has been associated with the report.

oclConstructionSequence

Context Absolute Reporting Data

let step1ReadPlan1 = Tuple{sourceAttr = self.ReportingData.reporting-data-reporting-organisation-id, targetAttr = self.Organisation_Item.organisation-id}

let step1ReadSeq = Sequence{ step1ReadPlan1}

let step1 = Tuple{source = self.ReportingData, target = self.Organisation_Item, multiplicity = 1, rdSeq = step1 ReadSeq}

 $let step 2 Read Plan 1 = Tuple \{source Attr = self. Reporting Data. reporting-data-id, target Attr = self. Reporting Data Absolute Timing. reporting-data-absolute-timing-reporting-data-id\}$

let step2ReadSeq = Sequence{ step2ReadPlan1}

let step2 = Tuple{source = self.ReportingData, target = self.ReportingDataAbsoluteTiming, multiplicity = 1, rdSeq = step2ReadSeq}

let step3ReadPlan 1 = Tuple{sourceAttr = self.ReportingData.reference-id, targetAttr = self.Reference.reference-id}

let step3ReadSeg = Sequence{ step3ReadPlan1}

let step3 = Tuple{source = self.ReportingData, target = self.Reference, multiplicity = 0.. 1, rdSeq = step3ReadSeq}

let constructionSequence = Sequence{self.ReportingData, step1, step2, step3}

Enclosing Transactional: Absolute Reporting Data

| Connector | Subtented (Enclosed) Element | Constraints and Tagged Values |
|-------------------|-------------------------------------|--|
| Name: | ReportingData («Wrapper») | Navigation Constraints: |
| Type: Aggregation | | ReportingDataAbsoluteTiming_Enforced_Reporti ngData: inv: self.ReportingData.reporting-data-timing-categorycode=' RDABST |
| | | Tagged Values: |
| Name: | Organisation_Item («Transactional») | Navigation Constraints: |

| Type: Aggregation | | Tagged Values: |
|------------------------------------|--|---|
| Name: Type: Aggregation | Reference («Wrapper») | Navigation Constraints: Tagged Values: |
| Name: Identifier Type: Aggregation | ReportingDataAbsol uteTiming («Wrapper») | Navigation Constraints: Tagged Values: isIdentifier = True |

C.16.2 Relative_Reporting_Data

The Relative _Reporting _Data Transactional Artifact captures information about an individual report, which generally relate to dynamic data (e.g. location, status, holdings, associations and classification). The amplifying information captured includes the identity of the reporting organization, the time of the report (expressed in a date-time that is referenced to a specific Action-Task), and its credibility, and will also include any reference information that has been associated with the report.

oclConstructionSequence

Context Relative_Reporting_Data

let step1ReadPlan1 = Tuple{sourceAttr = self.ReportingDataRelativeTiming.reporting-data-relative-timing-reference-action-task-id, targetAttr = self.ActionTask Composite.action-task-id}

let step1ReadSeg = Sequence{ step1ReadPlan1}

let step1 = Tuple{source = self.ReportingDataRelativeTiming, target = self.ActionTask_Composite, multiplicity = 1, rdSeq = step 1 ReadSeq}

 $let step 2 Read Plan 1 = Tuple \{source Attr = self. Reporting Data Relative Timing. reporting - data-relative-timing-reporting-data-id, target Attr = self. Reporting Data. reporting - data-id\}$

let step2ReadSeq = Sequence{ step2ReadPlan1}

 $let step2 = Tuple \{ source = self. Reporting DataRelative Timing, target = self. Reporting Data, multiplicity = 1, rdSeq = step2 ReadSeq \} \\$

let step3ReadPlan1 = Tuple{sourceAttr = self.ReportingData.reporting-data-reporting-organisation-id, targetAttr = self.Organisation_Item.organisation-id}

let step3ReadSeq = Sequence{ step3ReadPlan1}

let step3 = Tuple{source = self.ReportingData, target = self.Organisation_Item, multiplicity = 1, rdSeq = step3ReadSeq}

let step4ReadPlan1 = Tuple{sourceAttr = self.ReportingData.reference-id, targetAttr = self.Reference.reference-id}

let step4ReadSeq = Sequence{ step4ReadPlan1}

let step4 = Tuple{source = self.ReportingData, target = self.Reference, multiplicity = 0. .1, rdSeq = step4ReadSeq}

let constructionSequence = Sequence{self.ReportingDataRelativeTiming, step1, step2, step3, step4}

Enclosing Transactional: Relative_Reporting_Data

| Connector | Subtented (Enclosed) Element | Constraints and Tagged Values |
|---|---|---|
| Name: Type: Aggregation | Organisation_Item («Transactional») | Navigation Constraints: Tagged Values: |
| Name: Type: Aggregation | Reference («Wrapper») | Navigation Constraints: Tagged Values: |
| Name: Identifier Watch Point Type: Aggregation | Reporti ngData RelativeTiming («Wrapper») | Navigation Constraints: Tagged Values: isIdentifier = True; isWatchPoint = True |
| Name: Type: Aggregation | Reporti ngData («Wrapper») | Navigation Constraints: Reporti ngData RelativeTi ming_Enforced_Reporting Data: inv: self.ReportingData.reporting-data-timingcategory- code='RDRELT' Tagged Values: |
| Name: Type: Aggregation | ActionTask_Composite («Transactional») | Navigation Constraints: Tagged Values: |

AnnexD: XML Schema Definitions

(normative)

D.1 Overview

This annex is provided for completeness. There are no XML Schemas provided in the document. The two compliance XSDs are provided as separate files:

·Verbose: 2010-05-09 SOPES Verbose XSD.zip

·Optimized: 20100509 SOPES Optimized XSD.zip

The XSDs were developed out of the UML models to reflect two styles of XML documents which communities may wish to exchange.

The Verbose XSD (supporting "Type 1" compliance) describes an XML document that contains a complete data structure and position in each exchange. This type of exchange would easily integrate in off-the-shelf WEB applications.

The Optimised XSD (supporting "Type 2" compliance) simply carries the data associated with each transaction. This is far more efficient in network resources, but requires more in depth processing at the subscribing nodes; as the structuring and positioning of data has been removed.

Annex E: Java Code, Platform Specific Model (PSM)

(non-normative)

E.1 Overview

This annex is provided for completeness. There is no code provided in the document. The JAVA PSM is provided as a separate file:

DTC/2010-05-10 SOPES JAVA PSM.zip

The SOPES JAVA PSM was generated from the UML model in Section 11, and provides skeleton code for the implementation of a community application embedding the exchange policies specified in the SOPES model. The skeleton does not contain:

- Integration code for the community application interfaces;
- Integration code for the selected distribution mechanisms;
- Integration with a selected data management system;
- Exception handling.

These elements need to be addressed by community specifications and/or platform specific implementations.

Annex F: XMI for the SOPES PIM in Section 10

(non-normative)

F.1 Overview

This annex provides an XMI version of the SOPES PIM in Section 10. The XMI was generated by Sparx Enterprose Architect. The JAVA PSM is provided as a separate file:

DTC/2010-05-11 PIM XMI.zip

GLOSSARY

(normative)

AB Architecture Board

ADatP-3 Allied Data Publication No 3 - Message Text Formatting System

ALU ATCCIS Logical Unit

API Application Program Interface

ARM ATCCIS Replication Unit

ATCCIS Army Tactical Command and Control System

C2 Command and Control

C&A Certification and Accreditation

C3 Consultation, Command and Control

C4 Consultation, Command, Control and Communications

C4I Consultation, Command, Control, Communications and Intelligence

CAP Common Alerting Protocol
Col Community of Interest

COP Common Operational Picture

CORBA Common Object Request Broker Architecture

CORBA/IIOP CORBA Internet Inter-Orb Protocol

COTS Commercial Off The Shelf

CWM Common Warehouse Meta-Model
CWML Cyclone Warning Markup Language
DDS Realtime Data Distribution Service

DEM Data Exchange Mechanism

DMO Disaster Management Ontology

DTC Domain Technology Committee

DTF Domain Task Force

DND Department of National Defence

DNDAF Department of National Defence Architecture Framework

DOD Department of Defence

DODAF Department of Defence Architecture Framework

ECM Emergency and Crisis Management

EDXL Emergency Data Exchange Language

EDXL-DL EDXL-Distribution Element

EDXL-RM EDXL- Resource Messaging

EDXL-HAVE EDXL-Hospital AVailability Exchange

GH Generic Hub

GML Geography Markup Language

JC3 Joint Consultation, Command and Control

JC3IEDM Joint Consultation, Command and Control Information Exchange Data Model

ICE Information Content Elements
IDL Interface Definition Language

IEF Information Exchange Framework
IEDM Information Exchange Data Model
IER Information Exchange Requirement

IM Information Management
IT Information Technology

MARS Middleware and Related Services

MDA Model Driven Architecture

MEM Message Exchange Mechanism

MIP Multinational Interoperability Programme

MOD Ministry of Defence

MODAF Ministry of Defence Architecture Framework

MOF Meta Object Facility

NAF NATO Architecture Framework
NATO North Atlantic Treaty Organization
NGO Non-Governmental Organization

NIEM National Information Exchange Model

NXD Native XML Database NXDB Native XML Database

OCL Object Constraint Language
OGD Other Government Department

OMG Object Management Group

OO Object Oriented

OODB Object Oriented Database

OTH Gold Over-The-Horizon-Gold message format to the common operational picture (COP).

OWG Operational Working Group
OWL Web Ontology Language

774 Shared Operational Picture Exchange Services (SOPES) Information Exchange Data Model (IEDM), v1.0

PDU Protocol Data Unit (MIP Defined Format)

PIM Platform Independent Model

PSM Platform Specific Model

PTF Platform Task Force

PVO Private Volunteer Organization

RFC Request for Comment RFP Request for Proposal

SDK Software Development Kit

SME Subject Matter Expert

SOA Service Oriented Architecture
SOP Shared Operational Picture

SOPES Shared Operational Picture Exchange Services

SRA Situational Risk Assessment SysML System Modeling Language

TP Tactical Picture

TRA Threat Risk Assessment

TWML Tsunami Warning Markup Language

UML Unified Modeling Language

UPDM UML Profile for DODAF and MODAF

US United States

USA United States of America

USMTF Uniform Services Message Text Format

VMF Variable Message Format

WG Working Group

XMI XML Metadata Interchange Specification

XML eXtensible Mark-up Language

XSD XML Schema Definition

The use of IDL conventions is as defined in ITU-T Recommendation X.920 (1999) | ISO/IEC 10750:1999, Open Distributed Processing - Interface Definition Language.